



### PANASONIC KXP2123 **COLOUR PRINTER**

24 PIN, 80 COLUMN, 192 CPS/64LQ, 7 FONTS (1 SCALEABLE), EXTREMELY QUIET 43.5 DBA NOISE LEVEL, FREE PRINTER LEAD, 1 YEAR WARRANTY.
ONE OF THE QUIETEST DOT MATRIX PRINTERS AROUND.

...214.99



### **CANON BJ10 SX** BUBBLE JET PRINTER

64 NOZZLE, 80 COLUMN, 110LQ CPS 54 NOZZLE, 80 COLUMN, 110LQ CPS 2LQ/3 DRAFT FONT, 1 YEAR WARRANTY, FREE PRINTER LEAD. A SMALL, PORTABLE PRINTER, VERY QUIET IN OPERATION YET GIVING OUTSTANDING PRINT QUALITY. FASTER AND QUIETER THAN THE BJ10EX.



### CITIZEN SWIFT 90C COLOUR PRINTER

9 PIN, 80 COLUMN, 240CPS/54NLQ, 6NLQ FONTS, 2 YEAR WARRANTY, FREE PRINTER LEAD. A 9 PIN PRINTER WITH COLOUR FACILITY AND FULL PAPER HANDLING FUNCTIONS.

.....164.99



### CITIZEN SWIFT 200C PRINTER + COLOUR KIT

24 PIN, 80 COLUMN, 216CPS/72LQ 6 LQ/1 DRAFT FONT, AUTO SET FACILITY, INPUT



DATA BUFFER, AUTO PAPER LOADING, ENVELOPE PRINTING, 2 YEAR WARRANTY. FREE PRINTER LEAD.

.....199.99

### CITIZEN 240C PRINTER + **COLOUR KIT**

24 PIN, 80 COLUMN, 240CPS/80LO, 9LQ/1 DRAFT FONT, 2 YEAR WARRANTY, FREE PRINTER LEAD. ADVANCED VERSION OF 24E WITH AUTOSET FEATURE AND LCD CONTROL PANEL



### **EPSON LQ100 PRINTER** 24 PIN. 80 COLUMN, 250 CPS/72 LQ.

24 PIN, 80 COLUMN, 250 CPS/72 LQ 8 FONTS (2 SCALABLE), QUIET 50DB NOISE LEVEL, EASY TO USE CONTROL PANEL, FREE PRINTER LEAD. 1 YEAR WARRANTY. EXCEPTIONAL QUALITY LOW **COST 24 PIN PRINTER** 

.....164.99



### **EPSON STYLUS 800** INKJET PRINTER.

48 NOZZLE, 80 COLUMN, 150CPS LQ, 360DPI RESOLUTION, 4 SCALABLE FONTS, LOW RUNNING COSTS, EASY TO USE CONTROL PANEL. FREE PRINTER LEAD. 2 YEAR WARRANTY

54.99

**APPROVED DEALERS FOR** 





### PRINTER ACCESSORIES

CANON AUTO CUT SHEET FEEDER FOR BJ-10EX OR BJ-10SX 50 SHEET CAPACITY) PRINTER. ALLOWS AUTOMATIC FEEDING OF 50 SHEETS OF PAPER INTO CANON BJ10-EX AND BJ10SX

CITIZEN PRINTER DRIVER KIT FOR AMIGA.
SUITS ALL WORKBENCH VERSIONS FROM 1.3 TO 3.0
ENHANCES PRINT OUALLITY FROM CITIZEN SWIFT PRINTERS.
GIVES OUTSTANDING RESULTS.

SWITCHER BOX FOR AMIGA, ST OR PC.
CONNECTS TWO PRINTERS OR TWO PERIPHERALS
TO PARALLEL PRINTER PORT. MANUAL SWITCHER.
REQUIRES SWITCHER LEAD
SWITCHER LEAD (STRAIGHT THROUGH CABLE).
CONNECTS AMIGA, ST OR PC TO SWITCHER BOX. 1.8 METRES
PARALLEL (MALE TO MALE 25 WAY D CONNECTORS)

### RIBBONS/CARTRIDGES

THE BOTTO, CATTITUDGES
INK CARTRIDGE (BLACK)
FOR BJ-10EX OR BJ-10SX PRINTER19.99
NK CARTRIDGE (BLACK) FOR BJ-200 PRINTER21.99
NK CARTRIDGE FOR STYLUS 800
RIBBON (BLACK) FOR CITIZEN SWIFT 24, 224 OR 240 PRINTER6.99
RIBBON (BLACK) FOR CITIZEN SWIFT 9, 90C OR 120D+ PRINTER5.99
RIBBON (BLACK) FOR EPSON LQ1007.99
RIBBON (BLACK) FOR STAR LC100 OR LC206.99
RIBBON (BLACK) FOR STAR LC200 PRINTER8.99
RIBBON (BLACK) FOR STAR LC24-20 PRINTER5.99
RIBBON (COLOUR) FOR CITIZEN
SWIFT 9, 90C, 24, 200, 224 OR 240C PRINTER14.99
RIBBON (COLOUR) FOR STAR LC1007.49
RIBBON (COLOUR) FOR STAR LC200 PRINTER11.99
RIBBON CARTRIDGE (COLOUR) FOR STAR SJ-14413.99
RIBBON CARTRIDGE (MONO) FOR STAR SJ-14412.99
TONER CARTRIDGE FOR STAR LC 5EX79.99



BOLLISTICK HAND HELD JOYSTICK (MICROSWITCHED, AUTOFIRE) 10.99

CHEETAH BUG JOYSTICK (MICROSWITCHED, AUTOFIRE) 13.99



COMPETITION PRO EXTRA JOYSTICK (CLEAR BASE, MICROSWITCHED, AUTOFIRE)

GRAVIS JOYSTICK WITH FOAM PADDED GRIP. ADJUSTABLE HANDLE TENSION AND PROGRAMMABLE FIRE



SCORPION JUNIOR



LOGIC 3 PINTO MINI JOYSTICK (MICROSWITCHED)

LOGIC 3 QUATRO JOYSTICK

SCORPION PLUS JOYSTICK. ARCADE STYLE WITH TURBO FIRE

COMPETITION
PRO 5000
JOYSTICK (MICROSWITCHED)
13.99

QUICKJOY JET FIGHTER JOYSTICK (MICROSWITCHED, AUTOFIRE)



QUICKSHOT 128F MAVERICK 1 JOYSTICK (AUTOFIRE) 11.99

QUICKSHOT 137F PYTHON (AUTOFIRE

QUICKJOY TOP STAR JOYSTICK (MICROSWITCHED, AUTOFIRE) 17.49



JOYSTICK FOR AMIGA OR

SAITEK MEGAGRIP 2 JOYSTICK (AUTOFIRE) 11.49



SPEEDKING
ANALOGUE
JOYSTICK FOR
AMIGA (FOR
PROPORTIONAL CONTROL ON
SUITABLE SOFTWARE, AUTOFIRE)

SUPER PRO ZIP STICK JOYSTICK (MICROSWITCHED, AUTOFIRE) 11.99





SWIFT TP200 JOYPAD FOR AMIGA/ST. TURBO FIRE AND AUTOFIRE



ALFA MEGAMOUSE 2 FOR AMIGA OR ST. 260 DPI, HIGH QUALITY MOUSE FOR A BUDGET PRICE. 11.99

DATALUX MOUSE FOR AMIGA OR ST (200 DPI, CLEAR DESIGN 15.99





RSD TRUEMOUSE FOR AMIGA OR ST. 200-400 DPI RESOLUTION. COMFORTABLE FEEL AND LONG CORD

ANALOGUE JOYSTICK ADAPTOR FOR AMIGA: ALLOWS ANY 15 PIN ANALOGUE PC JOYSTICK TO BE USED ON ALL AMIGAS WITH GAMES THAT FEATURE ANALOGUE CONTROL ......

FOUR PLAYER JOYSTICK ADAPTOR FOR AMIGA OR ST JOYSTICK EXTENDER CABLE FOR AMIGA OR ST (3 METRES)



MOUSE MAT (JUNGLE SCENE) WITH SPONGE BACK AND COLOUR PRINT .............6.99

7.49

4.99

5.99

MOUSE MAT WITH SPONGE BACKING

PORT EXTENSION ADAPTOR
FOR AMIGA OR ST (PACK OF TWO).
EXTENDS JOYSTICK AND
MOUSE PORTS BY 21CMS

ROBOSHIFT INTERFACE FOR AMIGA OR ST (PLUGS MOUSE & JOYSTICK INTO ONE PORT) ......



### ROVER METRO QUEST

THE TOP PRIZE IN OUR DECEMBER/JANUARY MEMBERS ONLY BIG TARGET PRIZE COMPETITION -PLUS A CHANCE TO WIN LOADS OF OTHER PRIZES -

FOR A FREE 12 PAGE COLOUR CATALOGUE CALL 0279 600204

## SPECIAL RESERVE'S CHELMSFORD SHOP IS NOW OPEN



There's 2,000 square feet of wall to wall computer and console games and accessories! It's huge! It's jam-packed! It's only from Special Reserve. Call in yourself and see! 43 Broomfield Road, Chelmsford, Essex.... just round the corner from the bus station.



### **MEGADRIVE & MEGA CD DEALS**

ALL GENUINE UK VERSIONS

MEGADRIVE 2 + ALADDIN & TWO SEGA JOYPADS 112.99 MEGADRIVE 2 + SONIC 2 & TWO SEGA JOYPADS ...112.99

MEGADRIVE 2 WITH SIX GAMES & TWO SEGA JOYPADS REVENGE OF SHINOBI, STREETS OF RAGE, SUPER MONACO GRAND PRIX, GOLDEN AXE SUPER THUNDERBLADE, ALIEN STORM. ............129.99 MEGADRIVE 1 WITH FOUR GAMES & TWO SEGA JOYPADS

SONIC THE HEDGEHOG, REVENGE OF SHINOBI,

STREETS OF RAGE AND GOLDEN AXE ..... MEGA CD 2 UNIT FOR MEGADRIVE WITH SEVEN GAMES 

MEGA CD 1 UNIT FOR MEGADRIVE WITH SEVEN GAMES SOL FEACE, COBRA COMMAND, SEGA CLASSICS(COLUMNS, SUPER MONACO GRAND PRIX, STREETS OF RAGE, GOLDEN AXE, REVENGE OF SHINOBI). CONNECTS TO MEGADRIVE TO PLAY ALL MEGA CD TITLES. (DOES NOT INCLUDE MEGADRIVE)

### SUPER NINTENDO DEALS

ALL GENUINE UK VERSIONS

SUPER NES ALADDIN PACK WITH ALADDIN & ONE JOYPAD FREE SN PROPAD ..... SUPER NES STARWING PACK WITH STARWING & ONE JOYPAD

FREE SN PROPAD ..... SUPER NES MARIO ALL STARS PACK

FREE SN PROPAD ..... SUPER NES STREETFIGHTER TURBO PACK

WITH STREETFIGHTER TURBO & ONE JOYPAD FREE SN PROPAD ......139.99

.....239.99

.....124.99

WITH MARIO ALL STARS FOUR GAME CARTRIDGE & ONE JOYPAD



14.99



11.99



9.99



8.99

12.99



12.99



9.99



12.49 18.49



12.49



SABRE TEAM



8.49



CHAOS STRIKES BACK





18.99





10.49



12.99



8.99



12.49

### 14.49 **PLEASE NOTE**

I MEG = requires at least I meg of RAM to run.

D/S = Double sided disks

= NEW item	
A320 AIR-BUS D/S (1 MEG)	.19.49
#320 AIRBUS (USA VERSION)	
D/S (1 MEG)	.23.49
ADDAMS FAMILY (1 MEG)	9.99
ADVANTAGE TENNIS	.18.49
AIR BUCKS D/S (1 MEG)	.19.49
AMBERSTAR D/S	.19.49
ANOTHER WORLD	.12.49
B17 FLYING FORTRESS D/S (1 MEG)	14.00
BATMAN RETURNS D/S	14.99
BATTLE OF BRITAIN D/S	10.00
BEACH VOLLEY	
SI LIES REOTHERS	7.40
BLUES BROTHERS	19.49
CAMPAIGN D/S (1 MEG)	24.49
CANNON FODDER D/S	.20.49
CANNON FODDER D/S	.10.49
CHAMPIONSHIP MANAGER 93	
UPDATE DISK (1 MEG)	9.49
CHAMPIONSHIP MANAGER 93 UPDATE DISK (1 MEG) CHAMPIONSHIP MANAGER 93/94	
CHAOS ENGINE D/S (1 MEG)	.18.49
CHAOS ENGINE D/S (1 MEG)	.18.49
CHAOS STRIKES BACK	3.99
CORRUPTION (M/SCROLLS)	.24.49
CORRUPTION (M/SCROLLS)	7.49
CRUISE FOR A CORPSE (1 MEG)	9.49
CRUISE FOR A CORPSE (1 MEG)	.11.99
CRYSTAL KINGDOM DIZZY	.13.99
DIZZY PANIC	6.99
DREAMLANDS	.22.99
TRANSARCTICA, STORM MASTER.	
SHAR) (1 MEG)	10.00
DUNGEON MASTER &	. 10.33
CHAOS STRIKES BACK	20.49
DYNA BLASTERS D/S	
ELITE 2 (FRONTIER) D/S (1 MEG)	18.99
ELITE 2 (FRONTIER) D/S (1 MEG) ESCAPE FROM THE PLANET OF	
THE ROBOT MONSTERS	7.99
THE ROBOT MONSTERS	.18,49
F1 (DOMARK) D/S	17.99
F15 STRIKE EAGLE 2 D/S (1 MEG) F16 FALCON + DATA DISK'S	6.99
F16 FALCON + DATA DISK'S	7.49

7.49		U.
F19 STEALTH FIGHTER D/S (1 MEG) .	8.	99
FANTASTIC WORLDS		
(REALMS, PIRATES, MEGA LO MANIA,		
POPULOUS, WONDERLAND)		
D/S (1 MEG)	24.	49
FANTASY WORLD DIZZY		99
FIRST DIVISION MANAGER	7	49
FIRST SAMURAI +	al.	22
MEGA LO MANIA D/S (1 MEG)	12	ag
FLAMES OF FREEDOM		-
(MIDWINTER 2) D/S (1 MEG)	13.	99
FOOTBALLER OF THE YEAR 2	8.	49
FORMULA 1 GRAND PRIX D/S (1 MEG)	12.	99
FUTURE WARS D/S	10.	49
GAUNTLET 2 GHOULS 'N' GHOSTS	7.	99
GHOULS 'N' GHOSTS	7.	99
GOAL (1 MEG)	17.	99
GOBLIINS 2 D/S	19.	49
GRAHAM GOOCH	8.	99
WORLD CLASS CRICKET D/S	10	00
GRAHAM TAYLOR'S	10.	99
SOCCER MANAGER D/S	9.	49
HEAD OVER HEELS	7.	99
HEIMDALL (1 MEG)	12.	49
HEROQUEST	8.	99
HEROQUEST 2 -		
THE LEGACY OF SORASILD/S	17.	99
HOLLYWOOD COLLECTION		
(ROBOCOP, GHOSTBUSTERS 2,		
INDIANA JONES ACTION, BATMAN THE MOVIE) D/S	-	00
HOOK D/S (1 MEG)	1.0	40
IMMORTAL D/S (1 MEG)	10	40
INDIANA JONES 2 ACTION	10.	40
(FATE OF ATLANTIS)	17	99
INDIANA JONES ACTION	5	99
INDIANA JONES ADVENTURE D/S	11.	49
ISHAR 2 -		
LEGIONS OF CHAOS D/S (1 MEG)	19.	49
JAMES POND	8.	49
JIMMY WHITES SNOOKER D/S	15,	99
JINXTER (M/SCROLLS)	.4.	49
KICK OFF 2 D/S	9.	49
KILLING GAME SHOW	.6.	49
KNIGHTS OF THE SKY (1 MEG)	12.	40
LEMMINGS	16.	43

MANIAC MANSION D/S10.49	
McDONALDS LAND18.49	
MICROPROSE 3D GOLF D/S (1 MEG) 13.49	
MIG 29 D/S (1 MEG)10.49	
NICKY BOOM 2 D/S (1 MEG)19.99	
NIGEL MANSELL'S	
WORLD CHAMPIONSHIP D/S18.49	
NITRO7.49	
ONE STEP BEYOND D/S15.49	
OPERATION STEALTH D/S11.49	
PANG7.99	
PANZA KICK BOXING8.99	
PARASOL STARS D/S8.99	
PATRICIAN D/S (1 MEG)20.49	
PICK 'N' PILE 2.99	
PIRATES D/S10.49	
PITFIGHTER7.99	
PLAYER MANAGER	
POPULOUS &	
PROMISED LANDS D/S (1 MEG)10.49	
POPULOUS & SIM CITY D/S17.49	
POPULOUS 2 (1 MEG)20.49	
POWER UP	
(CHASE H.O. TURRICAN, X-OUT, ALTERED	
BEAST, RAINBOW ISLANDS) D/S9.99	
POWERDRIFT3.49	
PREMIER MANAGER D/S8.49	
PRINCE OF PERSIA D/S (1 MEG)7.99	
PRO TENNIS TOUR 2 D/S	
QUEST & GLORY	
(BLOODWYCH, MIDWINTER,	
CADAVER, IRON LORD) D/S14.49	
RAILROAD TYCOON D/S (1 MEG)14.49	
RAINBOW COLLECTION	
(BUBBLE BOBBLE, RAINBOW ISLANDS.	
NEW ZEALAND STORY) D/S8.99	
REACH FOR THE SKIES D/S (1 MEG)20.49	
REALMS8.49	
RICK DANGEROUS D/S7.99	
ROBIN HOOD LEGEND QUEST7.99	
ROBOCOP 27.99	
ROBOCOP 3 D/S (1 MEG)9.99	
ROCKET RANGER6.99	
RORKE'S DRIFT D/S8.99	
SABRE TEAM D/S (1 MEG)10.49	
SCRABBLE17.49	
SCRABBLE (US GOLD)20.49	
SECRET OF	
MONKEY ISLAND D/S (1 MEG)12.99	
SENSIBLE SOCCER	
('92/93 SEASON) D/S	
SHADOW OF THE BEAST 210.49	
OULA DOUGATE A 10	

SPECIAL FORCES D/S (1 MEG)	0.00
SPEEDBALL 2 ·	8.99
STORM MASTER	10.49
STREETFIGHTER 2 D/S	11.99
STUART PEARCE'S SOCCER SELECTION	V'S
(KICK OFF 2, WORLD CHAMPIONSHIP	
SOCCER, MANCHESTER UNITED.	
INTERNATIONAL SOCCER) D/S	
STUNT CAR RACER	
SUPER CARS 2	9.49
SUPREMACY D/S (1 MEG)	13.49
TITUS THE FOX	10.49
TROJAN - CYBER ASSAULT	- 02
(LIGHT PHAZER GAME)	7.49
TROJAN - FIRESTAR	
(LIGHT PHAZER GAME)	7.49
	- 10
TURBO CUP (WITH CAR)	
TURRICAN	
(HARD DRIVIN', POWERDRIFT,	
CHASE H.Q. TURBO OUTRUN)	13.49
WIZ-KID D/S	18 49
WWF WRESTLING D/S	13.49
ZAK MCKRACKEN D/S	10.49
ZOOL D/S	17.49
ATARI EDUCATIONAL SOFTWAI	
FUN SCHOOL 2 (6-8)	8.49
FUN SCHOOL 2 (8+)	.8.49
FUN SCHOOL 3 (2-5 YRS)	9.99
FUN SCHOOL 3 (5-7 YRS)	9.99
FUN SCHOOL 3 (7+ YRS)	9.99
FUN SCHOOL 4 (5-7 YRS)	16.49
MICRO ENGLISH	
(8 YRS TO GCSE. CONFORMS TO	17.00
NATIONAL CURRICULUM)	17.99
(BEGINNER TO GCSE. CONFORMS TO	
NATIONAL CURRICULUM)	17.00
MICRO GERMAN	17.00

NATIONAL CURRICULUM)17.9
MICRO GERMAN
(BEGINNER TO GCSE AND BUSINESS
LEVEL. CONFORMS TO NATIONAL
CURRICULUM)17.9
MICRO SCIENCE
(8 YRS TO GCSE. CONFORMS TO
NATIONAL CURRICULUM)17.9
NODDY'S PLAYTIME
(EDUCATIONAL PROGRAM FOR
CHILDREN AGED 3+)17.4



### TELEVISION / MONITORS PHILIPS 15" FST COLOUR TV/MONITOR WITH TELETEXT

AND REMOTE CONTROL MODEL 15PT161A. AUTO PROGRAMMING, FRONT AV SOCKETS, REAR SCART INPUT, 2 YEAR WARRANTY, TELESCOPIC AERIAL

AL CHALLENGE D/S (1 MEG) 10.49

(STATE AMIGA, ST, MEGADRIVE OR SNES) ......234.99



### SONY KVM1400 14" FST **COLOUR TV/MONITOR WITH** REMOTE CONTROL.

60 CHANNEL TUNING, REAR SCART INPUT, HEADPHONE SOCKET, TWO POSITION TILT, BLACK TRINITRON

SCREEN, LOOP AERIAL. FREE SCART LEAD

(STATE AMIGA, ST. MEGADRIVE OR SNES).

FREE £10 SPECIAL RESERVE GIFT VOUCHER

SONY TV (GREY) + FREE £10 SPECIAL RESERVE GIFT VOUCHER 194.99 SONY TV (WHITE) + FREE £10 SPECIAL RESERVE GIFT VOUCHER 194.99 SONY TV + FASTEXT + FREE £10 SPECIAL RESERVE GIFT VOUCHER 249.99



## PACK OF 50 SONY DSDD 3.5" DISKS WITH LABELS PACK OF 10 TOK MF-2DD 3.5" DISKS PACK OF 10 VERBATIM DSDD 3.5" DISKS WITH LABELS (BRANDED) 3.5" DISK HEAD CLEANER

Both these televisions will give you a pixel sharp monitor quality picture from an Amiga, Super NES, ST or Megadrive via the Scart socket. To enable you to achieve this we include a FREE Scart Lead with each TV. PLUS when you've had enough of your computer you can watch the TV instead!

We only supply official UK products. Official suppliers of all eading brands. We sell games and peripherals all at amazing prices for Megadrive. Master System, Game Gear, Super NES, iameboy, NES, Lynx, Amiga, Atan ST, PC, CD ROM and Apple Mac. And we sell T-shirts and cuddly toys!



**READ "NRG" Regular Club Magazine** CHOOSE from our Huge Selection **BUY at Best Possible Prices** SAVE with our Special Deals SAVE more with our XS Coupons WIN up to £60,000 worth of prizes FREE JOIN now from just £4.00

We only supply members but you can order as you join There's no obligation to buy and you can be any age Just send in the form below or phone Sales on 0279 600204

As a member of Special Reserve you'll receive regular issues of NRG magazine. NRG is our 48 page colour club magazine sent bimonthly only to Special Reserve members. NRG contains:

- The best selection of games, peripherals and hardware for all popular formats. We are official Sega, Nintendo and Sony stockists. Reviews in colour and latest information on new products
- Charts and Release Schedule, to help you choose and plan The best prices. Just one purchase will save you your joining fe
- Hundreds of Special Offers. Top games at prices you won't believe XS Super Savers. Money-off coupons worth over £180 a year BIG £10,000 TARGET PRIZE COMPETITIONS. In every issue

That's why over 200,000 people have joined Special Reserve, the biggest games club in the World!

6UU2 OPEN 10am til 8pm Seven Days a Week!

You can also Fax your order to us on: 0279 726842

Sawbridgeworth, Herts	Chelmst
CLUB SHOPS OPEN 10am til 8pm	
Registered Office: Inter-Mediates Ltd, 2 South Block. The	Maltings, Sawbrog

SAWBRIDGEWORTH SHOP

6 MONTHS TRIAL MEMBERSHIP MEMBERSHIP FEES ONE YEAR TWO YEARS

IK MEMBERS	4.00	7.00	14.00
VERSEAS EC MEMBERS	6.00	9.00	18.00
VERSEAS WORLD MEMBERS	7.00	11.00	72.00
WE ONLY SUPPLY ME THERE ARE NO SUF			

e de la constante de la consta	
Address	
	Postcode
Phone	Machine
	p number (if applicable) or HIP FEE (ANNUAL UK 7.00
tem	
tem	

Cheques payable to: SPECIAL RESERVE

P.O. BOX 847, HARLOW, CM21 9PH Overseas Orders Surcharge (EC or World): Software orders please add £2.00 per item. Non-software items please add £5%. Hardware items supplied to UK mainland only. Overseas orders must be paid by credit card.

### ST REVIEW ISSUE 23 **FEBRUARY 1994**



Editor: Vic Lennard Art editor: Liz Maddox Designer: Carl Fox Production editor: Phil Morse Games editor: Tony Kaye PD Zone: Nial Grimes

Contributors:

Manfred Bäcker, Mark Baines, Richard Barton, Keith Berry, Maurice Collins, Joe Connor, Steve Delaney, Kevin Earley, Jon Ellis, Hannah Gal, Ofir Gal, Nial Grimes, Dave Jones, lain Laskey, Richard Lane, David Nilson, Kevin Pawsey, Steve Pedler, Mike Robinson, Graeme Rutt, Charles Smeton, Andrew Wright.

Photography: lan Fox Vic Lennard Harley Davidson: Dave Stewart

Simon Lees Ad manager: Ad production: Barbara Newall Marketing manager: Lucy Oliver

Production: Sandra Childs Circulation director: David Wren

Published by: Europress Enterprise Ltd, Europa House, Adlington Park, Macclesfield SK10 4NP

Tel: 0625 878888

Fax: 0625 850652

Derek Meakin Chairman: Managing director: lan Bloomfield

Distribution: COMAG 0895 444055 Telephone:

Subscriptions: MRM Promotional Services, PO Box 500, Leicester LE99 0AA Tel: 0858 410510 Fax: 0858 434190

Member of the Audit Bureau of Circulation

Atari ST Review is an independent publication. Atari are not responsible for any of the articles in this issue, in whole or in part, or for any of the opinions expressed.

© 1994 Europress Enterprise Ltd. No material may be reproduced in whole or in part without written permission. While every care is taken, the publishers cannot be held legally responsible for any errors in articles, listings or advertisements.



Printed by Passmore International (Maidstone)

# **COVER FEATURE** HANDS ON

ST Review presents a series of practical guides to help you get the most out of your existing programs!



Can a professional phototographic artist retouch photos with Falcon software? Ofir and Hannah Gal investigate...

### **36 RAYTRACING**

Find out what the best on the ST has to offer with David Nilson.

### **40 GRAPHICS**

Maurice Collins lends his expertise to using graphics on the ST.

### **42 PAINTING**

### 44 SAMPLING

Kevin Pawsey introduces you to the Replay Stereo hardware and the world of

### **46 SEQUENCING**

Learn the tricks of the trade courtesy of

# ST SOURCE

... the source of all information! This is where you'll find our short reviews. the best tutorials, your opinions and answers to your questions...

### **80 SHORT CUTS**

.

Another four ST products reviewed including the latest version of UVK...

### 82 BEAT THE SYSTEM

Andrew Wright continues his guide around your ST by looking at how to use folders and copy files.

### 85 TOP NOTCH

Auto folder programs and desk accessories beware - Ofir Gal has your measure!

### **88 REPLAY STEREO**

Following on from last month's cover disk, Mike Robinson goes loopy!

### 90 DTP TUTORIAL

This month Nial Grimes starts to explore the joys of laying out a full page.

### 94 BASIC PROGRAMMING

Ofir Gal starts down the path towards using GEM and programming desk accessories.

### 96 C PROGRAMMING

The Prospero C tutorial this month finds Jon Ellis looking at the visual side of C programming...

### 100 COMMS COACHING

Ever wondered what QWK means in our bulletin board listings? Graeme Rutt explains all...

### **101 ATARI BULLETIN BOARDS**

The fourth part in the ST Review series on Atarispecific BBSs from Mark Baines.

### **102 ASK THE EXPERTS**

Six experts provide the answers to your questions.

### **104 LETTERS**

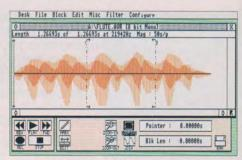
Another mail basket full of your opinions - and the editor's answers!

### **106 BACK ISSUES**

Missed any of our issues? Order them from here but don't delay - they're running out fast!



Improve vour knowledge with Beat The System on page 82!



Learn how to loop sounds with our Replay Stereo tutorial on page 88.

# **FEATURES**

### **6 ST REVIEW NEWSDESK**

All the latest news and information...

### 10 BE RESOURCEFUL

Jon Ellis starts you off with K-Resource from our cover disk.

### 13 COVER DISK PROGRAMS

Learn how to use Selectric and Teradesk!

### 14 KANDINSKY

Joe Connor and Keith Berry get our graphics package, Kandinsky, fired up for you...

### 16 FAST FORWARD

Maurice Collins looks at *Videomaster Falcon*, one of the first programs to make use of the Falcon's video capabilities.

### 23 NEW VECTOR

With scores of enhancements, Andrew Wright gives DA's Vector Pro the once over...

### **27 STYLE PLUS**

Fancy some flashy headlines? Steve Pedler finds that Text Style is just the job.

### 29 IT'S MAG!X

Ofir Gal previews the latest multi-tasking system for the ST and finds it's a corker!

### 31 NEXT MONTH

Find out what we've got in store for you in our next issue – including Caligrapher Professional on the cover disk!

### **48 MIDI MONTHLY**

Kevin Pawsey looks at a mid-priced, sequencing and scoring package in the form of *Breakthru 2*.

### 50 THROUGH THE KEYHOLE

Vic Lennard heads into Manchester to speak with Alan Ackers of Software Technology.

### **52 READERS' OFFERS**

A host of goodies for you, the readers of *ST Review*, and at the kind of prices that won't break the bank!

### **55 SUBSCRIPTIONS**

Subscribe now, save money and get one of our excellent free gifts into the bargain!

### 60 GRAHAM GOOCH CRICKET OFFER

Another ST Review exclusive. Get the follow-up to Graham Gooch World Class Cricket and only via this magazine!

### **66 BOOK OFFERS**

Reviews by lain Laskey, the ST Review book list and manuals from most of our old cover disk offers...

### **68 PD ZONE**

Nial Grimes looks at the latest in the public domain for programming, graphics, utilities and Falcon-specific software.



Videomaster Falcon - page 16.



DA's Vector Pro - page 23.



Text Style - page 27.

### **INFORMAL**

Outspoken to a man...

EDITORIAL: Editorial policy		6
AMERICAN PIE:	In with the new!	20
TOP MARK:	German news	20
TECH TALK:	Come on Atari!	22
WRIGHT ISSUES:	Reason to speed	26
IN PUBLIC:	Time to pay up	30


EXCLUSIVE! GRAHAM GOOCH SECOND INNINGS OFFER – SEE PAGE 60

### **SCREEN SCENE**

Time for a bit of joystick waggling!

ROBINSON'S REQUIEM	57
FRONTIER - ELITE II	58
SPACE CRUSADE	61
POWERMONGER	61
HARD DRIVIN' II - DRIVE HARDER	61
ALIENS	64
IT'S A MUG'S GAME	64
SNOTT '93	64
THE SPITTING FISH	65
OOPS!	65
REFLEX	65





Is Elite II the best ST game of all time? Judge for yourself with our full review on pages 58 and 59...

# ON THIS MONTH'S COVERDISK

## K-RESOURCE

... a commercial resource construction program. Add menus and dialogue boxes to your own C or

BASIC programs or customise your favourite applications! Our tutorial starts on page 10.

## **KANDINSKY**

Superb shareware vector graphics program – exclusive to *ST Review's* cover disk! And our two page tutorial starts on page 14.



### Plus see page 13 for...

Selectric – the best file selector ever! Another ST Review exclusive. Teradesk – excellent replacement desktop.

## **EDITORIAL POLICY**

What makes you pick up ST Review and buy it? The cover disk? In part – especially if we happen to have a good piece of commercial software. The features? Yes, if they happen to be in your area of interest. But if you're like me, you probably buy your favourite mag to find out what is new and whether to buy it.



The review side of a maga-

zine is highly important. As ST Review is in a competitive market, I try to ensure that we bring you the most accurate review of a product as soon as it becomes available. In this way you know that you can rely on the unbiased nature of our reviews, and can clearly decide whether or not a new piece of software or equipment is for you.

If we write about a product that hasn't been fully completed yet, the piece is clearly labelled as a "preview". In this case, I strongly advise you to wait until we review the product properly; never purchase on the strength of reading a preview as there is no guarantee that all the features we have alluded to will actually be available on the release version.

Another case where a preview may be presented is when the program has been obtained from a foreign country such as Germany. In this case, we are unlikely to have been given a manual and most of the dialogue boxes will have text in a foreign language. Again, we cannot be certain how the final English version will turn out.

We live in an imperfect world where decisions sometimes have to be made according to shades of grey, not pure black and white. There have been occasions in the past where ST Review has been misled by distributors as to the true state of a product and have reviewed it in good faith only to find that it is not the release version. This will probably happen on rare occasions in the future, but rest assured that we have a firm policy on editorial coverage and will continue to bring you the best reviews, previews and features as only our writers can.

On an entirely different matter, there is no One Man & His ST in this issue because I'd like to change the style a little and need your help. If you use your ST, TT or Falcon for an interesting purpose, I want to hear about it and then follow up with an interview for which ST Review will pay £50. If it in is the obvious areas such as DTP or music, there has to be an interesting twist!

I'd also like to introduce a new American Pie writer. Dave Munsie is now contracted to a video games company and so can no longer write for ST Review, but his place has been taken by Charles Smeton, author of the STraight FAX software. I think we can look forward to quite an insight into Atari in the USA.

Finally, are you having problems getting hold of ST Review? If so, pop down to your local W.H. Smith's which should definitely have us on its shelves. If not, give me a call on 0625 878888...

Vic Lennard Editor

# Growing grey market in Britain as public clamour for the Jaguar...

Hot demand

– a grey
imported
Jaguar could
set you back
up to £400...



he Jaguar looks set to become the most successful games console of all time after taking a record four major awards at the recent Consumer Electronics Show in Las Vegas, USA. However this has led to an unparalleled level of demand in America, with over 20,000 machines being sold in the three weeks leading up to Christmas, and the cancellation of the proposed UK launch date of the 15th March. "The UK launch of the Jaguar has been put back until later in the year when there are decent supplies available in the UK." commented a spokesperson for Atari UK.

The intended UK distribution of thousands of consoles before Christmas failed to materialise, with only a small number reaching HMV and Virgin on the 23rd December. A spokesman for Thornley, the official UK distributor, commented that "we have no idea when to expect the next consignment".

The unfortunate upshot of this is a growing market of grey imports, with Jaguars currently changing hands in the UK for up to double the recommended retail price of £199 and games such as Crescent Galaxy,

The uptake of interest in Jaguar has been amazingly fast... those people who have ordered early will be supplied on a first-come, first-served basis.

Darryl Still, Marketing Manager, Atari UK.

Raiden and Evolution Dyno-dudes costing up to £80 each. "We have someone in America buying them over the counter and paying full price which is why they're so expensive." justified one of the grey importers.

### **TAKING A GAMBLE**

Jaguars intended for the American market are designed to be connected to an NTSC television as used in the USA and cannot simply be plugged into a UK television set. Grey importers are getting around this by including a special connection lead for UK televisions with a SCART



High price – an imported copy of Crescent Galaxy could remove £70 from your wallet...

# UK LAUNCH DELAYED

socket. Alternatively many colour monitors, such as the Philips CM-8833, can be connected directly.

The risks associated with such a grey purchase are high. Should the laguar break down, the purchaser will have to rely on the importer sorting out the problem as there will be no warranty through Atari UK – and the technology behind any newly launched machine often leads to higher failure rates than for established units.

Another consideration is that true export games cartridges will be of the "world title" type and will play accurately on exported Jaguars while imported American titles may have problems. For instance, the US-specific version of *Raiden* has an onscreen border when used with an imported US machine connected to a UK television.

Peter Walker, Atari UK's public relations officer commented: "The company recognises that the overwhelming demand for the Jaguar in Europe has led to enthusiasts willing to pay up to double the price. Atari UK regrets this and will not be able to catch up with demand until after the official launch later this year. However, we are in the process of setting up a consumer hotline to advise the public of which retailers have Jaguars in stock."

### CONTINUED DEVELOPMENT

More details of development on the Jaguar are starting to emerge. Activision's *Return to Zork*, a current big seller on the PC, is to be released on the Jaguar later this year. Microprose have teamed up with Atari to produce military simulations for the Jaguar and have already started work on a Jaguar version of their highly acclaimed *Gunship 2000* simulator. Finally, Atari are to publish a virtual reality 3D game called *Doom: Evil Unleashed*, by the team behind *Wolfstein 3D*.

In common with all other games consoles, Jaguar software must be developed on "real" computers and ported across in a similar manner to that adopted by Sega and Nintendo. Jaguar development kits are currently only available for the TT, PC and Apple Macintosh. Atari Corporation's Bob Brodie recently said that there was already a TOS-based development system for the Jaguar (the TT version) and it was "quite logical to assume that it will be ported to the Falcon".

Padded up – an extra control pad can cost up to £60 through the grey market.



## **JAGUAR BREAKS RECORD AT US SHOW**

Las Vegas recently played host to the Consumer Electronics Show (CES) where the Jaguar picked up four of the five major industry awards, including Best New Game System, breaking the previous record held by Nintendo of three awards.

"We are excited that the industry's premier publications have recognised Jaguar," said Sam Tramiel, president of Atari. "It is an honour to know that the leading trade magazines and their readers recognise our efforts."

Also on show were late test versions of many games that will be launched through 1994 including Checkered Flag, which now includes rain and foggy weather conditions, Kasumi Ninja, featuring 91 martial arts movements, and the virtual reality-stretching Alien v Predator, probably the most sought-after title of all.

Chris Gore, editor of VideoGames Magazine said:

"Atari developed a new game system with innovative hardware and software that delivers a performance level currently not available in the market at a price people can afford. It eclipses 3DO as the best bang for your buck."



up a major award at CES.

Nearly there
- Checkered
Flag now
includes
rain and fog
conditions...

### THE AWARDS...

Best New Game System
Best New Hardware System
1993 Technical Achievement
Of The Year
1993 Best Print Advertisement



# NEWS HISOFT POWER

isoft have just released four new products, with probably the most exciting announcement being that AtariWorks is now on sale in the UK. The package features an integrated word processor with spell checker and thesaurus, spreadsheet with full graphic capabilities, and an extensive database. Since this is an integrated package, data can be cut and pasted freely between the three modules. The program requires 2Mb of memory and a hard drive. AtariWorks costs £129.95 with SpeedoGDOS or £99.95 on its own.

Clarity is a sound sampling package for the Falcon. It consists of a sample editor and drum sequencing program along with a hardware module that plugs into the cartridge port, allowing you to sample at CD and DAT frequencies. All filtering is done by the Falcon's DSP – an operation previously taking 20 minutes is now completed in about 12 seconds. Clarity is available now at a cost of £99.95 – full review next issue.

A Falcon-specific version of Microdeal's VideoMaster hardware/ software package recently went on sale. It digitises video animations in 64 grey levels at a speed of 25 frames per second, giving results on a par with black and white film. Colour stills are supported at a resolution of 640 by 480 pixels in True Colour via the ColourMaster RGB splitter. Full 16-bit stereo sound is supported through the Falcon's hardware and can be added to digitised animations using the built-in sequencer. VideoMaster Falcon costs £99.95,



Jack of all trades - Harlekin 3 now includes a multi-file editor and comms module.



Sound choice - the Clarity sampling system for the Falcon is now available.

complete with HiSoft's *TruePaint*. The ColourMaster RGB splitter costs £69.95 on its own but is available with VideoMaster in a combined package called VideoMaster RGB Falcon for £139 – full review starts on page 17 of this issue.

DevpacDSP is a complete editor, assembler and disassembler for the Motorola DSP56001 used in the Falcon030. The assembler supports macros, conditional assembly, include files and direct production of LOD files or Falcon binary. The debugger is also GEM-based and allows you to disassemble and step through code, setting breakpoints, modifying registers and more. Although DevpacDSP can be fully integrated into the main Devpac 3.10 shell for ease of use, it is a stand alone product in its own right, specifically designed for writing and debugging DSP code. DevpacDSP £59.95 for the complete package, or £69.95 including Motorola's publication on programming the DSP.

Harlekin 3 is now available at a cost of £59.95. This latest upgrade to the multi-functional desk accessory features a number of improvements over Harlekin 2, including a multi-file editor, high density disk support, separate keyboard and font editors and a new communications module. Harlekin 2 users can upgrade to the new version by returning the original

disk and manual to HiSoft along with an upgrade fee of £19.95. HiSoft can be contacted on 0525 718181.

### ATARI RETREAT ON ST

After previous announcements that the Atari ST would no longer be built, the machine appears to be safe for 1994. With a backlog of orders from around Europe, and a reasonably high level of ongoing demand, Atari has decided that the removal of the ST from its books would not be in its best interests.

As most of the demand is localised, Atari is intending to remanufacture the ST in Europe rather than the Far East. At the time of going to press, it was difficult to ascertain whether the STFM or STE would be supported, but it is expected to be the latter. Could this lead to the emergence of a Family Curriculum 3 pack?

### TWO FROM TITAN

Titan Designs is about to release two new Falcon packages, each priced at £39.95. Both products are from Black Scorpion Software, the team behind Floppyshop's forthcoming integrated Falcon graphics package, *ChromaStudio* 24.

BSS Debug is a 68030 Falcon-specific symbolic debugger. The program is primarily mouse-based with keyboard shortcuts for almost every option and conforms to the keyboard controls used by HiSoft's MON, wherever possible. BSS Debug will be available within the next few weeks.

DEXtrous provides every function available on the Desktop plus a host of extras. Various modules allow you to move through directories, performing any of the supported functions as required, organise files into logical directories in a similar manner to the Windows Program Manager on the PC and view GIF, TIFF and TGA graphic files as well as CFN and GEM fonts. The Falcon version will be available shortly; an ST version is under consideration. Contact Titan Designs Ltd on 021-414 1630.

### ST REVIEW HOTLINE

ST Review's hotline is now up and running. If you have any cover disk or technical enquiries, call 0625 859766 between 2pm and 5pm on Fridays. Unfortunately, technical queries cannot be answered outside of these hours.

### IN BRIEF

- Hands On MIDI Software Ltd (0705 783100) has moved to a purpose built suite of offices in Waterlooville. "Our continued growth, which has necessitated this move, has proven beyond all doubt that we remain the leading supplier of MIDI files," said managing director, Dave Clackett. Hands On has also implemented a BBS to enable registered users to download files directly.
- Gremlin Graphics are currently having discussions with certain undisclosed big names in Hollywood regarding their computer games heroes, Zool and Litil Divil. The intention is to get Zool onto both TV and film, with Litil Divil making it into an animated feature film. All being well, our heroes should make their film debuts some time next year. Gremlin's David Martin said: "It's great news, but really we're not that surprised. We proved with Zool that great characters can go all the way!".
- Microdeal Ltd officially closed down just before Christmas, with its remaining stock auctioned off on 18th December. The company had been winding down its operations over the past twelve months and as a result had sold the Microdeal name, the distribution rights to their products and their packaging plant to HiSoft several months ago. The Microdeal name will remain in use on a number of HiSoft's top products.
- A third series of Yorkshire TV's computer games show Bad Influence is scheduled to begin on 8th September 1994 and run for 15 weeks. The show has been particularly successful, attracting over four million viewers in the 13 – 15 age group. YTV are currently considering a live Sunday morning edition to run alongside the mid-week series to look at some of the topics covered by the Thursday show and feature some sort of phonein where viewers can win prizes.

# System:: Solutions

### World Record

### 68000 CPU running at 36MHz

Two new Accelerators are now available for the MegaST and ST(FM) computers. Performance and price are sensational. The T28 with a 28MHz clock is 3.5 times faster and the T36 with a 36MHz clock is 4.5 times faster than the original ST's clock. The use of the original 68000 processor guarantees near perfect compatibility. CPU cacheing is switchable for added compatibility with the cartridge port devices. DTP, Graphics Software and Cubase show a fantastic speed increase. Compared with a standard ST with NVDI and without Blitter, Gembench gives the following results:

	ST(FM)	T28	T36
CPU	100%	299%	373%
Graphics	100%	949%	1097%
Average	100%	763%	890%

The combination of the T28/T36 and NVDI transforms the humble ST into a powerful graphics workstation - a dream come true for all those who want more speed at an affordable price.

T28 Accelerator, 28MHz, 64kb Cache £189
T36 Accelerator, 36MHz, 64kb Cache £279
NVDI bought with either £39.95

## High Density

elCo doubles Disk space to 1.44Mb!

- ★ Automatic floppy disk detection
- \* Compatible with your floppy disks
- \* Software is included. (ACC and CPX)

Kit price still only £79.95 inc VAT

## High Res Monitors

The SM14s is a perfect replacement for the Atari SM124/5 monochrome monitors, exceeding the original specifications. The 14" high resolution paperwhite FST gives a perfectly centred, crisp and sharp image without blurring at the edges.

"Essential Buy, 90%"

ST Review, May 93 without audio SM14 £129.95





### FLY LIKE THE WIND..

NVDI replaces the Atari display routines. Screen updates with NVDI are 3-10 times faster. Works with all TOS versions on all Atari ST. MegaST. TT and for the Falcon.

MultiTOS and SpeedoGDOScompatible.

"Scrolling through a long text file in 1st Word Plus took half the time ... Calamus, Calligrapher and Wordflair also showed a marked improvement ... Compatibility is remarkable and we have yet to find a program that is not compatible with NVDI. ... a must for all ST and Falcon owners"


ST Review Issue 16, August 1993.

NVDI Version 2.5 - £49.95

### MiniS

The small award winning SCSI Hard Disk System at an affordable price, for all computers with SCSI connections.

Awarded 92%, "Essential buy"
Atari ST Review Christmas '93



- ★ Quiet fan ★ Dual SCSI port
  - \* Device Number Switch
  - \* Internal Power Supply
- ★ Small (2.5x6x8.5in) (WxHxD)
- \* Smart and tough plastic case
- \* 2 Year Warranty on all drives

	TT/Falcon	ST(FM/e)
127MB	£279	£319
170MB	£309	£349
270MB	£359	£399
340MB	£459	£499
525MB	£699	£739
1080MB	£999	£1049
1800MB	£1499	£1549
1080MB	£999	£1049

Please add £20 to ST(FM/e) if the ICD Link is required. Heavy Duty professional cases with 60W Power Supply, add £50. All Prices include VAT

To order and for further information telephone or write to:

### System Solutions

Windsor Business Centre, Vansittart Road, Windsor, SL4 1SE Fax: 0753-830344

# Mail Order Telephone 0753-832212

or come to our London Showroom at:

### The Desktop Centre

17-19 Blackwater Street, London, SE22 8RS Tel: 081-693 3355 Fax: 081-693 6936

For small items under £50 please add £2.95 P&P Large items over £50, courier charge £10 Dealer enquiries are welcome

## KeyClicks

### THEIR BACK!!

At long last we have this invaluable keyboard accessory back in stock. The Atari keyboard has never been famous for its good feel, but now you can cure this with Keyclicks. These are small rubber "mushrooms" that fit between the keytop and the actuator underneath. They will transform the feel of the keys. Easy DIY installation... for ST(FM/e), and FALCON 030 computers.

Price: £19.95 for a complete set.

### Special Offer:

If purchased with any other product only £15.00

### The Falcon Column

Are you planning to purchase a Falcon? How much of your old kit will work on it? Or do you just feel tempted and want to know how much a complete system would cost? For advice and a personal quote phone:

London: 081-693 3355 or Windsor: 0753 832212

Now in Stock

### Falcon030 Starter Pack:

4mb, 14" Mono Monitor & BlowUP £889

BlowUP 030 the Display Expander Using Software and/or Hardware the display expands up to 400%. Virtual screens up to 8000% are also possible.

BlowUP 030 - Software £15.00

up to 880x608 53/101Hz

BlowUP 030 - Hard 1 £49.95

Exellent for Multiscan's (1024x768)

BlowUP 030 - Hard 2 £69.95 VGA and other fixed frequency monitors.

falconWING SIMM memory board Accepts 4x 1mb or 4mb SIMM,

falconWING - 0mb £49.95 falconWING - 14mb £699

Price includes trade-in on 4mb memory board.

Falcon Tower £179.95

Integrates the system, space for extra hard drives, separate or replacement keyboard. Phone for the Tower Fact Sheet and price list. DIY or ask for a quote on ready-to-run fitted systems.

We are now Stainbarg

Cubase Audio for the Falcon 030 is now up and running in the Showroom.

## Repairs & Upgrades

All repairs are carried out by qualified personnel. If you would like a quote, please ask for an estimate. Need it back in a hurry? Then ask for our professional next-day service. Call us to discuss your upgrade requirements. We fit all quality upgrade products available. We can collect and deliver.

Call the professionals now for your personal quote.

Windsor Service Centre:

Windsor Business Centre, off Duke Street,

Windsor, SL4 1SE. Tel:0753-818816 London Service Centre:

The Desktop Centre, 17-19 Blackwater Street, East Dulwich, SE22 8RS. Tel:081-693 1919



# HOW TO BE RESOURCEFUL!


Ever fancied customising your favourite software? Or adding menus and dialogue boxes to boring TOS programs? You need K-Resource and it's on the cover disk! Jon Ellis leads the way...

Resource is one of the most widely used resource editor programs. These deal with the creation and manipulation of resource (.RSC) files which form an essential part of many GEM applications. A resource file contains the information for dialogue boxes, menu bars and so on.

Even if you're not a programmer, K-Resource can come in handy. With a little care, you can edit existing resource files. This can be very useful for translating the GEM interface of German PD programs...

### **UP AND RUNNING**

Enough of an introduction, let's see *K-Resource* in action. Fire up the



The K-Resource desktop. Notice the names for the disk icons – these are taken from your DESKTOP.INF file!

program by double-clicking on the NRSC.PRG icon. After loading, you'll be presented with a desktop-lookalike, with a line of icons representing the disk devices and a trash-can.

Desk Control New Options

The *K-Resource* desktop works in a similar way to the normal desktop. Double-clicking on a device icon causes a directory window to be opened; dragging something to trash deletes it. The window contains icons representing folders and .RSC files. Only .RSC files are displayed, as these are all that the program can process.

To enable you to get a feel for how resource editing works, the cover disk contains a specially prepared demonstration file for you to play with. Double-click on the EXAMPLE folder icon, and then load in the DEMO resource by dragging its icon onto the *K-Resource* desktop. This results in a second window being opened to display the contents of the file.

Resource Editor

In this case, the file contains a single object tree called FILESEL – if you're puzzled by the jargon, have a look at the box for an explanation. Other resource files may have lots of trees, in which case the window would be full of icons. Double-click on the object tree and the tree will be displayed: a complicated dialogue box designed as a replacement file selector.

As you move the mouse over the dialogue box, you will notice a black square following the mouse pointer. The black square indicates the bottom right-hand corner of the object under the mouse. Each object in a tree has a number, and an optional name – these are displayed in the menu bar and change as the mouse is moved.

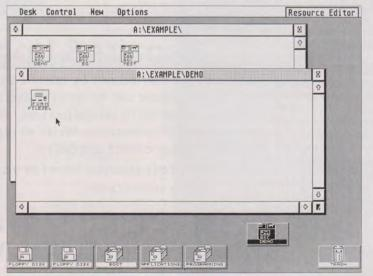
To edit an object, simply doubleclick on it. K-Resource will display a dialogue box which allows you to alter the appearance of the object. Try this yourself – double-click on the "Centred Title" object at the top of the dialogue. K-Resource will display a dialogue box allowing various properties of the object to be altered.

Effects such as shadowing and outlining can be applied simply by clicking on the appropriate buttons.

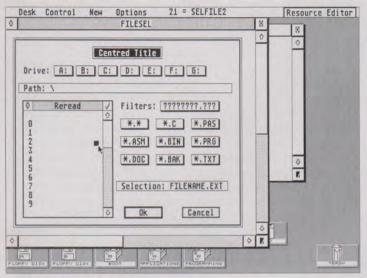
## GETTING STARTED

This is really easy as K-Resource is not a fussy program.

- Use STRBAKUP.TOS to copy the cover disk, and then delete everything on the backup disk apart from NRSC.PRG and the EXAMPLES folder.
- That's it you now have a working disk!



Opening a resource file reveals the object trees inside.



An object tree in the editor.

Text can also be changed using the editable field at the bottom of the box. Try using the dialogue to change the title object's text to, say, "File Selector". Press OK to apply your changes to the object. If the title now appears to be in the wrong place, simply click on it and drag it with the mouse to the right position. Objects can be resized by clicking on the bottom-right corner and dragging until the desired size is obtained.

### **NOT JUST A PRETTY FACE**

A resource file object is not only described by how it looks, but also by what it does. Some objects can be selected by clicking with the mouse, and others do nothing. Some strings of text can be edited, and others not. These interactive properties can be set using buttons in the object editing dialogue.

Making an object **Selectable** causes it to invert colour when clicked on. An object with the **Exit** property ends the dialogue interaction when it is selected. Cancel buttons in most dialogue boxes have this property.

K-Resource will let you test your dialogue boxes. Go back to the window that displays object trees. Single-click on the FILESEL icon, and then choose Test from the dialogue box that is displayed. K-Resource will

then allow you to interact with the box until an Exit object is activated.

### MAKING A NEW START

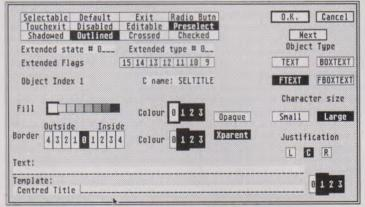
To create a new resource file, click the right button with the mouse over the empty desktop. A part-box will appear containing icons for resource files and folders. Drag a resource file onto the desktop, and then give it a name. To add a new tree to a resource file, click the right button over an open resource file window, and drag an icon from the part-box into the window.

In a similar fashion, new objects can be added to a tree by clicking the right button over an open tree window, and dragging an object from the object part-box into the tree.

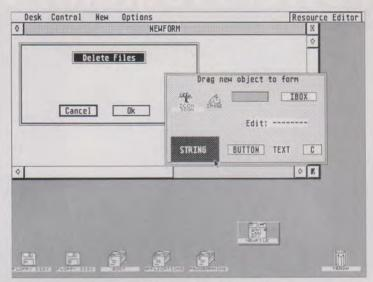
Menu options are also available to do these tasks. Once your new masterpiece has been created, it can be saved to disk by dragging the resource file icon into a directory window.

### OVER TO YOU...

This brief introduction has just scratched the surface of what *K-Resource* and resource files can do. Hopefully though, it will have whetted your appetite for further experimentation. Much more detail on the operation of the program,



The editing dialogue for G\_TEXT and related objects.



A new dialogue box under construction showing the new object part-box in use.

including many facilities not touched on here such as the icon editor, can be found in the K-Resource manual.

If you have been following *ST* Review's series on C or BASIC, these tutorials will soon show you how to use *K-Resource* to design and animate

dialogue boxes and menus for your own programs. Many good ideas on how to make particular "set-pieces" of dialogue box design, such as scrolling list boxes and the like, can be found by browsing through the .RSC files that accompany PD programs...

# Like many other areas of programming, the resource file field is littered with its own jargon which makes getting started difficult. To give you a head-start on the technical terms, and to explain how *K-Resource* works, we'll have a quick look into the depths of the resource file.

The fundamental unit of resource file data is the object. There are many different types of object: strings, boxes, strings with boxes around them, buttons, icons, editable fields and so on.




Some of the more commonly used object types.

The basic appearance of these objects can be modified by the application of effects such as shadowing and outlining. Also,


objects can be given different colours, filled with various patterns and so on. Objects are grouped together into trees. A dialogue box, or form, is usually made up of a single tree of objects. Likewise, a menu bar is also a tree of objects – one conforming to certain rules about the type and arrangement of objects.

A tree is formed by arranging the component objects in a hierarchy. In a dialogue box, the outer box is the parent of all the objects contained within it. These objects are called the children of the outer box. Child objects can also have their own children, and so on. This apparently complicated arrangement allows one part of a tree to be processed almost independently of the other parts for extra flexibility.



A complicated dialogue box showing the relation between objects. All are children of the outer box. Each of the white boxes is a G\_BOX object with its own children – the square selectable buttons, and the explanatory text strings.

# Power Programs Without The Price



### Inshape

Inshapes begins with the modeller, which has a variety of tools such as spin, extrude, and a template editor. Many built in primitives like cube, sphere, disc, cylinder, and tube are also included. Models can be assembled from component objects using up to 16 layers. Manipulation tools means an object can be moved, rotated, scaled to an accuracy of 0.0001mm. A wide range of materials are provided including metals, stones, plastic, wood, glass and sand. Many textures are available from marble to multi coloured spots. Even features such as bump mapping, image mapping, and waves are possible. Models can be illuminated, positioned and animated in the scene editor which in turn is your 3D world.

"A feature-packed modelling package that deserves to take the market by storm."

David Nilson. ST Review December 1993.

"It's the best there is."

Clive Parker. ST Format February 1994.

### DA's Vector and DA's Vector Pro

The essential graphics, animation and presentation tool. DA's vector is a colour vector graphics program for any Atari ST(E)/TT and Falcon computer, with at least 2MB of memory. Unfortunately, we don't have sufficient space on this page to list the 100's of features included, like the tracer, vectorpath editor, 3d extruder, vector morphing, keyframe animator, graph and chart generator, picture converter, colourfade generator, freehand bezier drawing, to name but some of the features that combine to make this program not so much a tool as a fully equipped graphics workshop. And now the best is getting better with DA's Vector Professional's added abilities. Phone for

further information, also details on the excellent Tutorial which is now available.

"If we were to pick just one winner, without doubt this would be it." Atari ST User 1993 Awards.



### **DA's Picture**

The brief was simple: "Develop an image retouching program with more power than Retouche Professional and be easy to use." The result "DA's Picture".

DA's Picture is the most recent member to the Digital Arts family of acclaimed products, and a software hardware bundle is available with the Matrix Screeneye Digitiser. DA's Picture Software £149.00 inc. VAT.

Please note that InShape requires a maths co-processor and works with an Atari TT or Falcon, priced at £149.00. DA's Vector is £149.00 and DA's Vector Pro is scheduled to be approx £249.00. Chagall Limited is £149.00. The Tabby Graphics Tablet is £49.95 and DigiTape Lite is on special offer at £99.00 with a copy of this advertisement, until Feb '94. CGS ComputerBild may be contacted on 081 679 7307 for orders and further information, or write to us at: 231 Northborough Road, Norbury, London SW16 4TU.

# TWO INDISPENSABLE UTILITIES

This month we have two of the best ST utilities -Selectric, the replacement file selector, and TeraDesk, a replacement desktop. Both work on all systems, in any resolution and require very little memory or disk space...

### SELECTRIC

### SYSTEM UTILITY • SHAREWARE • BY STEPHAN RADERMACHER • ALL RESOLUTIONS

Probably the best file selector for the ST ...

with TOS 1.00 in 1985. Unfortunately, Atari have done little to improve it since, except adding the drive selection buttons in TOS 1.04. Enter Selectric which now enjoys the support of more than 1200 registered users.

The package consists of SLECTRIC.PRG which must be copied to your AUTO folder. There is also a desk accessory which lets you call the file selector at any time, and a CPX module for the Atari Control Panel which does the same but can also disable Selectric if you ever need to use the standard file selector. Reset the system to activate Selectric.

It follows the standard file selector in operation, so learning to use it is quite easy. Files are selected by pointing and clicking, and you can change the current drive by clicking on the single drive button. This displays a pop-up menu showing all available drives. Simply click on the one you want.

A host of facilities are available by clicking on the Functions button. You can delete, copy, move and



Selectric looks much nicer than the standard file selector and has many useful features. The Auto Locator selects a file if you type in the first letter of the file name and the cursor keys are used to change the selection.

Selectric supports wildcards very handy once you get the hang of it!



The Atari file selector was unique when first released rename any selected file. If needed, several files may be selected at once by holding down the <Shift> key. The New Item option lets you create new folders and Find is used to search your drive for any file, including the use of wildcards. For instance, to find any file that has the extension .DOC, simply enter \*.DOC in the search pattern line.

Selectric displays files sorted by name by default. This can be changed by clicking on the appropriate button. You can view files by size, date, or type, and even reversed order. Selectric can even find a file if you type in the first one or two letters of the file name. If the file is found in the current path, the display will scroll and the file will be selected.

Don't forget that Selectric is supported shareware in the UK. Check the info file and send off your money...

### **TERADESK**

### SYSTEM UTILITY • FREEWARE BY WOUT KLAREN ALL RESOLUTIONS

Replace the boring Atari desktop with this fast, powerful alternative...

TeraDesk replaces the Atari desktop with a much more versatile one. Unlike other desktop replacements, it requires very little memory and best of all - it's free. You can run TeraDesk directly from the desktop by double-clicking on DESKTOP.PRG in the DESKTOP folder. If you want TeraDesk to run automatically whenever you start the system, follow this procedure:

- Select DESKTOP.PRG so that it appears in inverse.
- Select Install Application from the Options menu on the desktop.
- Set boot status to "Auto" in the dialogue box.
- Exit the dialogue box by clicking on "Install".
- Select Save Desktop and click on "OK".

### **STRBAKUP**

DISK BACKUP • EXCLUSIVE UTILITY BY OFIR GAL • MEDIUM / HIGH RES

Back up your cover disk and keep the original in a safe place. Run the program and follow the on-screen instructions. There is no need to format your backup disk as the program will do this for you. STRBAKUP.PRG is for backing up your cover disk. We do not recommend it for any other use.

This applies to all Atari computers with TOS 1.04 or later. If you have an earlier TOS version you will have to use an additional program like GEMSTART which is available from most PD libraries.

TeraDesk operates much like the standard desktop but has many enhancements. You can drag programs onto the desktop and assign icons to each program. Much like the desktop found on TOS 2.00 and later, files can be dragged onto a program icon which loads the program and then loads the file into the program. You can even drag multiple files, although this only works with applications that support this feature.



TeraDesk has a builtin file viewer and can use GDOS fonts to display directories and text files.

The Install Application dialogue box has many advanced features such as multiple file types and GEM.






Choose the type of dialogue boxes used and whether they appear at the centre of the screen or wherever the mouse happens to be. All dialogue boxes also feature convenient keyboard shortcuts.

### IF YOU HAVE PROBLEMS WITH YOUR COVER DISKS...

### **DON'T PANIC!**

In the unlikely event that your cover disk won't load or gives you any other problems at all, remove any peripherals and try again. To restart your computer, SWITCH IT OFF for at least 20 seconds to clear all traces of resident programs before continuing. If this doesn't solve your problem, return your disk, with a stamped addressed envelope to; P.C. Wise Ltd., Dowlais Top Business Park, Dowlais, Merthyr Tydfil, Mid Glamorgan, CF48 2YY.

PC Wise will test the disk and send a replacement as soon as possible. You can contact the PC Wise Helpline with any urgent problems concerning faulty disks. PC Wise can be contacted by telephone on 0685 350505 between 10.30 and 12.30 on week-



The Toolbox, numbered for the Icon Guide.

from the "Object" drop down menu makes it easy to convert between object types.

The "Change to" option

### **GDOS**

Kandinsky takes advantage of GDOS, SpeedoGDOS and any GDOS replacements to handle **GEM Metafiles. To save and** print you'll need to boot using GDOS and a suitable ASSIGN.SYS which includes a printer driver and META.SYS. These are included with many commercial applications including Easy Draw which we gave away with Issue 14.

andinsky is a commercial quality shareware program. The cover disk version is fully functional apart from a few non-essential features. Enter your registration details into the dialogue box or press <Cancel> to enter the main screen.

Select the line drawing tool from the floating toolbox window and as you move the mouse over the drawing window the cursor changes to a crosshair ready for drawing. Click left mouse once and release to fix the start point, move the mouse and left click again to fix the end point.

This makes it possible to access the drop-down menus, scroll bars, edit and grid tools in mid-command. For example, you could start a line, use the scroll bars to move to a hidden part of the drawing, open the line attributes dialogue box, change the settings and complete the command with a final left click.

The right mouse button can be used to cancel mid-command, while between commands it's used to display the settings dialogue box for the current command, if provided.

Bold dialogue buttons contain pop-up menus. Left click and release over the button to display the menu. Click on an option to select it or

Line Polyline Polygon+Fill Marker Box Box+Fill Rounded Box R-Box+Fill Circle Circle+Fill Ellipse Ellipse+Fill Arc Arc+Fill Ellipt, Arc E-Arc+Fill Bézier Bézier+Fill Text Vector Text

away from the menu to close it without making a selection.

### **ICON GUIDE**

1 Select: selects objects ready for editing. Either left click on individual object(s) or select several objects in turn while holding down the <Shift> key. Alternatively you can click and drag to completely enclose the desired object(s).

2 Transform: used to move, copy and re-size objects in real time! To maintain the width to height ratio of selected object(s) turn the "Size proportional" option from the "Settings" drop down menu to On.

Move: click once with the left mouse button and release on the selection frame between (but not on) the grab handles.

Copy: similar to Move - hold down the <Shift> key to duplicate objects before the second "placement" click.

Re-size: use the corner grab handles to simultaneously change the height and width of objects, and the edge grab handles to change objects in one direction.

3 Edit: used to move the control points, represented by small hollow rectangles. A left click on a control point enables it to be freely repositioned; a second left click fixes the new position.

4 Grid: toggles the grid on/off. The grid visibility and snap settings are independent - don't assume that objects will automatically snap onto the grid.

5 Line: draws a line using the current settings between the start and end

6 Polyline: each left mouse click sets a point along a polyline. A right mouse click sets the last point.

7 Filled polygon: similar to the polyline command except the resulting object is filled using the current settings.

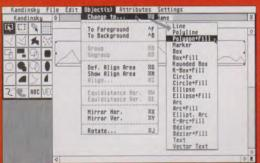
# STEP BY STEP

### RIVER DEEP, MOUNTAIN HIGH!



Select the Polyline icon from the "Toolbox" and left-click from left to right of the screen to draw the shape of a mountain range. When you reach the right edge, left

click at the start position and right-click to finish. If you are dissatisfied, press the <Backspace> key and start again.



2 Left-click on the **Object Select** tool and again on your drawing so that a box around it shows that it is selected. From Object(s) menu select "Change to..." and click on Polygon+Fill

from the menu. (This is often easier than using the Filled Polyline tool from the start.)

Joe Connor and Keith Berry get you started with Kandinsky, a superb vector graphics package...

**8 Markers**: a polyline with invisible lines; mouse clicks set corner markers.

9-12 Rectangles: left click to set the first corner, and again to complete the rectangle.

13-16 Circles/Ellipses: left mouse click to set the centre point; left click again to complete.

17-20 Circular/Elliptical arcs: each command takes four left mouse clicks to complete – centre point, radius, start angle and end angle. Zero degrees is always at the three o'clock position and angles are counted anti-clockwise.

21-22 Bézier curves: converts polylines into curves. The first and second mouse clicks define the start and end points; the third and fourth points define the shape of the curve.

23/24 Text/Vector text: a left mouse click enables text entry; a second left click sets it. In text entry mode (after the first click) it's possible to use the GEM Clipboard, "Cut", "Copy" and "Paste" options.

### REGISTRATION

Support for Kandinsky in the UK is provided by Joe Connor who recently set up a non-profit making scheme to provide translation, local support and registration facilities for a gradually expanding range of quality German products.

The scheme deserves support so if you'd like to see more quality shareware releases in English, register! Apart from that nice warm feeling inside you'll receive:

- The latest registered version of Kandinsky including a personal key to remove the registration dialogue box and unlock the registered user-only features.
- Disk-based manual explaining in detail how to set up fonts and print out using GDOS along with a complete reference guide to each command.
- Nine more BGI format vector fonts and a selection of GDOS screen fonts.
- Enhanced zoom tools, offering total control over the drawing window.
- Object rotation to an accuracy of one-tenth of a degree.
- PostScript Export option, for compatibility with PC and Mac applications.

To register your copy send a Cheque or Postal Order for £15 (£17.95 if you would like a copy of GDOS; please specify your printer type) to: Joe Connor, 65 Mill Road, Colchester, Essex, CO4 5LJ.

SpeedoGDOS is available from HiSoft (Tel: 0525 718181) and GDOS from The ST Club (Tel: 0602 455250).



Your mountain range drawing now appears as solid black filled. From the Attributes drop-down menu select "Filling..." (or just press <Alt>+<U>) and experiment with the types of fill, patterns or colours that are available to you. Here a grey scale value of 47 without Perimeter (outline) has been chosen.



With this new object selected, click on "Shadow" from the Attributes menu for a range of fills, patterns and colours for a shadow. The position and size/depth of the shadow is dependent on your chosen settings in the X- and Y-Distance boxes.



In the same way, three more mountain ranges have been added, each with a progressively darker greyscale fill to create an aerial perspective effect. Using the Move Object tool, each range may be moved around the screen (left-click inside the object, left-click at destination), or reshaped using the small boxes.



The unregistered version of Kandinsky has the Zoom functions disabled, but you can adjust the magnification of your picture by selecting "Page Format..." from the File menu. Experiment by either altering the Enlargement/Reduction percentage or adjusting the page size.



5 Some foreground bushes have been added using the filled ellipse tool. With the Select Object tool selected, <Shift> and left click on each ellipse so that it is surrounded by a box. From the Object(s) menu select "Group" (or press <Alt>+<B>) and they become a single object for easier editing.



Although the menu arrangement makes using Kandinsky in low resolution difficult, it is possible to assign different colours to objects. Use <Alt>+<F> to adjust the Fill colours and <Alt>+<C> to change their outline colours. Easy Draw .GEM files can be loaded and coloured too.

# FALCON GOES TO HOLLYWOOD

Lights, camera, action! Maurice Collins tries out the new Falcon specific version of Microdeal's colour video digitiser, Videomaster.

hile Atari wasted no time in shouting "multimedia" from the rooftops when the Falcon was launched, the sad truth was that there just wasn't that much media to shout about. Sure, there was sound, text and graphics – but what about video?

Never popular on the ST, partly because of the price and partly because of the ST's inability to display more than 16 colours, it was never really taken seriously. Hopefully, the Falcon will change that.

Digitised video sequences can be used in all sorts of ways – for instance, as introductions to your own games or programs, combined with text and graphics into clever demos you can give to your friends, or simply as rolling demos and advertisements for your products or services. Video digitisers can also double as cheap colour scanners – you can use them to grab single frames and save them as bitmap graphics files for inclusion in adverts, posters and other desktop published documents.

You can edit digitised sequences in all sorts of ways. Using the Falcon's unparalleled sound capabilities you can record voiceovers or add musical sound tracks. You can also edit each frame, flipping or reversing them individually or in sequence, adding or removing frames, altering the colour palettes and even overlaying text or graphics onto them using suitable software such as *TruePaint* which is supplied with the *Videomaster* package.

To say that you are limited only by your imagination is a rather well-worn phrase but it happens to be perfectly true...

### **HARDWARE**

The video digitiser element of the Microdeal system is called *Videomaster*, a simple plug-in cartridge that accepts video input from virtually any source. It comes with an audio adapter lead so that stereo sound can be sampled direct from a video, camera or other sound source.

Microdeal also sell Colourmaster, an RGB colour signal splitter costing £69.95 that integrates with Videomaster to automate the colour digitising process and allow stills to be grabbed from recorded video. Videomaster and Colourmaster are available together, in a package sold as Videomaster RGB, for just £139.95.

The dark grey Videomaster cartridge, some five and a half inches long by three inches wide, fits neatly into the Falcon's cartridge port. It contains two thin black control knobs, for brightness and contrast, and a single phono-style input socket for the composite video signal. No leads are supplied for connection to the video device but the worst case scenario is a trip to your local electrical retailer for a set of inexpensive leads. I tried out Videomaster with a Matsui VCR and a Sony camcorder - the latter, a professional model, was already equipped with all the correct leads while the VCR worked perfectly with a set of phone to phono leads borrowed from a hi-fi.

Depending on the nature of your equipment, a sound source can have a single line out or two separate ones for each stereo channel. Using the adapter provided with the package, it can be fed straight into the Falcon's rear microphone socket. If the Colourmaster RGB splitter is being used, things are complicated slightly. The light grey splitter becomes the initial input device which is then connected to the Videomaster cartridge but there are additional leads, one to the printer or parallel

port and the other to the second joystick port (used as a power supply). The full set-up looks a little messy but once those video clips start rolling, who cares about a few little leads?

In terms of build quality the cartridge is adequately put together but I was disappointed with the splitter. The three output leads are soldered direct to the small circuit board inside the box and prevented from coming adrift only by plastic clips. The power/joystick lead had already come away from the board when the package was delivered, a fault that took me some time to track down.

Although Videomaster will work on a 1Mb machine, it can't be much fun – at the most you will be able to record and edit eleven frames of video, roughly half a second's worth at the standard 25 frame per second video speed! Even on a 4Mb machine, the default set-up is only 150 frames – just six seconds of full motion video – and it can only be increased at the expense of the sound buffer. In the same way, a hard disk is highly recommended as most video clips will take up between two and four megabytes of hard disk



Figure 1: A 160 by 100 pixel video frame doubled in size and saved as a TruePaint file.

# LEXICOR SOFTWARE

It's cold, it's wet, now's the time to get creative with Lexicor and 16/32 Systems bundle of WINTER WARMERS. We have special prices for you, so you can experiment with the best in graphic and animation software without breaking the bank balance.

**CHRONOS 3D** 

RRP £159

ST-STE-TT-Falcon

**Requires 1Mb RAM** 

3D Key Frame animator and morphing package compatible with the Cyber range from Antic. CHRONOS can create animations in all Atari resolutions and supports Maths coprocessor in TT and Falcon. Loads Lexicors 3D4 and Cubers 3D2 files, creates 3D4 and Antics DLT sequential image files. Includes Wireframe and solid rendering with Phong, Gourad and Flat/Shading interpolation. Object Group and World Depth Cueing. Object Face Smoothing which removes facted appearance. Automatic colour palette. The Animation features include, Independent timelines, Morphing, Object Cycling, Object Instancing, Visibility Fades and Blurs, Camera and Director Views plus more.

WINTER WARMER PRICE £129 - SAVE £30





**XENOMORPH** ST-STE-TT-Falcon **Requires 1Mb RAM** 3D Object Rendering package which produces photorealistic pictures on any Atari. Xenomorph includes the following features Render objects with smooth shading, Render with highlights, Objects can cast shadows on themselves of other objects, Textures may be wood, grain, marble or you can wrap any image around the object. Each object can have it's own colour palette, 4 different Light Sources, 3 different Camera Types, View and save as SPECTRUM 512, GIF or TARGA files.

RRP £79

WINTER WARMER PRICE £59 - SAVE £20

PRISM PAINT II

ST-STE-TT-Falcon

**Requires 1Mb RAM** 

The utimate art and animation package for all the Atari family. Comes in modular form so can be constantly updated and improved with new picture format modules. Comes with GIF, DEGAS, IMG, XIMG, PNT and TGA imports, will export GIF, TGA, XIMG, PNT files. Built in virtual screen, supports GDOS (inc Speedo) fonts as well as Signum fonts. More features than can be mentioned here. RRP £129

WINTER WARMER PRICE £99 - SAVE £30



## **ANM LINK**

ST-STE-TT-FALCON

Animation Link between CHRONOS and XENOMORPH, allows you to create Rendered pictures with XENOMORPH and animate them with CHRONOS. \*\*FREE with ANM LINK comes GIFTO FLM - Create FLM FLI FLC anims from GIF files

RRP £69

WINTER WARMER £49

### ANIMATION PACK

ST-STE-TT-FALCON

CHRONOS 3D **XENOMORPH** PRISM PAINT 1.5 ANM LINK GIF/FLM Utils

Total Value more than £350

WINTER WARMER £240

OTI	HER	DD	OB	110	
		1216			
<b>U</b> :::			$\mathbf{v}$	~	

CYBER CONTROL	£25
CYBER PAINT VRS 2.0	£25
CYBER SCULPT	£9
CYBER STUDIO VRS 2.0	£15
3D FONTS 1	£15
HUMAN DESIGN DISK	£15
SPECTRUM 512	£15

### OTHER SPECIAL OFFERS

ı	GMANPRO£49
ı	DRAGON GRAPH£49
	OUTSIDE£69
ı	RAYSTART£59

Available from:

# **16/32 SYSTEMS**



173 High Street, Strood, Kent ME2 2DH





Tel: 0634 710788, Fax: 0634 295895

Major Credit Cards accepted. Educational orders accepted.

Don't forget your copy of the 16/32 Systems Public Domain catalogue disk. Contains details of over 3,500 PD and Shareware disks. The catalogue includes Falcon and TT sections as well as business and games. Only £1.

### **EVERY PICTURE TELLS A STORY**

So you'd like to know what Videomaster's screens look like? Here goes...



The main screen - the images are displayed in the video window and the sound track along the bottom.



There are plenty of options for grabbing single frames or stills though Auto works best if you happen to have the splitter.



You can even give your movies a choice of eight tints including sepia.



Frame by frame editing is a breeze – you can define and cut blocks, reverse them and even insert new frames such as thos you've edited in an art package

Figure 2: A full colour 640 by 400 pixel still taken using the Colourmaster.

space – more than you'll get on a floppy. The final requirement is a colour "broadcast" monitor and preferably an RGB-type such as Atari's SC1224 or a TV. Videomaster will work on a VGA monitor but there are problems. Firstly, true colour isn't available in high resolution (640 by 480 pixels) and secondly, most VGA monitors use a frequency of 60 Hz which can result in inconsistencies when replaying standard 25 frame per second videos and matching them up to audio samples.

### SOFTWARE

The *Videomaster* software is the key that opens the door – it lets you view and digitise video sequences frame by frame as well as sound samples from the same or different sources. You can then replay the video frames at different speeds, reverse them and edit them in groups or a frame at a time.

Videomaster has a neat, intuitive interface with well marked push button controls. It runs in low resolution mode and features a rectangular window in the top left corner in which the current video signal is displayed and a longer window along the bottom for the sound sample waveform if present.

The window is 160 by 100 pixels in size and displays the current signal in 64 shades of grey. Video sequences can be recorded in this format and saved as video clips or video films, the difference being that video films include accompanying sound track and the clips don't. Even if there is no sound, recording a sequence as a film takes up more room on the hard disk as the disk file includes space for sound data.

Owing to hardware limitations, moving video can only be recorded in black and white and even then at a fairly low resolution. You can,



however, specify the frame rate, from the standard 25 frames a second down to two frames a second or even slower using the time lapse settings

If you want to capture single frames, you have more flexibility in terms of resolution. You can save individual video frames in 320 by 200 pixel greyscale format (figure 1), which is simply a 160 by 100 pixel video frame doubled in size, or opt for one of two higher resolutions.

The precise resolution will depend on your monitor but with a standard Atari RGB monitor, for example, you can save at low resolution (320 by 200 pixels) or high resolution (640 by 400 pixels). What's more, you can choose either 64 greyscales as before or 32,768 colours.

The latter is achieved by pausing the video using its freeze frame or pause facility and then grabbing the still frame in three separate passes, one each for red, green and blue, and combining them together into a single image. As each pass has 64 levels of each colour, the final merged image has 64 by 64 levels or 32,768 different colours. Figure 2 shows a high resolution full colour still digitised using *Videomaster*.

If the greyscale moving images sound a little disappointing, they're not. At the normal resolution they are generally clear and smooth although straight line boundaries between one shade and another tend to become blocky, especially when the angle is

changing due to camera or subject movement. People and landscapes tend to record better than objects.

The public domain video player will play these recorded sequences at full screen size, sound and all, and while the blockiness or pixelation obviously increases, the picture quality is surprisingly good. Again the subject is important - a largely still scene such as a sweeping panorama will look blocky and a little unrealistic but an action sequence showing sport or a fast moving car, for example, will look better as the viewer isn't distracted by the blockiness. Other display formats are possible using the viewer, including four separate quarter screen views, diagonally split views and even picture in a picture!

Full resolution grabs are much better, especially those at higher resolution although there is some blurring and some edges can be a little fuzzy and slightly discoloured. For example, at the boundary between two contrasting colours there can often be a rainbow effect rather than a smooth transition (figure 3). With some tidying up in an image processing package, full resolution digitised stills are an excellent alternative to those obtained using a colour scanner and while the quality isn't up to that produced by a flatbed scanner like the Epson GT6500, it is easily as good as that from most colour hand scanners.

If you're considering grabbing stills in monochrome, perhaps for DTP work, again the quality will surprise you. Most ST hand scanners dither the original image and then convert it to greyscales using software. This reduces the effective resolution and size dramatically and I'd venture to say that digitised stills are superior in quality to such artificial greyscales and dithered monochrome images.

Note that to take colour stills from a recorded video tape or a camera's playback facility you will need the electronic splitter but you can still take "live" colour stills from a video camera or camcorder using some coloured plastic filters supplied with the package. During the video digitising sequence you will have to place the appropriate filters over the lens by hand as each pass is taken – a somewhat fiddly business.

The ultimate quality of the stills will depend on just how good your hardware is. If you have a cheapish VCR it may not have a true freeze frame facility and the pause button will create streaks of noise across the



Figure 3:
A close up
of a digitised
still showing
the odd
rainbow effect
at colour
boundaries.



In the audio module you can record from microphone or player and cut and edit the samples.



Sequences can be set up to play any film or sample whenever a certain key is pressed.



Memory needs to be handled quite carefully.



If you don't buy this product, we'll send the team round!

screen. Obviously you won't be able to grab much from this type of device. Most of the stills you can see on these pages were taken with a high quality Sony camcorder which has a very clear freeze frame playback facility.

Images are saved on disk in *TruePaint*'s proprietary format, TPI, but as *TruePaint* is bundled with the package, you can easily convert them

to TIFF format for inclusion in DTP documents. Other formats include Art Director, Prism Paint and even GEM IMG.

Documentation is good on the whole with a comprehensive 70 page manual for *Videomaster* and a smaller supplement for the *Colourmaster* splitter. Although the manuals contain everything you need to know to get up and running, there is little in

the way of tutorial material to demonstrate the real power of the package.

### VERDICT

Videomaster is an excellent product that turns multimedia on the Falcon into a reality. If you happen to have access to a video camera or camcorder, so much the better, but even if a video is your only source, there is a whole new world of video and image manipulation just waiting to be discovered...

## ✓ Great colour stills with

- Colourmaster

  Good manuals
- ✓ Stylish interface
- Easy to use editing features

### **PROS AND CONS**

- x Mono-only video
- x Memory hungry
- x Moderate build quality

### CHANGES, CHANGES

The principle behind the Videomaster system is quite simple – you use the video sequencer features much as you would use a MIDI sequencer.

You can assign film or sound sequences to a particular key and then play them back for recording as one long sequence simply by pressing the right buttons. Each sequence can have a different speed, so you can use it to insert non-moving title or instruction screens (playing as slowly as one frame every nine seconds) in between action sequences.

Here we are preparing a sequence to use as a title screen for an existing home video.

The intention is to digitise small clips from the video and mix them together with title screens created in a paint package to create a single sequence lasting a minute or so.

This will then be played back onto a TV screen using the player program and simultaneously recorded onto the first part of the same home video tape.

Next time the video is played, there will be a customised introduction for you to enjoy!

# STEP BY STEP



The first step is to create some suitable 320 by 200 pixel screens with TruePaint.



3 ... then choose a key to assign it to.



2 Load up Videomaster's sequencer module, choose "load a picture"...



4 Finally, point to the file itself using the program's custom file selector.

In this way, when all available clips and pictures have been assigned to a key, all that remains is to press the record button and play back each item in the exact order you want them. A film or clip will play through but you can set the

length of time a picture displays itself simply by waiting for the required time before you press the next key. When that's done, the sequence is saved as a .VSQ file and can be played back at any time using the player program.



"Turns multimedia on the Falcon into a reality..."

NAME: VIDEOMASTER
FALCON
COMPANY: MICRODEAL
CONTACT: 0525 713671
PRICE: £99.95 (£139.95
WITH COLOURMASTER)
MIN MEMORY: 1MB
(4MB RECOMMENDED)

EASE OF USE 00000 DOCUMENTATION 00000 DOCUMENTATION 00000 DOCUMENTATION 00000 DOCUMENTATION DOCUMENT

# **AMERICAN PIE**



Jaguar fever hits New York ...

he Jaguar made its debut in the States in late November. Atari spent around \$3 million in their pre-Christmas advertising campaign in the New York and San Francisco test markets, which is where the Jaguar was originally planned to have been limited to prior to Christmas. However, many large retail chains started shipping laquars to their stores in other areas, which may have created a shortage of units where the ads were appearing and may also account for some retailers selling Jaguars for as much as \$50 over the \$250 suggested list price. Not to be left out of the Jaquar frenzy, authorized Atari Dealers started to receive their first

shipments of Jaguars a few days before Christmas.

As of early January, the national roll out of the Jaguar is underway. In addition to the bundled Cybermorph, three other games are currently available: Crescent Galaxy, Raiden and Dino Dudes, with other releases expected over the coming months and the CD-ROM add-on in June. Jaguar accessories such as extra controllers and video cables have also started to appear. At the CES show in Las Vegas, over 15 new Jaguar titles have been announced. The success of the Jaguar during its initial launch has resulted in a

roller coaster ride for Atari stock owners, with the price of Atari stock ranging from \$5 to over \$11 a share during the past few months. The Jaguar's main pre-Christmas competition in the 32/64 bit game console market, the 3DO, had disappointing sales from many reports, most likely due to its \$700 price tag.

One problem that Atari and other video game makers are facing here in the U.S. is the pressure from the government to reduce video game violence. While none of the Jaguar titles released so far would be considered excessively violent, Sega has announced it will pull one of its CD games, Night Trap, and will later release a less violent

On the Lynx front, new ads are appearing alongside those for the Jaquar and Atari has announced a new promotion where anyone buying a Lynx before the Super Bowl can get a free Lynx NFL Football Game Cartridge.

Not all of the news here is Jaguar or Lynx related. Walnut Creek, a large CD-ROM producer, has just released the Gemini Atari CD-ROM which contains over 600 megabytes of shareware and public domain files. The files on the CD are in both a BBS ready archived format and unarchived ready to be run.

Popular titles here in North America include Gribnif's Geneva and STalker 3, Atari's Speedo GDOS and AtariWorks, Codehead's Warp 9 with the Extendo-Save modular screen saver, It's all Relative's Photo Show, Oregon Research's Diamond Edge, SoftLogik's Pagestream and DMC's Calamus SL. Also popular is Bitstream's WordPerfect 6.0 Font Pack, a collection of 50 Speedo fonts for users of the MS-DOS version of WordPerfect 6.0, which work just as perfectly for users of SpeedoGDOS. Eagerly expected for first quarter release is Gribnif's NeoDesk 4 replacement desktop which will fully integrate with their Geneva multi-tasking environment.

Until next month...

Charles Smeton has been an ST owner since 1985 and a long time Atari owner since the 8-bit days of the early 80's. He is also a past president of the Washington Area Atari Computer Enthusiasts (W.A.A.C.E.) and the owner of NewSTar Technology Management, which develops the STraight FAX! software for Atari computers.

### All the latest news from Germany...

Swiss group of engineers under Fredi Aschwanden have finished the development of a computer called Medusa, as mentioned in ST Review's news last month. The last missing link of the SCSI board has just been released, prototypes have been shipped and production is starting. This remarkable machine has a 68040 running at a 64MHz clock rate and uses a PC graphics card.

The speed is remarkably fast; first tests show Medusa to be at least two to three times faster than a normal TT and developers are currently testing their software and tools. The price will be around £3,100 for a machine with 8Mb RAM, a 320Mb hard disk, graphics card and tower case. Most of the professional users in DTP, CAD, research or business, of which a lot still exist here in Germany, are waiting for this machine. Perhaps they could make a film about it: TT - The Next Generation! (groan... Ed)

Rumours that Atari will not be exhibiting at this year's CeBit Show are going around. Atari Germany's "official" statement is "not yet decided", but looking behind the scenes it makes more sense to get the Jaguar going - and CeBit is not the show for a games machine. What else could they show? The Falcon from two years ago? No. Better that Atari think about some sort of Falcon with Jaguar technology and a fast 68030 heart at an affordable price...

Bad news: SHIFT went out of business - not bankrupt, but simply not making enough money in Germany and through European distributors. The famous software company was well known for Arabesque Pro, Convector 2, Interface (which nearly every German developer uses to create resource files) and Zoom!, the icon editor that also converts Windows icons.

Now the good news: no! Software, a brand new company, is

# TOP MARK



now supporting the former SHIFT products and intends to release more. nol is also working for other companies; they are doing the new Screen-Eye software for MATRIX's Falcon real-time video digitiser and the software for COMPO's T'Phone, the connection box between the Falcon and a telephone line for use as a tele-

phone, answering machine or voice-mail system. Rumour has it that they are also working on a high-power, low-cost spreadsheet that will work together with other applications as an integrated package. Release date? Before the summer.

Gemini, the shareware replacement desktop, is now up to version 1.99. Many users have been waiting for this since it partially supports MultiTOS and allows for long file names (32 characters instead of the usual 11).

Finally Theresa Orlowski, Germany's hard core porn queen who has her own satellite sex channel (VTO), uses Atari computers in her office. Now didn't you just want to know that...

Best regards!

Manfred Bäcker is 26 years old and works in a computer shop in Cologne. He's been programming Atari computers since 1985 for his private needs and is active on the various bulletin boards in Germany.

# SEIKOSHA PRINTERS

9-PIN 80column 192cps 9-PIN 80column 300cps

Silica are pleased to recommend the high quality range of Seikosha printers, built by a company that is manufacturing quality precision products. Seikosha are part of the massive Seko/Epson group turnover of £6 billion and 18,000 staffl Every dot matrix printer from Silica comes with a free printer star which includes all you need to get up and running with your new Seikosha printer (see below

### FROM SILICA

- DELIVERY Next day anywhere in the UK mainland.
- HELPLINE Technical helpline during office hours
- AMIGA DRIVER Seikosha Plus Printer Driver with every SL-96

- For extra high quality output. Features include:

  Delinable Dither Routines

  Frints up to 256 Shades of Grey

  Frints up to 256 Shade
- STARTER KIT With every Seikosha dot matrix printer



Every Seikosha dot matrix pri with a FREE Starter Kit, worth

- · 31/2" Disk with Amiga & ST Printer Drivers
- 1.8 Metre Parallel Printer Cable
- . 200 Sheets of Quality Continuous Paper
- 50 Continuous Tractor Feed Address Labels
- 50 Continuous Tractor Feed Disk Labels



- · Seikosha SP-1900 Plus
- · 9-Pin Dot Matrix
- · 80 Calumn
- · 192cps Draft, 48cps NLQ
- . 1K Printer Buffer + 2 Fonts
- · Parallel Interface
- · Graphics Resolution: 144 x 72dpi
- . Epson and IBM Emulation Mindows compatible using Epson/HP drivers included as standard in Windows 3.1.)
- Automatic Sheet Feeder Option
- · Auto Paper Load, Paper Parking
- · FREE Silica Printer Starter Kit

PRINTER RRP \_\_ C149 225 TOTAL VALUE: \$174 SILICA PRICE: \$109 + VAT = £128.08



- Seikosha SP-2400
- 9-Pin Dot Matrix · 80 Column
- 300cps SD, 240cps D, 60cps NLQ
- 21K Printer Buffer + 5 Fonts
- Parallel and Serial Interfaces
- · Graphics Resolution: 240 x 144dpi
- Epson and IBM Emulation (Windows compatible using Epson/HP drivers included as standard in Windows 3.1.)
- Optional Auto Sheet Feeder Unit FREE Silica Printer Starter Kit (Wide Carriage Model Available SP-2415 -£219 +vAT = £257.33 PRI 8215)

PRINTER RRP .... £185 STARTER KIT £25 TOTAL VALUE: E210

SAVING: + VAT = £163.33 SILICA PRICE: \$139



24-PIN 80column 240cps

- Seikosha SL-90PLUS
- 24-Pin Dot Matrix
- 80 Column
- 240cps SD, 192cps D, 84cps LQ
- 20K Buffer + 9 Fonts
- Parallel Interface
- · Graphics Resolution: 360 x 360dpi
- Epson LQ850 Emulation
- · Windows Driver as Standard
- Semi-Automatic Sheet Feeder, Paper Parking, Optional Automatic CSF • FREE Silica Printer Starter Kit

PRINTER RRP £189 STARTER KIT £25 TOTAL VALUE: \$214 SAVING: £75 SILICA PRICE: \$139

+ VAT = £163.33 PF

### 24.PIN **COLOUR PRINTER**

### **180cps**

STARTER KIT

### INKJET

### **300CPS**

### INKJET

### 4PPM

LASER STARTER KIT

### LASER

£769.

SAVE



240 CPS 80 COLUMN

- Seikosha SL-96

- 24 pin Dot Matrix 240cps SDraft, 84cps LO 42K Printer Buffer 2 Scalable Fonts + 6 Bitmap Fonts
- Parallel Interface Graphics Resolution: 360 x 360 dpi
- Epson LQ870 Emulation with Colour Function
- Colour Windows Driver as Standard Colour Printing as Standard (Includes Colour Ribbon Black Ribbon Optional Extra)
- Friction Feed/Push Tractor Optional Automatic Cut Sheet Feeder
- FREE Silica Printer Starter Kill
- PRINTER RRP £249 STARTER KIT £25

TOTAL VALUE: £274 SAVING: £105 SILICA PRICE: £169

+ VAT = £198.58



180 CPS 80 COLUMN

- SpeedJET 200 Inkjet Printer
- 50 Nozzle Inkiet Head
- 180 CPS Draft, 120 CPS LQ (10cpi)
- Print Through 2.67 Pages Per Minute
- 128K Printer Buffer 3 Built-In Fonts
- 1 x IC Card Slot for Buffer Expansion/Fonts Parallel Interface - Graphic Resolution 300 x 300dpi
- HP Deskiet Plus Emulation (PCL3+)
- Windows Driver Standard
- Semi Automatic Single Sheet Feeder
- Optional Automatic Sheet Feeder 70 Sheets (£35 + var)
- Ultra-Quiet Less Than 45 dB/A

PRINTER RRP £235 TOTAL VALUE: \$235

+ VAT = £210.33SILICA PRICE: £179



300 CPS

- SpeedJET 300 Inkjet Printer
- High Capacity 128 Nozzle Head
- 24K Printer Buffer 3 Built-in Fonts · Large Ink Tank - up to 4.2 Million Characters
- 300 CPS Draft (10cpi) 300 CPS LQ (10cpi) 80% Faster Than Most of the Competition
- 2 IC Card Slots for Buffer Expansion + Fonts
- Parallel Interface Graphics Res. 300 x 300dpi
   HP Deskjet Emulation PCL3 (Windows compatible us
- Epson/HP drivers included as standard in Windows 3.1.)
- Built-in Automatic Sheet Feeder 100 Sheets
- Economical to Run only 1.3p per page . Illtra Quiet - 46dR(A) Maximum
- PRINTER RRP £359 TOTAL VALUE: £359

+ VAT = £292.58 PRIS SILICA PRICE: £249

£14.69

4 PPM

- 300 DPI OP-104 - 4 Pages per minute
  HP LaserJet IIP™ Emulation
  (Windows compatible using Epson/HP drivers inc. as standard in Windows 3.1.)
  Resolution: 300x300dpi - 14 Fonts

- Uses Original HP® Font Cards
   Postscript Emulation Option (Extra)
- Optional IBM, Epson & Diablo Emulation Cartridges
   Centronics Parallel & RS232C/RS422 Serial Interfaces
- 512K RAM expandable to 2.5Mb
- Flexible paper handling: Standard paper cassette 100 sheets. Optional 2nd bin 300 sheets
- Cable required: CAB 7500 for PC £9.95 or CAB 7614 for ST/Amiga £12.95

PRINTER RRP \_\_\_\_ £899 TOTAL VALUE: £899 SILICA PRICE:

+ VAT = £492.33 LASE

### THE SILICA SERVICE

Before you decide when to buy your new printer, we suggest you think very carefully about WHERE you buy it. Consider what it will be like a few months after you have made your purchase, when you may require additional peripherals and accessories, or help and advice. And, will the company you buy from contact you with details of new products? At Silica, we ensure that you will have nothing to worry about. With our unrivalled experience and expertise, we can meet our customers' requirements with an understanding which is second to none. Complete and return the coupon now for our latest FREE literature and begin to experience the "Silica Service".

- FREE OVERNIGHT DELIVERY:
- TECHNICAL SUPPORT HELPLINE:
- PRICE MATCH:
   Wa match competitors on a "Same product Same price" basis • ESTABLISHED 15 YEARS:
- PART OF A £50M COMPANY (with over 200 staff):

- SHOWROOMS! on and training facilities at all our stores.
- . THE FULL STOCK RANGE:
- FREE CATALOGUES:
  Will be mailed to you with special offers and full details of hardware peripherals and software.

• PAYMENT:



MAIL ORDER: 1-4 The Mews, Hatherley Rd, Sidcup, Kent, DA14 4DX Order Lines Open: Mon-Sat 9.00am-7.00pm (Sat 9.00am-5.30pm) No Late Night Opening	Tel: 081-309 1111 Fax No: 081-308 0608
CROYDON SHOP: Debenhams (2nd Floor), 11-31 North End, Croydon, Surrey, CR9 1RO Opening Hours: Mon-Sat 9.00am-6.00pm Late Night: Thursday - 9pm	Tel: 081-688 4455 Fax No: 081-686 4658
ESSEX SHOP: Keddies (2nd Floor), High Street, Southend-on-Sea, Essex, SS1 1LA Opening Hours: Mon-Fri 9.30am-5.30pm (Sat 9.00am-6.00pm) Late Night Thursday - 7pm	Tel: 0702 468039 Fax No: 0702 468039
IPSWICH SHOP: Debenhams (2nd Floor), Waterloo House, Westgate St, Ipswich, IP1 3EH Opening Hours: Mon-Fri 9.30am-5.30pm (Sat 9.00am-6.00pm) Late Night: Thursday - 9pm	Tel: 0473 287092 Fax No: 0473 287092
LONDON SHOP: 52 Tottenham Court Road, London, W1P 0BA Opening Hours: Mon-Sat 9.30am-6.00pm  52 Tottenham Court Road, London, W1P 0BA No Late Night Opening	Tel: 071-580 4000 Fax No: 071-323 4737
LONDON SHOP: Selfridges (Basement Arena), Oxford Street, London, W1A 1AB Opening Hours: Mon-Sat 9.30am-7.00pm Lale Night: Thursday - 8pm	Tel: 071-629 1234 Extension: 3914
SIDCUP SHOP: 1-4 The Mews, Hatherley Rd, Sidcup, Kent, DA14 4DX	Tel: 081-302 8811

Surname:
Postcode:

# **TECH TALK**

Come in Atari wherever vou are...

he latest batch of rumours on the networks is that Atari have either stopped software and TOS/ MultiTOS development or have halted manufacture of com-



puters altogether. Atari remain rather quiet in their response; their only comment was to deny it.

So what is the truth of the matter? Are Atari about to neglect many thousands of users in favour of game consoles? This is entirely possible but seems unlikely. Regretfully, Atari do not seem to be concerned with these rumours, which are damaging to say the least. They could easily counter these by saying that new beta versions of MINT, MultiTOS, CD-ROM drivers, AtariWorks and others have been distributed among developers. In fact, the latest batch arrived only days before writing this column.

It is true that all the developers at Atari are busy with the Jaquar. Atari is a small company and instead of hiring more programmers, they decided to use the available team. This has caused unfortunate delays with MultiTOS and TOS 5 which are virtually ready for public release and offer many benefits to existing users - so much so that TOS 5 features are already public knowledge via the Atari Compendium, a programming reference book that is avail-

The Falcon has been a commercial failure in the opinion of most users. I have to agree, but it is a real shame. Every Falcon owner I speak to is extremely happy with his investment, me included. In contrast, we now have four multi-tasking systems to choose from - not even the PC can beat this! New programs are still appearing and most are compatible with the older ST and TT, but some are Falcon specific. On the word processing front, That's Write 3 and Papyrus are in the pipeline along with Chagall and DA's Picture for image manipulation as you probably know from reading this magazine. With the forthcoming release of Voice Mail systems and the availability of programs like STraight FAX, which can now run as a desk accessory, the Falcon should be an ideal tool for the small office.

I am committed to the Falcon and will continue developing software for the TOS range as will many others. I would like to see Atari take a few days off from the Jaguar and release all the products that are just sitting there ready for the general public. This will boost everyone's confidence, increase Falcon numbers and help sales of other products, which in turn will cause developers to produce more programs. I just hope that someone at Atari Corporation is reading this...

Apart from being a technical writer for ST Review, Ofir Gal is also a registered Atari developer and Falcon owner. He gets a gold star for his programming of HiSoft BASIC's GEM toolbox but a definite black mark for the time-keeping of his writing...

# HARD DISK

Including ext. case, SCSI drive, 1 Year warranty.

170Mb...£299 340Mb...£399

- 10 DD DISKS

### **CALL FREE ON** 0800 833618



FAX 081 880 3748

Visa and Master Cards accepted. All prices include VAT.

Prices subject to change wi



206A High Road, London N15 4NF

Family Roots is an invaluable aid to both professional and amateur genealogists. It is designed around an integrated workbench which allows you to create your family tree graphically on the screen by linking directly between the individuals. The powerful database can be viewed instantly at the click of a mouse button. The search function enables fast cross referencing and multiple scanning.

What The Press are saying about Family Roots:"It can certainly recommend it if you are working on a family history – Family Roots is

"I can certainly recommend it if you are working on a family history – Family Roots is going to simplify your record keeping enormously and is a pleasure to use." – Micro Computer Mart

Computer Mart

"Certainly more than you'll ever need, unless you manage to trace your relatives back to Fred and Wilma Flintstone." – Atari ST User

"All in all, the best genealogy program available for the ST and well worth the money if you are considering tracing your family." – ST Format

To order your copy of Family Roots, send a cheque or postal order for £24.95 to the address below. UK postage free, please add £1.50 for Europe or £3.00 for Rest of World.

A disk with useable demos of Family Roots, Around The World, Stone Cold Sober and Professional Virus.

FALCON

### OVER 2,500 DISKS OF TOP QUALITY PUBLIC DOMAIN AND SHAREWARE

FALCON Software

PUBLIC DOMAIN AND SHAREWARE
for the ST, STE and FALCON

After many years supporting the Atari ST. Floppyshop were the first company to offer PD and Shareware for the Falcon 030. Unlike some PD Libraries who advertise Falcon software and copy the disks on PCs, we have had a Falcon for over a year and actually take the time to test the software on our machine, ensuring a professional service all round. Both our catalogues are currently the most comprehensive available from any supplier. Over the coming months, our support will further extend into several new commercial releases of our own, all of which will be compatible with the new machine. We also have Falcon specific software under development. This in no way lessens our commitment to our ST and STE customers. We remain firmly behind the entire ST range. Our catalogues are disk based and simple to use. It has a powerful search facility and can output to printer if required. Floppyshop are also distributors of the Budgie UK Licenseware range. For a free copy of either catalogue disk, send us a blank disk with a note of your name and address, stating whether you require the ST or Falcon catalogue. Alternatively you can send a Cheque or PO for 80p and we'll supply the disk. Please make Cheque or PO (UK currency only) payable to Floppyshop. Major Credit Cards welcome. UK Postage FREE, Overseas Postage to: Europe £1.00 per order. Rest of World 10% of order value (minimum charge £2.00).

### COMING SOON...

ChromaStudio 24 – The Ultimate Graphic Tool for your Atari Falcon, is in the final stages of development. It will set the standards that others will follow, in art, animation, morphing and image processing, making it the most all encompassing program of its kind on any computer. Chroma is expected in February, watch this magazine for release date


Floppyshop, Dept STRev, PO Box 273, Aberdeen, AB9 8SJ

ceral Office/Technical Queries Tel/Fax: (0224) 586208 Credit Card Orders Only Tel/Fax: (0224) 312756

Andrew Wright looks into the future of computer animation with a preview of DA's Vector Pro.

without a doubt, DA's Vector can realistically lay claim to being one of the most innovative graphics packages ever to hit Atari screens. The news that Digital Arts have come up with DA's Vector Pro, an enhanced version with scores of basic improvements and some radically new ideas, will make a lot of mouths water.

In fact, claim Digital Arts, the new version is the core element in the first fully digital video production system for the Atari. DA's Vector Pro will be the main tool for adding computer generated graphics and titling to digitised video sequences (including digitised sound) and then exporting them at professional resolutions back to high quality video tape. This is pretty adventurous stuff – one second of real video takes up some-



DA's Vector Pro now boasts multi-copy options.

# pretty adventurous stuff – second of real video takes up s

# PRO VECTOR

# A REVOLUTION IN ATARI GRAPHICS

DA's Vector is a vector graphics package that offers far more than just drawing. It can create complex animations using keyframe techniques, automatically generate a number of different charts and graphs and create true colour output using an internal 24-bit palette. With PostScript and Calamus font support, a 3D extrusion function and the multiple

layering facilities demanded by professional designers, it's not hard to see why it has been so successful.

Better still, DA's Vector will also run on any Atari although 2Mb of memory, a hard drive and a high resolution screen mode are required. For ST/STE owners this means either a monochrome monitor or a colour graphics card.

DA's Vector Pro will have much the same requirements and share the same 80 page ringbound A5 manual with a new section outlining the changes and an updated on-line help facility. The price has yet to be fixed but UK distribution will be through London-based CGS.



Colour gradients can be displayed in a number of steps to speed up the display.

thing like 30Mb of space on a hard drive – but having seen a beta of the Pro version, we're halfway there already

Monochrome images can now be imported in TIM format (a variation on TIFF) either for vectorising or for use as object fills. Linear and radial colour gradients can now be used to fill vector shapes, and bitmap images used as fills now rotate with the objects.

To speed up the display, which can be very slow indeed when colour gradients are being drawn, there is now an option to specify the number of colour steps on the screen.

Another new feature is the Blend tool. Blending turns one shape into another but leaves all the between stages on the screen to create a completely different object. Vector objects can be created with one or two sub-paths and the three separate objects can then be blended together with various colour gradients. The range of possibilities this opens up for creative design is enormous.

However, it is the animation editor that has gained the most, especially

in terms of new camera and filter functions. There is a separate camera for each layer of the animation, so sequences can be built up comprising several different objects moving in different directions and at different speeds. With the camera able to be directed to a specific track and even zoomed in and out to suit, extremely complex animations are possible.

The camera and its track are just like ordinary vector objects and both can be edited in the same way. The camera track consists of four Bezier curves and these can be adjusted, as with Bezier curves in the vector graphic part of the program, by moving the tangent points. An automatic "smooth curve" option is also provided. The camera itself can be resized proportionally (equivalent to changing the magnification) or disproportionately thus producing distortion.

Just as a filter can be placed over the lens of a real camera, DA's Vector Pro allows various filters to be inserted between the camera and the animated object. The filters include saturation and luminance filters, to alter the colour of the animation, and a threshold filter to create pixel-based fade ins and outs.

A fourth filter allows various tracks to be superimposed on others and all four can be combined to create an almost infinite number of special effects. It is even possible to use imported bitmap images, vector colour gradients and pure colour as filters.

With forthcoming modules for handling sound in AVR format and the promise of some exciting hardware, it looks as though real multimedia is about to arrive.



Image files used as fills can now be rotated and there are far more gradient options.

### FIRST COMPUTER CENTRE OPEN 7 DAYS A WEEK

OPEN MON - SAT......9.30AM-5.30PM SUNDAY OPENING......11.00AM-3.00PM THURSDAY NIGHT LATE ... 9.30AM-7.30PM **OPEN MOST BANK HOLIDAYS** 

PREFERRED DEALERS FOR ACORN, CITIZEN,

COMMODORE, DIGITA, PACE, PRIMA, SEGA, ROMBO, STAR, SUPRA, US ROBOTICS

### **HOW TO ORDER**

Order by telephone quoting your credit card number. If paying by cheque please make payable to the:
"FIRST COMPUTER CENTRE."

In any correspondence please quote a phone number & post code. Allow 5 working days for cheque clearance

- All prices include VAT
- All hardware/computers are genuine UK spec.
- Interest terms available
- **UK MAINLAND DELIVERY TARIFFS**
- Standard Delivery.....£1.00
- Guaranteed 2 to 3 day
- (week days) Delivery.....£2.50
- Guaranteed Next Day
- (week days) Delivery.....£4.90
- Open seven days a week
- I 100 sq. ft. showroom
- Free large car park
- Overseas orders welcome
- Full repair service
- Educational orders welcome

### SALES & TECHNICAL

24 HOUR MAIL ORDER SERVICE 6 LINES!

0532 319444

FAX: 0532 319191

FOR DESPATCH & RETURNS **ENQUIRES TEL. 0532 319444** 

SHOWROOM ADDRESS:

DEPT. STR, UNIT 3, ARMLEY PARK COURT. OFF CECIL STREET, STANNINGLEY ROAD, LEEDS, LS 12 2AE.

(Follow A647 signs from

Leeds City Centre)

Easy access from A!, MI & M62 Prices are subject to change without notice. E&OE.



2% surcharge on AMEX

### THE ATARI JAGUAR

This is the console to beat the rest. True 64 bit machine making it amazingly fast, fast 3D real time animation, 16 bit stereo sound better than CD quality. Astounding graphics capability from a palette of 16 million colours.

£194.99

### THE ATARI FALCON

16 Mhz 32 bit technology for fast processing, 1.44 Mb floppy disk, 1, 4 or 14 Mb configurations. Software bundle comes with CALAPPT personal information manager, Procalc spreadsheat, Talking Clock, plus Landmines and Breakout

Imb 0HD.....£494.99 4mb 0HD.....£689.99 4Mb 65 Mb HD.....£789.99 4Mb 127 Mb HD.....£889.99 4Mb 209 Mb HD.....£989.99

### **ATARI 520STE REFURB PACKS**

This is a imited offer while stocks last. We have a large quantity of <u>as new</u> refurbished 520STE's from only £109.99 with full 12 month warranty. Software packs available, please ring for details

only £109.99 for STE base packs or £124.99 with STE software packs JUST ADD £15.00 FOR IMB VERSION

Atari STFM Refurb packs also available from just £79.99!

### **ATARI 520 STFM**

includes STOS, Neochrome, First Basic, ST Tour, Bomb Jack, Carrrier Command, Out Run, Space Harrier & Discover ST book

only £146.99

### ATARI IMb DISCOVERY PACK

This pack now comes with: Sim City, Final Fight, 9 Lives, First Word word processor, Neochrome, animation package & ST Basic.

now only £199.99!

We can also upgrade the Atari STE Discovery

1	Meg	versi	on	£2	09.99
				£	
4	Meg	ersi	on	£	POA

### THE 1040 STe FAMILY **CURRICULUM PACK**

With I Meg as standard this pack must be one of the best educational packages. Inc. ST Word, ST Base, Hyperpaint 2, Music Makeer 2, First Basic, Micro Maths, French Mistress language tutor, Reading tutor & general knowledge tutor, Mouse & manuals

now only £199.99

### THE 1040 STe MUSIC MASTER PACK

With I Meg as standard this pack must be one of the best musical packages. Includes Steinberg Pro 24 III which has the ability to record & play up to 24 tracks simultaniously also includes Mouse & manuals

now only £199.99

### FIRST EXTRAS PACK

With the FIRST EXTRAS Pack you can make sure you have every thing you need when buying an Atari. Contains:

Top quality microswitched Powerplay Cruiser joystick

Mouse Mat

only £29.99 Dust Cover • 10 high quality Blank Disks

Plus 3 extra games!!

### CALAMUS DTP

Calamus 1.09n....£94.99 Calamus S v2.....£319.99

Calamus SL.....£549.99

Calamus Outline Art .V3.£234.99

# COMPUTER CENTRE (LEEDS) Tel: 0532 3 1944 PRINTERS OKI

HEWLETT Stair PACKARD

All our printers come with ribbon/toner, printer drivers (if available), paper & cables!

Canon BJ10sx.....£199.99 ut. Large buffer Canon BJ200.....£304.99 3 page a min speed, 360 dpi, small footprint & 80 page sheetfeeder Canon BJ230.....£359.99
wide carriage version of above Canon BJ300.....£419.99 Desktop bubble jet with laser quality

Canon BJ330.....£464.99

Wide carriage version of the BJ300
New!Canon BJC600 Col ...£574.99 BIIO Autosheetfeeder.....£49.99

CITIZEN

Citizen printers have a 2 year guarantee ABC Colour printer New!....£184.99 simple to use 24 pin printer only £159.99 if bought without the colour option

Swift 90 Colour.....£169.99 Excellent value 9 pin colour. Highly recommended Swift 200 Colour.....£204.99

Same out put as the 240 but with less facilities Swift 240 Colour.....£249.99

24 pin, 240cps draft, 10 fonts, quiet mode, 240cps. Projet II.....£254.99 new inkjet printer with built in auto sheet feeder Swift Auto Sheet feeder....£79.99

**HEWLETT PACKARD** HP Deskjet Portable.....£274.99

HP510 mono.....£261.99 HP 500 Colour.....£309.99 HP 550 Colour.....£484.99

4 times faster than the HP500C!! All HP printers come with a 3 year warranty **SEIKOSHA** 

Seikosha SP-1900.....£124.99 Seikosha SP-2400.....£154.99 Seikosha SL-90.....£159.99 Seikosha SL-95.....£295.99 Seikosha Speedjet 300....£319.99

12 month extended warranty £10.00 STAR

Star LC20.....£132.99 180 cps draft, 45 cps NLQ, quiet mode and multi fonts,

Star LC 100 colour.....£139.99 9 pin colour, 8 fonts, 180 cps draft, 45 cps NLQ

Star LC200 colour.....£195.99 9 pin colour, 8 fonts, 225 cps draft, 45 cps NLQ, A4

NEW! Star LC24-30 Col......£229.99 NEW! Star LC24-300 Col......£299.99

24 pin quality, 210 cps draft, 67 cps LQ, 39K buffer expandible to 48K, 10 fonts and quiet mode. Star LC24-200 colour.....£264.99

th 30K buffer expandable to 62K Star SJ48 Bubble jet.....£205.99

Laser quality, ultra quiet, Epson compatible & portable NEW! Star SJ144 Colour Thermal Stunning affordable colour printer: 3 PPM, low running costs only £439.99

Star SJ48 Autosheet feeder..£49.99

PRINTER CONSUMABLES

Canon BJ10 cartridge
Citizen Swift mono ribbon......
Citizen Swift Colour ribbon..... Citizen Swift cover..... Double life 500 cartridges... HP500 mono cartridges.
Re-Ink Spray for mono ribbons...
Star LC 10/20 cover
Star SJ48 cartridge.
Star SJ48/BJ10 Refill kit. Star SJ144 mono cartridges (3 pack)......£16.99 Star SJ 144 colour cartridges (3 pack)... FULL STOCK OF RIBBONS, C AND INK REFILL CARTRID ALWAYS AVAILABLE £POA

come complete with a free Atari lead.

### Sonica Colour Monitor

Colour stereo monitor. medium resolution, Replaces the Philips 8833 which is no longer available

only £194.99

### The ATARI Hi-Res mon

Ideal for use with the new Falcon computer, this monitor is not however compatible with the ST/S Inc. built in tilt & swivel stand.

only £119.99 PRIMA Trust Hi-Res

High resolution 14"mono monitor, 640 \* 400 resolut Stable image and razor sharp quality. Comes with b in tilt & swivel monitor stand

only £129.99 Prima Colour SVGA

High quality colour SVGA monitor. .28 dot pitch. use with the Falcon

only £254.99 Sharp TV/Monitor

comes with full remote control

only £189.99

### MICRODEAL PRODUCT

Concerto	£29
Clarity (Falcon)	
Playback Stereo Cartridge	
Replay 8	
Replay 16	
Stereo Master	
Quartet Sequencer	
Video Master Sampler	£49
Video Master (Falcon)	
Video Master RGB	
Colour Master RGB Splitter	
4 1 14 17 19 1	

### SUPRA MODEMS

Supra-Fax 144LC V.32 bis (14400 baud!)

Low cost version of the classic V32Bis Fax modern. Feati as below but class I fax only and LED display

only £159.99! The Supra-Fax Modem

V.32 bis (14400 baud!) Send & receive fax messages using fax s/w. This modem from Supra has full 14400 baud capabil Spec includes V.32bis, V.32, V.22bis, V22, V21, MN 5, V.42, V42bis, Class I & 2 commands, 9600/14 Group 3 Fax. Includes free modem comms s/w cable!!

REE COMMS Only £209.99!

Supra Fax Plus.only £119.99

Send & receive faxes! (needs FAX s/w) Even faster the standard 2400 from Supra with auto dial & a receive. 9600 bps Hayes comp. V22Bis, V42 Bis, M2-5 & auto adjust to maximise transmission spellncludes free modem comms s/w & cable!!

Supra 2400....only £64.99

Get on line using this great value fast modem with a dial & receive. 2400 baud Hayes comp, V22 BIS. Inclufree modem comms s/w & cable!!

Straight fax software only £39.99 Fax software is not included with Supra moder All Supra Modems come with a 5 year warran

## ROBOTIC

PREFERRED DEALERS

Sportster 2496+FAX Sportster | 4400 FAX. £245 WorldPort 14400 +FAX. £25 Courier HST (16.8)... Courier V32bis Terbo +FAX... Courier HST/Dual 16.8 Fax.... ...£486 Courier HST/Dual 16.8 Terbo Fax...

### If you thought V32bis was fast try the terbo! T come with a 5 year warranty & ore BABT Approved PACE MODEMS

MicroLin V22b FAX.....£175. MicroLin V32b FAX.....£274.

5 year warranty and FULLY BABT Approved

## New!VIDI 12 ST **BY ROMBO**

ficial dealers for Rombo, we are able to offer this ent package at a great price. Vidi 12 ST replaces the ous Complete Colour Solution with a higher offication but a lower price!

> only £105.99 **VIDI-ST**

quality digitizing. Inc Vidi chrome colourising

only £79.99 RGB SPLITTER

bles you to Colour Digitise in a second. Replaces red on blue filter set. Can be used with all Rombo iducts

only £54.99

## ICD FA-ST HARD DRIVES

ese drives are fully auto booting and to parking. The metal case has a very all footprint , fast access and is <u>VERY</u> UIET.

e DC range come with a built in real ne clock and disk cache as standard at can reduce disk accessing time by

Standard warranty I year.

FA-ST Controller (no HD) only £179.99

A-ST 52DC.....19ms

only £339.99 FA-ST 105DC.....16ms

only £349.99 FA-ST 170DC......16ms

only £379.99

FA-ST 213DC......16ms only £399.99

FA-ST 245DC......16ms only £439.99

FA-ST 330DC......16ms only £494.99

FA-ST 520DC......16ms only £815.99

ICD Link.....£84.99

### **BARESCSI DRIVES**

uantum 52Mb.....£189.99 uantum 127Mb.....£179.99 uantum 170Mb.....£199.99 axtor 213Mb.....£219.99 axtor 245Mb.....£254.99 axtor 330Mb.....£309.99 ijitsu 540Mb.....£634.99

### **EMULATORS**

Falcon PC Speed 286 !6 Mhz.£224.99 PC Speed 8Mhz PC/XT only £54.99 8Mhz AT SPEED only £129.99 16Mhz AT SPEED only £194.99 Fitting service available and full repair service on all Atari Product!!

With bright & sharp grey scale performance & flexible scanned image display manipulation options. Options include Clean up, embolden, resize & flip.

only £94.99 Alpha Scan Plus

New version of this famous 400 DPI scanner. Includes Touch up and Merge-it software enabling you to alter and manipulate high resolution images. Needs I Mb of

only £129.99

### **MICE & TRACKERBALLS**

Alpha Data Mega Mouse

90% rating by reviewers 290 Dpi. Our best selling only £12.99 or £14.99

for 400 Dpi version Datalux Clear Mouse

£19.99

Zydec Trackball £29.99

Golden Image Trackbail £36.99

### DISK DRIVES

Zydec 3.5" Drive

I meg external drive, high quality low noise drive. Inc

only £57.99

Power 720B 3.5" Drive

This I meg external drive comes with Virus checker, built in Blitz turbo and boot switch for drive B. Includes PSU

only £69.99

### **ICD ACCELERATORS**

Selectable 8/16 MHz ROM access Includes 32k static RAM

Ad Speed ST.....£139.99 Ad Speed STE ......£159.99

### **ROM SHARERS**

Upgrade your Atari to TOS 2.06 with this easy to install add-on. Gives you the capability to switch between your old TOS and 2.06

only £64.99 inc TOS 2.06 ROM

### Marpet RAM EXPANSIONS

New! XTRA-RAM+8

Upgrade your STe or Mega ST up to 12Mb using SIMMS. Just add the cost of SIMMS to get your price

£57.99 unpopulated

The Deluxe range of RAM expansions by Marpet for the older STFM must be the best available on the Atari. Expandible to 4 Mb by the use of 1\*8/9 SIMMS modules, the 512k expansion is ideal for the user who may need more RAM later on.

STFM Deluxe SIMMS modules Mb unpopulated.....£24.99

Mb populated to 512k.....£34.99 Mb populated to 2 Mb.....£92.99

4 Mb populated to 4 Mb....£159.99 Marpet products come with a 12 month warranty

Prima RAM expansion

512K STe.....£9.99 4 Mb STe..... ....£134.99

14 Mb unpopulated for the Falcon only £84.99
uses SIMM boards for RAM so just add the cost of SIMMS to get your populated price

Prima products comes with a full 2 year guarantee

### **OTHER PERIPHERALS**

### The Zy-Fi Stereo System

This is a powerful speaker system with built in stereo amplifier. It will plug into an Atari STE, Commodore Amiga or Acorn Archimedes. The speakers are optimised with reflex ported cabinets. Complete with its own power supply the Zy-Fi system can also be powered by batteries

only £36.99

### THE POWER RIPPER (with Supermon s/w)

The ultimate cartridge for the Atari ST. Essential tool for programmers and game players alike, gives you the Ability to rip into any Atari program on the market

only £39.99

### **RAM CHIPS**

I MEG by 8/9 SIMM boards as used in the Atari STE and Frontier Deluxe expansion modules

only £39.99 (per Mb)

### **FORGET ME CLOCK 2**

This is a real time clock that plugs into the cartridge port. Includes a through port and software for setting time and date. All Frontier products carry a full 2 year guarantee

only £17.99

**NEW! Tabby Graphics Tablet** 

86% rated in ST Format January issue! only £49.99

**Atari Control Centre** 

only £36.99

Mouse/joystick switcher

put joystick and mouse into one port only £13.99 (manual switching version) or £19.99 (auto switching version)

**Monitor Switcher Box** 

switches between mono & colour monitors, such as SM144 & 8833 MK2

only £17.99

## **ACCESSORIES**

Video Scart SwitchLly.yy
Joystick & Mouse extension leads£4.99
Mouse Mats (high quality)£3.99
40 Cap lockable disk box£4.99
100 Cap lockable disk box£6.99
90 Cap Stackable Banx Box£8.99
150 Cap Stackable Posso Box£18.99
*add £3.00 delivery if purchasing just one Posso or Banx box. STD delivery
when purchased with other product or when buying 2 or more.
ATARI 520 Dust cover

14" Monitor Dust cover.... 12" Monitor covers...... £5.99 ST To Scart cables..... STD 1.8 Metre printer lead.... Modem & Null Modem cables. £9.99

### PLUS SPECIAL OFFER!!

This excellent bundle comes with Timeworks 2 and First Word Plus 3.2 only £84.99 or First Word Plus 3.2..only £45.99

and TimeWorks 2.. only £39.99

### DISKS

All disks are 100% error free guaranteed New High density 3.5 inch bulk and branded. Please phone for best prices!

QTY 3.5" DD/DS OR 3.5" DD/DS BRANDED

Branded disks come complete with labels

Disk Labels...500...now only £6.99 Disk Labels..1000....now only £9.99

Home Accounts 2..... Home Office Pack by Microdeal. LDW Power | Spreadsheet..... Prodata Database.... System 3 Accounts.....Timeworks Data Manager Pro

### MUSIC/SOUND

E-Magic Notator Alpha.. E-Magic Logic. E-Magic SL..... Musicom By C

### PROGRAMMING

UTILITIES

The ultimate backup utility for the Atari by HiSoft . Essential for users of hard drives. Recently reviewed in ST Format (August) & awarded GOLD status only £34.99

## VIDEO AND GRAPHICS

Ray Start ray tracing software..... NEW Touch Up scanner software.....

WORD PROCESSING & DTP

Protext 4.3
Fast, flexible & reliable, this is the best sub £100
WYSIWYG word processor for the ST. Wide
range of printer drivers, columns & box mode &
spell check as you type. With mail merge, Help,
English dictionary & lightning fast operation,
Protext is the one!

Pagestream 2.1
A powerful DTP package. This is the very latest version which includes 10 compugraphic fonts, spell checker, comprehensive text manipulation and effects and much more.

only £169.99 UK Spec.

The successor to the popular Timeworks ST this new version boasts over 40 new significant features.

LIMITED OFFER! only £39.99!

### FULL REPAIR/UPGRADE SERVICE AVAILABLE

As an official Atari dealer we offer a FREE quotation on your Atari or any peripheral (monitors, printers etc).

A delivery tariff of just £5.00 is charged or alternatively you can visit our showroom. We can also arrange a courier pickup at an additional cost of £11.00

Tel 0532 319444


and ask for the service department

# ATARISPA STFM/STE Power Supplies...

Key Boards... £49.99 Internal Disk Drives..... ...£39.99 STe Motherboards..... £49.99 STFM Motherboards..... STe or STFM Cases..... £24.90 ... £POA DMA chip..... MMU chip..... .EPOA

# WRIGHT ISSUES

In flight with Top Gun...



read Ofir Gal's comments on speed (Tech Talk,

Xmas issue) with a great deal of interest. He and I are more or less at opposite ends of the Atari universe as far as our systems are concerned, but we do share some things in common. It would appear that a healthy respect for NVDI and what it can do is certainly one of them.

The last thing I want to do is get involved in a month by month battle of wits with a fellow columnist largely because he knows more about the inside of the ST than I ever will. But I would like to answer the same question he posed, but in slightly a different way.

Why are we so obsessed with speed? There's much more to it than the mine's-faster-than-yours syndrome. Consider the professional user who needs to convert a dozen or more files from one format to another, apply some special operation to them and then zip them up ready for transmission by modem to some far off destination. They could as easily be text files as full colour images and the destination could be a magazine or a DTP bureau.

If it takes fifteen minutes on a standard ST, it would take only five minutes on a 25 or 36 MHz machine. If that ten minutes can be saved on similar operations several times a day, it's not hard to see that an accelerated machine can save the user something like an hour a day. Fit an extra hour's work in and it won't be long before you start recovering the cost of that accelerator.

Now the counter argument goes something like this. With a multi-tasking system you can do all this in the background and then get on with something else, such as writing a letter. Can you? I certainly can't! Multi-tasking is a complete waste of time unless you have the kind of mind that can cope with it.

In common with many other humans, I like to finish one job and then start another. I've got a logical ordered mind and that's the only way I can work. I can't concentrate on a letter when I'm subconsciously waiting for some other background process to finish. I need to know it's working and I need to know it's doing what I told it to do.

Consequently I spend a lot of time gazing blankly at the screen. That's why, in the words of Maverick and Goose, I feel the need for speed. I know I can justify it to my bank manager.

Andrew Wright is a freelance writer for various magazines and has been with ST Review since its inception. When not watching Top Gun, he can usually be found staring blankly at another, more familiar screen...

# WIZARD GAMES

1 NORTH MARINE ROAD, SCARBOROUGH, NORTH YORKSHIRE YO12 7EY TEL: 0723 376586

### FROM WIZARD GAMES

INOM	INCHES OFFICES	
B17 FLYING FORTRESS  BILLIARDS SIM	7.99	£9.99 + VIDEO £8.99 S £10.99 S £10.99 £10.99 E50.99 £6.99 £7.99 £7.99 £7.99 £6.99 £4.99 £4.99 £4.99 £4.99 £5.99 £5.99 £5.99 £5.99 £5.99 £5.99 £5.99 £6.99
	0.00	
MAICH OF THE DAY	9.99 WWF 2	£6.99
MANHUNTER SAN FRANCISCO 2	9.99	
NIGEL MANSELL	4.77	
THOSE INVITAGES INTERNATIONAL PROPERTY OF THE		D17.77

### **EDUCATION**

	FPO
PLAYDAYS 3-8 YRS	£9.99
FUN SCHOOL 2 Under 6/6-8/Over 8	£6.99
NODDY'S PLAYTIME 3-8	.£16.99
MAGIC STORY BOOK 5-14 YRS	
(White Illustrate Add Counds Animate unit aum	

£19.99 Teenage Queen, Captain Blood, Krypto 'n' Egg, BoBo, Safari Guns, Bubble+, TinTin, Purple Saturn Day, Jumping Jackson, Hostages

### **DOUBLE PACKS**

POSTMAN PAT 1 AND 3£6.99	HUCKLEBERRY HOUND + PIXIE & DIXIE£9.99
COUNT DUCKULA 1 AND 2£6.99	PACLAND/PACMANIA£6.99
THOMAS THE TANK ENGINE 1 AND 2£12.99	POWER MANAGER + WW1£10.99

### **WIZARD SPECIAL ANY 3 FOR £10.00**

200 21 H III 2 2 11 11 2 2 11
SUSPICIOUS CARGO
VENUS FLYTRAP
NEIGHBOURS
DISC
TUSKER
VOODOO NIGHTMARE
GUARDIANS
MINDFINDER
WILDWALVED

SNOWSTRIKE MANIX RESOLUTION 101 **XYBOTS** GEM X HOVERSPRINT INFESTATION TOP BANANA NITRO CENTREFOLD SQUARES STRIP POKER ACTION SERVICE CARV-UP MONTY PYTHON **OVERLANDER** TINTIN ON THE MOON SUPER SQUEAK JAMES BOND COLLECTION HANNABARBERRA COLLECTION

### COMPILATIONS

BOARD GENIUS
CLUEDO, SCRABBLE, RIISK£19.99
THE GREATEST
JIMMY WHITE, LURE OF THE TEMPTRESS,
SHUTTLE£19.99
KIDS PACK
POSTMAN PAT, THE MUNSTERS, COUNT
DRACULA£6.99
16 BIT MACHINE
SUPER CARS, SKIDZ, SWITCHBLADE, AXEL'S
MAGIC HAMMER£6.99
SUPER ALL STARS
ROBIN HOOD, MAGICLAND DIZZY, STEG THE
SLUG, CAPTAIN DYNAMO, CJ IN THE USA £8.99
COMPUTER HITS 2
TETRIS, TRACKER, JOE BLADE,
TAU CETI£5.99
THE POWER PACK
XENON 2, LOMBARD RAC RALLY,
TV SPORTS FOOTBALL,
BLOODWYCH£9.99
FLIGHT COMMAND
ELIMINATOR, STRIKE FORCE HARRIER,
SKYCHASE, LANCASTER,
SKYFOX II£9.99

SPORTS COLLECTION PRO TENNIS, WORLD CUP SOCCER, RUN THE GALINTLET £9.99 HIGH ENERGY NORTH & SOUTH, TINTIN ON THE MOON, FIRE & FORCE, TEENAGE QUEEN, HOSTAGES .....£10.99 QUATRO ARCADE PRO POWERBOAT, NITRO BOOST, SAS COMBAT,

£3.99 **QUATRO SPORTS** BMX, ITALIA 1990, ADVANCED SKI, PRO

£3.99

QUATRO FIGHTERS

SAS COMBAT, MIG 29, KAMIKAZE, GUARDIAN CARTOON COLLECTION TREASURE ISLAND DIZZY, CJ's ELEPHANT ANTICS,

SLIGHTLY MAGIC, SPIKE IN TRANSYLVANIA SEYMOUR GOES TO HOLLYWOOD ...... DIZZY'S EXCELLENT ADVENTURES

DIZZY PANIC, BUBBLE DIZZY, DIZZY PRINCE OF YOLKFOLK, SPELLBOUND DIZZY, KWIK

TURRICAN II, ST DRAGON, SWIV,

NIGHT SHIFT. £9 99

GAMES SUBJECT TO AVAILABILITY. PLEASE NOTE - A PHONE CALL RESERVES YOUR ORDER.

ORDERS UNDER £5.00 ADD 50p POSTAGE AND PACKING. CHEQUES AND POSTAL ORDERS MADE PAYABLE TO WIZARD GAMES. PLEASE ALLOW 7 DAYS FOR DELIVERY. OVERSEAS ORDERS PLEASE ADD £2.00 PER ITEM, EEC OR WORLD.

Creating fancy headlines in a word processor can be a real headache. Steve Pedler finds a program that eases the pain...

o make your documents or business stationery stand out, what you need is an eyecatching headline or logo. Not all DTP programs are well suited to this the range of text sizes and effects is often limited, and the results don't reach out and grab the reader's attention as they should... until now, that is, with the release of Textstyle, which is designed to produce text that does exactly that.

### **GOOD PEDIGREE**

Textstyle is written by Jeremy Hughes, the author of superb programs such as Fontkit Plus and Imagecopy. In small amount of text (up to brief, the program takes a 200 characters, which is ample for any headline or logo you might want to produce) and displays it in the chosen font and size. You can also apply a wide range of different effects to the text to make it stand out.

The program is installed by copying it and associated files onto your working disk. It does not require

Figure 2 -

available.

text styles are

at their intended size.

several adjustable

Text Style.

Text pattern

Shadow pattern

BITMAP AND VECTOR FONTS

The original fonts supplied with Atari GDOS were bitmap ones, in which each character is essentially a picture made up of tiny dots.

These have the disadvantages that a separate font file is required

for each point size and that scaling them invariably produces unacceptably low quality, although the fonts are of high quality

Vector fonts, on the other hand, contain a description of each character, independent of size, allowing one font file to generate almost any point size. Atari were very slow to introduce such



Figure 1 - the new ST Review logo!

GDOS to be present. Using Textstyle is very simple. Firstly, you enter the text to be styled. This can be directly via the keyboard or loaded as an ASCII file from disk. As an example of the results that can be achieved with Textstyle, let's design a new logo for this magazine.

The words ST Review can easily be typed in using the "Text" entry from the Edit menu. Then choose a font in which the logo will appear; Textstyle can use either GEM bitmapped fonts or Calamus vector fonts. The latter

Cancel

>> Values

are much preferred as the text can be scaled whereas GEM bitmap fonts cannot (see box). There are many Calamus fonts available from PD libraries, but we'll use the Clarendon Italic Light font supplied with Textstyle. Unfortunately, Speedo font support is not yet at hand, although the manual mentions that this may be available in future versions.

For the ST Review logo we'll choose a 30-point font (font size can be specified up to 999.9 points which is over a foot tall!). It's a lot of fun to experiment with the various effects, but for ST Review we want a restrained but eye-catching logo. The text needs to be a little thicker (and the degree of thickening is adjustable), and then 3D shadowing can be added; the end result is in figure 1. Figure 2 shows the text style dialogue box, with the various options that were set to produce this

### **OPTIONS**

There are many other options. For example, the font tracking can be altered which changes the gap between the letters. If Textstyle is used to style a whole paragraph rather than a word or two, then

199	OK
Calamus	Cancel
43 Italic	Add
0.0 point	Remove
: 35 points : + 2 dots	Default
	43 Italic 38.8 point 35 points

are adjustable.

leading (the space between the lines

Figure 3 - font size and spacing

of text) and text justification can both be set as in figure 3.

The current version of Textstyle only allows text to be displayed in straight lines. It would be even better if text could be made to flow around circles or be rotated to any angle. Perhaps in a future version?

Once the text has been processed. the result can be saved as an .IMG or TIFF file, ready to be imported into a graphics or DTP package. If a straightforward printout is required, Imagecopy (by the same author and also available from the ST Club) can be used.

### **VERDICT**

Textstyle is an excellent program. It is of use to anyone who wants to produce logos or headlines in large text sizes and with different effects even banners with huge text sizes, such as a single letter occupying a whole sheet of A4 paper. Highly recommended.

- ✓ Easy to use
- Generates superb logos and headlines
- ✓ Vast range of PD fonts

### PROS AND CONS

- × Only basic effects
- X No Speedo support

"Perfect for anyone who needs to produce large logos or headlines."

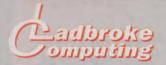
NAME: TEXTSTYLE **COMPANY: THE ST CLUB** CONTACT: 0602 455250 PRICE: £14.95

MIN MEMORY: 0.5MB

00000 **EASE OF USE** 00000 DOCUMENTATION **EFFECTIVENESS** 00000 VALUE FOR MONEY O O O O

**OVERALL** 

fonts and at least three different types of vector font are now in use. Atari have finally produced their own vector fonts (Speedo fonts from Bitstream) and it seems likely that these and Calamus fonts will become the de facto standards on the ST.





### 33 Ormskirk Rd. Preston, Lancs, PR1 2QP

Ladbroke Computing International are one of

the longest established home computer dealers in the U.K. We have developed an extensive customer service policy which involves testing of all hardware prior to despatch to ensure that goods arrive in working order, offering free advice and support over the phone and keeping customers informed. Although our prices are not always the cheapest we do endeavour to offer consistently good receive and backers. service and backup.

All prices are correct at copy date 17/01/94 (while stocks last), and are subject to change without prior notice. All prices include VAT but exclude delivery.

You can order by mail Cheques/Postal Orders made payable to Ladbroke Computing. Or give your credit card details over the phone.

Postal delivery is available on small items under £40 (Normally £3, phone for details). Add £7 for courier delivery. Next working day delivery on mainland UK subject to stock (£20 for Saturday delivery).

> Open Mon-Sat 9.30am to 5.00pm. Ladbroke Computing Ltd trading as Ladbroke Computing International.

Fax: (0772) 561071 Tel: 9.00am-5.30pm (5 Lines)



The Star SJ144 is a Colour/Mono thermal wax transfer printer which gives glossy colour output on normal

• 360 dpi resolution

Colour Ribbon

Lasers

Ricoh LP1200

Emulates Epson LQ 860, IBM Proprinter & NEC graphics

outen import	~0
Mono Ribbon	25
Star	
Star LC100 Colour	£149
Star LC24/100 Mono	£169
Starjet SJ48 Bubblejet	£210
SJ48 Sheet Feeder	£55
SJ48 Ink Cartridge	£19
Citizen	
Citizen Swift 240 Colour	£260
Citizen PRO Jet	£209
Hewlett Packard	
HP Deskjet 510	£309
HP Deskjet 310	£239
HP Deskjet portable	£212
HP Deskjet 550 Colour	£599
Hp DJ500 Colour ink cart	£26

Add £3 for cable, Add £7 for delivery

£699

# Data Pulse Plus



The Data Pulse Plus range of drives features a full metal case with integral PSU ideal as a monitor stand.

All Data Pulse Plus Drives now come configured with industry standard 50 way SCSI Centronics sockets which allows connection of the ICD LINK (no clock) for use on the ST or a SCSI II cable for use on the Falcon etc.

To ensure the highest possible reliability, the drives are tested at every stage of assembly by skilled

# Monitors/

**Dataview Mono ST** The Dataview Monochrome monitor comes complete with our custom designed adaptor. The adaptor incorporates a small beeper and also a 2.5mm output for better sound reproduction. The monitor/ adaptor combination is fully compatible with all ST high resolution programmes and includes a tilt/swivel stand.

### Multisync Monitor

Microvitec 1440	£399.99
ST Switch Box	£29.99
Falcon VGA adaptor	29.99

The Microvitec 1440 is a multisync monitor compatible with both the Atari ST and the Falcon. Utilising the ST switch box it is possible to display all three ST resolutions on the same monitor. Also compatible with screen blaster for the FALCON.

> "Microvitec 1440...Highly recommended"-Atari ST User

### Dataview .28 SVGA

£239.99 This high quality SVGA colour monitor comes complete with Falcon adaptor. The .28 dot pitch gives the highest quality picture (Falcon will only display 256 colours in high resolutions).

ST-SVGA adaptor	£19.99
Falcon-Composite	£9.99
Falcon Scart	£13.99
Falcon-ST Mon adaptor	£9.99
SCART STE cable	£9.99
SCART STFM cable	£9.99

### Scart TV's

Samsung Cl5322X £249.99 The Samsung CI5322X is a 20" TV with SCART input for high quality display of computer output. It also features remote control, on screen displays, Auto tuning system (requires SCART lead).

Samsung C13352X £179.99 The Samsung C13352X is a 14" SCART input TV with remote control and on-screen displays (requires SCART lead).

technicians.

All drives are ready to 'Plug in and Go' when you receive them. When you first boot up your hard drive you will find a wealth of Public Domain Utilities which have been selected by our support staff.

All Data Pulse Plus Drives include 12 months warranty and free phone advice and support by genuine Data Pulse Plus

The low power consumption of these Autoparking Autobooting mechanisms means that they can operate well within their safe operational temperature ranges without the need for fan cooling. This coupled with the design of the case results in probably the quietest Hard Drive range available for the ST.

Floptical drives are a reliable, high density, replacement media drive for the ST or Falcon. Due to an optical positioning system the Floptical drive is capable of storing 21Mb of data on one 3.5" Floptical disk. The drive can also read/write 720K and 1.44Mb HD disks.

Re-Writeable Optical drives are a new addition to the Datapulse range,

## Falcon 030

16MHz 32 bit 68030 Central Processor, 16MHz Blitter, 32MHz 56001 Digital Signal Processor

1.44Mb 3.5" Floppy, up to 14Mb RAM. Displays 65536 colours from 262144 palette at 768 x 480 resolution

8 Channel 16 bit, high quality. Stereo

Souria Sampling	
FALCON 1Mb RAM No HD	£499
FALCON 4Mb No HD	£699
FALCON 4Mb 64Mb HD	£799
FALCON 4Mb 127Mb HD	£899
FALCON 4Mb 209Mb HD	£999

## STE Packs

1040 STE	£199.99
2Mb STE	£269.99
4Mb STE	£329.99

# 3.5" External Drive

Zydec 3.5" External Floppy drive. Includes own external power supply.

£59.99

# Eklipse Mouse

High quality 300 dpi mouse with microswitched buttons ST/AM.

£11.99

# Marpet Upgrades

Marpet upgrades for the ST are "plug in" and require no soldering. They are compatible with most motherboard layouts and come with full fitting instructions. These boards accept SIMM boards and are upgradeable at a later date. Please check that MMU and Shifter are "socketed' before ordering.

Unpopulated Marpet Board See SIMM prices below Forget Me Clock II £13.99 512K SIMM'S £7.99 2MB SIMM'S £59.99 4MB SIMM'S £119.99

# Midistudio Master

240 PPQ Midi Standard file format compatible. 100 tracks. arrangement. Very easy to use. 100 tracks.

£9.99

### "Data Pulse is astonishingly fast"-Andrew Wright, ST User

offering staggering density with har drive speed. Each 3.5" optical dis stores 128Mb with access time of 30m and a data transfer rate of 600K pe second.

Data Pulse +52Mb	£150
Data Pulse +60Mb	£170
Data Pulse +170Mb	£280
Data Pulse +240Mb	£360
D/P +21Mb Floptical	£330
D/P +128Mb Optical	£700
Please note all prices quoted	are for

main drive unit only. Add ICD LINK for use with ST or SCSI cable for use with FALCON

ICD LINK (ST)	£89.99
SCSI Cable (Falcon)	£39.99
128Mb Optical disk	£35.00
21Mb Floptical Disk	£19.99
ICD PRO Utilities	£39.99

# Hand Scanner

- 100,200,300,400 Dpi Resolution
- 1 letter mode, 3 photo modes
- 105mm scanning head
- Includes Cartridge through port wit switch box
- Supplied with Scanlite Accessory Compatible with any graphics package which supports accessories.
- Allows scanning directly into compatibl packages, such as Silhouette.

### Hand Scanner+ Scanlite £99.99

Hand scanner supplied with Silhouett V1.4 Autotracing vector package (mon monitor only). £119.99

# Repair Services

### The Only ATARI **Authorised Repair** Centre in the UK

Our Atari trained technicians can repa ST's at competitive rates. We can arrang for fully insured, courier pickup and retur delivery of your machine to ensure it safety. We even have a same day service which will ensure your machine is give priority and subject to fault, completed th same day

We offer a Quotation service for £15 for which we will examine your machine an report back with an exact price for repair. you do not wish to go ahead with th repairs then just pay the £15. However you do go ahead then the charge i included in the minimum charge.

Please note: The minimum charg covers labour, any extra parts ar chargeable.

£35.25

£15.00

£34.99

£39.99

£65.00

£11.00

Minimum repair charge Same day service STFM(E) PSU 1Mb internal drive TOS 2.06 + Switch STFM Courier Pickup Courier Return

# PC Emulators

Check configuration before ordering

PC Speed STFM or STE (XT) £49.99 AT Speed STFM (8MHz) £139.99 Yet another multi-tasking system hits the ST. Ofir Gal has a brief look...

# MAGIX SPELL

few months ago, you could have looked at PC Windows users with envy; now, we have four multi-tasking operating systems to choose from! The latest addition is Mag!X 2 which completely replaces TOS, unlike MultiTOS or Geneva. Written by the programmers who gave us EOS (also known as KAOS) and NVDI, it looks very promising and already has a wide user base in Germany.

### WHAT IS MAG!X?

Mag!X replaces TOS with a faster operating system which also supports pre-emptive multi-tasking. This means that several programs can be run simultaneously while performing a background task like printing.

Mag!X allows you to define the priority of each program and

MAGXDESK
IMGCOPY2
XCONTROL
TN\_PCALC
VEVERESTE

EVERESTE hide
others hide
all unhide

tidy up
start program...
2893 kBytes free

The Mag!X menu lets you switch between programs and also displays the amount of available RAM.

automatically gives the foreground application a higher priority. The priority ratio between foreground and background applications can also be determined via two simple CPX modules. Unlike MultiTOS and Geneva, Mag!X does not slow the system down – it actually speeds it up!

### **FEATURES**


As a complete operating system, it is installed in the Auto folder and behaves a bit like a reset-proof RAMdisk. When the system boots up, Mag!X is loaded into RAM and causes a warm boot. From this point it stays in RAM even after a reset, so there's no need to load it again in case of a minor crash.

In terms of features, Mag!X has no fancy buttons or special effects. Each



The Task Manager can be accessed by pressing <Alternate> +<Control> +<Esc>. The display is a little technical but shows how much memory each program and accessory is using.

Mag!X can handle multiple programs with ease, although the standard ST resolution is not ideal for a multi-program environment.





Mag!X Desk is included in the package. While not as powerful as Gemini or NeoDesk, it is still a big improvement on the Atari version...

Several options can be handled from this Control Panel module. If you prefer Mac-style pull-down menus, for example, just click on the appropriate button!

Mag!X 2.88# vom 31.18.1993 —
□ Fastland
☐ Fastload
☐ TOS-Kompatibilität ☐ Smart Redraw
Grow- und Shrinkboxen
Halt nach TOS-Programmen
☐ Pull-Down-Menüs
Sichern OK Abbruch

window has an additional gadget which can be used to send it to the bottom of the window pile. The file selector is slightly improved as are dialogue boxes but that's about it. Instead, Mag!X is compatible with Let 'em Fly (given away on last issue's cover disk) which provides the additional keyboard shortcuts in dialogue boxes and extended editing.

There is a current limitation of six desk accessories just like TOS - and unlike both Geneva and MultiTOS which can load as many as you wish and at any time. A useful feature is the ability to hide applications, effectively removing them from the screen; unhiding a program returns it to the state it was in before it was hidden, similar to the Sleep feature found in Geneva. As with the competing systems, TOS and TTP programs can be run inside a window, courtesy of a program called VT52. Mag!X can use GDOS fonts and also supports the GEM clipboard.

Selection is by a simple click on a program's window or by using the Mag!X menu which is available from the top corners of the screen. Here you can also hide and unhide applications and desk accessories.

Mag!X currently works on all models and TOS versions except for the Falcon; a Falcon version is expected to be ready in April 1994

### **PERFORMANCE**

The most surprising aspect is the speed. It is perfectly usable on a standard ST – in fact your ST is faster with Mag!X installed than without it! On average, Mag!X is twice as fast as TOS at graphics and text display, and installing NVDI takes screen redraws into turbo mode! Disk access is also noticeably faster with Mag!X and the system really flies, even if several programs are running.

Mag!X looks very promising indeed and if the Falcon version works as well, I know which multi-tasking system I will be using...

# IN PUBLIC

Forgive me father for I have sinned...

o matter how squeaky clean your disk collection, I'll wager that there are a few dodgy packages lurking in there somewhere - yes I'm talking about unregistered



shareware. I guess we all bend the rules a little bit when it comes to using freely distributable software and sad to say I've been one of the very worst offenders in the past. However last month I had a change of heart; let me explain...

It all started with a determined campaign to rid my hard disk of unregistered software, but the thought of living without packages like GEMView and Superboot proved too much to bear and before I knew it I found myself standing before the currency exchange counter in Barclays, seven crisp ten pound notes grasped firmly in my sweaty palms. Gingerly they were handed across to the cashier and in return I received \$100 cash, which was duly split up and despatched to half a dozen destinations around the world.

What led to this transformation? Well, when I considered what the shareware market has given me over the years I could hardly stop myself from ramming the cash in the envelopes. The very first program to take advantage of my shiny new Falcon was shareware and so were at least five gorgeous titles that followed it. Added to which, every program I registered was exactly what I wanted - after all I'd been trying them out for goodness knows how long without even putting my hand in my pocket.

There's also the value for money stakes to consider. For my £70 I got a fully-featured graphics conversion package, a powerful archiver, a boot-up manager plus a small bucketful of utilities. How many commercial titles could I have scraped together for that much? And bear in mind that the money covered not only the software I use on the ST, but also on the other machines I find myself forced to use.

It can't have escaped your notice that some software publishers are beginning to lose grip on the ST. The shareware market shows no sign of that trend but unless it's supported it too will start to die. There will be no more Selectric, Kandinsky, GEMView, Superboot, WinRec, Backward II, Grandad - the list goes on and on and on.

Don't get me wrong - I'm in no position to preach to anyone when it comes to shareware, but I surprised even myself with just how easy and economical it was to pay my debt to software society. I can now use the programs I find so essential without feeling the prod of my conscience and for that alone, the £70 was well spent.

Until next time - stay lucky...

Nial Grimes is an international jetsetter, fashion guru and general all-round good guy. The quality of his work is matched only by his talent for sneaking fictitious author notes in under the editor's nose...

# **BEST FOR VALUE**

FULL DOUBLE SIDED DISKS

Compare our Contents with other Suppliers & see who's the best for Value

FAST SERVICE, RELIABLE, TOP OUALITY (we only use the best)

JUST A FEW EXAMPLE DISKS FROM OUR COLLECTION. WE HAVE OVER 1,000 MORE DISKS TO CHOOSE FROM, ALL JUST AS FULL

### BUDGIE CLASSIC RELEASES

LIC12 Ace Invaders LIC37 Mr Dig LIC104 JetPac

LIC30 Quest for Galaxia (Galaxiums) LIC70 Pacman St

me. KLAX TRIX, WELTRIS & TSIDE, 3 more good games on the Tetris theme. MR DICE, COLLAPSE & BURGER, 3 more

ARC12 BELUM INTERACTUM -Good galaxians clone. BLOCKADE, HAUNTED HOUSE. AMORTRACK. BOING. INVADERS. MANIA. Another

ARC 14 HOME, and L'ORB 2 super pinball games. GALTIC RANGER, unusual shoot em IP. MONKIES & BALLOONS. bounce the clown and burst the alloons, FIRESTORM, another good arcade game rescue the humans. LAZERBAL, super game and interesting version on the pinball theme. Also on this disk LOST TREASURE,

ARC 20 BLAT. Superb STE ONLY falling blocks game. 10 fun filled levels. Superb DMA sound, will work with 512k but is a real treat on 1Mb machine.

ARC37 LLAMATRON and REVENGE OF THE MUTANT CAMELS. 2 superb games from Jeff Minter. These are a must

ARC43/44 PSYCHOPIG 2. 2 Disks at 1mg only £2.50.

ARC53 REBOUND. Super bat and ball game from DCS. 1mg

WPR01 ST WRITER V4.2 and FIRSTWORD. The best word processors for the ST(E) plus a spell checker, print spooler and a selection of ready to use

WPR03 ALICE. Super text editor up to 10 docs. In memory at once. EDITEXT. beginners, NEWORD 400v3.

good for beginners. NOTEPAD. Make temporary notes from within any gem program. PHONEPAD. Pop up telephone book. FILOFAX and ORGANISER. Everything a paper filofax would have and much more in these two programm. TYPEWRITE – Turn your ST into a typewriter.

WPR 09 LEXICON. A pure word list containing 46,209 words without slang, americanisms or other rubbish. Needs 1Mb to run with SPELLONE (spellchecker) also provided on this disk.

BRD01 MONOPOLY, LAZER-CHESS, OTHELLO, CHECKERS, WHEEL OF FORTUNE and more. A superb collection of BOARD GAMES.

BRD 04 CHESS, superb chess game. DECODER, excellent mastermind. SUPER SIMON, computer version of hand held game. DOMINOES, puzzle game. GOLF card game. Also on this disk DRAGON MAZE, 2 game, SENSORI game, SENSUKI BACKGAMMON, BRIDGIT, ST ARTREK, BATTLESHIPS.

BRD05 AMERICAN FOOTBALL. DALEKS, STARTREK, DELTA 3. CELESTIAL CEASERS (versions 1 and 2). SPACE WARS, RED ALERT, MATCH, HANOI, OGRE, 11 Board and Strategy Games. SPLENDID SELECTION!

BRD09 MILE Excellent board game. D FISSION. Super Othello type game. TUNNEL VISION Excellent maze game. 3 ligsaw puzzle games. ST TIC jigsaw puzzle games. ST TIC TAC TOE, HIGH-LOW BLACKJACK and more on this

BRD 16 COURSE FISHERMAN. Superb treat for any angler. Needs 1 Mb to run. 12 different venues. Whole host of variations in tackle. A great way to while away the hours when you can't get to the bank.

DRAGONS. Role playing adventure. PARANOIA,

ENCHANTED REALM and ELBOZO CITY. 3 more good adventures also on this disk.

ADV 27 FATEMASTER. Fantasy graphic adventure.

AST 01 PLANETARIUM simply the best PD Astronomy program. SKYMAP another great Astronomy program plus aSTronomer.

ODDO7 THE WORLD OF STARTREK. Over 300K of text interviews and biographies and NEXT GENERATION plus loads of pictures from both A must for all

ART 07 Superb art package. ideal for simple DTP. 23 built-in fonts. A4 size paper works in monochrome for best quality of print, Ideal for leaflets etc. DS

UTL134 SAGROTAN. Must be the best virus killer around. V.KILLER v3.84. Another excellent virus killer. EXORCIST. The latest version Repairs hard drive boot sector. RIPPER and PROBE. Two programs to grab music and graphics from disks and

UTL144 ZX SPECTRUM EMULATOR. Needs 1Mb SPECTRUM to ST DOWNLOADER. Gives details on how to transfer Spectrum the above emulator, 10 pieces of Spectrum software.

### SUNDRIES

Mouse & Joystick extenders Mouse Mats inc. labels

£5

We also have a selection of 46 commercial games at under £3.00 each

178 Waverley Rd, Reading, Berks, RG3 2PZ Tel: 0734 574685

24 HOUR ORDERLINE 9am - 9pm Human 9pm - 9am Answerphone Monday - Friday WE ARE NOW OPEN SATURDAY 9am - 12 noon

For disk catalogue send blank + SAE OR 70p



P.D. Disks.....£1.75 Budgie Disks.....£2.75





50p postage + packaging on all orders under £10

# NEXT MONTH

... on the ST Review cover disk!

We're giving away this superb document processor – just look at these features:

- Extensive graphics and text import/export facilities.
- Vector fonts print any size between 6 and 128 points.
- Full WYSIWYG display.
- On-line "Help" system.
- Built-in vector drawing tools.
- Output to the majority of printers.

And, as usual, this will come with one of our excellent, three page tutorials...

# CALLIGRAPHER PROFESSIONAL



Super giveaway - Calligrapher Professional on cover disk...

### **REVIEWS, REVIEWS...**

Next month, ST Review will have plenty of product reviews including:

- PixArt Omikron's brand new paint package. Well worth working with or just run of the mill? We'll provide the answer.
- Thought! Titan Design's "idea processor". Usable or just an interesting idea? Read our review to find out.

We'll also have previews of Papyrus and That's Write 3...

## ON SALE FEBRUARY 24 - PLACE YOUR ORDER NOW!

1, Thornleigh Road, Bishopston, Bristol BS7 8PQ Phone 0272 - 424743

H.S.C

### T.S.C: The Shareware Company. Not all PDL's are the same!

Seems we're still not flavour of the month with some people! Could it be because we've dropped F-Copy 3 from the "freebies" on the catalogue disk? We simply ran out of space: detailed descriptions for 100 or so more disks took up more space than was free. RIP F-Copy. But, the catalogue remains a thing of beauty and a joy to behold. Based, uniquely, around Terradesk, it's user-friendly, (and idiotproof!) Each of the 2,000 or so disks is described in detail, allowing you to make sensible decisions about what you want: the more we tell you about what you'll be getting, the better able you are to make a good choice and get the thing you wanted, rather than "almost, but not quite...". Games aside, every piece of shareware or PD was written for a reason: it was perhaps the solution to a problem which the author couldn't get "off the shelf", but had to write for himself. Maybe a paint package with nothing much to commend it - but it has one "tool" that no other package, PD or commercial, offers. It's the job of a good PD catalogue to know and to tell you what makes a program "special"... (well that's our opinion, anyway - seems that not every PDL agrees with us.) Trouble is, taking that kind of care fills a lot of space, and keeping it easy to read and enjoyable takes time. The PDL's who take the time are few (but our customers know who we are!) If you need software, it's the job of a good PDL not just to take orders, but to be ready and able to advise you; with a real person on the phone, able to make suggestions, give free help & advice, chat about computers (and not only ST's!) draw your attention to bargains we've spotted... "Happy customers have deeper pockets!" We do our best for you because we think that, overall, our customers' loyalty is worth the extra effort. Many customers need (or at least, want!) their disks as fast as possible: phone-in an order with your credit card number before 2.30pm, and it should be with you tomorrow. We're not the cheapest PDL - (could be, "you gets what you pays for" - quality service isn't free!) we're not quite the biggest - but as we've said before, we're a lot bigger than the cheapest, and a lot cheaper than the biggest. Good international contacts bring the latest software direct from Germany and North America. (recent arrivals include Terradesk v1.36, Ideallist v3.3 and an IBM emulator - which is quite enough of a "list of titles" for a TSC advert!) You need a good PD catalogue as much as you need a good manual - it'll give solutions to problems you hadn't realised could be fixed (or possibly hadn't realised were there!), an insight into the amazing range of things your ST can do... Amazingly, we estimate that well under 50% of the 750,000 or so UK ST users buy PD or shareware regularly. Crazy! For a Good PD catalogue (please specify ST or Falcon) send us 3x1st class stamps or an SSAE with a (newish, please!) DSDD floppy. You'll be amazed!

With the second photograph, the sticky tape has caused serious damage to the print. One finger is missing from the mother's hand and the baby's head is incomplete.



Can a computer like the Falcon replace the specialist talents of a photographic artist? Ofir and Hannah Gal put this to the test. ith applications like Studio Photo and the forthcoming Truelmage and DA's Picture, the idea of image manipulation in true colour on a Falcon is very attractive, especially with a CD-ROM drive making access to PhotoCDs possible.

How does working with the Falcon compare with the traditional, manual method of retouching photographs? With a professional photographer and copies of *Studio Photo* and the unfinished *DA's Picture*, we decided to find out...

## OLD FASHIONED RETOUCHING

Hannah, the photographer, uses traditional retouching techniques to improve and correct her own work, or when restoring old photographs.

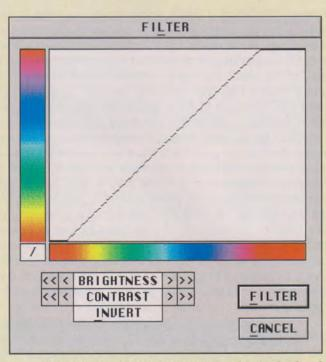
### **KODAK PHOTOCD**

The simplest, and cheapest, way of getting a photograph onto the computer screen is to scan it using Kodak's PhotoCD service. The charge for this varies greatly – anything from 50p to £25 per image depending on speed of return. The 24-bit

true colour scan produces four separate files ranging between a preview size image to a file with a resolution exceeding 3000 by 2000 pixels. The size of each PhotoCD image is about 4.5Mb, but the uncompressed data for the four images totals around 20Mb! The compression scheme used by Kodak is impressive to say the least, and there is no loss of quality.

The original plan was to work on the file that is designed for TV viewing, with a resolution of 768 by

# PHOTOGRAPHIC FANTASY



The colour content of an image can be manipulated by using this graph in Studio Photo. While this offers great flexibility, it is not as intuitive as the separate brightness and contrast filters. The process varies, depending on the project, but is lengthy – a day per image is not untypical. Restoration may involve too much effort to be viable.

For an old black and white photograph, she first takes a photograph of the original and then produces several prints ranging in contrast and brightness, all of which can be controlled in the darkroom.

The next stage is the process of removing black stains with the aid of a mild bleaching agent. This is normally carried out with a very fine brush – there is no room for error. Any white areas, such as scratches, then have to be coloured. Some photographs are so badly damaged that parts have to be carefully painted in to match the adjacent areas. Blurred and faded lines are enhanced by painting over them with a darker colour.

Finally the print is photographed and the negative used to produce the restored image. Fine contrast and brightness adjustments can also be made at this stage as well as sepia or brown toning to give it back its old appearance.

512 pixels and is approximately 1.2Mb in size when uncompressed. After viewing the various files it became evident that the bigger file was more suitable. This file is, according to Kodak, designed for up to A4 reproductions and boasts a resolution of 1536 by 1024 pixels – 4.7Mb worth!

### **SETTING UP**

Since the whole file must be in memory for viewing and editing, a 14Mb memory expansion for the Falcon was essential. A virtual memory program like *Outside* helps, but proved too slow when running in true colour mode.

A CD-ROM drive read the PhotoCD and the files were then copied onto a standard hard drive. We used *Studio Photo* to load the files and converted them to standard non-compressed TIFFs, the three images requiring 14Mb of disk space.

Screen resolution was another problem. The Falcon can display a 768 by 512 pixel screen in true colour on an RGB monitor using



Most image manipulation programs offer a toolbox like this for quick access to the various tools.

PHOTO CD FORMAT Base / 64 -> Base / 16 -> Base / 4 -> Base -> Base \* 4 -> Base \* 16 -> CANCEL interlace. With ScreenBlaster, this can be pushed a little further, but the interlaced display is simply not suitable for this sort of work due to the flicker. We had to go back to an SVGA monitor, where true colour mode defaults to a ludicrous 320 by 240 pixels!

This can be pushed to 512 by 384 pixels using ScreenBlaster and we ended up with a virtual screen of 1024 by 1408 pixels where only about a third was visible at any time. Although some programs have compatibility problems with NVDI in true colour, both Studio Photo and DA's Picture worked fine.

Outside was also included in the Auto folder, set to give an extra 32Mb of RAM, so that more than one or two images could be viewed and edited at the same time. While DA's Picture provides its own virtual memory system, it is slower than

### THE PHOTOGRAPHS

Of the three chosen photographs, two only needed minor work. The third was eighty years old and had been folded in half at one time and then taped across the resulting crease. When the tape was removed, part of the emulsion went with it leaving a brown patch where the baby's face used to be. In addition, the photograph had its fair share of scratches and stains.

The colour photograph was originally a 35mm slide taken a few months earlier; cat scratches to the model's face occurred the day before the shoot. Retouching 35mm slides is virtually impossible - you either have to copy the slide to a larger format or print the slide and then retouch the print. Even then, colour retouching takes far longer than black and white and it's very difficult to match the colours perfectly.

## **MAJOR** RECONSTRUCTION

Studio Photo can load all

PhotoCD resolutions. The

since it requires 18Mb!

largest file cannot be edited on

a Falcon without virtual RAM

# STEP BY STEP Working manually on the second photograph required some very specialised techniques – and almost four days' work.



After cropping the photograph, the scratch on the forehead and the stain were removed using a bleaching chemical.



The last stage before copying. All scratches are gone and the background is smoother. The baby's face has been worked on as has the missing finger.



The final image was photographed, printed, sepia toned and the contrast adjusted again.



The fold and stains left from the sticky tape original print.



The original image was cropped, contrast and bright-ness increased and a Sharpen filter applied to the whole image.



Most of the scratches and stains have been removed using the cloning tool. Even the stain across the image is easing away.



Finally, contrast and brightness are increased to bring the dull image back to life. And all in six hours' work...

# STEP BY STEP



## REMOVING **SCRATCHES**

The first photograph had various surface scratches...



The original image with visible scratches everywhere.





With some of the scratches removed, and by using DA's Picture's Sharpen filter, the image is much improved.

Eleven hours later, this is the result of the manual process.



The final image with all scratches removed and a smoother background. Even the scars on the neck have been "cloned" away – just a couple of hours' work in all.

### MANUAL RESTORATION

The picture of the standing lady only suffered from the usual scratches and a tint from age. Contrast was increased when printing the first copy, followed by retouching. The whole process including copying, film processing and printing took about 10 hours; the final copy was brown toned, so adding another hour to the process.

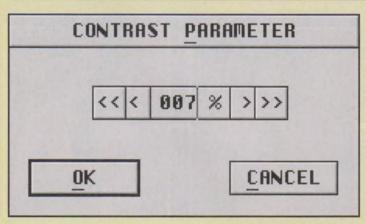
The second picture proved to be a difficult task but luckily the client was only interested in part of the photograph, so the work was confined to a third of the image. Even so, there was a lack of detail where the sticky tape had damaged the image, and Hannah had to re-invent the baby's face and give his mother her missing finger. She also coloured the background to make it look smoother, increased the overall contrast and sepia toned the final print. This took four working days.

### **ENTER THE FALCON**

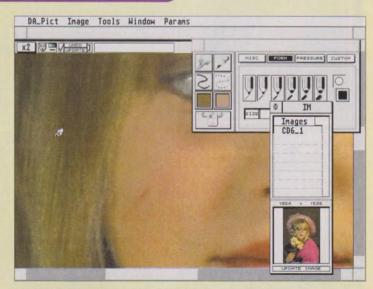
The colour slide of the girl was worked on first. The image was a little dark so we brightened it by a few percent using Studio Photo's excellent effects. Removing the scratch was very easy using the cloning tool in DA's Picture which lets you copy user-selectable sections to new positions. The opacity of the tool can also be set along with various other parameters.

The scratches were successfully removed by cloning suitable areas of the girl's face in less than 30 minutes. Hannah decided to get creative at this point to see if she could actually improve the photograph rather than just correcting it. You can judge the results for yourself.

The second image of the standing woman was cropped, the contrast and brightness increased in Studio Photo and then saved as a TIFF for importing into DA's Picture. The image was a little blurred but the



Adjusting contrast in Studio Photo is simple, fast and accurate. Careful adjustment can bring the dullest picture to life.



The Image Manager in DA's Picture is useful for getting a quick overall view of the image.



The mask feature works by preventing areas of the image from being affected by the filters and effects. In this example, the Sharpen filter only affects the lips.

Sharpen filter was used quite successfully to bring out the edges and outlines, and the Crayon tool to emphasise some details. Using the eye dropper, the required colour was obtained from the image and the crayon used to paint details using that colour. DA's Picture lets you define two separate tools for the left and right mouse buttons; a typical setup throughout the project was to have the eye-dropper on the right button, and the pen or crayon on

the left. Finally, all scratches were removed using the cloning tool.

The last image of the mother and baby was by far the hardest to manipulate. As with the other images, Studio Photo was useful for adjusting contrast and brightness as well as cropping the required part of the image. Background smoothing was achieved by using a combination of cloning and a thick crayon. Adding details proved more difficult but became easier with practice - as in the manual restoration, a finger had to be drawn and details added to the baby's face and blanket. Finally, we imported the image back into Studio Photo for fine adjustment of colour balance and contrast.

### CONCLUSION

Compared with a manual approach, retouching on the Falcon takes a fraction of the time. In many cases, such as the removal of a tiny scratch, it's impossible to tell the difference and the computer is much easier to use. When it comes to reconstructing badly damaged images, however, the traditional method still has an advantage if quality is important. While it may not be visible from the pages of this magazine, when viewed at a large size the hand-painted print looks better.

It seems that there is no clear winner. As expected, the computer has a place in the photographic process, a place that is now acknowledged by the photographic industry as a whole, but it does not fully replace the old-fashioned techniques. As for Hannah, she's saving up for a CD-ROM drive and memory upgrade...

Effects L	lindows
Mosaic	em
Invert	回
Convert	₽G
Lighten	□L
Darken	四回
Contrast	₽C
Lessen	E
Blur	<b>Es</b>
Filter	₽F
Convoluti	on 🖽 0
Histogram	□ H
Mirror	₽R
Spherize	回
Rotation	En
Resize	et

Like DA's Picture, Studio Photo has a wide range of fullyadjustable visual effects.

### THANKS TO ...

CGS for the loan of DA's Picture and general advice. System Solutions for use of Falcon Wing and a 14Mb RAM board. Compo UK for the loan of Studio Photo.

Hannah Gal is a photographer of some note, having worked for Amnesty, the Liberal Democrats and the NSPCC. Her work is regularly featured in various photographic magazines and she was the subject of a recent profile in Professional Photographer.



### WORKING IN COLOUR

Retouching in colour is very difficult to achieve manually. But it's quite a different story with a computer...



The original slide. The red scratch marks on the girl's cheeks spoil an important photo shoot.



After brightening the image a little, a variety of tools and the Mask facility in conjunction with the Blur filter were used to give the hat, flowers and hair a soft focus-like effect.



After removing the scratches, Hannah used the mask again to sharpen the lips and eyes. She also used the cloning tool to remove the coloured patch from the jumper.

David Nilson digs out his cyberpunk shades and sheds a little light on the colourful world of raytracing..

# A RAY OF HOPE

t only takes one look at films like *The Lawnmower Man* or *Wild Palms* to see the direction in which computer animation is heading – realism! No matter how surreal the setting, the viewing public want to be able to feel that they are really there; to be able to reach out with their minds and become a part of the images shown on screen.

Raytracing can supply that illusion. By simulating real substances in three dimensional space it's possible to create vast virtual worlds within your machine; office blocks can be viewed months before they are even built and there are no inconvenient restrictions on cost, size or physical laws. If you want to design a flying car formed from solid gold with platinum number-plates and diamond studded wheel-trims, you can! In the world of raytracing, your imagination is the only limitation...

### LISTEN SPHERE

Raytracing is often used as a blanket term to cover three-dimensional designs from start to finish, but in



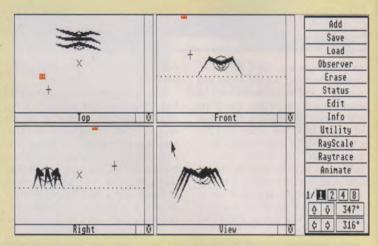
Light, reflections and shadows are what raytracing is all about. This superb public domain POV image illustrates the point nicely.

fact it can be broken down into three distinct processes – modelling, rendering and raytracing. In simple terms, a modeller allows you to design shapes, rendering transforms them into solid objects and raytracing provides a final touch of realism though the addition of shadows, reflections and shading. The modeller

can be viewed as an art package, although one that affords the flexibility of working in three dimensions as opposed to the usual two. Objects can be viewed from any angle, brought to the foreground, pushed into the distance or com-

structure. By using these simple primitives and adding a few shapes of your own it's possible to construct any "real-world" object, from a simple lampshade to an intricate porcelain figurine.

From within the modeller all of these shapes are viewed as "wire-frame" objects and the rendering process then takes over to turn them into a convincing imitation of solidity. But hang on, aren't we forgetting something? When it comes to the real world, we recognise substances by much more than simple shape; there's colour, transparency, reflection and even texture to consider. These too are replicated by the raytracing process and any logos too tricky to design



GFA Raytrace is quite antiquated by today's standards, but remains the best choice for beginners thanks to its uncomplicated interface.

can be projected into the scene as a two-dimensional drawing.

As simple as the process is to describe and imagine, any raytraced scene takes many hours to produce on a computer – after all, the


machine has to decide how light affects every pixel in the scene, influenced by potentially hundreds of objects. However most people are willing to concede that the results are worth the finger-tapping wait...

### **BE PERSISTENT**

The *Persistence Of Vision* raytracer is different from most other packages in that it has no interface. Instead, all objects in a scene are entered through a text script, which is "parsed" by the tracer itself. Don't be fooled into thinking that this limits the quality of the results though – *POV* is one of the most competent raytracers on the market as this wonderful yacht scene shows.

The good news is that there are several ways to make POV easier to confront. Your first purchase should be a shell program, which removes the need to deal with a command line altogether, and a good programmer's text editor will come in handy too. Completely graphical shells for POV are beginning to appear on the PC and who knows – before long ST and Falcon owners may be afforded the same luxury...







Reality is easy to represent with a raytracer, but imposes no strict limitations on your scenes – and you thought spiders in the bath were a bad thing, huh?

Outdoor scenes are simplicity itself with InShape – it will simulate a subtly graduated sky complete with clouds and a realistic ground surface.

#### THE COLOUR OF MONEY

The traditional view of raytracing is of a screen full of tastefully shaded spheres laid carefully over a chequered floor. Quite frankly, comparing those products of yester-year with results from today's software is like judging the performance of a Ferrari with a test drive in Stephenson's Rocket!

The nice thing about raytracing these days, is that it needn't cost a fortune. OK, running *InShape* on a 14Mb Falcon with wastelands of hard disk space is going to cost a few pennies, but plenty of packages can provide the basics on the tightest of budgets.

Good old *GFA Raytrace* is still available at a very attractive price and can produce some very tasty results in 512 colours on a standard machine

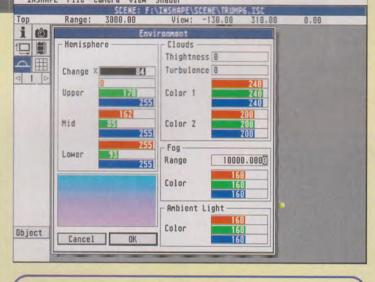
If you want to experience real power on the ST, the public domain *Persistence Of Vision* raytracer is unheatable.

It may lack the sophistication of an intuitive interface, but the language is relatively easy to pick up and the scenes it produces can be sensational.

Spurred on by the Falcon, the market has undergone a minirevolution in the past few months and if you are lucky enough to own Atari's new bird and have a maths co-processor, InShape is the package to go for. It is one of the most inspirational programs to appear on the Falcon and having pushed past the slightly complex interface, it is hard to stop yourself experimenting with new shapes, textures, bump maps and projected pictures.

As powerful as today's packages may be though, raytracing is still in its infancy.

Atari's Jaguar console can perform texture mapping in realtime and it's possible that future generations of computers will be able to add raytracing to that equation. Then we will find ourselves on the verge of a new revolution – a reality revolution!




#### ST SOLITAIRE

One of the most fascinating aspects of raytracing is its larger than life realism. Any substance can be created by simply defining how much light is reflected, how much is absorbed and a colour.

These scenes were put together with InShape and Raystart and demonstrate a few of the many

effects that can be achieved. The plasticy, solid feel of the marbles on the solitaire board is the result of a medium reflection setting combined with a little transparency,



while *InShape*'s trumpet reflects much more light.

As you can see from the pictures scattered around the page, raytracers are becoming so good at their job

that it's often difficult to differentiate rendered scenes from reality. But take a careful look at adverts or TV programme introductions and you'll be surprised at just how many use raytracing!

#### PROJECT X

No matter how much 3D modelling experience you have, there are some things that simply refuse to be represented in wire-frame. Logos, paintings or clock faces that could be scanned into any normal art package in seconds can easily take days or even



weeks to transfer into 3D, and even then the results are far from perfect. Fortunately there is a quick and nottoo-dirty solution – it's called image projection.

This clever technique allows any two dimensional picture to be pressed into a three dimensional scene.

More advanced packages such as InShape, which was used to create the watery image you see here, are also capable of wrapping pictures around other objects such as cylinders.

Another good example of image projection is the public domain "stained glass window", rendered with POV. In this case, the picture was given a clear background and light shone through it to create the image on the desk - very effective!



#### CONTACTS

InShape: CGS 081-679 7307

Persistence of Vision: Floppyshop 0224 586208

> Raystart: 16/32 Systems 0634 710788

GFA Raytrace: GFA Data Media 0734 794941

With many thanks to the selfless souls who produced the four public domain POV images on these pages.qq

## JUALITY AT THE R

#### GASTEINER

126 Fore Street, Upper Edmonton, London N18 2AX. Tel: 081-345 6000 Fax: 081-345 6868

Newcomers who like to scan detailed graphics or complicated images experience with the ALFADATA a favourable alternative to typing or re-scaling and investing a lot of time. Advanced users who insist on the efficient character recognition and comfortable graphic software. Choose between ALFADATA Plus or ALFADATA Plus OCR.



ALFADATA PLUS £119.00

ALFADATA OCR £149.00

Colour Scanner for the Falcon £399.00 Mono Scanner for the Falcon £99.00

#### SOFTWARE

#### WORD PROCESSORS

Wordwriter 1st Word Plus V3.2

DTP SOFTWARE	
Calamus 1.09N	£95.00
Pagestream V2.2	£149.00
Calamus 5	
Timeworks Publisher 2	£39.95
Calamus SL	£545.00
OCR Software	
Touch Up (upgrade)	£27.00
Easydraw (supercharged)	£29.95
Cyber Studio	£19.00
Cyber Control	£5.00
Cyber Paint	£5.00
Truepaint (for Falcon)	
Human Design Disk	
Future Design Disk	£9.00
3D Fonts 1	£9.00
Cad 3D	£9.00
Neo Desk 3	£28.00
That's Funface	£9.00
Signs and Banners	£15.00
Calendar + Stationery	£15.00
Greeting Cards	£15.00

#### MUSIC SOFTWARE

#### we make computers groove.

Emagic Notator SL	£279.00
Emagic Creator	£179.00
Emagic Unitor 2	
Cubeat	
Cubase Version 3	
Cubase Light	£70.00
Notator Alpha	
Cubase Audio	P.O.A.

#### **ACCESSORIES**

Mono-Colour Monitor	
Switchbox	£14.95
Multi-sync Switchbox	£29.95
Printer Cable	
Modem Cable	£6.00
Null Modem Cable	£6.00
Serial Cable	£6.00
Philips/Atari Cable	
Scart Cable	
5.25" External Drive	
3.5" External Drive	£50.00
3.5" 1.44Mb External Disk Drive	
for Atari/Mega STE/TT	£99.00
Blitz Turbo	£25.00
Ripper Cartridge	£25.00
Power Cable (kettle lead)	
Mouse Pad (picture)	£5.00
Blank Disk (branded)	
Spike Protectors	£30.00
Dust Covers (all sorts)	
Soldering Irons	£10.00
SCSI II Cable	£34.95
Hard Drive Fans	£5.00
Midi Cables	
D.M.A. Cable	£6.00
SCSI Cable	£6.00
SCSI Splitter Cable	
Optical Mouse Pad	.£10.00
Printer Ribbons (all sorts)	P.O.A.
Toner Cartridge (all sorts)	P.O.A.
Disk Box (40 capacity)	
Atari to TV cable	
Printer Switchbox	
Auto Printer Switchbox	£14.95

#### ICD HOST (SCSI) ADAPTORS AD SCSI ST ..... AD SCSI plus ST ..... The Link ..

ICD Utility Disk + Manual .....£24.95

Clean Up ST

All prices are inclusive of VAT. Products advertised represent a small sample of our in-stock range.

#### ATARI FALCON 030

	_
A 16 Hz 32 bit computer for fast	
processing, it comes with a 1.44M	b
floppy dir drive, with built-in spe	aker.
Falcon 03 1 db	POA
Falcon 030 41/0	
Falcon 030 4Mb 85Mb	
Hard Drive	POA
Falcon 030 14Mb + 850tb	
Hard Drive	POA
Falcon 030 4Mb + 120Mb	
Hard Drive	POA
Falcon 030 4Mb + 210Mb	1
Hard Drive	.POA

Falcon Eagle Sonic 32 (32MHz) Accelerator for Atari Falcon 030

#### FALCON MONITORS

Hi-Res mono monitor for
Falcon 030£99.00
SVGA colour for Falcon 030
.28 dot pitch£239.00
Includes adaptor cables from
P. I di

#### FOLD-A-FAXMODEM AFM-9624P



- Foldable: Can be turned up and down within a 180-degree arc
- Space-saver: Occupies only 5cm of rear space
- Maximum Safety: Prevents accidental bumping that may lead to disconnection and eventual damage

Fax/Modem only	y	.£1	29.	00
Fax/Modem with	h straight fax			
software		£1	79.	00

#### SCSI BARE HARD DRIVE

20Mb	£55.00
	£99.00
52Mb	£199.00
85Mb	£229.00
127Mb	£279.00
170Mb	£299.00
240Mb	£399.00

#### BITS AND PIECES

Internal Power Supply for	
Atari (ST/STF/STFM/STE)	£32.95
Atari Internal Disk Drive	£45.00
Keyboard Atari STFM-STE	£59.00
STE Motherboard No RAM	
D.M.A. Chip	P.O.A.
TOS 2.06 STE/STFM	P.O.A.
1/2Mb STFM Motherboard	£69.00
Outercasing STE/STFM	£28.00
Atari Original Mouse	£8.00

#### FALCON 030 XTERNAL HARD DRIVE



An economical enclosure designed to mount a single, half height, 3.5" device. Features a 40 watt power supply with a universal AC input for use throughout the world and a low noise 15C.F.M. fan to provide device cooling. Also includes the Falcon SCSI II cable

SCSI II Casing
40Mb + SCSI II Casing
52Mb + SCSI II Casing
127Mb + SCSI II Casing
170Mb + SCSI II Casing
240Mb + SCSI II Casing
540Mb + SCSI II Casing
1.2 Gigabyte + SCSI II Casing
Floptical

Phone for Best

High quality internal 2.5" IDE Hard drives for the Falcons, including mounting bracket and IDE cable

40Mb	£99.00
65Mb	£149.00
85Mb	£199.00
120Mb	£239.00
209Mb	£329.00

#### FALCON 030 EXTRAS

TILL COLL OF E.	
SCSI II Cable	£34.95
ST Monitor Cable	£15.00
SVGA Monitor Cable	£15.00
Musicom	£43.99
Truepaint	£33.99
Cubase Audio	P.O.A.
Notator Logic	P.O.A.
400 DPI Mouse	
Microphone	£29.95
Midi Cable	
Stereo Speakers	£29.95
Stereo Headphones	

#### UTILITY SOFTWARE

ICD Pro Utility	£38.00
Multitos	
Speedo GDOS inc 14 fonts	£39.95
Datalite 2	£49.95
Diamond Edge	£44.95
Diamond Back 2	£34.95
Migraph OCR	£49.95
NVDI v2.5	£49.95

#### REPAIR CENTRE

New service centre/repair for most Atari computers. We offer a quotation service of £10 for which we will examine your computer and report back with an exact quotation price for the repair, if the repair is carried out the £10 is then

## IGHT PRICE..

#### ATARI MEMORY **UPGRADES**

**WE WILL BEAT ANY ADVERTISED PRICE IN THIS MAGAZINE** 

Marpei XTRA-RAM ST Deluxe

#### INCREASE YOUR MEMORY!

51/S1F/S1FM and MEGA S1	
XTRA RAM Board 0Mb	£24.95
512K to 1Mb	£29.95
Mb to 2Mb	
2Mb to 4Mb£	120.00
8Mb for Atari ST	P.O.A.
Falcon 14Mb£	699.00
Virtual Memory	£49.00

#### GASTEINER STE UPGRADES SIMM to SIPP Adaptor ......£3 L/2Mb .....

Clock Cartridge for the Atari ST/STe Clock Cartridge excl Thru Port .....£11.99 Clock Cartridge with Thru port

#### ATARI

Atari 520 STI	E1/2 Mb	£169.00
Atari 520 STI	E1Mb	£189.00
Atari 520 STI	32Mb	£265.00
Atari 520 STI	E4Mb	£320.00
Atari 1040 ST	E1Mb	£199.00
Atari 520 STI	FM	£149.00

#### MONITORS

GASTEINER DOES IT AGAIN. Sold over 5,000 units of their high resolution Atari replacement monitors

Gasteiner GM146 no speaker£119.00
Gasteiner GM148 with speakerP.O.A.
Gasteiner multisync monitor£379.00
Philips 8833 MkII£199.00
Atari SC1224 Colour£179.00

#### **PRINTERS**

HP 510 Mono Printer	£319.00
HP 550C Colour Printer	£630.00
Seikosha IP 104 Laserprinter	£549.00
Ricoh Laserprinter	£769.00
HP Laserjet 4L	£699.00
Citizen Swift 200	£199.00
Citizen 120D	£129.00
Citizen Swift 240 Colour	£299.00



#### AUTO MOUSE/ JOYSTICK SWITCH

mouse or joystick by a simple click on your mouse. You won't need to fumble around under or behind your computer to swap your mouse and joystick cable ever again, and also it saves your joystick port

AT A GIVEAWAY PRICE

#### ERGANOMIC DESIGN TRACKBALL SERIES



#### GASTEINER HARD DRIVE



Due to the massive popularity of our Gasteiner Hard Drives which we have been manufacturing for the past five years, and the demand for our cases, we are now producing a choice of cases ranging from 3.5" half height to 5.25" full height which can take a massive 1.2 Gigabyte hard drive. We also have in stock the latest in hard drive cases which enable you to have up to 8 SCSI hard drives fitted internally all in one case. Compatible with all Atari ST/STF/STFM/STE/ Mega ST/Mega STE computers.

40Mb	
52Mb	Phone
85Mb	for
127Mb	
170Mb	Price
240Mb	
1.2 Gigabyte	£1199.00
Floptical	£379.00
Optical 128Mb	
Optical 128Mb Disk	£50

IF YOU REQUIRE A FLOPTICAL WITH THE ABOVE HARD DRIVES PLEASE CALL

E. & O. E. Prices subject to change without notice. Goods subject to availability. Specifications subject to change without notice.
All Trademarks acknowledged.

#### The ICD Pro Utilities £38.00

Alfa Data Mega Mouse with Mouse Mat & Holder £14.95

#### FOR ATARI



#### DISKET



FREE. You get total reliability. Each diskette is subjected to more than 70 chemical. magnetic and electrical tests to AS LOW AS ensure it delivers exceptional £4.49 accuracy and BOX OF 10 readability

100% ERROR-

#### OPTICAL MOUSE & MOUSE-PEN SERIES



Optical Pen Mouse £34.95

#### MOUSE 400



New from Japan. The 400 DPI mouse with Hi-tech mechanism, microswitch buttons, small, fits nice and snug in the palm of your hand. All at an affordable £14.95

#### BUILD YOUR OWN HARD DRIVES FOR ATARI COMPUTERS

Casing	£35.00
45 Watt P.S.U	£35.00
SCSI Cable	£6.00
DMA Cable	£6.00
Power Cable	£6.00
SCSI to Centronics Cable	£18.00
G.E. Soft Host Adaptor	£59.95
SCSI II Cable for Falcon	£34.95
Ton Link Controller	£75 N

## NO COMPROMISE



Official purchase orders welcome from Educational establishments and mai corporates. (Strictly 14 days net) Please phone for approval.

All prices include VAT. Prices and specifications subject to change without notice. E&OE

All goods under £50 please add £3.50 and all goods above £50 please add £ Courier Service. Next day service please

> 126 Fore Street. Upper Edmonton, London N18 2AX

Tel: 081 345 6000 Fax: 081 345 6868







## PLATIGM

Maurice Collins looks at graphics and offers a few techniques and ideas to help you along.

omputer graphics isn't just for the professional artist or games designer - no matter how little talent you think you have, you too can produce good looking graphics with the help of your ST and some well-chosen software. Computers open up all sorts of artistic possibilities. While you're unlikely to rival the old masters or come close to even the simplest of water colours in terms of quality, painting on an ST has plenty of advantages.

With a paint package you can undo a bodged brush stroke or effect without having to resort to a scalpel, cleaning fluid or eraser. You can also change the colours in a picture long after they've "dried" - try that with oils! Perhaps most important of all, many computer art programs offer help for less talented artists such as pre-drawn shapes and grids for ensuring accuracy.

Graphics programs are becoming more and more powerful - some like DA's Vector are starting to blur the boundaries between traditional paint programs and vector graphics with the inclusion of animation and colour gradients. Other image processing programs like Chagall with their highly flexible painting tools, let you import real life images such as scanned photos and use them as the basis for your artistic creations.

You don't need a powerful machine to get into graphics, either. Obviously the Falcon's true colour modes make it an exciting machine for computer artists - with a huge palette of over a quarter of a million colours, colours can be created as and when you need them. On a standard STFM, even in low resolution mode, you only have a choice of 16 colours from a total of 512. Work it out - each colour in the palette is made up of one of eight levels of red, eight levels of green and eight levels of blue, to make 512 possible combinations. With an STE you're better off in that you can apply one of 16 levels of each colour  $(16 \times 16 \times 16 = 4,096)$  but even though the palette is bigger, there's still only 16 colours.

There are two ways around this restriction. One way is to use an art program like Spectrum 512, Quantum Paint or Deluxe Paint that uses clever palette switching techniques to offer more than the standard 16 colours on screen. The second alternative is to use your loaf and design the palette very carefully from the outset! For example, if you are about to create a picture of a sunset or a campfire, you can afford to include several shades of red, orange and yellow, at the expense of greens and blues. With care, you can create surprisingly lifelike images with only

Naturally you can approach the problem in reverse and create pictures that don't need the full range of colours in the palette. Fantasy type pictures are a good place to start because you can choose any colour scheme you like without appearing any the less realistic. Space pictures are another good idea - typical palettes will include a lot of blues and greys, together with black and white and one or two bright colours like red or yellow for effect.

Don't let this put you off creating landscapes either - browns, greens and yellows are the best choice here but judicious use of the airbrush will conceal the lack of natural shades.

Don't get tempted to add too many things like cars, buildings or people to the landscape though, as you will simply not have enough colours to spare.

#### **ANTI-ALIASING**

Because the computer's screen is made up of pixels on a fixed grid, lines that are nearly but not quite horizontal or vertical can look quite jagged when viewed close up. Lines and edges at or close to 45 degrees are less affected but whenever there is a strong contrast in the line/edge colour and the background, aliasing (otherwise known as jaggies) can be seen quite clearly, making images look extremely artificial.

Art packages like Spectrum 512 and Deluxe Paint have their own anti-aliasing routines but users of other programs will have to do it themselves as one of the last finishing touches to any picture. Essentially



The effect of aliasing on lines at various angles.

one or more intermediate colours are used to blur the sharp boundaries between contrasting colours. Care has to be taken to get the right colour - one with a contrast value in between the others is best - and again the larger palette you have, the better off you are.



Part of a Degas picture showing a good example of anti-aliasing with a medium grey being used to break up the edges of the seabird's wings.

#### **ZOOM AND AWAY**

One of the most important features in any art package - and one of the

#### **TOP TIPS**

A little advice can go a long way, so here's a few tips...

#### **CUSTOM BRUSHES**

Use custom brushes or blocks wherever you need to fill an area with the same type of colour or effect. For example, if you were producing a dinosaur, you might create several grey scaly brushes and mix them to get the desired non-uniform effect.

#### PATTERN FILLS

One good way to use pattern fills is to create



red and white produces pink, not present in the palette.

combinations of two colours to produce what resembles a third, thus increasing your overall palette.

#### HIGHLIGHTS

Highlights are the parts of a picture that reflect the light source most strongly. Without that life source - and the associated highlights - a picture will tend to look pretty lifeless. Always have an idea in your mind where the light is coming from and highlight the parts of each object closest to it.



Notice how much better the highlighted version looks - all for a dab or two of off-white!

## THP GTURE

least used by beginners – is the zoom or magnification function. There are two things to look for: a lot of different levels of zoom (Prism Paint has up to 23 times normal) and the ability to use other tools while in close up view. Things like anti-aliasing, highlighting and most of the finishing touches that make a picture perfect would be impossible without a zoom facility - use it often.




Zooming in on an image for last minute editing.



#### **SHADOW**

Shadows are another consequence of lighting and are all too often forgotten whatever type of image you are creating. In our picture here, a simple tree is to be shadowed. Copy the tree as a block, rotate the block throughout the required angle (this will depend on the position of your light source) and then use the horizontal and vertical skew block tools to add some perspective. Finally fill the skewed block with a dark colour – if the shadow is on light green grass, a dark green might be best. Note that if the ground on which the shadow falls is anything but flat and level, you may have to create the shadows manually to reflect the uneven surface.

Reflections – common in water scenes – are very similar and can be created in similar ways or using the mirror tool.



Creating a simple shadow.




True colour on the Falcon. Pick a colour - any colour.

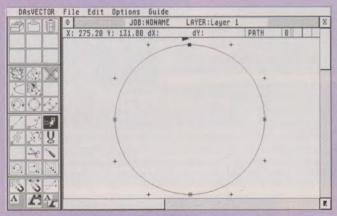
#### **VECTOR VS BITMAP**

There's a big difference between bitmap images and vector drawings. Bitmap images can be thought of as pixel "maps" - they record which of the pixels in the image area is being used to build up the picture and which isn't. In the case of monochrome images, each pixel is either on or off, black or white, but in colour images each colour value.

Vector graphics use a different approach entirely. Drawings are made up of instructions and the A bitmap representation of a points are all relative which gives the vector graphic true resolution try and enlarge or reduce it independence - you might see a jagged circle on screen in your vector graphics package but printed at 300 dpi or more it will look extremely precise.



circle - at this size it's fine but and see the distortion.



A circle drawn in a vector graphics program.



There are only sixteen colours in this image which has a carefully chosen palette.

The recent upsurge in image processing programs seems to have masked the lack of paint packages for the ST. Keith Berry goes on a "which" hunt...

here is certainly a scarcity of utilities to actually draw pictures on the ST market, and this is perhaps surprising when you consider the divergence of them over the years.

You may have some of the older ones tucked away, forgotten or abandoned on the assumption that because they are several years old their usefulness has declined. If you have only recently become an STe owner, you may be unaware of the effectiveness of those that are still to be found on the second-hand market or in the public domain.

Let's see what some of these classic drawing utilities can still be induced to achieve...

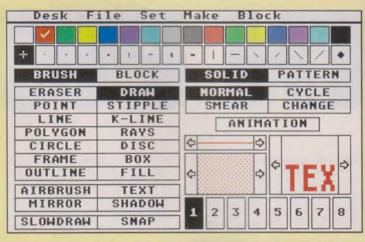
#### FROM THE BEGINNING

Neochrome and Degas were the first art packages to make themselves known to the pioneer ST buyer, particularly as they were often bundled with the computer, the latter program soon superseded by Degas Elite (figure 1), a commercial product. All offered a good array of drawing tools for the production of 16-colour screen-size pictures in low resolution, with Degas Elite acquitting itself well with four colours in medium resolution – and mono too.

For a pioneer in its field it was extremely versatile, allowing text in either system or GDOS fonts to be added, having predefined mono and colour fill patterns and probably the easiest to use block functions. Neochrome is confined to low resolution and its own .NEO format while Degas Elite can load .NEO as well as its own .PI\* or .PC\* graphics files.

The picture of soldiers in figure 2 was created using DEGAS Elite in just a few minutes – the left side of one was drawn on a white background, copied and flipped to form the right side, the rifle added and three copies stamped down, the last one after being flipped by a single press of the

Figure 1: DEGAS
Elite's menu screen.
Take care when
changing palette
colours to prevent
similar colours
making it invisible.



## PAINT




Figure 2: a typical example of how to use DEGAS Elite's Block and Colour Change functions.

down-arrow key. All of the background was drawn straight across the screen with a large brush using the Change option, set to only affect the blank white areas of the screen.

Many utilities came along later with much the same facilities and

could produce a final result indistinguishable from that of a *Degos Elite* picture, the variations being mostly confined to the interface with the addition of an extra, perhaps unique, function or two. *Art Director* and *NVision* spring most readily to mind.


#### CRACKED IT!

The genre continues to the present day in the public domain program, Crack Art. Figure 3 illustrates its menu screen while figure 4 shows one of its most interesting functions, the Tube. A simple drawing (shown in the inset) was loaded into the buffer using the <Esc> key and a grab with cross hairs, and the next workscreen and the Tube icon selected whereupon a widely adjustable curved image appeared. Just how this is pasted into position is currently a mystery - the illustration is the result of a screen grab while the image was still floating!

The programs mentioned so far have been for the production of bit-image drawings limited to screen size. The next advance, in the guise of *Flair Paint* (included on a recent



Figure 4: a simple drawing (inset) transformed by Crack Art's Tube function.



cover disk), overcame this size limitation in either colour or mono by making use of a GEM window that can be configured to be as large as available RAM will allow. Not only can several screen-sized pictures be incorporated into such a window but the entire canvas can be displayed at once both for viewing and drawing guide lines, a feature sadly lacking in at least two newcomers.

The single colour protected by Degas Elite's Change option was extended to cover any number of Flair Paint's palette colours and widened to include Fills too.

Hyper Paint, which has been bundled by Atari in the Family Curriculum I STe package, handles both Degas .PI\* and GEM .IMG files and so is rather easier to learn. GDOS fonts are supported – indeed it will refuse to load if GDOS has not been installed. Figures 5 and 6 illustrate its use as an editor and colouring utility for hand-scanned monochrome .IMG files.

Limited animation of a static view was possible with several of the early packages by means of rotating some of the palette colours, but real multi-frame animation was introduced to the ST by Aegis Animator, now a public domain utility, followed by the excellent Cyber Paint, which was easy to use as well as being a well-equipped drawing utility in its own right.

#### MORE COLOURS

Quantum Paintbox was probably the first art program to break out of the 16 colour restriction but it was too prone to "bombing" to become established. Pride of place in the multi-colour category must be taken by Spectrum 512, which rewarded an artist who persevered in learning its unusual mouse button and keystroke combinations with some excellent results. At a much less demanding level, it can be employed to considerably enhance pictures imported in Degas format by means of its anti-alias and local colour modifying facilities.

In Germany, a monochrome monitor was bundled with the ST as standard so it is hardly surprising that a plethora of hi-resolution bitmap image drawing utilities originated there, STAD and the heavyweight MegaPaint being notable examples.

Figure 7: the main menu from Prism Paint 2. The software appears to ensure that its visibility is always maintained.

Figure 8: this table mat with penny-farthing bicycle design is a result of Prism Paint 2's Twine Around feature.



Equally well featured, however, among many are the French AtaDraw, ST Doodle from the USA (one of last year's ST Review cover disk gems) and Artis from Austria, the most recent version of which is currently being used as a basis for colour conversion in the imminent release of Prism Paint 2 as in figures 7 and 8.

Time has passed and the STe is no longer at the forefront of domestic computer graphics and the only drawing package currently commercially marketed for the Atari, *True Paint* (figure 9), is clearly aimed at users of True Colour mode on the Falcon, many of its functions being unavailable to STe users.

Nevertheless there are enough features remaining to enable the creation of 16 colour pictures and its purchase now should ensure that you have at least one useful utility if you take the plunge and buy a Falcon. From its palette menu you can select any two colours, or shades of the same colour, and spread intermediate colours or shades between them

As illustrated in figure 10, this makes four shades each of grey, brown and green available, and the picture of a barrel and bucket shows this palette put to use. The grass was added to the picture after transfer-

ring the screen to *Degas Elite* for although *True Paint* is undoubtedly capable of drawing grass, the second program's Change and Transparent Block functions made it easier and quicker. Good programs never die – they just get used in odd circumstances...

die – they just get used in odd recircumstances...

PLAYING THE FIELD

The public domain program *Picswitch* is invaluable for changing a picture file's format to that of your destination utility. Similarly, *HP Print & Save*, another PD program available from the ST Club, can save a visible screen from within most drawing programs (with the exceptions of *Spectrum 512* and *Paintshop Plus*) as a .PI\* file.

Bit image drawings are fine when kept within their own resolutions but to reproduce images at widely differing scales it is necessary to use vector graphics. There has been a growing number of expensive utilities available that do just this - it is even possible to do so with a module from within Calamus SL. However there are several drawbacks, the first and most obvious being that if an image is unsatisfactory why trace it? Blobs form at intersections of jagged lines and unless the image is a very simple one it is very difficult to edit or assign desired fill patterns to specific areas.

The time spent trying to overcome these problems could be better spent constructing your vector graphic from scratch and if you have been reading ST Review for some time, you will have obtained, as cover disks, both Easy Draw 2 and Easy Tools. If not, check out Kandinsky on this month's cover disk...

Figure 9: TruePaint's palette menu showing its Spread feature for multiple shades of the same colour.




Figure 10: the barrel and bowl was created by TruePaint but the grass wasn't...



#### NEXT MONTH

Starting from next issue, Keith Berry will be giving you the lowdown on working with each of the popular paint packages – all the tricks that you'll ever need along with hints and tips to let you put together professional pictures...




Figure 5: a scanned mono JMG file can be loaded into Hyper Paint, coloured and saved as an XIMG file.

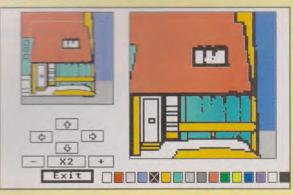


Figure 6:
Hyper
Paint's
Zoom
allows
editing
without
having to
return to
the main
screen to
change
colour or
magnify
level.

## SAMPLING THE

y now, you'll have been playing with the samples that came with the *Replay Stereo* cover disk. Great as they are, it's not the same as being able to record and create your own unique sounds.

To be able to record your own samples, you need the complete Replay Stereo package (see page 89 if you want to order yours). This consists of the all important sound digitiser cartridge, the editing software, Stereo Beat and three informative manuals.

The cartridge contains two quality 8-bit analogue to digital and matching digital to analogue converters. To record a sample, you need to connect a sound source such as a CD player or cassette deck to the inputs of the cartridge. You can use any sound source you want but remember – the better the quality of audio signal, the higher the quality of the resulting sample.

#### **MONO OR STEREO?**

To take a sample, first select New Sample from the File menu. You'll be presented with the Create File window (figure 1) where you allocate it a sample resolution (8-bit), a space for it, measured in seconds, and whether you want a mono or stereo sample. A stereo sample is twice the size of its mono counterpart which is something to think about if you want to work with vocals or large breakbeats, although stereo samples do sound more accurate as there is a sense of balance and depth.

On a 1Mb machine there is enough space (at 22kHz) for a 30 second mono sample or a 15 second stereo version (these times are roughly doubled or quadrupled on 2Mb and 4Mb machines) or up to ten different samples of various lengths.

Once you have selected your options and named the sample, open it with a double click to show the Sample Waveform display. This is

**REPLAY THAT SOUND!** 

Want to record that killer sound you've been searching for? Kevin Pawsey finds that the Replay Stereo cartridge leads the way on your ST.

Figure 1:
the Create File
window. Do you want a
Mono or Stereo sample?

Desk File Block Edit Hise Filter Configure



Figure 2: Replay Stereo has many powerful options in the Set Frequency window.



Figure 3: set the audio signal entering the cartridge from the Record Control window.

probably the most used window as it displays a pictorial representation of your sample. Before recording, decide on the frequency. Select Set Frequency from the Configuration menu and choose from the large range of frequencies that Stereo Replay has to offer (figure 2). You can either use the standard frequencies for the cartridge or you can specify your own frequency by selecting Other and entering a value. The higher the frequency, the higher the quality of the sample but the more

memory the sample uses. There is plenty of scope for experimenting to find out the optimum recording frequency while still maintaining a decent sample length.

#### **CAPTURING SOUND**

With the frequency set, press the record button and the Record Control dialogue box appears (figure 3). Here you can check the levels from the left and right inputs in a real time display and monitor the sound

Figure 5: the FFT (Fast Fourier Transform) window gives a 3D picture of your sample. source. If the signal is near the bottom, boost the level or you will get unwanted noise; if it's near the top, decrease the level or your sample will be distorted. The record threshold can be set so that the sampler will not be triggered by any unwanted background noise.

One useful function is the Presample option. The cartridge constantly monitors the sound but only records once the mouse button is pressed again. It then samples the last few seconds of sound as specified by you in the create file box. This means that you can listen to the sound and then capture it, so making your sampling more accurate.

Once recorded, your sample appears in the Sample Waveform Display (figure 4) where you can see the shape of your recording. You can also see how your sample is placed in the stereo field, where you might need to cut sections and where to set up your loop points if needed (see last month's tutorial).

Happy with the captured sound? Look at it in the FFT Window (figure 5) which you select from the Filter menu. This is a 3D picture of the waveform and shows up any glitches and where you might need to filter the sound to remove any unwanted noise. Before trying any of the editing options, make a backup of your sample as all editing functions are of the destructive type...

#### **SOUNDING OUT**

The Replay Stereo package allows you to be creative, inventive and attempt to do something new. The sound quality is good, it is easy to use and has many features as found on "professional" samplers.

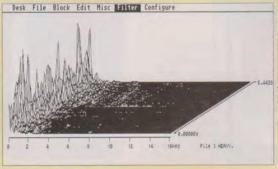
A great facility is the ability to convert two separate mono samples into one stereo sample (see Mono/Stereo under the Configuration Menu). After recording a mono sample of a sound and converting it into a stereo variant, you could have the left channel playing normally while the right channel plays a reversed sample of the same sound! Weird or what!

There is plenty of material available to record and edit; acoustic instruments, television (watch the copyright laws though), radio, natural occurring sounds and sample CDs where the library is constantly growing.

May you and *Replay Stereo* spend many happy hours sampling together!



Figure 4: identify good loop points in the Sample Waveform display.



## GOOD LIFE

#### THE PROFESSIONAL TOUCH

here are two main kinds of sampler on the market today. One is the hardware type that contains a floppy disk (and perhaps a hard disk), memory and all the processing needed to record and play-back samples in one selfcontained unit. The other is the computer/software combination of sampler such as the Replay Stereo system developed for use with your ST. Both have strengths and weaknesses, but hardware samplers generally have extra functions, greater flexibility and more power than their software-based cousins. Hardware samplers can offer up to thirty-two voice polyphony; you could have thirty-two individual samples playing simultaneously or play a complex chord on an accurate sounding grand piano!

#### MULTISAMPLING

At some stage in your sampling you might encounter the "Munchkin" effect (somewhere over the rainbow?... Ed). When you make a recording and try to play it at a different pitch, the sample either slows down or speeds up. Time for multisampling. This is where you record separate samples of the same instrument at different pitches – perhaps every half octave – to make the change in speed and pitch less noticeable.

To achieve a perfect sample, you would need to record a new sample for each individual note but due to memory limitations this is impossible. Experiment to find the maximum number of semitones you can place between samples before the joins become obvious.

On the other hand, if you are not looking for instrumental realism, this effect is one of the most creative aspects of a sampler as it lets you use everyday sounds in totally different ways. This is one aspect of sampling that is very much under-rated...

#### **GOING LOOPY**

It is difficult to capture a perfect sample. You may achieve it with 8Mb of sample memory, but if you want to conserve memory you'll need to loop the sample to get optimum results. Looping takes into account that, for most instruments, the sustain and decay parts are consistent. For instance, the flute has a chiff Sampling is probably the most creative and fun technique used to create music. Kevin Pawsey offers some thoughts on how to get the most from your sampler...



Akai's S01 - the best selling sampler of all time!

#### **BUYER'S GUIDE**

In the budget league, what should you be looking for and how much should you pay? The following table should give you an idea - "sh" means that the unit is no longer available new and indicates a typical second-hand price. Sixteen bit samplers generally give a more accurate recording than their 12-bit counterparts.

Sampler	Keyboard?	12/16 bit?	Price
AKAI S700	N	12	£350sh
AKAI S900	N	12	£600sh
AKAI S950	N	12	£999
AKAI SO1	N	16	£750
AKAI X7000		12	£450
CASIO FZ1		16	£650sh
CASIO FZ10	N	16	£550sh
CHEETAH SX16	N	16	£375sh
ENSONIQ EPS		16	£750sh
ROLAND S10		12	£250sh
ROLAND \$220	N	12	£250sh
ROLAND \$330	N	12	£475sh
ROLAND \$50		12	£575sh
ROLAND \$550	N	12	£650sh
ROLAND W30	Y	12	£700sh
YAMAHA TX16W		16	£600sh

of wind as the note is blown and then an even, sustained sound until the note is ended. To create a loop, use the attack portion only once and create a loop once the sound has come to a point where nothing new is happening apart from a drop in volume.

As long as you can make the beginning and end of the loop seamless, the sound can be sustained so maintaining a sense of reality and saving memory. Samplers have many tricks that can help, especially ones with cross-fade and auto-loop functions as they help smooth the

process. Getting good loops is frustrating at times, but seeing the waveform on a computer monitor is a joy compared with the hours spent simmering over a tiny display. Some hardware samplers can connect

directly to a monitor; especially the Roland range. Other samplers can also use your ST to help with looping and other editing functions. With the availability of sampler editing programs such as Steinberg's Avalon, the ability to quickly tailor and edit samples is so improved that editing actually becomes enjoyable.

Another powerful function of hardware samplers is mapping keygroups. After putting together a few drum samples you may want to assign each one to a key; eight samples means creating eight keygroups. For each keygroup you can specify the length, pitch, MIDI channel and note to trigger a particular sample. This allows you to have up to sixty-one different samples available on a sixty-one note keyboard!

Keygroups can be doubled up to create entirely new sounds, or sounds can be switched between using a keyboard's velocity. This technique is invaluable for any budding film composer, jingle producer or DJ. It also means that your sampler can become an extremely sophisticated drum machine!

#### STRETCHING THE LIMITS

Newer samplers offer the facility to "Time Stretch" a sample. This is invaluable when working with a sequencer, sampled rhythms and breakbeats. You can slow down or speed up the rhythm without affecting the pitch of instruments. And how about actually drawing sections of a waveform to fill in gaps and remove glitches!

As you can see, hardware samplers are powerful tools. If you are new to sampling or looking to start, don't worry about which sampler you have. Virtually every sampler can perform the above functions – and you can get some real bargains on the second-hand market. As they say: it's not what you've got, it's what you do with it...

Roland's S220 – an early, 12-bit sampler that can be picked up for a song now...



## SLIPPERY SEQUENCING

So you'd like some tips and tricks? Leave it to Kevin Earley, programmer for Hands On MIDI Software...

n the mornings I get up early, go downstairs to my fully equipped 24-track digital recording studio, power-up my rack of samplers, and... about this time I usually trip over the piece of loose carpet on the stairs of and wake up to find it was all a conditional dream!

Back in the real world, most of us don't own the gear we would like, but make do with what we can afford. Luckily, there are ways to beat the budget and wring the most from our equipment. But how often have you gone through hundreds of sounds on your synth and found that none are suitable? Or wished that you could afford a decent (read expensive) effects processors?

In this article, I'll assume that you understand the basic functions of your particular software, such as copying, transposing and changing velocity of tracks or blocks of notes. Before we go any further, let me just say that lack of polyphony (not enough notes) is only curable in two

Desk File Functions Quantize MIDI Flags Options Edit Copy

N O T A T O R

Punch Cycle Overdubgeling/Adam

Punch Cycle Overdubgeling/Adam Play Click ARRANGE A B C D 1 \*miuiril Mouse as Slider Dynamic Mouse 2 urums 3 mass utr 3 1 1 4 Slowstas Delay in ms
5 Li.urgan Position in ms
6 Syn Stas
7 U/Urive Arr/Patt Couple DROP UNDD HC.UTT Z 1/1536 Resolution PUNCH RECORD 18 rrthuss 11 orp vox 12 Lead vox/ No Push near 1 13 von unng/ Data Reduction 14 sys tx / Play Algorithm Notato-START

EMagic Notator will even show delay in milliseconds, just like an effects unit.

ways; buy another sound source to are recording with some kind of cassette multi-tracker) synrecorder and record one set of parts at a time until the whole song is on tape. Both have their merits.

#### **DELAYED REACTION**

Most affordable synths only have two effects available - chorus and reverb/ delay. So if you need delay (echo) on one sound, but must keep reverb on the rest, you're stuck, right? Wrong. Copy the track to a new location so that it plays the same sound, but on a different MIDI channel. Now reduce the velocity to about two-thirds of the original. Most sequencers display the position of an event in bars, beats and "ticks", one

Functions | Functions
Over Quantize Q
Note On Quantize W
Iterative Q E
Analytic Quantize
Groove Quantize ♦ First set up the legato function's overlap amount - this can be a negative number to avoid note stealing. Edit Quantize Undo Quantize Freeze Quantize Edit Quantize... Logical Reduce Cont. Data Freeze PP Freeze PP
Legato
Length Size
Fixed Length
Delete Doubles
Delete Cont. Data Transp/Deloc... &H Then simply select it from the menu when required

Use a Legato facility to flow notes together the easy way.

delayed, sent out on another MIDI

channel or have its velocity values

altered without affecting the original. However, any changes made to the

original track are automatically

reflected in the Ghost - so if you

change that sax solo, the echo still

If your synth has no chorus effect,

there's still hope. For instant chorus, copy the source track to a new track and assign a different MIDI channel. Pan the original seventy per cent to the left and the copy seventy

per cent to the right, using just one Pan command (MIDI Controller #10)

at the start of each track. Now use

HALLELUJAH CHORUS

works! Great, eh!

tick usually being the smallest amount by which you can move an event. So to obtain a result which sounds like echo, just delay all the events in the copied track by the correct amount. Remember that you must move every event by the same amount, including pitch-bend and other controllers.

For instance, if your sequencer resolution is 384 pulses per quarter note and you want an echo every two beats (in 4/4 time), delay everything by 768 ticks. Just how you accomplish this will depend on your sequencer but many sequencers have "playback parameters" which affect the outgoing data without changing the original, making it easier to experiment in safety. Even better, your sequencer may support "ghost tracks" or their equivalent. A ghost track uses to the original track's data (so saving memory) but it can be one pitch-bend command on each track to pitch one track slightly up, and the other slightly down, until natural chorusing is heard.

Some sequencers send a reset command when they stop which zeroes pitch-bend and other continuous controllers, so either play from the start each time or turn this feature off...

#### **BIGGER BOTTOM**

Bass is important for giving a song "power", especially in dance or reggae music, but your bass line may be in the wrong key to give enough low end "grunt". You can either use a Subsonic Global Destruction Weapon (try eating more beans... Ed), or try the following trick...

Copy the bass track to a fresh track (use the same MIDI channel), then transpose it down one octave (twelve



#### STEP BY STEP

#### DRUMMING UP SUPPORT

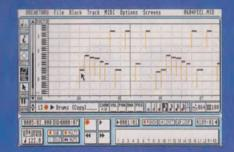
A good way to boost weak snare drums is to mix them with another brighter sound, such as a timbale, tom or bongo depending on the result you need. It can be a good idea to keep drums on individual tracks while editing a song, but this isn't practical on some sequencers.



Whichever sequencer you use, copy the drums on to a new track.



Transpose this track up until it plays the desired note and adjust the velocity to add the right amount of new sound.



2 Delete everything but the snare drum (note number 38 or 40 with General MIDI) from this copy.



This can be applied to any drum. Also, keep all drum notes as short as possible – most drum sounds only respond to the Note On message.

semitones) and reduce the velocity to about half – unless you want to be wearing your speaker cones, that is! If possible, to save wasting a track, merge this new track with the original but first delete everything except the notes themselves. This

avoids doubling up on pitch-bends and the like. The result is Low, with a hint of Really Low, to give your bass serious attitude. If your sequencer has a "logical" editor then all of the above can be achieved in one pass; see the boxout.

#### LOGICAL EDIT ON CUBASE

Select a track and call Logical Edit. Select equal to: NOTE in the first column of Input Parameters and leave the rest blank. This tells *Cubase* to work on just the notes, and ignore any other type of event. In the third column of Operations (next row down) select "minus" and "12"; this will deduct 12 semitones from the original notes. Lastly, at the bottom of the window, select "Insert" so that the generated notes are pasted back into the track. Click on "Perform" and when completed, try out the result. Logical edit is a very powerful tool, and makes the sequencer do the work for you, so don't be afraid to try it out.

This Logical Edit setup will give your Bass lots more Bottom!

One Track : M1PikBas					
PILTER					
Equal 0	Ignore 0	Ignore 0	Ignore &	Ignore ô	Ignore 0
Note 6	UNLUE	VALUE 2	CHARRIEL .	LENSTH	ERR RANGE
Note 6	38	8	18	8	1. 8
S EAR RANGE	30 01		10	-	
I STOR KITCHES			the same of		-
4					
15					
PROCESSING					
Reep ô	Minus 0	Keep ô	Keep 0	Keep ő	Keep 0
FROCESSINS  Keep 8	WILLIE T	Keep 0	Keep 0	Keep Ö	Keep 0
Reep ô	12		CHANNEL		
FROCESSINS  Keep 8	WILLIE T				
Keep ©	12	B B	CHANNEL	H	POSITION
Keep ô	12	B B	CHANGE B	Easy	FORITION
Keep ©	12 8	B B	CHANNEL	H	POSITION

#### THE "NO EDIT" EDIT

If you can't find the right sound for the job, try the above track copying techniques to make two sounds on different MIDI channels play the same part, then vary one sound at a time, until the combination of the two gives the desired effect!

#### **ROLLING BOTTOM**

For that thundering Legato Rock Bass sound where all the notes run into one another (legato means flowing), try your sequencer's "Force Legato" function. Rather than trying to play all the notes the right length, play staccato (stabby) but concentrate on your timing. This way you won't need to quantise the life out of your playing, but use Force Legato to make the notes join up afterwards.

#### LIFT AND SEPARATE

If your synth only has stereo outputs, use the MIDI pan controller to pan one track to the left, and everything else to the right, so you can process just one sound separately. The only drawback is loss of "stereoness" to the sound. Alternatively, when recording, if your vocal has trouble

standing out from the track, try panning everything away from the centre (except bass and drums) – this leaves a "psychoacoustic hole" which keeps the vocal audible without it being too loud against the backing – a triple word score for that one, I think!

#### ATTACK THAT SOUND

If you need to reduce the time between pressing a key and the first volume level being reached, commonly called the attack time, there are different ways to do it. If this effect is only needed in a couple of places, use Expression (Controller #11, if your synth responds to it) or Volume (Controller #7). If your sequencer has the ability to "draw" MIDI continuous controllers, this is the time to use it! Set the value to zero just before the note plays, then slowly increase it, fading the note up to the normal level.

If you own a GS-compatible sound module, like Roland's Sound Canvas, there is a specific message to set the attack time for a part/channel: Controller #99 – value 01; Controller #98 – value 99; Controller #6 – value 0 to 127, with 64 being the default. To work properly, these commands must appear in the above order, so use your Grid or List editor (where events appear in a long list of data) to place events precisely. Remember to reset the attack before the next song!

#### **FINAL BIT**

The best thing about these techniques is that they don't rely on any particular sound source or its effects for their result. If you change your synth at a later date, it should be a simple matter to recreate your songs on the new one. Some people dislike sequencers because they can play things that humans can't. But it is this very ability to break all the rules, and just think about the sound you hear, that has led to some of the more interesting musical developments in recent history...

#### MULTIPLE MIDI PORTS

If you are lucky enough to have two multi-timbral sound sources, you are wasting their potential unless you can use all the MIDI channels on both units at once. It is easy and cheap (under £30) to add another independent MIDI Out port using a device fitted to the ST's modern socket. This allows each device to have its own separate MIDI cable, and works with most mainstream sequencers. I use one every day... Contact "Hands On" MIDI Software (0705 221,162) or Club Cubase (081-368 2245).

Breakthru 2
is the latest
sequencer
from Software
Technology. With
an excellent
pedigree, will it
sew up the midrange sequencer
market?
Kevin Pawsey
finds out...

# BREAKTHRU THE SOUND BARRIER!

The original version of *Breakthru* combined MIDI sequencing with a sample playback facility and was widely praised by musicians and journalists alike for being easy to use. Yet the power was achieved with a price pegged at a reasonable enough level to remove the necessity to sell the odd internal organ or two. *Breakthru 2* has all of this and more...

#### INTO THE SEQUENCER

Anyone that has used any sequencer from Software Technology (previously Gajits) will feel right at home here. Staunch Cubase and Notator owners - with holes in their pockets to prove it - will be used to working with a large range of parameters and options. This is fine for complex pieces of music, but can often lead to less time spent actually playing and composing. The first thing you notice about Breakthru 2 is how immediate the software is. You can start composing or arranging straight from the box while still having the necessary functions to edit your music without being overbearing and confusing. The interface is clear and friendly and you can get deep into the program before needing to

BR: 01 01 02 03 04 05 06 06 08 09 09 10 01 11 11 11 15 16	•	Relax S Guitar Vox FX Univers Fingere PIanost Dist Gu Marimba	Sample_Riff	R LR A01 A02 A03 A04 A05 A09 A10	075 090 100 125	Opti	ons  KEPRG:  - 001 - 003 - 001 - 034 2 002 - 043 - 013 - 026	Scr	eens  BBAR BBEAN  0001:01  0005:01  0005:01  0015:01  0015:01  0024:01  0032:01  0032:01  0040:01	EMARKE Intro Vevse Bridge Verse Link Churus Verse Chorus Chorus Aiddle Chorus and fa	2 3 2 3 8	CUE 3
808 E04	1:01.0 24 10.0	0 Q Q Q Q Q Q Q Q Q Q Q Q Q Q Q Q Q Q Q	88:88 MULTI H AUTO	4 )	+	1 2 3	4 5	<ul><li>PL</li><li>6</li><li>7</li></ul>	8 9 10 11	12 13 14		8:01◀ 2 R1 R2

One clearly presented Track List screen. The start transport icon changes to stop while the sequencer is playing.

consult the manual, which happens to be well written for a change!
Being able to save and load your setup also speeds up the process at the start of a session.

Breakthru 2 works in high or medium resolution although the former is preferable for working with a score; the screen does get rather busy. Breakthru 2 uses individual screens assigned to functions rather than the window approach used by many other sequencers. The Track List screen is where you can select any of the available 64 tracks along with its MIDI channel, program and bank numbers and MIDI volume level. There is also the marker list, a cue sheet of up to 64 song position pointers that are displayed as bars and beats. You can, of course, work the other way around and use the

marker list as a template for your

songs and compose the sections around this. The now universal tape transport-style play and record controls and MIDI/sample activity window are present along with the time signature and tempo information boxes.

#### WHAT A FEELING!

The quantise functions available are easy to use yet very effective. Just click on the note value of your choice and specify a strength which determines how far note events are shifted from their original position. Lower values ensure that music ends up less mechanical sounding. If you want the completely opposite effect, use Breakthru 2's new Humanise function which simulates the inaccuracies that occur in human playing and adds feeling to your piece – very handy if you have step-entered a part, especially drums.

#### **EDITING FUNCTIONS**

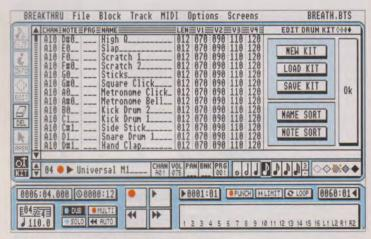
New to *Breakthru 2* is a multi-track score display. You can choose a single or double stave for each track and the type of clef and key signature for each stave. By using the Score Track

Software Technology are better known to musicians by their former name Gajits and are behind a wide range of music software including Sequencer One and Sequencer One Plus. Each has 32 tracks with real and step time recording; the latter also incorporates sample play-back and the proprietary "Diamond Drag" editing system as found on Breakthru 2.

To get the best from their sample sequencers, Software Technology has developed a five volume collection of 8-bit

Technology has developed a five volume collection of 8-bit samples. The Hit Kit can be used with *Breakthru 2* and assists in the creation of professional drum tracks, bass lines and other accompaniments. You can also define musical-styles from the wide range available such as blues, latin, rock, reggae and so on.

Software Technology also offers the Replay 16 Sound Sampler. This allows you to create you own 16-bit, mono samples and load them directly into Breakthru 2 using the AVR file format. Look out for a review of their new PatchKing range of dedicated synth editors/librarians in a future issue.



You can edit the Drum Kit page for any instrument that has a rhythm section.

#### USING THE SCORE EDITOR

Breakthru 2's Score Edit screen is a doddle. You can use "Diamond Drag" editing to move notes recorded in real time or you can step enter notes – very handy if entering music from a score – as shown here.



Select Score Editor from the Screens menu. Set the current song position to the place where you want to start entering notes. If you need a double stave for a piano part, go to Score Info and select your split point.

Click on the "Keyb" icon. This will turn black, the tape recorder transport will disappear and the bottom of the screen will be replaced by a five octave keyboard.





Info box it is possible to control many

aspects of the display for each individual track such as score layout,

split point, brace type and direction

of stem. There is a Score Printing kit

under development (due for release in February) that will allow you to

obtain hard copies - ST Review will

Other editing options include the

Step and Drum editor screens. The

Step editor uses a vertical keyboard

that shows the note range and a

series of bars in which note data can be entered via a MIDI keyboard or

the on-screen version. This is very easy to use and offers a real alterna-

tive for musicians not wishing to

work with notation. The Drum editor

consists of a grid with a scrollable list

of drum sounds and a horizontal

scale indicating song position. To

input note data, the mouse is used to

control five "diamond" icons each representing a value as set in the

Drum Kit menu. This is where you

can specify parameters, such as MIDI

channel, note and velocity data for

your specific sound module or drum

machine. It is also possible to use

internal samples as part of a drum kit.

update you on this shortly.

The size of note entered depends on the setting of the Note Size selector. Chords can be entered from a MIDI keyboard or by holding down <shift> and clicking on the virtual keyboard. To enter a rest, press <space>.

Each block in the Song Arranger screen represents a bar of a track that can be copied, cut or deleted.

important and *Breakthru 2* handles this with the Song Arranger screen. A horizontal series of bars is shown for each track; a solid box shows that MIDI data is present while an outlined box represents an empty bar. If you use a word processor, arranging a song is easy – highlight a selected area and change the bar order by using block operations such as cut, copy and paste.

Once you have arranged your song, it is possible to specify a different tempo for sections of the music. The Tempo Map screen displays a graph of tempo against song position, by far the simplest way to alter the tempo of a song on any sequencer.

#### **VERDICT**

Breakthru 2 has everything that a musician could want from a sequencer and is certainly an improvement over the original. While

screen updates are on the slow side, and the score printing kit will only be welcomed if the price is sensible, you'll be hard pushed to find a better sequencer in this price range. System Exclusive and graphical controller editing, disk utilities and a Juke Box facility that allows you to put together a set of songs for live work combine with all the other functions to give an easy to use, yet powerful, sequencer that musicians will love. Steinberg and EMagic – watch your heels!

- Great blend of sample player and sequencer
- Allows you to create music as a musician

#### **PROS AND CONS**

- Screen updates could be quicker
- X Lacks a score printing facility

crowd. While it's designed to be used with a sample creation system such as AVR's *Replay 16* package, you can buy samples off-the-shelf if you do not have access to such a sampling package.

\*\*Breakthru 2\* is extremely processor intensive when samples are played.

along with MIDI information. So, the fewer samples that you use, the higher the play-back quality as the software can concentrate on improving the sound. Short, percussive sounds are best as they don't continuously tie up the processor. If you are short of a drum machine, *Breakthru 2* could solve your problem!

SAMPLE PLAYBACK

Breakthru 2's sample play-back facilities really make it stand out from the

Virtually all sample formats can be loaded and played back although stereo samples have to be converted to mono. Up to 128 samples can be loaded into memory at once, although available RAM will play a factor in this. You can direct the sound to a TV or monitor if you are STFM owner or through a sample cartridge if you have one. If you own an STE or TT, you can select STE stereo mode and direct your samples through the 8-bit DMA sound chip and phono sockets to an amp and speakers.

You can adjust the volume and tuning, place samples in the stereo field and listen to loaded sounds. Being able to save these as sets means that samples can be loaded automatically when you load a song. Working with samples is similar to a MIDI instrument – select a sample channel (L, R, LR, or

RL) instead of a MIDI channel number and allocate it a program number.

BERKTIRE File Black Track HIDI Options Screens number and allocate it a program number.

The Sample Palette screen. Breakthru 2 can load and play virtually any sample format as long as you have the hardware.

 "A powerful, easy-touse sequencer – tailor made for musicians."

NAME: BREAKTHRU 2
COMPANY: SOFTWARE
TECHNOLOGY LTD
CONTACT: 061-236 2515
PRICE: £149.95
MIN MEMORY: 0.5MB

EASE OF USE OF COMMENTATION OF

OVERALL

**85**%

#### **ARRANGEMENTS**

Being able to change the order of sections in a song is extremely

is the leading
UK-based music
software company.
Never heard of it?
Perhaps the
name "Gajits"
gives you a clue
as Vic Lennard
finds out...

ive years ago, you'd have needed a calculator to add up the number of ST software houses based in the UK. Even so, music programs were very much the domain of Germany, in the shape of Steinberg and EMagic (then C-Lab), and the USA, with Dr. T, Hybrid Arts and Passport.

Then, in November 1989, a UK company with the unassuming name of Gajits appeared with the aptly-named Sequencer One. Although retailing at £90, it represented good value for money against the likes of Steinberg's Pro 24 and C-Lab's Creator, undercutting them by some



Three men and a business: (left to right) Alan Broady, PatchKing programmer; Greg Salisbury, director and main programmer; Alan Ackers, director in charge of marketing.

## IN SEQUENCE

INSIDE INFO

After John Llewellyn left, some six months into the partnership, Alan and Greg decided to create a limited company. However, the name of Gajits had been established by then and so the official name of the company became **Newstar Technology** Ltd trading as Gajits Music Software. Due to the desire for a more professional appeal, and an increase of trade overseas, the name of **Software Technology** 

Ltd was finally settled on in

August 1993.

seventy-five per cent! So how did it all begin?

#### THE STARTING LINE

Alan Ackers, Greg Salisbury and John Llewelyn met while at university. "Sequencer One started as a series of final year degree projects, at the end of which we had the track screen." explains Alan. "Another six months of development led to the release program and as the three of us shared a house in South Manchester, Gajits started trading from there."

Having a product that you believe can take the world by storm is one thing; marketing it is another matter entirely. How did Gajits make the public aware of *Sequencer One?* The Enterprise Allowance Scheme helped the three of them to get started as a partnership initially and to get the advertising for their new product off the ground. "We placed full page adverts in *Sound On Sound, Music Technology* and a now defunct mag called *MicroMusic.*" comments Alan. "The initial response was very good; the sequencer was selling in tens every week. We could have probably charged more!"

If you have heard of Gajits, Sequencer One may not have been the reason – especially if you happen to own a Roland "D" series synth. In 1990, Gajits approached Roland with the proposal of creating editing software for the D-10, D-110 and D-20. "We worked together on the 3D project. Roland told us what they wanted to see, loaned us the necessary equipment and actually produced sounds with our software."

Alan relates, relaxing in the rather business-like atmosphere of Software Technology's offices. This was followed up by *CMpanion*, an editor for the MT-32 and CM sound modules. "Roland actually distributed *CMpanion* for use. It did quite well." adds Alan.

#### STAGE TWO

Having established itself as a leading software company for the ST, Gajits decided to branch out onto other platforms. "We didn't want to rely on one product for all of our sales. The next step we took was to start creating software for the Amiga." admits Alan. "We converted the editors first followed by Sequencer One."

Perhaps surprisingly, sales of STbased products have overshadowed

#### STEP BY STEP



#### THE HISTORY OF A SEQUENCER

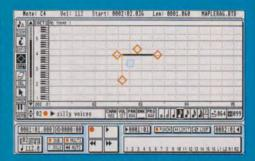
From a humble beginning, Sequencer One really has grown into a world-beating package...



Lift off – Sequencer One, the result of a project at Manchester University, offered simple operation but limited facilities.

Desk #112 Block T	rack HIDI Options Screens	@ Gajits 1992 86:02 Scream start
02 ► 10 Sc 03 ► 10 EV	Sample Palette	81 Applaus start
84 18 He 85 18 Fo 86 18 Ap 87 18 F1 88 18 Mo	Patch Sample Size (X)  1 ACQUBASS.IFF 12 8 ASSORUM.IFF 1 1 1 1 1 1 1 1 1 1 1 1 1 1 1 1 1 1	
89 ▶ 18 Ap 18 № 18	6 Plano IFF 18 7 RIM_SMOT.IFF 1 8 SMARE.IFF 2 18 VIOLIN.IFF 5 11 SAX.IFF 9	BIO POS
66801:81 60808:	Load Delete Exit	08815:81

2 Sound addition – Sequencer One Plus added a basic, four-voice sample playback facility along with a jukebox feature.



3 Up market – Notice the more professional appearance of Breakthru which also sports the excellent Diamond Drag™ editing.

those of their Amiga counterparts - and by quite a margin. "We are quite unusual in that respect. Most companies we know are always going on about how ST sales are low and how Amiga sales knock them out of the water.

Various minor updates to Sequencer One ironed out reported problems, but the program really went into orbit on the back of being put on the cover disk of a magazine. This effectively placed Sequencer One into the hands of tens of thousands of ST owners, especially as the cover disk version incorporated a basic but usable sample play-back facility to appeal to more than just MIDI users. What ensued was a spate of upgrades to the newly-released Sequencer One Plus and continued prosperity.

#### CHANGES

Most programmers keep a "wish list" of ideas to improve a program. Is this how Gajits work? "In a way, yes. With Sequencer One we always had registration cards which had a nice big space for comments at the bottom. We paid attention to those whenever

the different comments. The main addition people wanted was a better method of editing." says Alan. "The one thing that all other programs had in common was that you had to go into different modes to do different things to a note." This led to the highly innovative Diamond Drag™ editing system where four on-screen diamonds give you complete control over the important aspects of a note; velocity, length, pitch and position.


The improvements didn't end there. A visual tempo map was added - quite an omission from Sequencer One - along with a track solo function, better quantise (auto timing correction) operations, punch in/out recording and a jukebox facility for loading in a number of songs. But the biggest addition was that of a four voice sample replay facility; while there were a few other products that did this at the time. none of them combined sound play-back with a MIDI sequencer.

#### THE BREAKTHROUGH

With Sequencer One and Sequencer One Plus, Gajits had a substantial

they came back and kept a tally of sequencer market share, but aimed

ST power - Alan uses Superbase Professional for the customer database.



Full score - Breakthru 2 now supports multi-stave scoring with a desk accessory for printing promised by March 1994.



Too tidy - are the offices always this immaculate or did they know we were coming...

cent of Breakthru owners have

form of a desk accessory, will be

available early in 1994 and further

improvements, including lyrics and

Although the PC market is

being carefully eyed, Software

Technology certainly intend to

continue to support the ST. For

instance, there's a new series of editors under the name of PatchKing,

with six already released and another

two being added each month - full review within the next couple of

And the Falcon? Have Software

Technology considered using its

specialist hardware? "Yes we have, but that's all I can say for the

moment." comments Alan, enigmati-

cally. Looks like we'll have to wait

on-screen symbols, are intended.

A score printout module, in the

upgraded to version two.

THE FUTURE

issues.

and see...

mainly at the budget end. "Both of our existing products were associated with the budget market and we wanted to break away from that - or should that be 'breakthru'." laughs Alan. "But we didn't want to totally throw away everything Sequencer One stood for, like ease of use. We wanted to build without losing the users we had."

The graphics underwent a serious facelift, taking on a far more hi-tech look, and the team again considered comments from both users and reviewers. The final result was an increase in the number of tracks. substantially better sample replay quality with support for AVR's Replay 16 cartridge port-based hardware and the addition of a music notation editor while keeping the medium resolution colour support, something that none of the other notationbased programs offered. "It's the musician's mentality really - they'll mortgage the house to buy MIDI gear and synths but won't spend money on a mono monitor!" jokes

Breakthru 2 is the latest in the

product line (full review on page 48 of this issue) and now sports multi-stave scoring, graphical MIDI Controller editing, an on-screen MIDI data input fader, a Humanise facility, disk utilities and improved editing. With an upgrade cost of £40, Software Technology



Mighty trio - Software Technology's sequencers have made it a force to be reckoned with

#### TECHNICAL SIDE

All of the Software Technology sequencers are written in Laser C although any timing critical sub-routines are programmed in Assembler, which includes nearly all of the code that handles MIDI.

Laser C may be viewed as an odd language to program in, especially with the lack of support in the UK, but it was very popular back in 1988 when the programming first started. One advantage Laser C has over various other C languages is the ability to incorporate in-line assembly code routines.

Screens are designed in Degas Elite - another program that has long since given up the ghost! Perhaps the use of such programs should act as a lesson to us all...

## MORE MEMORY - THE ESSENTIAL

STe Upgrade

to 1MB .....£9.99

STe Upgrade

to 2MB .....£49.99

STe Upgrade

to 4MB .....£99.00

STFM Upgrade

to 1MB .....£34.99



STFM Upgrade to 4MB .....£99

STFM Upgrade

# XTRA-RAM

#### **UPGRADING AN STE**

A 520 STe is usually supplied with two 256K SIMMs and has sockets to plug in two more – it's that easy! A few do not have sockets, in which case you will need a pair of adaptors. These may need soldering; if this is the case, we will supply the sockets at no extra cost - that's service!

A 1040 STe will usually have four 256K SIMMs. In order to upgrade you need to replace these with two or four 1MB SIMMs to give either 2 or 4 MB of memory.

#### **UPGRADING AN STFM**

In over 90% of all STFMs the upgrade plugs straight in. There are possible problems if either the video shifter chip or the MMU chip in your computer are not in sockets.

Occasionally, extra components and a little soldering may be required. In these cases, we supply any extra components free of charge.



These lines are manned Monday to Friday, 10am to 8pm, and Saturday, 10am to 5pm.

If you call outside these hours you can place an order by answerphone – just give the information on the order form as it appears. You might find it easiest to complete the order form before calling so that you can read from it.

This month continues the Atari ST Review campaign to get every ST owner to upgrade the memory of their machine to at least 1MB and to have all those useful items – at the right price!



## ST UPGRADE

#### 12 REASONS TO BUY FROM ATARI ST REVIEW...

All the products offered by ST Review have been carefully selected by us as the best in their class. But top quality does not mean top price. Thanks to our huge buying power we can deliver top value for our readers too.

- ✓ All memory boards are populated with memory.
- ✓ All memory boards are individually tested
- ✓ All STFM upgrades use the Marpet connector system, acknowledged to be the easiest way to upgrade an STFM
- ✓ Support from a top ST engineer is just a telephone call
  away
- ✓ Prices include VAT and postage & packing the price you see is the price you pay
- √ No minimum order and no credit card surcharges
- Memory upgrades carry an exceptional five year warranty and other products a full 12 months
- √ 28 day no-quibble money back guarantee
- √ 24-hour order hotline
- ✓ Because we only sell a few items, your order will normally be supplied straight from our large stocks
- ✓ Your credit or debit card will not be processed if the item you order is not in stock
- Experienced technicians are available for advice before placing an order

## ALL MEMORY UPGRADES INCLUDE FREE DISK!

Each memory upgrade comes with a free disk including memory test software, RAM disk, print spooler and disk copier, all to ensure you can make the most of your new memory upgrade...

#### TIME WAITS FOR NO-ONE...

Can you imagine looking at your wrist and finding no watch? Well that's how your poor ST feels every time you switch it on!

There are two ways of setting your ST's internal clock. The hard way is to use an Auto folder program that requires you to type in the date and time whenever you switch on your computer.



The easy way is to use one of our clock cartridges; set the date and time once and that's it!

So why is time so important? Well apart from being able to run nifty little programs that display the time and date on-screen while you're working, every time you save a file it gets stamped with the correct time and date. Just imagine how easy that makes looking for the document you wrote last June, especially when you can't remember the correct title...

And there's more. Some programs like the Write ON! word processor we gave away on the cover disk of issue 13 will automatically insert the time and date into your documents – as long as the internal clock has been set.

The ST Review clocks plug straight into the cartridge port of any ST. The slightly more expensive model comes with a through port which means that if you have an audio or video digitiser, or a music program with a copy protection dongle, you can just plug this straight into our clock cartridge.

Go on - make time work for you....

FREE DELIVERY!

TURN OVER...

...for more readers' offers and details of ordering by fax or post

#### SEE THE PREVIOUS PAGE FOR OUR SENSATIONAL MEMORY UPGRADE OFFERS!

#### **MOUSE/JOYSTICK EXTENSIONS**



Either a single or twin joystick adaptor will save you from the ST's most common hardware fault – a broken mouse port. Changing from mouse to joystick is that much easier if you have extension cables.





#### MOUSE

The ST may be a great computer but the mouse that comes with it simply is not up to scratch. The ST Review mouse is a major enhancement because it uses microswitches for the buttons, making it much lighter and easier to click. Our mouse also has a much higher resolution – 280 dots per inch which means you need far less desk space and get much finer control.

#### **CLOCK CARTRIDGE**

Who sets the time each time they switch on their ST? If like many thousands of ST owners you don't, then you are missing out. Every time you save a file it gets stamped with the time and date – invaluable when you are hunting for a file. Get a clock cartridge and the time will be set automatically each time you switch on your ST.



#### ST REVIEW BINDER

ST Review is the essential ST magazine – and our custom binder will help you to keep your back issues in pristine condition. No more searching under the bed for last month's issue! Our green and gold beauties will accept up to 12 issues and allow you to read any issue of ST Review without having to remove it.





from £12.99!

#### FREE DELIVERY!

UVK

£9.99!

Everyone knows about viruses, but far too many ST owners think it can't happen to them – it can! Despite the fact that you never get disks from "friends" and only buy commercial software, a virus could still infect you. And when the gremlins get at your disks, life becomes an absolute misery.

Don't let this happen to you. UVK detects and kills more viruses than any other virus killer. We use it at ST Review – so should you!

EXISTING USERS
CAN UPGRADE - CALL
FOR DETAILS

#### **TRACKBALL**



Do you use your ST for art, graphics, DTP or music? Then you really should consider our state-of-the-art, 162 dpi trackball, as used by the editor of this magazine. Movement from one side of the screen to the other is effortless and cursor motion is rapid and smooth, far more so than with a mouse. The feel is superb thanks to the high quality micro switches under the buttons. There's also a third button that acts as a locking left button – ideal for continuous scrolling, painting or line drawing!

 STE RAM UPGRADE TO 1MB
 £9.99

 STFM RAM UPGRADE TO 1MB
 £34.99

 STFM RAM UPGRADE TO 2.5MB
 £59.00

 STFM RAM UPGRADE TO 4 MB
 £99.00

 CLOCK CARTRIDGE
 £12.99

 CLOCK CARTRIDGE WITH THRU PORT
 £15.99

 MOUSE
 £9.99

 UVK
 £9.99

 SINGLE JOYSTICK EXTENSION
 £3.99

 DOUBLE JOYSTICK EXTENSION
 £5.99

 ST REVIEW BINDER
 £6.49

 TRACKBALL
 £29.95

 STE RAM UPGRADE TO 2MB
 £49.99

 STE RAM UPGRADE TO 4MB
 £99.00

DELIVERY - FREE

CREDIT CARD ORDER LINE - 0480 891171 OR FAX YOUR ORDER - 0480 890787

Paying by CHEQUE or POSTAL ORDER – please make payable to GO DIRECT and write your cheque card guarantee number on the back. All prices are inclusive of postage & packing and VAT. Please allow 28 days for delivery from when we receive your order. For non-receipt of goods phone 0480 891171, Monday to Friday between 10am and 6pm.

Send your order to: ST REVIEW READERS' OFFERS, 7 VINEGAR HILL, ALCONBURY WESTON, HUNTINGDON PE17 5JA

## SUBSCRIBE

13 issues for the price of 12

TO THE BEST VALUE GUIDE TO YOUR ATARI ST

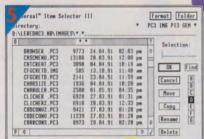
Subscribing to Atari ST Review means you reap all the benefits of the exclusive treatment you'll receive as a subscriber, and now you can have 13 issues for the price of 12.

So, you're wondering, what exactly is this exclusive treatment? It's a whole range of things that ensure you get your copy of *Atari ST Review* without any fuss or effort. As a subscriber there are no worries about remembering when the next issue is on sale. You can watch your favourite soap or have a lie in, because you won't be scrambling down to the newsagents with the rabble. You'll be smug and warm, content in the knowledge that you are part of the select, because your copy of *Atari ST Review* is reserved for you personally. Before the masses have even thought about their monthly expedition to the shops you'll have had your copy for a few days, delivered direct to your door, postage free. Not only do you already know the latest news and gossip, but you've also had first pick of the bargains on offer. You can even choose which specific issue you want your subscription to start from. As you know, we now produce an extra issue each year – the Christmas issue. For the same price as 12 (only £41.99 UK) you can now subscribe for 13 issues.









FREE SAVE £14.99

CHOOSE ANY ONE OF THESE FREE GIFTS

- 1 ALPHA DATA MEGA MOUSE AND LOGIC 3 MOUSE MAT
- 2 ONE EXTRA ISSUE AND AN ATARI ST REVIEW MAGAZINE BINDER

ZOOL

- 4 IMAGECOPY COLOUR
- 5 UNIVERSAL ITEM SELECTOR

#### SUBSCRIPTION ORDER FORM

	0858 434190.	
Name		
Address		
_		_
Postcode	eDaytime Phone	
Tick whi	ich subscription you want:	
UK	13 issues at £41.99 * 6 issues at £18.99 Ongoing Quarterly Direct Debit at £8.99 per quarter *	
EEC	13 issues at £54.99 ★ 6 issues at £26.49	
REST OF WORLD	13 issues at £54.99 6 issues at £26.49	
If you ha	ave chosen a subscription with a * beside it now choose any one of the following free	gift
	Mouse and Mat Two extra issues and binder Zool ImageCopy Colour Universal Item Selector III	
Please st	tart my subscription from the issue of Atari ST Review (please enter m	onth
I wish to	o pay £ by:	
	Direct Debit (Complete the form on the right. UK only) Credit Charge Card Authority (Complete the form on the right. UK only) Cheque/postal order payable to Europress Enterprise Ltd International Money Order Access/Visa Card Number	

Signature \_

Expiry Date \_\_\_\_ /\_\_\_

Europress Subscriptions, FREEPOST (LE6203), Market Harborough,

Signature	Date
Complete only	one of the sections below
AUTHORITY TO YOUR BANK/BUILDII	NG SOCIETY TO PAY DIRECT DEBITS QUARTERLY
Name of bank/building society	
Address	
Name of account	
ALLEGA MA	
Account No.  Sort code	
Sort code	
AUTHORITY TO EUROPRESS T	TO DEBIT YOUR CREDIT CARD QUARTERLY
Credit Card No.	
Expiry Date /	
Your instructions to the bank/building society/Europress.	<ul> <li>I will inform the bank/building society/Europress in writing if I wish to cancel this instruction.</li> </ul>
I instruct you to pay Direct Debits from my account at the request of Europress Ltd	<ul> <li>I understand that if any Direct Debit is paid which breaks the terms of the instruction, the bank/ building society/Europress will make a refund.</li> </ul>
The amounts are variable and may be debited on various dates.	Bank/building society/Europress may decline to accept instructions to pay Direct Debit from some types of accounts.
No acknowledgement required.	Table and the second second
I understand that Europress may change the amounts and dates only after giving me	

Tick this box if you do not wish to receive promotional material from other companies

## fanta STic prices

## Fast-response Mailorder 10am–10pm 7 days a week No credit card surcharges



#### **Games Centre** 10am-8pm Monday to Friday 10am-4pm Saturday

2 minutes from Old St. Tube station, take exit 2

ranta	
Games	
3D CONSTRUCTION KIT 2 3D POOL	35.9
ACTION MASTERS (COMP)	7.9
ADDAMS FAMILY ANCIENT ART OF WAR IN THE SKIES	7.9
ANCIENT ART OF WAR IN THE SKIES APOCALYPSE	22.9
AWARD WINNERS (COMP)  AXEL'S MAGIC HAMMER	18.9
B-17 FLYING FORTRESS	24.9
BARBARIAN II (BUDGET) BATTLE CHESS	6.9
BATTLEHAWKS 1942	12.9
BIG NOSE THE CAVEMAN BILLIARDS 2 SIMULATOR	6.9
BITMAP BROTHERS - VOLUME 1 BLUE ANGELS	18.9
BULLYS SPORTING DARTS (1MB) BUMPER QUAD PACK	7.9
BUMPER QUAD PACK CALIFORNIA GAMES II	9.9
CAMPAIGN	24.9
CAMPAIGN 2 (TMB) CAMPAIGN MISSION DISKS	12.9
CANNON FODDER	21.9
CAPTAIN DYNAMO CARTOON COLLECTION	6.9
CASTLE MASTER CASTLES	6.9
CHAMPIONSHIP MANAGER '93 (1MB)	21.9
- '94 SEASON DISK' CHAOS ENGINE (1MB)	7.5
CHASE HQ II	18.9
CHESS CHAMPION 2175 CHUCK YEAGER 2	15.7
CIVILIZATION (1MB)	24.9
COMBAT AIR PATROL CONQUEROR	6.9
CONTINENTAL CIRCUS	7.9
COOL CROC TWINS	18.9
COUNT DUCKULA	6.9
CROSSBOW - THE LEGEND OF TELL	18.9
CRUISE FOR A CORPSE	12.9
CRYSTAL KINGDOM DIZZY CYBERSPACE (1MB)	24.9
DALEK ATTACK DEMON BLUE	13.9
DICK TRACY	7.9
DIE HARD 2 DIZZY COLLECTION	18.5
DIZZY PANIC	6.9
DIZZY'S EXCELLENT ADVENTURES DOC CROCS Outrageous Adventures	18.7
DOG FIGHT DOODLEBUG	18.9
DOUBLE DRAGON III	18.9
DRAGON NINJA DREADNOUGHTS	6.9
DREADNOUGHTS - BISMARCK DREAMLANDS (COMP)	12.9
DRILLER COMP	6.9
DYNA BLASTER (1MB) ELITE II - FRONTIER	22.9
Escape from Planet of Robot Monsters	6.9
ESPANA - THE GAMES '92 EUROPEAN CHAMPIONS	21.9
F-16 COMBAT PILOT	7.9
F-19 STEALTH FIGHTER FACE OFF - IGE HOCKEY	13.9
FALCON - COUNTERSTRIKE Data Disk	7.9
FALCON - FIREFIGHT DATA DISK	7.9
FALLEN ANGEL FANTASTIC WORLDS (COMP)	6.9
FANTASY WORLD DIZZY	6.9
FINAL BLOW FINAL FIGHT	18.9
FIRE & FORGET FIRE AND BRIMSTONE	7.9
FIRE AND ICE	18.9
FIRE HAWK FIRST DIVISION MANAGER	15.7
FLIGHT OF THE INTRUDER	7.9
FLIMBO'S QUEST FOOTBALL MANAGER 3	7.9
FORMULA 1 GRAND PRIX	24.9
FUTURE WARS GAUNTLET II	10.9
GHOULS 'N' GHOSTS GO FOR GOLD	6.9
GOAL	19.9
GODFATHER G. GOOCH WLD Class Cricket (1MB)	22.9
GRAHAM TAYLOR'S SOCCER	7.9
GUNSHIP GUNSHIP 2000	10.9
GUY SPY HARD DRIVIN' 2	21.9
HARDBALL	7.9
HARRIER ASSAULT (1MB) HEIMDALL	24.9
HEROQUEST	7.9
HIGH STEEL HILL STREET BLUES	6.9 7.9
HOME ACCOUNTS 2	41.9
HOOK HOYLES BOOK OF GAMES	7.9
HUCKLEBERRY HOUND HUDSON HAWK	7.9
HUMANS	21.5

Market Market	4
IMPOSSIBLE MISSION 2 INDIANA JONES & L. CRUSADE (ACT) INDIANA JONES & L. CRUSADE (ADV) INTELLIGENT STRATEGY GAMES 5 INTL RUGBY CHALLENGE INTL SOCCER CHALLENGE INTL SOCCER CHALLENGE INTL SPORTS INTL SPOR	12.95 18.95 7.95 21.95 6.96 6.96 6.96 18.95 37.95 12.95 4.50 7.95 6.96 18.95 29.95 12.95 29.95 18.95 29.95 21.95
Pixie & Dix	16



only £7.95

#### REMEMBER! •All prices include VAT & UK delivery NO credit card surcharges •We NEVER charge credit cards unti

the goods are despatched	
LEMMINGS DOUBLE PACK	21.95
LOMBARD RAC RALLY	6.96
LOOM	12.95
LORDS OF CHAOS	7.95
LOTUS ESPRIT TURBO CHALLENGE	7.95
LOTUS III - The Ultimate Challenge	18.95
LOTUS TURBO CHALLENGE II	7.95
M1 TANK PLATOON	12.95
MAGIC BOY MAGIC STORYBOOK	18.95
MAGICLAND DIZZY	6.96
MANCHESTER UNITED	7.95
MANIAC MANSION	10.95
MCDONALD LAND	18.95
MEGA TWINS	7.95
MEGA-LO-MANIA / FIRST SAMURAI	22.95
MERCS	7.95
MICROPROSE GOLF	24.95
MICROPROSE SOCCER	6.96
MIDWINTER	10.95
MIDWINTER II (1MB)	13.95
MIG 29 FULCRUM (1MB) MIG 29M SUPER FULCRUM	10.95
MOONSTONE	21.95
MOONWALKER	6.96
MURDER	7.95
MYTH	18.95
NAVY MOVES	6.96
NEW ZEALAND STORY	6.96
NICKY 2	18.95
N. Mansell's Wld Championship (1MB)	21.95
NIGHT SHIFT	10.95
NINJA COLLECTION	15.75
NINJA REMIX	7.95
NODDYS PLAYTIME NORTH & SOUTH	18.75
ONE STEP BEYOND	15.75
OPERATION HARRIER	7.95
OPERATION STEALTH	12.95
ORIENTAL GAMES	7.95
OUTRUN EUROPA	7.95
PACIFIC ISLANDS	21.95
PANG	6.96
PANZA KICK BOXING	7.95

PARASOL STARS

Always a	heizon
PINBALL MAGIC	7.95
PIRATES PIT FIGHTER	10.95
PIXIE & DIXIE	6.96 7.95
PLAN 9 FROM OUTER SPACE	24.95
PLATINUM (COMP)	18.95
PLATOON	6.96
PLAYDAYS POPEYE 2	18.75
POPEYE 3	6.96 7.95
POPULOUS II (1 MEG)	21.95
POPULOUS/PROMISÉD LANDS	10.95
POSTMAN PAT	6.96
POSTMAN PAT 3 POWERMONGER PLUS DATA DISK	6.96
PREDATOR 1 (NOT STE)	12.95
PREHISTORIK	7.95
PREMIER MANAGER	18.95
PRINCE OF PERSIA (NOT STE) PRINCE OF THE YOLKFOLK	6.96
PRO TENNIS TOUR 1	6.96 6.96
PSYCHO'S SOCCER SELECTION	22.95
PUSH-OVER	7.95
QUEST FOR ADVENTURE (COMP)	24.95
R.B.I. BASEBALL 2 RAGNAROK	6.96
RAINBOW ISLANDS	29.95
RAMBO III	6.96
RAMPART	18.95
REACH FOR THE SKIES	22.95
REALMS RICK DANGEROUS I	21.95
RICK DANGEROUS II	7.95
RISKY WOODS	10.95
ROADBLASTERS	6.96
ROBIN HOOD (1MB)	10.95
ROBIN HOOD - LEGEND QUEST ROBINSON'S REQUIEM	6.96 21.95
ROBOCOD	7.95
ROBOCOP I	6.96
ROBOCOP III	10.95
RODLAND RVF HONDA	7.95 7.95
SABRE TEAM (1MB)	18.95
SAMURAI - WAY OF THE WARRIOR	17.95
SAVAGE	7.95
SCRABBLE CONTROL OF AND CAME	20.95
SECRET OF MONKEY ISLAND (1MB) SENSIBLE SOCCER 92/93	13.95 18.95
SEYMOUR GOES TO HOLLYWOOD	6.96
SHADOW SORCEROR	16.96
SHADOWLANDS	7.95
SHADOWORLDS (1MB) SILENT SERVICE II (1MB)	18.95
SIM CITY/POPULOUS	21.95
SIMPSONS	7.95
SIMPSONS : BART VS THE WORLD	18.95
SLEEPING GODS LIE	7.95
SLEEPWALKER SLIGHTLY MAGIC	21.95
SLY SPY	6.96
SMASH TV	6.96
SOCCER STARS (COMP)	18.95
SOOTY & SWEEP SOOTYS FUN WITH NUMBERS	6.96
SPACE ACE II	15.75 24.95
SPACE CRUSADE	7.95
SPACE CRUSADE - DATA DISK	15.75
SPEEDBALL 2	7.95
SPELLBOUND DIZZY SPORTING GOLD	6.96 17.95
SPORTS BEST	18.75
STARGLIDER II	7.95
STEIGAR	6.96
STONE AGE STRATEGY MASTERS	18.95 24.75
STREET FIGHTER	7.95
STREET FIGHTER STREET FIGHTER 2 (1MB)	12.95
STRIDER	6.96
STRIDER 2 STRIKE FLEET	7.95
STRIKER	7.95
STUN RUNNER	6.96
STUNT CAR RACER	6.96
SUBURBAN COMMANDO	18.75
SUPER ALL STARS SUPER CAULDRON	18.95 18.95
SUPER LEAGUE MANAGER	18.95
SUPER MONACO G.P.	7.95
SUPERCARS II	7.95
SUSPICIOUS CARGO SWITCHBLADE I	18.95 6.96
SWITCHBLADE II	7.95
SWIV	7.95
TENNIS CUP 2	7.95
TERMINATOR II	6.96
TEST DRIVE II THE GREATEST (COMP) (1MB)	6.96
THE IMMORTAL	10.95
THE MUNSTERS	6.96
THE PATRICIAN	24.75
THOMAS FUN WITH WORDS	15.75

THOMAS THE TANK ENGINE	6.96
THOMAS THE TANK ENGINE 2	10.95
TOKI	7.95
TORNADO	25.99
TOTAL RECALL	4.50
TOYOTA CELICA	6.96
TRACKSUIT MANAGER	6.96
TRANSARCTICA	25.99
TREASURE ISLAND DIZZY	4.49
TREBLE CHAMPIONS 2	15.75
TRIPLE PACK 1 (SPORTS)	15.75
TRIPLE PACK 2 (ACTION)	15.75
TURRICAN	6.96
TURRICAN II	6.96
TUSKER	6.96
TWILIGHT 2000	24.95
UTOPIA	7.95
VIDEO KID	7,95
	21.95
VIRTUAL REALITY 2 (COMP)	18.95
VOYAGER	6.96
WAR IN THE GULF (1MB)	21.95
WHICH? WHERE? WHAT?	15.75
WOLFCHILD	18.95
WORKS TEAM RALLY	6.96
WORLD CLASS LEADERBOARD	7.95
WWF EUROPEAN RAMPAGE	18.95
WWF WRESTLEMANIA	7.95
X-OUT	6.96
XENON II	7.95
Z-OUT	6.96
ZAK MCKRACKEN	10.95
ZOOL	18.95

#### Educational

Ladoutional	
CAVE MAZE	10.9
FRACTION GOBLINS	10.9
MATHS DRAGONS	10.9
PICTURE FRACTIONS	10.9
REASONING WITH TROLLS	10.9
TIDY THE HOUSE	10.9
TIME FLIES	10.9
ANSWER BACK JUNIOR QUIZ (6-11)	16.9
ANSWER BACK SENIOR QUIZ (12-AD)	16.9
FRENCH MISTRESS	16.9
GERMAN MASTER	16.9
ITALIAN TUTOR	16.9
SPANISH TUTOR	16.9
MICRO ENGLISH (8-GCSE)	19.9
MICRO FRENCH (BEGINNERS-GCSE)	19.9
MICRO MATHS (11-GCSE)	19.9
MICRO SCIENCE (8-GCSE)	19.9
PRIMARY MATHS COURSE (3-12)	19.9
BETTER MATHS (12-16)	18.9
BETTER SPELLING (8-ADULT)	18.9
JUNIOR TYPIST (5-10)	13.9
MAGIC MATHS (4-8)	18.9
MATHS MANIA (8-12)	18.9
THE THREE BEARS (5-10)	18.9
ADI ENGLISH (11-12)	18.9
ADI ENGLISH (12-13)	18.9
ADI ENGLISH (13-14)	18.9
ADI ENGLISH (14-15)	18.9
ADI FRENCH (11-12)	18.9
ADI FRENCH (12-13)	18.9
ADI FRENCH (13-14)	18.9
ADI FRENCH (14-15)	18.9
ADI MATHS (1112)	18.9
ADI MATHS (12-13)	18.9
ADI MATHS (14-15)	18,9
FUN SCHOOL 2 (6-8)	6.9
FUN SCHOOL 2 (OVER 8)	6.9
FUN SCHOOL 2 (UNDER 6)	6.9
FUN SCHOOL 4 (7-11)	18.7
FUN SCHOOL 4 (UNDER 5'S)	18.7

#### **DataGEM**

bas supplied computer bardware and software to tens of thousands of satisfied customers since 1987

Amiga Atari PC Sega

Trust us to have all you need

#### 3.5" Disks



City	DODD	טווטע
10	5.30	7.80
20	10.35	15.35
25	12.65	18.25
30	14.75	21.80
35	16.90	25.20
40	18.95	28.60
45	21.10	32.10
50	22.95	34.40
80	36.35	52.30
100	39.95	61.90
120	49.40	72.40
150	60.95	90.25
200	78.75	115.75
250	97.30	143.30
300	116.30	170.75
400	154.50	221.70
500	184.65	269.65
600	223.50	320.60
000	364.30	524.40
All	our disks are	fully

guaranteed and include labels.

Can't see what you want here? Our sales staff and computerised systems can help you-try them!

Miscellane	ous
External Disk Drive Head Cleaner (3.5") Mouse Mouse House Mouse House Mouse Mat Parallel port extension cable Parallel printer cable (2m) Roboshift (auto Mouse/Joystick switch) Trackball	1 2
<b>Dust Covers</b>	
Atari Monitor STAR LC10 printer STAR LC24 printer	

#### Disk Boxes

#### Joysticks

125+	9
Competition Pro 5000-black	13
Freewheel-digital	27
Maverick 1 (QS128F) or 1M (SQ138F)	13
Megastar A/F (SV133)	22
Navigator A/F	13
Python 1 (QS130F)	9
Python 1M (QS137F)	9
Quickjoy 1 Turbo (SV121)	.7
Speedking A/F	11
Star Probe	13
Supercharger (SV123)	9
The Bug (black or green)	13
Topstar (SV127)	21

#### **Printer Ribbons**

STAR LC10/20/100 colour (LC9CL)	6.80
STAR LC200 black (ZX9)	6.2
STAR LC200 colour (ZX9CL)	12.3
STAR LC24 series black (Z24)	6.5
STAR LC24-200/XB-24 series colour (X24CL)	13.75

608 0624

Pax: 071 608 0688

Orders against cheques with valid guarantee card numbers will be despatched immediately, otherwise upon cheque clearance.

All prices include UK postage and VAT and are effective until 28th February 1994.

On overseas orders, postage is charged at cost. New titles will be sent as released and see subject to manufacturers price reviews. All orders taken subject to our standard terms and conditions. E.80.E. Department STR, 23 Pitfield St, London N1 6HB

# ROBINSON'S ROBINSON'S REQUIEM

A sneak preview
of the latest
adventure from
Silmarils and
some more good
news for ST and
Falcon owners
alike. Richard
Barton reports...



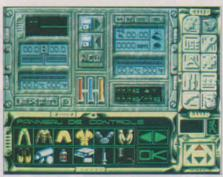
Realistic landscapes, but an unfamiliar land. The user interface is similar to other games, but there's more to consider than with most.

Survival is the name of the game in the latest adventure to come from those clever French people at Silmarils. As has been said many times before, the French have a knack for producing clever, well presented and well thought out adventures, and Robinson's Requiem looks like continuing the trend.

As Robinson, a government agent, you have been sent on a reconnaissance mission to an unexplored planet. There is a catch, though. Your own government have decided that they no longer want you around, and the real point is that they've sent you to your death! However, you are made of sterner stuff than that and you're not going to just lay down and die...

The planet you are heading for is a prison world and as your ship is out of control, you have to bail out into a thick, hostile jungle. All you have with you is a survival kit, which contains medicines, tools and a microcomputer strapped to your chest that keeps you informed of your physical condition.

Some of the many different creatures you meet on the planet will



It is important to keep a check on your health using your microcomputer.

help you in your quest to survive and escape, but others definitely will not. Some animals are half dinosaur and half hybrid monsters. Their flesh provides food and their skins can be made into clothing. All of the other prisoners are human and are left to roam and fend for themselves on the planet. It is here that you may find allies to help you, but be careful as some are looking after numero uno.

Apart from the Cyborgs, who are responsible for protecting and maintaining the prison, there are four tribes of aliens on the planet. Each holds one of the elements required to enter the Cyborg store. You have to

retrieve these elements to stand any chance of escape. Remember, this world is tough and if Robinson has to amputate one of his own limbs to survive, he'll have to do it. After all, he has all the equipment in his medical kit should it be necessary!

Robinson's Requiem is lavish and, if the pre-publicity is anything to go by, a very well thought out game. It is always a little difficult to judge a book by its cover, but Silmarils do usually come up with the goods and, like a favourite author, it's rare that a new work disappoints. Only time will tell, though, so look forward to a full review when the program is released.

#### **HOPE FOR THE FUTURE?**

If you're in any doubt about the future of the ST or the Falcon, here's some encouraging news of new releases for both machines...

There's a lot happening in the ST world as far as new programs are concerned. All we keep hearing is that software houses are dropping the ST as a platform for new ones. True, there aren't as many new games around, but those that are appearing are quality titles, many of which are worth adding to your collection.

As well as Robinson's Requiem, Silmarils (marketed in the UK by Daze) are soon to release Ishar III, the next instalment in the successful series that started with Crystals of Arborea.

Goal!, the much talked about and overdue soccer simulation, written by Dino Dini, is due for release very soon by Virgin Games and Hulk Hogan is to appear in a film tie-in, Suburban

Commando, from Alternative Software.

Also on the horizon is Genesia from Mindscape, a strategy game based on the "god" games and due for release very soon.

Some of the above, especially the Silmarils games, will be available for the Falcon and there is still talk of a Falcon version of *Pinball Dreams*, a very successful simulation already available on the PC and Amiga.

The best way to secure a future for ST and Falcon games is to buy them, as software houses are money motivated. If they can see a return on the investment needed to develop a game for the platform, they'll produce it – budgets for top CD-ROM titles on the PC are approaching \$1,000,000!



The Cyborgs are there to maintain the prison. You have to defeat them.

## GAME PLAY

Since the days of the BBC Micro, the sequel to Elite has been awaited and is being hailed as the best game ever. Is it worthy of the title? Tony Kaye takes it for a test flight...

any people took the long route to becoming an ST owner. Anyone over the age of 25 will remember the old days of 8-bit gaming with machines like the Sinclair Spectrum, Commodore 64, Atari 400/800 series and the BBC Micro. Some may have dim and distant memories of the Oric, MSX, ZX81, Acorn Atom or even the Dragon! Almost everyone with a computer in those days either played



Docking is a major part of the game. One wrong move and it all ends abruptly...



## FRONTIER

or heard others rave about *Elite* on the BBC and wished they had one just to play this game. Other aspects of the BBC Micro can be argued, but the fact that *Elite* was just about the best game at the time is hard to dispute.

The original game brought wireframe 3D polygon graphics – unheard of in the mid 1980's – and a realistic environment to the gaming world. Many games tried to compete, but, until now, none have really succeeded.

The 3D spaceships added to a very playable game making it very difficult to switch off – you just had to keep playing.

#### IN WITH THE NEW

Frontier - Elite II is massive, despite coming on just two disks. There are over 100,000,000 stars in the game and each one is named. These are not just random either. Due to the author's love of astronomy, they are as accurate as possible using astronomical data books and accepted theories of quesswork. The sheer size of the universe means that the game has no set paths, no plot to follow and no right or wrong ways to play. The structure is totally open-ended, making it different each time you start a new adventure. Because of this, you'll never see a

complete solution offered in any magazine!

This game took five years to write. David Braben locked himself away to create the game that he wanted the first one to be - and he has succeeded. It runs faster than the Amiga 500 version by about 10 or 15 per cent and, because it was released later, some of the bugs have been fixed. The two versions are visually identical, due to the use of similar code as both machines are both based around the 68000 processor. Clever programming allows even a standard ST to display the game in 4,096 colours, so the graphics are very impressive indeed.

#### PLOT?

As already explained, Frontier – Elite II has no plot to follow. It does, however, have a basic explanation of why you are there in the first place.

In an attempt to make a man of you, your grandfather bequeathed you a small amount of money and a space ship. Nothing special, but enough to get you started as a free-lance trader, bounty hunter, taxi cab, pirate, mercenary or anything else that takes your fancy. What you do is entirely up to you, but the idea is to be successful. Each of the different trades has its own risks and varying reward potential – the greater the





You can select your destination by moving around the map, but make sure you have enough fuel first.

Sirocco Station is where the action begins.



Trading is necessary to survive – and an ideal cover for other operations. Buy up animal skins as they fetch a good price

risk, the higher the payment. Of course, the more danger you put yourself in, the more chance there is of ending up in jail or drifting helplessly in space at the mercy of other, less friendly elements. There are over 1200 other planets that support life in this universe, so the people you meet are more varied than Oxford Street on the first day of the sales.

The year is 3200. An uneasy peace has existed between the Empire and the Federation for the last 400 years, but it is a universe of spying and

You can take

off after

obtaining

clearance,

too hasty

with the

missiles.

but don't be



The bulletin board has many offers including a request for passage to the Formalhaut System.

minor squabbles (some not so minor!). The cold war rages even as you start so you could, if you wished, form an allegiance with one or other of the major powers. This would involve travelling into enemy territory delivering mercenaries and weapons or even destroying strategic targets. This is rewarded well, but the risks are high and the chances or returning undiscovered are not great. Your first mission will be relatively simple — a spying run or delivering a parcel or message from one place to



The military are always on the look-out for people to deliver messages or documents, but the fees are non-negotiable.

another – but as your reputation grows (or diminishes if you make a complete hash of the job), so do the jobs on offer.

Travelling across hyper space is easy, provided you have enough money to buy the fuel for the trip. Once you arrive, you can log onto the local bulletin board to find out what is on offer. Choose the offer that is of most interest and speak directly with the advertiser to find out more. It is here that you will realise that you should try to gain




You can upgrade your ship when you can afford it.

#### VERDICT

It is difficult to sum up Frontier – Elite II, for it's a trading game, a shoot 'em-up and a puzzle game all rolled into one without having too much bias towards any of them. In short, it's the best game to become available for the ST for a long time – great graphics and an incredibly huge play area that make it totally compulsive. If you only buy one game in 1994 make it this one, as it is as close as you will get to the perfect game.

## ELITE





Your destination is finally in view after a leap through hyper space.

enough money to upgrade your ship to include passenger cabins, as some of the advertisements are for parties wanting to travel from one place to another.

This is an ideal cover for a spying mission and increases the profit margins, but beware – they don't all just want to go on holiday!

Upgrading your ship offers as much of a range of choice as the rest of the structure of the game. You can add just about anything from a new engine to a laser and missile array if your funds will allow.

Control is a little difficult at first especially if, like this reviewer, your copy came without a manual – just a Gazetteer, a book of stories, a T-shirt offer and a registration card – as the gameplay is relatively slow and involved. However, there's so much to Frontier – Elite II that you'll be playing it for a long time to come. So many times in the past, we've seen visually exciting games that have had a great deal of effort put into making them look good but the gameplay has been forgotten.

All of the options open to the player make this a program that is visually stunning, yet playable and compulsive. The beauty of the open-ended structure is that you can never complete the game – be prepared for many late nights in front of the keyboard.

✓ Immense playing area
 ✓ Graphically superb

#### PROS AND CONS

Difficult to control at first
 Updates can be a little slow

"Quite superb – as close to the perfect game as you'll find!"

NAME: FRONTIER – ELITE II
COMPANY: GAMETEK
CONTACT: 0753 553445
PRICE: £29.99
RELEASE DATE: OUT NOW
MIN MEMORY: 1MB

GRAPHICS 00000
SOUND 00000
VFM 00000
PLAYABILITY 00000

OVERALL 96%

#### **EXCLUSIVE** ST REVIEW OFFER THE GAME



#### ...with ST Review's exclusive offer for Graham Gooch's Second Innings!

Remember Graham Gooch World Class Cricket? We reviewed it back in September and rated it very highly. Now ST Review, in conjunction with Audiogenic, are offering you the brand new Graham Gooch's Second Innings for just £9.99!

You'll get all 18 county teams, including all players who represented an English county during 1993 together with the authentic batting and bowling averages at the end of the season. Also included is the England squad selected for the 1994 tour of the West Indies with up-to-date averages!

And just to make life more interesting, the teams from four major series are included together with their accurate averages:

- 1963 England vs West Indies, second test. Colin Cowdrey comes in to bat with a broken wrist!
- 1964 England vs Australia, fifth test. Freddie Trueman becomes the first bowler to take 300 test wickets!
- 1981 England vs Australia, third test. The famous Ian Botham test where the master wins the match almost single-handed!
- 1990 England vs India, first test. Graham Gooch scores 333, the sixth highest test score of all time and the biggest ever at Lords!

The data disk requires Graham Gooch World Class Cricket so here at ST Review, we're making you an offer you can't refuse. Buy Graham Gooch World Class Cricket from us and we'll throw in Graham Gooch's Second Innings for FREE! That's right - you save £9.99 and delivery is also FREE!

This offer is exclusive to ST Review until at least March 31, 1994 - you won't be able to get Graham Gooch's Second Innings from any other magazine or retailer. So this is your chance to take us up on a truly exclusive offer!







#### **GAMES OFFER**

#### SELECT ONE OF THE FOLLOWING:

GRAHAM GOOCH'S SECOND INNINGS.

GRAHAM GOOCH'S WORLD CLASS CRICKET WITH GRAHAM GOOCH'S SECOND INNINGS.....£29.99



DELIVERY - FREE

CREDIT CARD ORDER LINE - 0625 878888 (ASK FOR VICKY)

OR FAX YOUR ORDER - 0625 850652

#### **IMPORTANT!**

Paying by CHEQUE or POSTAL ORDER – please make payable to Europress Enterprise and write your cheque guarantee number on the back. All prices inclusive of p&p and VAT. Please allow 28 days for delivery from when we receive your order. For non-receipt of goods, call 0625 878888 (ask for Vicky), Monday to Friday between 9am and 5pm.

TO: ST REVIEW CRICKET OFFER. PLEASE RUSH ME THE GAME OR GAMES AS DETAILED ON THE LEFT

I ENCLOSE TOTAL PAYMENT OF £

PAYABLE BY: CHEOUE P.O. CREDIT CARD

NAME:

VISA/ACCESS/MASTERCARD NUMBER:





Send your order to: ST REVIEW CRICKET OFFER, EUROPRESS ENTERPRISE, EUROPA HOUSE, ADLINGTON PARK, MACCLESFIELD SK10 4NP

More power to your wallet! Dave "Quid's In" Jones checks out the latest on the budget scene...



#### SPACE CRUSADE GBH • £9.99 • 0742 753423



**IN BRIEF:** It's time to enrol in the Space Marines and fight the alien foe. *Space Crusade* is based on a board game licensed from the Games Workshop, famous for their range of role playing games.

This is a successful conversion of a game that is still selling well in the shops, and adds a new dimension to it. Up to three people can play, with the computer taking the part of the alien. Following the rules of the original closely, the objective is to lead a team of men through the range of missions. Each completed mission is rewarded with honour badges and four of these can be traded in for a higher rank until the highest possible rank of *Captain Supremus* is achieved. A range of weapons is available to you with the commander getting the best of these.

**ST REVIEW COMMENT:** If you like board games, but can't be bothered to get them out of the box and set them up, then this is for you. It offers all of the fun and challenge of the original without the hassle.

Games Workshop are renowned for quality and this is no exception. Although it's a board game and not a shoot 'em up, don't expect to be using your reflexes more than your brain and the luck of the dice.

#### 00000



The Space Marines need you. Race around the board and destroy the aliens in Space Crusade.

God for the day is the unusual offer from Powermonger.

#### POWERMONGER & WW1 DATA DISK HIT SQUAD • £14.99 • 061-832 6633

**IN BRIEF:** God games have been out of the limelight for a little while, so it's nice to see this Bullfrog effort making an appearance, and at a reasonable price too.

You decide how you use your subjects to create a happy community and defeat your enemies, eventually becoming the ruler of the land. Computer controlled opponents or your "friends" are competing to do the same, and only one of you can win.

The original game is set in a time when genocide was commonplace and anyone who opposed it could easily become one of the statistics. Rules are made by the Powermongers themselves and virtually anything goes. The World War One data disk included with the package is slightly different as it is based on the activities of the Great War itself. For those of you who failed history, it took place between 1914 and 1918!

**ST REVIEW COMMENT:** Value for money in a box. This is a good game, downgraded only by the small, fiddly controls – some of the icons are so small you can hardly see them! However, it is great fun and quite an involved game that should keep your attention span for a while to come.

#### HARD DRIVIN' II - DRIVE HARDER HIT SQUAD • £9.99 • 061-832 6633

**IN BRIEF:** Frequent visitors to the arcades will know *Hard Drivin'*. The fairest way to describe it is "Lousy graphics, poor sound, but great gameplay and good fun". *Hard Drivin'* II – *Drive Harder* is little different, although there are some improvements to the original.

New tracks and a track editor to design your own are included and the biggest addition is a two-player link mode that lets you connect with a friend using a Null Modem cable and play head to head. The other computer can be another ST, an Amiga or PC. The cars no longer appear through the hills as with the first game but, apart from a few minor changes, the game looks and feels like the original.

There are two different modes of link races. The standard race has the usual computer controller drone cars plus one that is controlled by your opponent; the championship race is head-to-head with no drones. Championship racing has no collision detection, so the first over the line wins.

**ST REVIEW COMMENT:** The added bonus of the new tracks and the editor make this worth buying, especially if you take advantage of the two player option with another computer.

An accurate copy of an arcade game that won through despite its poor, blocky graphics because it had something that is missing from a lot of today's

games – player appeal. It's a game that you will want to play. You'll find that well drawn, graphically outstanding games are put to one side for another quick attempt at the latest track...

The graphics don't recommend Hard Drivin' II, but the gameplay makes it worth the effort.





#### L, P, D





#### ★ PD disks: £1.50 each ★

- \* HD Falcon disks £1.75 \*

  \* BUDGET RANGE PD DISKS ONLY £1.00 \*

  \* Licenceware disks from £2.50 to £5.00 \*
- ★ Same day service, quality virus free disks ★
  ★ PLEASE ADD 50P P&P ON ORDERS UNDER £5.00 ★
- ★ Overseas customers (outside Europe) please add 50p per disk ★

#### **FALCON SOFTWARE**

- A FULL RANGE OF SOFTWARE FOR THE ATARI FALCON COMPUTER IS NOW AVAILABLE ON HD DISKS, INCLUDING:

  HD.32 NETHACK: Huge fantasy role playing game, 2Mb- (£1.75).

  HD.1 POY RAYTRACE: The best raytrace program around. Unzips to 3 x HD disks. (£1.75).

  HD.9 JEG COLOUR PICTURES: True colour pictures (£1.75 per disk).

  HD.21 JAPAN: Photo quality slide show of XGA pictures (£ disks:£2.50).

  HD.19 HUMANS: Demo of the commercial game (£ disks:£3.50).

  HD.2 UTILITIES: includes programs to run STE/STFM programs. (£1.75).

  HD.13 MORE MUSIC: includes Deskitacker, Pro-Tracker, Star Player, etc. (£1.75).

  MORE MUSIC: Includes Winrec, a direct to disk recording system (£1.75).

HD.13 MORE MUSIC INDUSTRIES IN THE STATE is currently undergoing (£1.75). Our full range of software for the ST/STE is currently undergoing compatibility testing for the Falcon. If you are considering any bitle from ST range contact us and we'll let you know if it's compatible. (Ask for our FREE Falcon catalogue)

All disks below, £1.50 unless otherwise stated

#### CAMES

		u	TIVE	LU
RCADE				

- Utopos: Two play rotate and thrust 'Grav' type combat game SUPER PSYCHO KART: High speed platform game to rescue piglets (1Mb
- RACKBALL: A puzzle game requiring fast thinking and quick reactions
- (1Mb). H-MEC 2: Sequel to the tremendously popular H-MEC. (1Mb STE or
- Falcon).
  IT'S A MUG'S GAME: Fun one or two player bosing game.
  REBOUND: A bat & ball game requiring determination, stamina and

- patience! H-MEC: The ultimate Pac-Man? (1Mb, STE only) CASTLE CAPERS: Superb platform arease action across 10 screens.
- game. PSYCHO PIG: Platform shoot 'em up with Rambo-esque pig. (2 disks, £3).
- S/W. OPERATION GARFIELD: Frantic \*Operation Worlf\* type shoot 'ern up.

- OFERNATION CARPITELES Praintic Operation with the players, GTE only) action. (STE). MEGALINE: 1Mb. 'Tron' light cycles game for 1-4 players. (STE only) CYBERNETICS: Good, challenging Defender type arrande game. SW. TETRIS & PILE UP: Two very good versions of the Tetric arcade game. HACMAN II: 1 megabyte version of Pacman, 100 new levels! GRAV 2: Follow up to highly praised 'Olds' type rotate and thrust arcade.
- LLAMATRON: 100 levels of fast arcade action with wicked sound FX.
- REVENGE OF THE MUTANT CAMELS: More fast arcade action Jeff G144
- COLUMNS: An impressive relative of the Tetres tumbling block game.

- BLOX: An excellent variation on the falling block. Tetrs, theme
- BLUDGEON: Solo fantasy adventure using the Bludgeon combat system
- DARKLYTE: "Space Crusade" type droids wargarne BIO-HAZARD: Demo of disk L69. A brilliant So-fi Dungeonmaster type game
- DUNGEON LORD: 3 levels of 'Dungeonmaster' type adventure from the

- FISTFUL OF PROGRAMS: Half a dozen assorted games from Dunces Cap

- ADVENTURES

  GREACTIC FHUTI BOWE: Trivia Quiz meets the fruit machine (1Mb)

  ADVENTURES

  G.321

  INVESTIGATION (2 disks/£3.00) Graphic adventure in the style of Sierra
- On-Line.

  ANARCHY ACADEMY: 3D graphic adventure to blow up the school!

  ANARCHY ACADEMY: 3D graphic adventure with the opportunity to meet the
  girt of your dreams and ... well, the rest is up to you.

  GRANDAD AND THE QUEST...: 3D graphic adventure by lan Scott.

  Shareware t Mb.

  GRANDAD AND THE SEARCH FOR THE SANDWICHES: Sequel to

  'Quest for the Vest' (1Mb 2 disks/\$3.00).

- 'Quest for the Vest' (1Mb 2 disks/£3.00).

  G.215 BLACK DAWN: The Earth is under threat (again) and it's up to you to save it.

- DRAGON SLAYER: Can you, a lowly beggar, gain riches by slaying the
- dragon. THE AWE CHASM: An adult adventure featuring Snatch and Crunch (over
- SUSAN: An adult adventure (over 18's only).
  QUEST FOR THE HOLY GRAIL: Pythonesque madcap humour.
  UNNKULIAN UNDERWORLD: Highly rated large scale text fantasy

- CHESS-MATE: A Chess/Draughts playing program and analysis
- programs, S/W, PREMIER LEAGUE SOCCER: (1Mb) Two seasons sim of soccer

- management.

  CAESER: Strategy game set around the Mediterranean in 200BC.

  GNU CHESS: French chess playing program for all levels.

  PEGASUS: A massive space strategy game. Seek out and colonise planets. (1Mb 2 disks/£3.00).

  STARTREK: THE GAME: Defeat the Klingon threat to the galaxy. (1Mb) TERRAMOON: Shareware demo version of a detailed 'STARTREK' type
- game.
  THE COURSE ANGLER: Angling simulation game. (1Mb).
  CHAOS: Madcap game of battling wizards by Martin Brownlow (1Mb or
- IMPERIAL CONQUEST: Complex ancient Mediterranean game of
- SOCCER MANAGEMENT: A complex simulation of soccer management

- (SW). SOFTWARE PROJECTS: Manage a software house in this business sim. THE MAZE: 30 adventure game loosely based on 'The Crystal Maze'. PENGUINS: Move your penguins around the screen 'Lemming' liashion. VEGAS: Roulette, poker, blackjack and slots ... without the Nevada sand! COMPANY, Business simulation that puts you at the head of a corporation SPECTRAL SOPCERY: An excellent spelicasting game of batting wizards THE MANAGER: Manage a top football team through a tough season.
- G.152 TAIPAN: A trading game set around the Orient. (1Mb).

#### LICENCEWARE/GAMES

- STORM: Aliens meets Gauntlet for superb blasting action. A must have for all arcade fans. (23.00).

  STORM: 1Mb STRM version of the above game.

  HEARTBREAK! Highly addictive shape placing game. (23.00).

  LOGIC PROBLEMS III: Ben Weston's back with more challenging puzzles

- (£3.00). GRAND PRIX MANAGER: Grand Prix management simulation. Employ drivers, mechanics, etc., test cars, then race in a full grand prix season! (2

- L.58
- (£2.50).
  DEMON: Fantasy game with 3D view, monsters, magic, teleports, traps, secret walls, etc. (£3.00).
  POWER CUT: Arcade action from Powerlist in a subterranean complex.

- (£2.50).
  DELUXE NOSTRAM (1Mb): Arcade platform action through 70 rooms.
  (£3.00).
  HUNCHY 1066: Arcade action with the Hunchback, multi-levels, traps.
- puzzles, etc. (£3.00).
  MURDER ON THE ORION EXPRESS: Murder solver game set on an
- interstellar cruiser. (£3.00).
  DEAD OR ALIVE ...?: Large, complex and challenging text adventure. (£3.00). ARTHUR OF THE BRITONS: Ancient British strategy/role play game.
- (£3.00).
  PI SOUARED: Challenging puzzle game with increasing difficulty levels (£3.00).
  QUEST KNIGHT: Fantasy quest for the Rose of Questoria. (£2.50).
  QUENTED: Take control of a space colony arcade/strategy game.

- (£2.50). HOT DOG: Greyhound racing and betting game for 1 to 9 players.
- (£2.50).
  MARIO'S QUEST: Cute platform game to rescue the princess. (£2.50).

#### GRAND PRIX MANAGER A Formula One racing management simulation game!

Select from one of 15 recognised teams (Benetton, Ferrari, McLaren, etc) and manage them through as many seasons as you can.
Hire and fire specialists, mechanics, drivers, etc.
Race on all the top circuits.

#### only £4.00

Order disk no. L.22 (state 1Mb or .5Mb version)

#### **DEMOS**

- BRUTAL TECHNO: Techno rap with dancing lemmings from Adrenalin. TRAOUN INT KET BET.... Stunning demo by Adrenalin. (2 disse\$3.00 1Mb). DREAMS: Dentro by Animal Mine of Holland. REALITY IS A LUE Good first demo from Psychonomix. (1Mb). BURNING ILLUSION: Sequentially running demo by DNT. EXTREME RAGE: Sineourves, Shadowbos, etc. from Anatomica of
- ST (1800 STE).

  DREAMZONE: Mega-demo from the Wild Boys (2 disks, £3.00).

  COSMIC JAM: Good multi-vector demo from Imagina of Finland DIS.

  CROSSBONES: STE demo (also known as RED SECTOR DEMO)

  HARDCORE DANCEFLOOR: Sampled house music by The Wild Boys.
- SLAM HARDCORE DANCEFLOOR II More house music from the

- Wild Boys:
  DIGITAL EXTAZY: Mega-demo by TTK.
  MENTAL HANGOVER: Scoopex demo converted from Amiga. (STE).
  TOM & JERRY: Animated cat and mouse carboon sequence.
  LIGHTNING: Mego-demo from the Pendragons.
  ELECTRA: The biggest re-set demo ever.

#### MUSIC

- OMEGA II: Collection of lifes for DR. T's music software. YAMAHA PSS: Patch editor and facility to print tablature music. EKSEC 1: A rack, 240ppch sequencer with many features. OFTRONIX MUZAK Rip and play music from other programs. NOISETRACKER: Soundtracker, mod player with eight starter tunes. REAL TIME MIDI ANALYSEET indicates MIDI event occurrence. BAD STARS SAMPLES #1: Over 80. SPL samples for use with Noisetropker.

- IBAD STANS SMETTERS BY THE WAY OF THE SMETTERS OF THE MANY OF T

- MOD FILES
  S.41 ADDIO WIZARDRY #1: Apology, Imagination Flight, Outrun, Megamix,
- Titan. MOD FILES: Axkold, Follow, Dreaming, JJacKson, Radio & The Edge. HAYNES MODS #1; Legend, So Hard, Madmix, Pandora, Surburban C &
- C (1Mb). PRITCHETT MODS: Airwolf, Barock. Gaslight, Jacknife, Legacy, Pyrax,
  - SL MOD COMP #7: Benny Hill, Bruce, Humanoid, IMF, Technotronic Insp. etc.

#### Many, many more available, see our catalogue for details

- UTILITIES FILING CABINET: An impressive database program (1Mb recommended
- £3.50). BEFORE DAWN: Animated screen saver that will use your own U.66

- DEFORE DAWN. Animated screen saver may will use your own animations.

  HARD DIEK UTILS: A collection of useful programs for hard disk owners. MENU-HACKER: Replace a picture in almost any menudemorgame/intro. MINT: A multi-lasking system for the \$TISTE.

  ST TOOLS: An exhaustive collection of Atari ST utilities.

  FASTOOPY 3: Excellent disk copier for cover disks.

  FEADEDSK (HMID): Replacement diskstop for the \$TISTE. (1Mb).

  GEMINI: Good alternative desktop from Germany (1Mb)

  PREMIER PACKERS: 13 of the best program packers, plus a de-packer. DIS.

  PICTURE HUNTER: Rips picture screens from other programs.

  THE DUPLICATOR: High speed copier program.

  PROBE ST: Handy utility. Grams music/graphics, disk/memony editor, etc.

  PICTURE CONVERTERS: Convert many formats to other formats.

  VAULT & TURTLE: Fast hard disks back-up utilities.

  ALICE: A GEM based text editor.

#### **ART & GRAPHICS**

- AUTO-STEREOGRAM (1Mb): Create 3D pictures from random colour

- Dragonlance. DIS.
  Dragonlance DIS.
  Dragonlance and a quality animation program (once cost \$60.00 to buy!)
  ANI \$17: Commercial quality animation program (once cost \$60.00 to buy!)
  FANTASY SLIDESHOW: Spectrum \$12 pictures on fantasy theme (over

#### **PROGRAMMING**

- GFA BASIC V.2: Full version of popular language with extensive tutorial, (N.B.: this disk is not P.D. L.A.P.D. have permission to distribute it). SPRITE WDRKS. New commands for games writers using GFA V3+ (2 P.44
- L.68
- disksE7.00).

  RAMWORLD 2: Three dimensional object creator and viewer program.
  HEATHYSENVE SOZOBON: A friendlier sort of Sozobon.
  SOZOBON C: A compiler of compiler with documentation.
  MENU-MAKER: A French program that allows you to make your own.
  menus with music, sprite and scrolling message. Excellent.

  JC MEGA MENU: Menu maker with smart fonts, music, program selector, P.35
- P.33 ZX SPECTRUM EMULATOR: Emulate the old Speccy on your ST/STE.
  - (1700)
    SEGOO PROGRAMMING COURSE: 10 'How to do it' document files.
    GFA EXPERT: Massive text file and help routines for GFA-Basic 3.0. DIS.
    STOS TUTORIAL: Helps make clear some of the STOS commands.
    Needs STOS.



#### L.A.P.D., PO Box 2, Heanor, Derbys, DE75 7YP Tel/Fax: 0773 605010/761944

#### Voice and Fax on both numbers

S.65	XBIOS MUSIC KIT: Include superb music in your own programs.
P.16	C ADVENTURE TOOL KIT: Write professional quality adventures in C
P.41	STOS ADVENTURE CREATOR: Create your own text adventures with
	ease.
L.46	STOS GRAPHIC ADVENTURE CREATOR: Create your own point &
	click adventures with ease. (£3.00).

6	UNT SOURCE #1: Code from the Wild Boys, UNT. Pixel Twins. etc.
3	GRAV 2 SOURCE: All the code for the top rated ST game. (£5.00)
4	CHAOS SOURCE CODE: All the code for the top rated ST game.
	(£5.00).

#### UNCHY: Full source for the 'Hunchback' game on disk L45 (£3.00

#### MISCELLANEOUS

M.155	ROUTE FINDER: Route finding program for England, Wales a	nd-
	Scotland.	
M.161	THE GARDENER: Special gardeners database program for pl	antings

1111-112	All S TEACH HOUSE I HIGH WHEN THOSE WHEN IN CAPITAL IN
1.17	ADDRESS BOOK: Neat and easy to use database for names and
301.17	
	addresses. (£2.50).
1 40	CIRCUIT From the constitution of the constitut
L.18	CIRCUIT: Easy to use electrical circuit diagram producing program.

L.18	CIRCUIT: Easy to use electrical circuit diagram producing program.
	(£2.50).
M.143	PONDS & WATERGARDENS: An 'how-to-do-it' instruction disk.
M.150	TIP TOP HORSE: A working demo of a horse race prediction program

10.143	PUNDS & WATERGARDENS: An how-to-do-it instruction disk.
M.150	TIP TOP HORSE: A working demo of a horse race prediction program.
M.82	ROLE PLAY CREATOR: Create characters for 'Traveller' and 'AD&D'.
M.136	DUNGEON DESIGNER: Design dungeon floor plans for AD&D and
	similar games.
M.142	ZONK, Psychodelic nattern creator from Dave Henniker (1Mb)

M.142	ZUNK. Psychodelic pattern creator from Dave Henniker, (1Mb);
M.93	STITCH MATRIX. Pattern making program for knitting machines.
M.135	CROSSWORD CREATOR: Design your own word puzzles.
M.111	NORTHERN & EQUATORIAL STAR ATLAS: Superb serious astronomy
	program S/W.
M 77	THE BIRLE: King James authorised version 4 D/S diske/S6 00

THE BIBLE: King James authorised version. 4 D/S disks/£6.00
FORM-FINDER: Proven horse race analysis and prediction program.
NEWSDISK: Construct your own newsletters and magazine disks.
ULTIMATE CHEAT GUIDE: 320+ game cheats, plus hidden screens on
20 demost

M.100	GERMAN TRANSLATORS: Three programs to translate German text t
	English.
M.98	FILOFACT: Electronic filofax - diary, calendar, alarms, addresses, etc.
M.26	GENEALOGY: 2 programs for the family historians to trace their

M.108	forebears.  CALENDAR: A calendar program that allows you to attach events to
1.47	days.

L.170	ADDRESS BOOK: Neat database for storing, sorting, etc. (£2.50).
M.5	YOUR SECOND ATARI ST MANUAL: Text files about your ST.
M.17	WORD PUZZLE: Stuck with word games? Then this disk may help.
M.30	EXTRA WORD LIST: 70,000 extra words to use with disk M17.
M.40	STICKER III: An excellent label making program.
M 62	LEAGUE TARLE: Maintaine lagging tables for encour and similar and

M.62	LEAGUE TABLE: Maintains league tables for soccer and similar sports
M.68	MAKE MONEY FROM YOUR MICRO: Money making ideas for your
	computer.
1170	ASSISTANT CHEE #1: 42 mouth untoring moines

M.73	ASSISTANT CHEF #2: Another 125 tasty recipes (1Mb).	
M.117	TRIP-A-TRON: A light synthesiser by Jeff Minter.	
M.14	PICTURES FROM SPACE: Photographs of the earth as seen from	
	salelites	

#### ASTRO 22: Calculate position of planets, cusps and zodiac

#### **BUSINESS**

ACCOUNT-ABILITY: Fully leatured accounts program. To accounts,
2,000 transactions!
INVOICE MASTER: Excellent invoicing system for small businesses.
OPUS 2000: A superb spreadsheet program (1Mb).
INVENTORY PRO: A stock control system.

COMPACT OFFICE MANAGER: Demo of accounting program for the DOUBLE SENTRY: Impressive accounts package for the small company

FAST BASE: A powerful and flexible data-base.

BANK ACCOUNT MANAGER: Maintain up to 5 accounts for instant. access:
BUSINESS LETTERS: 84 pre-written letters to ease the clerical burden.
DBASE ONE: Excellent GEM driven database. Simple to set up and use.
FIRST WORD: Word processor that set the standard for others to follow. U.6 W.3

#### **FDLICATIONAL**

M.20	GCSE STUDY AIDS: Help with Algebra, Trigonometry and Geometry.
M.1.	PLANETARIUM: Excellent, easy to use, astonomy program.
M.153	WORLD WAR II: Home front study pack for Sec. school work. (3
100	disks/£4.50).
M.7.	HISTORY FILE: Investigate a historical murder in Scotland, /3

disks/£4.50). GEOGRAPHY TUTOR – EUROPE: Facts and figures on European. M.41

disks/E4.50).
FRANGLAIS 1 & 2: French language tutor programs.
FRANGLAIS 3 & 4: French language tutor programs.
ROMAN MYSTERY: Teaching programs on Roman times. (3

RIP IT UP: Working demo of Highway Code tutor.

C.I.A. WORLD FACTBOOK: Facts and figures on countries. (4)

WORKOUT: A general purpose learning and revision aid.
U.S.A. HISTORY: 20th century American history. (2 disks/£3.00).

#### KIDS EDUCATIONAL

M.166	CLOCKTIME: Interactive time teaching program for 4 to 7 year olds.
L20	SUPER SPELL: Teaching games for the 4 to 9 year old. (£2.50).
L.37	SUPER FUN: More teaching games for the 4 to 9 year old. (£2.50).
G.266	WITCHES, MICE & FAIRY TALES: Games for younger users.

G.83	NOAH'S APK: Collect the animals, two by two – addictive for adults tool
M.95	ASOUT THE HOUSE. Excellent collection of programs for young
2000	DIORI.

KIDZ DISK #1: Colouring Book, Spell Pic, Word Pic and Flash Card.
KIDZ DISK #2: Dot to Dot, Keyboard Capers & Matching games.
BODY SHOP: Graphic quiz-type human anatomy jutor.

ROFESSOR CLEVER: Maths tutor program for children aged 5 to 11.

ME104 SOLAR SYSTEM GEOGRAPHY: Effects of the sun & moon, on tides, MAGIC SPELLER: Computer speaks the word and challenges child to M.105

spen if.
KIDZ COMPILATION: Kid Graph, Grid, Music, Notes, Plano, Publisher,
sketch and story... all on one disk!
SHIPWRECK: Save the stricken mariner by answering maths questions
COUNTING: Count the objects on the screen correctly to move the M.16

cybist.
WOLF & 7 KIDS: A point and click first adventure for youngsters.
EARLY LEARNING MATHS 2: by Philip Rankin for 9-12 years (£2.95).
SUPER FUN: Excellent teaching educational program for youngsters.

SUPER SPELL: Teaching program for 4 to 9 year olds by Lexisoft.

#### SHOESTRING EDUCATIONAL SOFTWARE

L.01	ROBOT MATHS: Maths tutor for children aged 6+ (£2.95).
L.02	MOON LETTERS: Spelling game for ages 5+ (£2.95).
L.03	PICTURE MIX: Jigsaw puzzle type game for ages 6+ (£2.95).
L.04	ROBOT WORDS: Hangman in a modern format (£2.95).
L.06	ALPHARET MIX: Jinsaw nuzzle game with large nieces for youngsters

(£2.95).

WORD RACE: Hangman type word guessing game with athletes. (£2.95).

ALL BLOCKED UP: Mathematical puzzles for the young. (£2.95).

DROP DOWN WORDS: Spelling/memory game for youngsters (£2.95).

MATHS FUN: Maths for children 4 for Years (£2.95).

MINI-JUMBLE: Word puzzle game – get higher points for longer words.

(\$22.95). COMPILATION #1: ROBOT MATHS & MOON LETTERS from above on

#### COMMUNICATIONS

C.7	VANTERM V.4: Excellent multi-function comms program.
C.13	FREEZE DRIED TERMINAL: Excellent comms prog. Includes ZMODEM
	facility.

#### BUDGIE U.K.

Full range	of BUDGIE U.K. software available including the following:
BU.122	WORLD CUP: Home countries football management game (£2.75).
BU.121	SUPER SCRAMBLE: Fast action arcade shoot 'em up. (£2.75).
BU.120	DUNGEON: A graphical dungeon exploration game. (£2.75).
DI1 110	ECOTRALI TACTICIANI I CIO OF usering of pages management sin

FOOTBALL TACTICIAN: 1st Div. football game for up to 24 users!

GO-MOKU: Ancient Japanese board game against computer or friend.

INTERNATIONAL CRICKET II: Animated 3D game. IMb. (£2.75). VIDEO MASTER: Excellent video titing program. (£2.75). SPACE INVADERS: Classic arcade action by Robert Leong. (£2.75). SPACE INVADERS: Classic arcade action by Robert Leong. (£2.75). HORSE FACING SMt. Quality sim from the sale ring to the track. (£2.75). HORSE FACING SMt. Quality sim from the sale ring to the track. (£2.75). ELECTRONICE BANK STATEMENT: Computeries your accounts! (£2.75). PACMAN ST. The definitive version by Robert Leong. (£2.75). PACMAN ST. The definitive version by Robert Leong. (£2.75). BANDIT: An electronic slot machine with holds, rudges etc. (£2.75). PROM LITTLE ACORNS: A delightful adventure set in Gobin country. (£2.75).

DARK WARS: Role play adventure with a 3D view. (£2.75). QUATRIS: A Tetris variant with rotating cubes. (£2.75).

#### POWERFIST LICENCEWARE

ARMOURED OPERATION (1Mb): Overhed view strategic tank battle

ARMOUHED OPERATION (1Mb): Overhed view strategic tank battle game. (83.00). SNOTT 93: Seve the world platform arcade game. (83.00). SNOTT 93: Seve the world platform arcade game. (83.00). EYES LOST HIS MARBLES! Large humonous text draventure (83.00). SEVEN GALAXIES: Large shoot em up with puzzles. (83.00). HUNCHY 1066: Re-working of the "Hunchback" arcade game. (83.00). DE LUXE NOSTRAM. Arcade adventure in a Dark Tower. (83.00). POWERCUT: Locate and destroy arcade game. (83.00). POWERCUT: Locate and destroy arcade game. (83.00). LOCATION LINVERSE 30: 30 invitual reality adventure. (83.00). CASTLE CAPERS: Platform game around a haunted castle. (83.00). LORD RAMSEY IN THE 2STH CENTURY; Arcade action on an alien planet. (83.00).

#### BUDGET PRICE DISKS - ONLY £1.00 each!

SUPER GALAXOID: Galaxians return STAR TREK: Save the Federation

CENTIPEDE: Good arcade conversion

BLASTER: Fast 'Defender actio
MR. DICE: Falling dice puzzle.

TRI-HELI: Helicopter arcade game.
COLOSSAL CAVE: The original adventure

ROBOTZ: Superb arcade game.

LAZERBALL: Laser reflection puzzle game.

NOVA: Vertical shoot 'em up

The demo version received rave reviews

Now the FULL and ENHANCED version is available from LAPD

STARDATE: 2078

Contact with the Imperial Space Transporter 'Equadus' is lost. Your mission is board her and return her unspecified xenomorph cargo. The game features first person perspective in the style of the classic Dungeonmaster and Captive games as you move about the ship. Switch between characters, pick up objects, open doors, load weapons, waste aliens with a vast array of different weapons (including a chainsawl). DON'T MISS THIS GAME!! (Requires 1Mb)

ONLY £3.00

#### STAY INDDORS! THE STORM HAS ARRIVED!

Gauntlet' meets 'Aliens' for a serious blasting experience!
Overhead view, 8 way scrolling, 30 sprites on screen (with no speed loss), fully sampled sound, multiple choice of weapons, pause mode, high score table, etc.

An absolute must for all arcade fans.
STAY INDOORS AND PLAY STORM! ONLY £3.00
Order disk 164 for STE, disk L72 for STFM (both 1Mb)

#### PROTECT YOUR DISK COLLECTION

If a virus gets free in your disk collection it can do irreparable damage in a very short time. Don't let it happen to you. We have two programs to

a very stort time. <u>Duth</u> let it inspect to you we have two programs to help you protect yourself.

ULTIMATE VIRUS KILLER (Version 6 released January 1994) by Richard Karsmakers £12.95: Identifies numerous viril types and over 650 other bootsectors. Repairs damaged or destroyed BIOS parameters blocks.

#### TEACH YOURSELF MACHINE CODE

Learn to program like the professionals with ZZ Softs book and companion disk 'INTRODUCING ATARI ST MACHINE CODE'. Be led, step by step into the secrets of programming the ST in it's native 68000 assembly language. All you need to get started right away. ONLY £19.95.

#### STE UPGRADES

2 x 256K simms boards for easy upgrading of a 520 STE to 1Mb ONLY £9.95

L.A.P.D. are always on the look-out for new material to be included in their comprehensive catalogue of P.D., shareware and licenceware titles for the ST and the Falcon. If you have produced anything that you consider worthy of release either as P.D., shareware or licenceware then get in touch to discuss it with us. We can guarantee you a worldwide exposure for your program if it makes the grade.

#### LICENCEWARE

L.A.P.D. proudly support the concept of Licenceware and pay top rate royalties to their authors. Disks with an "L' prefix in our advert are Licenceware disks and as such a proportion of the price you pay is passed on directly to the author. In the last quarter we paid £654.45 to our authors. If you have produced any good software for the ST, STE or Falcon and would like to know more about Licenceware then please contact us.

#### HOW TO ORDER

Please list the disk number and title as a double check. You can either post your order to the address above, telephone us at either of the above numbers or with a credit card or fax your order and credit card details to either number. Always include with your order details of your computer, memory size etc.

Please make cheques and postal orders payable to L.A.P.D. Sending cash through the post is not recommended.

#### FREE CATALOGUE

FREE CATALOGUE

For a FREE copy of our latest, user friendly, catalogue disk just send a blank disk and s.s.a.e. to the address above and we'll send you one by return complete with a selection of quality PD. Alternatively send us £1.00 and we'll send you the same catalogue and free programs on one of our disks. (Please quote STR).

#### PRINTED CATALOGUE

Printed catalogue now available, listing hundreds of PD/Shareware/Licenceware titles. Only £1.00 including P&P or 50p if ordered with disks. Please state if you have a Falcon.

## PD SCENE

The public domain games world is as buoyant as ever – just leave it to Nial Grimes to find the best...

#### **ALIENS**

LAPD • DISK NO: G.262 • £1.50 • MEMORY: 0.5MB • SHAREWARE

**IN BRIEF:** If you had to choose one film that was built to be a computer game, it would have to be *Aliens* and this game is designed to bring everybody's favourite mercenaries to your very screen. The show starts with a suitably atmospheric intro, featuring grabs from the film and plenty of sampled dialogue. The screen then clears to reveal... a board game. Yes, one of the most tense, action-packed films of the 1980s has been immortalised on the ST as a souped-up chess clone!

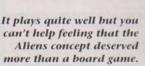
The object of the game is to move your team from the left of the screen to the exit on the right. Each man (or woman) has two moves per turn that can be used to waste an alien or progress towards the goal. There's a limitless supply of slimy stomach crunchers, so it makes sense to use your head as well as your trigger finger. The graphics are a little bit rough at the edges, but some neat sampled sound effects bring things up to scratch.

**ST REVIEW COMMENT:** "I must say that the prospect of playing a sci-fi board game did not thrill me, but *Aliens* is quite exciting once you get involved. The sampled sound lends atmosphere to the proceedings and the difficulty level is spot on."

000



Digitised stills and dialogue from the film lay down a good atmosphere for the game.





Cartoon style graphics are the order of the day, but Mug's Game packs less than a knockout punch in terms of gameplay.



#### IT'S A MUG'S GAME

LAPD • DISK NO: G.314 • PRICE: £1.50 • MEMORY: 0.5MB • SHAREWARE

**IN BRIEF:** The popularity of games like *Street Fighter* has proved that people like nothing more than a good beat-'em-up. *Mug's Game* takes a more traditional approach than Capcom's classic by pitting you against half a dozen suspicious looking characters in the boxing ring.

There are no moves as such and having chosen your character it's just a case of hammering the fire button as hard and as fast as possible until one or the other gives up. Move too close to your opponent and the referee (spoilsport that he is) jumps in to break up the squabble. Visually, the game isn't bad at all – the ring is viewed from an overhead perspective and the animation on the knockout scenes is quite amusing, being more cartoony than anything else.

**ST REVIEW COMMENT:** "Mug's game is not all bad, but it could definitely do with some fine tuning – a tournament would be nice as would a bit of

variation on the joystick annihilating gameplay."



The first few levels are easy, but the pace soon hots up and it's almost impossible to beat the computer players.

#### **SNOTT '93**

LAPD • DISK NO: L.43 • £3.00 • MEMORY: 0.5MB • LICENCEWARE

**IN BRIEF:** Those of you with good memories may remember the attractively named *Snott* appearing as a commercial title some years back. This Powerfist release is a new version of that very same game, remixed and improved to take the licenceware world by storm, or so this 'ere press release says...

In play it's a fairly straightforward platform game. Your green and revolting character can be slithered in all directions



Slimy graphics and sedate pace aside, Snott is a very competent platform game. and can take to flight by pushing the joystick upwards. The idea is to find a set number of orbs before escaping to the safety of the next

The gameplay itself is quite simple, but a tight time limit makes it very tricky to master. As is the case with most STOS productions, the control system is far from perfect, but the graphics are pretty good and it certainly had me hooked for a few plays.



Snott is not a thrill-per-minute game, but it provides a good balance of action and strategy.

**ST REVIEW COMMENT:** "There's precious little originality in *Snott*, but it's enjoyable to play all the same. Definitely worth a look to while away a few long winter evenings."

#### THE SPITTING FISH


FLOPPYSHOP • DISK NO: BUD.3831 • £2.95 • MEMORY: 0.5MB • LICENCEWARE

**IN BRIEF:** In the heart of India there lives a small fish called Toxates Jaculator which catches insects by spitting on them. This beautifully presented educational title from Budgie places you in the role of this scaly marksman, the idea being to feed a small school of youngsters. How could you resist a challenge like that? The game is split into a number of timed rounds and is

Oh no, surely not another Toxates Jaculator simulator. I promise I'll never complain about unoriginal software ever again!

Where the rivers Ganges and Mecong meets the sea, they form huge deltas with brackish water. Here lives the Toxates Jaculator, a small fish which catches insects by spitting on them!

PRESS & KEY!



very simple to play – just line up the cross-hair with one of the two butterflies flying around above the surface of the water and spit! If the shot is successful, the youngsters will surface to enjoy the feast and it's back to square one.

Each session is punctuated with a simple maths exam which must be completed before progressing to the next round. Bonuses are awarded for a hit rate of 90% or more and some crisp samples are used to polish up the presentation.

**ST REVIEW COMMENT:** "Spitting Fish is skilfully sewn together and a very good educational title. The gameplay itself is perhaps a bit limited, but it's definitely worth the £3 asking price."



The mix of arcade action and puzzles makes The Spitting Fish a very effective educational title.

#### **00PS!**

#### LAPD • DISK NO: G.319 • £1.50 • MEMORY: 0.5MB • SHAREWARE

**IN BRIEF:** If you have a soft spot for puzzle games *Oops!* will be right up your street. It runs along similar lines to the Krypton Factor's manual dexterity test and presents the player with a small selection of tiles from which a larger shape must be built. Just switch the pieces around until they fit into place.

There are dozens of different shapes to choose from and the mouse is used to control the movement of pieces. The only problem is that *Oops!* isn't capable of telling you whether the problem is actually solved correctly. Instead, when you think the shape is correctly formed the game will display the solution and it's up to you to make the final decision. To complicate matters, a strict time limit is thrown in and three skill levels ranging from easy (read tough) to hard (read virtually impossible!).


**ST REVIEW COMMENT:** "Prepare for hours of enjoyable frustration with Oops! – it's a brain-teaser in the true sense of the word. The game doesn't come across quite as well on screen as it does in perspex, but it's very entertaining all the same."

#### 0000



Hmm, takes you right back to school doesn't it? As easy as it may look, Oops! is probably the most challenging game in this month's selection.

Unfortunately
the game isn't
capable of telling
you when the
puzzle is correct
and instead
you must pass
judgement on
yourself. How
convenient!



Reflex's presentation is very special, although a 15 minute limitation on the shareware version is a bit stingy.



#### REFLEX



NEW AGE PDL • DISK NO: GAME.137 • £1.50 • MEMORY: 0.5MB • SHAREWARE

**IN BRIEF:** Reflex is a puzzler that takes the best aspects of Columns and Tetris and squashes them into a highly original game. The idea is to form rectangles of coloured blocks by interlocking shapes that appear on screen. The pieces are freely movable around the play area with the mouse and the number of colours increases as the game progresses. Extra points are granted for trapping blocks within differently coloured rectangles. Making sense? I hope so...

In general the graphics are very polished, but one small problem is the similarity in colour between the red and pink blocks. Part of this can probably be attributed to my senile Thomson monitor, but I can't imagine the situation being any better on a TV. The shareware game allows you fifteen minutes' playtime before curling up its toes and dying. If you want more, you'll have to think seriously about sending off the five quid registration; very good value for a game of this calibre.

**ST REVIEW COMMENT:** "If you're into *Tetris*-style games, *Reflex* is more than good – it's divine! Playable, highly addictive and the presentation



is out of this world

- what more could
you ask for?"

The gameplay is every bit as addictive as Tetris, while offering a totally new challenge.

## IMPROVE YOUR KNOWL

Learn more about your ST, DTP or programming with our great new book offers

#### **1** THE ATARI ST EXPLORED

BY JOHN BRAGA AND MALCOLM McMAHON • £9.95

Ideal for the beginner to computing with the ST. It covers the operating system including GEM, GEMDOS and BIOS, and has a very useful guide to choosing a programming language. Essential reading for anyone who owns, or is considering using, an ST or STE.

#### THIS IS DTP! – A YOUNG PERSON'S GUIDE

BY TERRY FREEDMAN • £9.95

Designed to ease you into the real world of desktop publishing. It shows you how to take advantage of a range of packages from shareware to commercial and covers practical exercises as well as a full explanation of the general principles of DTP. An invaluable addition to the manual that comes with your software.

#### 3 ATARI ST BASIC – PROGRAMMING BY EXAMPLE

BY DR GRAHAM McMASTER • £14.95

Every ST owner has a copy of ST BASIC – it comes free with the computer! Here's a book that will help you get the most out of the program. No previous programming experience is required.

#### **4** C-MANSHIP COMPLETE

BY CLAYTON WALNUM • £14.95

All of Clayton Walnum's tutorials, previously written for Anolog Computing magazine in the USA, have been compiled into one volume, edited and updated. If you've ever wanted to program in C or improve your skills, then this is the book for you. Almost 400 pages of instruction, explanation and education.

#### THE ST ASSEMBLY LANGUAGE WORKSHOP. VOLUME 1

BY CLAYTON WALNUM • £14.95

Starting from the basics, Clayton takes the reader through the art of 68000 programming from the most commonly used instructions all the way to handling disk files, printers, graphics and more.

#### THE COMMERCIAL GAMES PROGRAMMER'S GUIDE

BY DAVID GIBBON • £9.95

So you want to be a successful games programmer? Then this book is a must - it's a complete guide to producing and marketing your mega game!

#### A PRACTICAL GUIDE TO TIMEWORKS ON THE ATARI ST

BY TERRY FREEDMAN • £16.95

A complete guide to getting the most out of *Timeworks* on the ST. The book has step-by-step guides explaining design techniques and specific project ideas to help you improve the appearance of your work and advance to more detailed projects.

#### **3** THE MIDI SURVIVAL GUIDE

BY VIC LENNARD • £6.95

Want to get started in music on the ST? Here's the perfect book for you, written by Vic Lennard, editor of ST Review. It's filled with over 40 informative diagrams of how to set up a MIDI system, and written in a friendly, down-to-earth manner.

#### OVERCOMING DTP OBSTACLES ON THE ATARI ST

BY PAUL COOPER • £12.95

Provides a wealth of useful information to anyone considering setting up in DTP with an Atari, using all the main DTP packages as examples.

#### MANUALS AND UPGRADES

Yes – you can still get the manuals and upgrades from our super cover disk offers...

£7 99

Fasy Money manual

Eddy money manda
Easy Money Plus upgrade£19.99
The Biz Plus upgrade£79.99
Prospero C Programming in C/
Using the Libraries
manuals£24.99
Prospero C AES/VDI
manuals£24.99
Prospero C All four manuals £39.99
Easy Draw 2 manual£12.99
Easy Tools 2 manual£9.99
Write Onl manual £14.99

Easy Base manual.....£14.99













	ARCHANICA CONTRACTOR C		
	THE ATARI ST EXPLORED		
	THIS IS DTP! – A YOUNG PERSON'S GUIDE	£9.95	
	ATARI ST BASIC - PROGRAMMING BY EXAMPLE	£14.95	
	C-MANSHIP COMPLETE	£14.95	
	THE ST ASSEMBLY LANGUAGE WORKSHOP	£14.95	
	THE COMMERCIAL GAMES PROGRAMMER'S GUIDE	£9.95	
	A PRACTICAL GUIDE TO TIMEWORKS ON THE ATARI ST	£16.95	
	THE MIDI SURVIVAL GUIDE	£6.95	
	OVERCOMING DTP OBSTACLES ON THE ATARI ST	£12.95	
	EASY MONEY MANUAL	£7.99	
	EASY MONEY PLUS UPGRADE	£19.99	
	THE BIZ PLUS UPGRADE	£79.99	
	PROSPERO C: PROGRAMMING IN C/USING THE LIBRARIES	£24.99	
	PROSPERO C: AES AND VDI	£24.99	
	PROSPERO C: ALL FOUR MANUALS	£39.99	
	EASY DRAW 2 MANUAL	£12.99	
	EASY TOOLS 2 MANUAL	£9.99	
	WRITE ON! MANUAL	£14.99	
	EASYBASE MANUAL	£14.99	
DELIVERY – FREE			

CREDIT CARD ORDER LINE - 0480 891171 OR FAX YOUR ORDER - 0480 890787

TO: ST REVIEW BOOK OFFERS, PLEASE RUSH ME THE ITEM(S) AS TICKED IN THE BOX OPPOSITE.

I ENCLOSE TOTAL PAYMENT OF £\_\_\_\_\_

PAYABLE BY: CHEQUE P.O. CREDIT CARD

NAME:

ADDRESS:

POSTCODE: TEL (DAY):

VISA/ACCESS/MASTERCARD/DELTA/SWITCH NUMBER:

SWITCH ISSUE NO.

SWITCH ISSUE NO.

Paying by CHEQUE or POSTAL ORDER – please make payable to GO DIRECT and write your cheque card guarantee number on the back. All prices are inclusive of postage & packing and VAT. Please allow 28 days for delivery from when we receive your order. For non-receipt of goods phone 0480 891171, Monday to Friday between 10am and 6pm.

Send your order to: ST REVIEW BOOK OFFERS, 7 VINEGAR HILL, ALCONBURY WESTON, HUNTINGDON PE17 5JA

## GE THE ST REVIEW WAY!

Iain Laskey reviews another three books that can help you get the most from your ST.

#### C TRAPS AND PITFALLS

All languages have their fair share of "gotchas" and C possibly more than most. This book is a guide to the more common ones and how to avoid them.

It is not for beginners however and by page 13 we are looking at code fragments like (\*(void(\*)())0)(). These expressions strike terror into the hearts of C programmers but the book shows how to break down such expressions to find their meaning. The importance of operator precedence is stressed as different examples are examined.

A whole gamut of syntactic and semantic errors are examined with lucid explanations of the working of C and how to overcome the problems. As would be expected, pointers get a thorough going over as

well as assorted bounding issues with notes on buffer overflow and defensive programming to prevent this.


The linker comes next with tips on using header files to best effect. Additionally, correct declarations and the use of externs is discussed.

Library functions are covered briefly with notes on possible file handling problems before moving onto the preprocessor. Here, particular attention is paid to macros and how to use them to best advantage.


Final chapters cover portability and general debugging strategies. Three appendices tie up the loose ends and a thorough index finishes things off.

Despite its low page count, this book manages to pack in a lot of useful information. Everything is clearly explained with good code examples and a few intelligently chosen exercises.

To anyone who is remotely serious about their C, this book is a must. Highly recommended.



Author: Andrew Koening
Publisher: Addison Wesley
Tel: 0734 794000
Price: £16.95
Rating: 00000



Rating: 000

## THE ST ASSEMBLY LANGUAGE WORKSHOP VOLUME 1

Following on from Clayton Walnum's *C-Manship Complete* comes volume 1 of his guide to assembly on the ST. This first volume covers the basics with later planned volumes covering GEM and then advanced GEM.

The book assumes no assembly knowledge whatsoever and starts with an overview of stacks, program counters and status flags. After a quick look at subroutines and addressing modes it starts to deal with ST specific areas with some calls to the OS and the first proper program listing. Different ways of handling numbers are examined along with several useful conversion subroutines. Rather strangely, the next section is the system clock but this is mainly used as a way of introducing bits and some ways of manipulating them. Several new system calls are examined as the book delves into files and how to manipulate them. Finally the screen is looked at albeit briefly with a routine for loading standard Degas files and displaying them.

Several Appendices cover how to assemble code and the various 68000 instructions. The latter is rather brief and most explanations are terse leaving the reader wondering what to do with them all.

All the listings are in *Devpac* format and are well commented if a little uninspired in their functionality

Overall the book is adequate and while it covers most areas needed to get up and running, its explanations rarely go deeply enough for anyone who already has more than a nodding acquaintance with assembly.

#### THE ATARI ST EXPLORED


This is the second edition of a book that is almost as old as the ST itself! Starting with a guide to the basic use of GEM and the desktop, it covers all the functionality in a businesslike way. The various elements of the ST's operating system are dealt with in turn before getting into a brief history of user interfaces and a discussion on WIMP etiquette.

Programming is introduced by looking at what a program is expected to do in the GEM environment and how to design your interface. C, Assembler and ST BASIC are examined briefly with short examples of programming the VDI. There are screen shots to help you confirm your programming is doing what is expected. The BIOS and XBIOS are next explained along with

each function being detailed in both C and Assembler. GEMDOS gets similar treatment along with notes on GEMDOS versus BIOS/XBIOS The book's age shows here however and some of the recent additions to TOS are missing.

The book finishes off with a look at a mixture of topics including the keyboard interface, Line A and communications. This whole section is rather dated and refers to RAM-based TOS and 300 baud acoustic couplers! Nostalgia fans will be interested in this section! The keyboard scan and VT52 codes make up the appendices.

For the money, this is a good introduction and covers a lot of ground in an easy reading manner. It won't appeal to the intermediate to advanced user though unless you are interested in a lot of background information.



Author: John Braga/Malcolm McMahon

**Publisher: Kuma Computers Ltd** 

Price: £9.95 Rating: 0000

## PDZONE

#### ST ASSEMBLY LANGUAGE - BOOK 2

GOODMAN INTERNATIONAL • DISK NO: GD.2111 • £1.95 • MEMORY: 0.5MB • SHAREWARE • FALCON-COMPATIBLE

**IN BRIEF:** The ST has amassed quite a collection of programming books, covering everything from C to *Metacomco BASIC*. This shareware offering aims to explain GEM programming from assembly language.

The book is split into five chapters and assumes that you have mastered the basics of assembly language. It starts by looking at initialising the AES and the first demo simply displays an alert box on screen. From there it progresses to displaying a file selector, installing a GEM menu bar and finally in chapter five, using the VDI. Full source code is included with each demo program and is fully compatible with both *Devpac 2* and Atari's own *MadMac*.

The fact that all of the demo programs run on the Falcon in any resolution suggests that the principles taught are fairly clean and will stand you in good stead for the future.

**ST REVIEW COMMENT:** "This is a good starting point for using GEM from assembly language. It's well written and very informative, although some proper formatting on the text would be nice."

0000

All of the example programs are Falcon-friendly and run under MultiTOS, which in itself speaks well of the lessons taught.



#### WELLER TOOLS FOR GFA

GOODMAN INTERNATIONAL • DISK NO: GD.2003 • £1.95 • MEMORY: 0.5MB • PUBLIC DOMAIN • FALCON-COMPATIBLE

**IN BRIEF:** Bugs are the bane of a programmer's life; one mistyped variable name and a whole project can come crumbling down in a shower of bombs. *Weller Tools* can help you to track down these minor *faux pas*.

The program contains two main tools – an outliner and a cross-referencer. The first of these helps you to trace a program more efficiently, by only listing lines containing certain key words. The cross referencer on the other hand is a much more useful idea altogether. It reads through source code counting the number of times each variable is used and displays the results on screen together with a whole sackful of other information. It even suggests ways of making your program more efficient and readable – by replacing a global variable with a local alternative for example. Unfortunately the program is only capable of dealing with ASCII source code, but works well with versions 2 and 3 of GFA BASIC.

ST REVIEW COMMENT: "Weller Tools is quite an original idea, but I'm not

sure how many programmers will find it genuinely useful. The X-Reference option is superb for tracing bugs, and it's worth getting hold of the package for this feature alone."

0000

X-Ref is invaluable for digging out misspelled variable names and non-essential global variables.



#### **SPRITE WORKS**

TUMBLEVANE PDL • DISK NO:

OCL.03 (2 DISKS) • £7.00 ALL IN • MEMORY:

0.5MB • LICENCEWARE • FALCON-COMPATIBLE

**IN BRIEF:** Shareware productions like *Reflex, H-Mec* and *Guerroyer* prove that *GFA BASIC* is every bit as competent as *STOS* in the games making department. The only trouble is the lack of programmer-friendly commands to handle the maps, picture packing and snazzy fonts required by all modern games.

Sprite Works fixes that problem by adding a clutch of helpful routines to GFA BASIC. There are new commands specifically to handle sprites, scroll the screen, include sampled sound and all are written in 100% assembly language to maintain maximum speed and efficiency.

Documentation is plentiful and several demos are included to show you exactly what the software is capable of. There's a racing game that illustrates fast vertical scrolling and two platformers that show off collision detection (as well as the author's artistic talents). All are quite basic and fall short of complete games, but nicely demonstrate the use of the extension in a

"real" setting.
When it comes to
actually using the new
routines, any reasonably
experienced GFA user
shouldn't have any

Several games including the excellent Slug are provided to show the power of the fast routines. problems at all. They can either be held "inline" or stirred into action as and when you need them with the *Bload* command and both methods are fully explained. Version 3 of *GFA BASIC* is required to make any use of the extension and you'll also need a copy of the compiler, obviously. Most parts of the package work on the Falcon, although sampled sound can mess things up badly so it's helpful to have



You can use any sample source code in your own games, but the graphics can't be distributed - a shame!

Backward II installed when running the demos.

A number of complimentary utilities back up the routines themselves. A map designer is included to take the pain out of producing multiple screen games and it's just a case of loading up the graphics and plotting which bits go where. You even get a full featured art package for your money and a complete assembly source code for all of the routines is also provided for the adventurous.

ST REVIEW COMMENT: "You will not believe the quality of the games that can be produced with Sprite Works – the platform game demo runs every bit

as smoothly as Magic Pockets! It's probably a bit advanced for the casual programmer, but is ideal for the seasoned GFA fan in search of a bit more power."

| It's bears? Laber? Laber?

! Force into low res

Individual commands are well documented through fragments of GFA source code.

#### WEGA C DEVELOPMENT KIT

CALEDONIA PDL • DISK NO: LAN.33 • £2.50 • MEMORY: 0.5MB • SHAREWARE • FALCON-COMPATIBLE • HARD DISK REQUIRED

**IN BRIEF:** An application is only ever as good as its GEM bindings – or the calls that allow a program to set up its interface. The *Wega C Development Kit* is a set of GEM bindings that go a good deal further than most available for the ST. It offers non-modal (windowed) dialogue boxes, proper round radio buttons, superb form handling and much more.

The whole thing is supplied as a set of self-extracting archives and it's just a case of copying the lot to your hard disk – avoid the installation program if you can because it crashes. Don't get your

Windowed dialogue boxes and proper radio buttons – Wega is a GEM programmer's dream, but only with Pure C...


- Assistant B

hopes too high though; there are two major problems with *Wega*. The first is that it's designed to work exclusively with *Pure C* (still not available in the UK) and secondly the whole thing is in German!

ST REVIEW COMMENT: "If a version of Wega was available for Lattice C

with English instructions we would be looking at a rave product. As it stands, it's still the best set of GEM bindings available for the ST, but sadly not an awful lot of good to UK programmers."

Full instructions are provided, but German To English will work overtime to translate this lot!



#### THE MISSING LINK

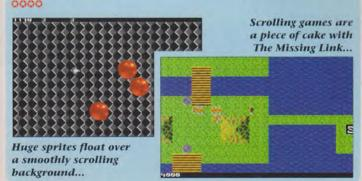
#### FLOPPYSHOP • DISK NO: GAM.3876C • £2.50 • MEMORY: 0.5MB • SHAREWARE

**IN BRIEF:** The *Misty* extension changed the *STOS* world as we know it. Dozens of classy games have emerged from its hallowed stables including the RPG classic *Bio Hazard. The Missing Link* is a follow up to *Misty*, programmed by the same authors and designed to complement the original.

It features replacements for lots of slow STOS commands, flexible map designing abilities and several other new tricks of its own. All of the commands are well documented and very easy to use if you are used to working with STOS.

In addition to the extension itself, you'll also find plenty of ready-to-run examples on the disk. There's a good variety of game styles illustrated, but you'll need to register to get hold of the source code.

**ST REVIEW COMMENT:** "If you're a fan of *Misty, The Missing Link* is an essential purchase. With a bit of know-how it's capable of adding a professional touch to almost any STOS game and at only £10 for the full product, it's a steal!"



#### TOP TEN PROGRAMMING UTILITIES

1 SPRITE WORKS • TUMBLEVANE PDL • DISK NO: OCL.03 (2 DISKS)
• £7.00 ALL IN • MEMORY: 0.5MB • LICENCEWARE • FALCONCOMPATIBLE

Sprite Works is one of the best things that's happened to GFA BASIC in a long time. It adds a range of fast commands to the language which can be used to create commercial quality games in no time. The cream on the cake is a collection of superbly written demo games and genuinely useful documentation.

2 PROFILE • GOODMAN INTERNATIONAL • DISK NO: GD.2120 • £1.95 • MEMORY: 0.5MB • FREEWARE • FALCON-COMPATIBLE

Profile is the program for anyone who's interested in finding out what makes their ST tick. It covers everything from connected disk drives to the screen address and should be a part of every programmer's utility collection.

3 THE MISSING LINK • FLOPPYSHOP • DISK NO: GAM.3876C • £2.50 • MEMORY: 0.5MB • SHAREWARE

A competent follow-up to the hugely successful *Misty* extension. There are commands to manage *Gauntlet*-style game maps and the routines are light years ahead of *STOS* in terms of speed. The new commands might be a bit primitive for beginners, but for experienced users this is an essential purchase.

4 STOS STARTER PACKS • DISK NO: BY NAME (2 DISKS) • £3.90

• MEMORY: 0.5MB • SHAREWARE

Getting a kick-off into the world of games programming can be a tricky task, but this collection of ready-written games will help no end. They illustrate quite a number of basic principles and were written by the author of STOS Paint 2, Ralph Effemey.

5 ST ASSEMBLY LANGUAGE • BOOK 2 • GOODMAN INTERNATIONAL • DISK NO: GD.2111 • £1.95 • MEMORY: 0.5MB • SHAREWARE • FALCON-COMPATIBLE

Programming GEM from assembly language is no easy task, but this book is probably the best way to learn. Each chapter comes with a ready-to-run example program and the source code can be used with both *Devpac* and Atari's own assembler.

6 GFA BASIC 2 • GOODMAN INTERNATIONAL • DISK NO: GD.500 • £1.95 • MEMORY: 0.5MB • EXCLUSIVEWARE

If you are looking to start programming on the cheap, *GFA BASIC 2* is the language to go for. It's structured, fast and many public domain programs have been written with its help. It may not be the most recent implementation, but it's still one of the classiest versions of BASIC available.

7 GFA WIPES & FADES • GOODMAN INTERNATIONAL • DISK NO: START 3/90 • £1.95 • MEMORY: 0.5MB • EXCLUSIVEWARE • FALCON-COMPATIBLE

This collection of routines allows stylish fades to be performed from *GFA BASIC*. The screen can be unrolled, gently faded or quickly wiped and all of the effects are very easy to call from your own programs.

8 STOSSER • GOODMAN INTERNATIONAL • DISK NO: BY NAME • £1.95 • MEMORY: 0.5MB • PUBLIC DOMAIN

STOSSER is fast becoming an essential purchase for any STOS user. Not only does it contain some helpful programming articles, but it also contains details on most of the new STOS products to hit the market.

9 GFA UTILITIES AND SOURCES • THE ST CLUB • DISK NO: LAN.144 • £1.45 • MEMORY: 0.5MB • PUBLIC DOMAIN

A huge collection of *GFA BASIC* programs and source code can be found packed onto this disk. There's a Mandelbrot generator, Degas loading routines and much, much more. Although most of the programs will run under *GFA 3*, the source is in version 2's BAS format and will require conversion.

10 COOKIE CPX • FLOPPYSHOP • DISK NO: UTL.3879 • £2.50

. MEMORY: 0.5MB . PUBLIC DOMAIN

A useful CPX module by the author of *GEMView* that displays the "cookie jar" in an easily understandable form. Once again it's not something that will be useful to the casual user, but is a handy debugging tool for programmers.

#### JMBLEVANE P

6 West Road, Dept STR, Emsworth, Hampshire, PO10 7JT Telephone: Emsworth (0243) 370600

#### **DISK PRICES:** £1.50 each. unless otherwise stated

#### UTILITIES

UTA01: THE HITCHIKERS UTILITIES, which includes a document displayer, BOOTDRIVE, select which drive to boot from. BOOTWAIT, boot up both the ST and hard drive at the same time. BSSS, store boot sectors. CUSTOM, allows you to create disks of almost any format. DISKAT, database your collection and many more. With full manual.

UTA02: STICKER 3, create labels for your disks with a selection of icons that printout onto the label.

UTA03: FASTBASE DEMO, ICON, change your desktop icons. HEADSTART, auto boot any type of program from an auto folder. ON SCHEDULE, work schedule program with bella a very good printout routine.

UTA05: SUPERCARD V1.3, an index card database, easy to use and very fast search feature. Comes with a database of game cheats. CHEF, an electronic cookbook with 300 recipes each with cooking instructions and ingredients.

UTA05: TIC BOOK, an excellent on line address book and date reminder which holds up to 500 names and addresses. Has a good printout routine. DATABASE, a good database construction kit. SUPERBOOT, allow you to create custom bootup disk. TARADESK, a good PD desktop replacement program. COCKTAIL SELECTOR, a database of cocktails (600+).

UTA06: FASTCOPY 3, A-COPY, PRO-COPY and several

(600+).

UTA06: FASTCOPY 3, A-COPY, PRO-COPY and several other copying programs and utilities. ZAPMENU, a great way of launching programs from the desktop. ARCSYS, one of the better arc progs. PACK ICE, the

UTA28: AWARD MAKER, a useful program for producing award certificates. Design your own or use one of the 120 already on the disk.

UTA34: DB MASTER 1, this has got to be the best answer to your database problems, design and configure your

your database problems, design and configure your own! Very easy to use.

UTA36: DATA EDITOR, enter your data and the program turns it into easy to read graphs. PIE, BUBBLE, OPPOSED BARS, FLOATING BAR, 3D BAR, STAR BAR graphs can be produced, stored and updated at any time. Many students have used this program for the contemporary of the contem

any time. Many students have used this program for their ourse work.

UTA37: WG DATA, another database, but for younger users to learn how to construct and use a database. For the 11+. DATABASE CONSTRUCTION SET, a powerful program that allows the user to design your own way of processing information. SANDP, a newsletter/magaine program.

UTA39: IDEALIST V3.1, a versatile program for printing out text and offering lots of helpful functions to use your print in clever ways. 4 selectable sizes, up to 9 columns, separate output of fonts and pages, editable headlines and includes fonts for dot matix and laserjets.

laserjets.
UTA40: CALAMUS SUPPORT DISK, METACON, convert UTA40: CALAMUS SUPPORT DISK, METACON, converts
accessory to speed up printing to the HP laser.
GUNTH, sample graphics in outline format.
LASLABEL, template for printing 3.5 inch disk labels.
CANON printer driver for the BI/0E.
CALFNT text file describing Calamus font format.
HPDIPTCH, a patch for the HP deskjet printer and a few other small programs.
UTA43: A disk full of accessories and utilities, ideal disk for those who do not wish to buy a disk for each type of utility.

utility.

UTA45: MAILMERGE, a good program for those with a WP package without this utility.

UTA46: INVENTORY PRO, an easy to use inventory system and stock control for the small business.

UTA48: SAGROTAN VI.14, THE VIRUS KILLER in the PD

world.
UTA51: 70,000 word dictionary, replace your standard spelling

checker with this and you will be onto a winner.

UTA52: FOOD AND WINE MENU MAKER, an excellent database that stores and prints out a menu for both

database that stores and prints out a menu for both wine and food.

UTA53: GERMAN TRANSLATE, one of the better translation programs that makes sense of those German documents on some PD disks. Does it all for you.

UTA55: HP CHROME, prints colour pictures in Degas and Neo format utilising deskjet printers. HYPERBASE, a multi media database, you can create windows holding test, graphics or sound and link them together. CLIPART, for use with Hyperbase.

UNIPRINT, a Hi res Degas Elite printing program for 24 pin printers.

UNIFARING THE CASE TO THE CASE TO SEE THE CASE T

DISK BOXES

 Store up to 100 3.5 inch disks in these high impact plastic boxes that protect your disks from dust and spilt that protect your disks from

Boxes lock to keep your data protected and secure.
Boxes supplied with index dividers to organise your disks.
Never lose another important disk!
Boxes are portable, easy to carry and transport.

only £7.95 each

#### **GAMES**

GM05: Bermuda Race 2, Yacht racing at its best,
GM13: PMC trading, space trading game. Laserball & Regatta,
sail against 10 other countries.
GM14: Football manager, lead the England team to victory, and
Milegame, a great motor racing game played with cards.
GM16: Hardcore & Floyd the Droid, two blast everything in

GM16: Hardcore & Floyd the Droad, two blast everything in sight games.

GM21: Llamatron & Revenge of the Mutant Camels, as above but from the Master of such games, Jeff Minter.

GM26: Airways, Flight Sim (not a blaster).

GM27: Blaster, defender type game. Wheel of Fortune, as per the TV show. Monopoly & Pentominoes.

GM38: Pipe Perfect, build your pipeline before the flow starts.

GM38: Penguins, a Lemmings type game with 40 levels. Great fin, good enough to be a commercial game.

GM42: Penguins, a Lemmings type game with 40 levels. Great fin, good enough to be a commercial game.

GM43: Mystic Well, a very addictive Dungeon Master game from the USA with loads of levels and puzzles to sort out.

GM48: Crossword Editor, create and solve crosswords. GM52: Battle for the Throne, a great RPG that takes some time

to complete.

GM54: Bog, Fuzzball, Trivia, Time Bandit, Wall Street, Quizwiz & Yahtzee Quizzes and blasters all on one disk.

GM69: Ozone, an award winning platform game that has everything in it. including a hang glider.

GM76: Master Break, good Breakout clone, Atom, Blaster &

GM76: Master Break, good Breakout clone, Atom, Blaster & Spaceball.

GM75: Drachen, a 3D Mahjong game. Super Game, a good track and field game.

GM82: Smash Hit Termis, tennis at its very best.

GM82: Smash Hit Termis, tennis at its very best.

GM87: Pub Games, Pool, Darts, Cribbage, Pontoon and Checkers.

GM88: Hunt for Grey November, control your hunter-killer close it is search for roome only.

GM88: Hunt for Grey November, control your hunter-killer plane in its search for rogue sub's. GM97: Fatemaster, a great arcade romp on an alien planet with an alien super spy. I Meg. GM106: Mindlock, another great quiz game from D. Cobbledick. I Meg. GM109: Colour clash, from the same people who gave us Fatemaster, this time you need to use the grey matter as well as the trioner.

Falemater, mis time you meet or use got yourse, well as the trigger.

GM113: Galaxians & Mrs. Munchie, two blasts from the past. A Pacman clone and Space Invaders given a revamp.

GM114: Course Angler, a good game and a fun way to learn how to fish, no sitting around for hours once you

GM120: Brain Damage, D. Cobbledick at his very best. Watch your brain cell count drop as you fail to answer the

questions.
GM121: Walls of Illusion, a new Dungeon Master type game
with commercial quality graphics and gameplay. THIS
IS A MUST HAVE.

#### **INKJET REFILL PACKS**

TWIN REFILL PACK FOR DESKJET AND BUBBLEJET BLACK £10.00 COLOUR £11.50

TWIN REFILL PACK FOR THE HP HI CAPACITY
BLACK £16.75
COLOUR £18.00

TRI COLOUR PACK
A tri colour pack will recycle the three colour cartridges for
the HP 500c or 550c three times...
this would cost you around £100 in originals.
Each pack costs just £21.00

We also stock bottles of ink. If you already have a syringe why not just purchase the ink.?

60ml bottle of ink. Refill Canon BJ printers four times or HP 500 two times for only £6.50

500ml, 1 litre and 5 litre size bottles also available. Please call for a quote.

CLEANING KITS

Each cleaning kit will clean out three cartridges ready for new colours to be injected. Each pack costs just £3.49

A CATALOGUE DISK with our complete range of software is available for just 50p with any order or for £1.00 without an order.

The disk has over 200k of free PD and a selection of secondhand commercial software for sale.

#### PICK 'N' MIX

Pick any 5 PD disks For just £6.50 With this coupon until 1st March 1994

#### LICENCEWARE

We also stock licenceware by Powerfist, Organised Chaos, Virusoft and HeavenSent. All priced at £3.00 or less

#### ART

AAG01: PALETTE MASTER art package, DEGASAVE, save the screen in Degas format, MANDEL, Mandelbrot prog. Plus a few other small progs.

AAG04: DALI V3.1, art package from France. Not much in the way

AAG04: DALI V3.1, art package from France. Not much in the way of instructions.

AAG05: CRACKART V1.0, almost the last word in art packages comes with complete English manual. 1 Meg required.

AAG06: FRACTAL ZOOM, probably the fastest generator of fractals around. Full manual on the disk.

AAG07: A disk full of Fractal programs and utilities. A 3D CAD program. Full manual on disk.

AAG10: ST CAD, runs in Med or Hir res. DBANNER, printout 5 inch text along printer paper. REMINDER & MEMO & LOOKER.

AAG11: ANS 17, a great animation program that once sold for over £80.

AAG21: Ficture Converter, a complete disk of picture converters, SHOWTRIX, display your art work with different fades between each one.

between each one.

AAG22: PUBLIC PAINTER, an art package for mono monitor

AAG22: PUBLIC PAINTER, an art package for mono monitor owners. On disk manual,

AAG26: PICTURE WORKS, load, save various picture formats and do amazing things with them.

AAG27: MINIDRAFT VI.10, easy to use CAD prog.

AAG28: MONOIC Viewer, copy chipart, add text and draw simple clipart, you can also print out and save in most formats.

AAG29: PAINTPOT, a simple and easy to use art package for half

meg owners.
AAG35: CREATIVE TITLES, create titles for your Christmas

videos, add the professional touch.

AAG38: CRACKART V1.36, the latest version of this excellent art package with several new features. I Meg.

AAG39: ATARI IMAGE MANAGER, whatever you need to do with images this is almost sure to do it. 2 disk set.

AAG43: GEMVIEW V2.30.

#### **MOUSE MATS**

Save your mouse, protect it from dust and dirt and reduce the number of times you need to clean it.
Get better control, give your mouse a smooth surface to run across with better traction.
Protect your working area, durable nylon material protects your desk from scratches and prevents the mouse mat from slipping while you work.

£2.95

#### EDUCATION

MATHS TEST. For the under 10's. QUIZICAL, a good general knowledge trivia game.

EACO2: BODY SEARCH, designed to help children learn the human anatomy as required in elementary and junior school. THE SEARCH, a computer aided enquiry program. Search the village for info about the Gliggs family. MATHMAZE, a very good maths program that grows with the student. TRIVIA, another good general knowledge test, some of the questions are based on the USA.

EACO6: SHIPWRECK, an excellent maths program that combines graphics and easy and hard levels of play. The childs interest is held by turning the learning process into a game where correct answers help the character on the screen to escape his fate. HANGMAN, the old school room favourite that helps with spelling.

helps with spelling.

[EACO?: ABOUT THE HOUSE, control a butterfly as it moves around the house. As it lands on various objects a description is given and some animation takes place. ME, displays four pictures of a task that must be placed in the right order, once this is done the scene is animated. Help the child undstand that most tasks need several steps to

complete. EAC09: CHUNNEL, a good French/English tutor. SPANISH VERB

EACIO: NOAHS ARK, a good, SPIDER SPELL, a very good spenning and for younger children.

EACII: MATHS MADE EASY, for the younger ST user, the program teaches maths in all four disciplines by talking to the user thus keeping interest levels high. GEOGRAPHY QUIZ, one for the slightly old user, the test is based on flags or capitals of the world.

QUIZ, one for the slightly old user, the test is based on flags or capitals of the world.

EAC14: COLOKAID, designed to give the younger ST user an insight into how a computer creates colour. AIKEN, design a man made from frait, CREBUS writer allows the user to design and print rebuses, a rebus is a code in which pictures and symbols are used in place of words. Several other programs on this disk.

EAC18: THE WORLD, an excellent program that teaches you about and quizzes you on the countries of the world.

EAC19: PLANETARIUM, if you are into astronomy then this is for you. Pick a star from the map and click on it and all the info you want is there. It will also animate past or future events. Full manual on the disk. MONO.

EAC20: TELITATE CHEMISTRY by E. Mills Bsc, PhD. An interactive program on the basics of chemistry, the program relates to GCSE grades A, B and C, good graphics & explanations of a formic structure, electron structure, formulae compounds, etc.

EAC29: WORKOUT VI.0, a general purpose learning aid for either question & answer tests or learning passages by heart. This program conforms partially to the C.I.L.T. guidelines on computers, language learning and may be of use in the

#### DTP & WP

WPD01: ST WRITER ELITE V4.1, an excellent WP package

that works in all three resolutions. WPD02: EASY TEXT + DEMO, a fully working demo of this DTP program but you can only print out the top quarter of any A4 page. TYPING TUTOR, teach yourself touch typing with

this program, several levels of lessons have been built

into the program.
WPD05: FIRST WORD, an excellent WP program that feature WYSIWYG on the screen. IST WORD UTILITIES, help with 1st Word. DOUBLE TTP, print your text in columns. LARGEPRINT, lets you printout in large

WPD22: OPUS V2.2, a very good spreadsheet program with a

excellent chart printout routine.
WPD14: CALAMUS MANUAL, your second manual for all those things that are not made clear in the official version. Written by a professional user of Calamus. WPD15: PRINTER DRIVERS for 1st Word users covers ju

about every make of printer, comes with full installer & instructions. WORD COUNTER. WPTOOLS, a selection of WP utilities for 1st Word. WPD18: PAGESTREAM FONTS, Postscript screen fonts for the following fonts:- Artistic, Creative, Hudson, Letter, Gothic, Oriental, Saturn, University and

WPD19: PRINTING PRESS V3.10, the closest thing to a full DTP program in PD. Also on the disk is a picture

WPD22: PRINTING PRESS EXTRA'S, a disk for use with

WPD19 containing extra fonts and clipart.
WPD23: DB WRITER V1.8, a very good WP program for Hi
res users which can be used by both half meg and 1
meg machines. A manual on the disk gives a good

guide to the program.

DB WRITER SUPPORT DISK, includes a comprehensive thesaurus and a selection of dictionaries covering Medical, Legal, Computer and Biblical terms. You can also add your own with a selection of the selection

authy of the days A utility for designing and downloading fonts to the STAR NL10 & LC10. Hi res only with loads of fonts ready to use, Can be used with an emulator.

ready to use. Can be used with an emulator.

WPD26: GUTENBERG PRESS, allow a 9 pin dot matrix printer
to be used as a NLQ printer, load in ASCII files and
print them out in high quality format and a selection
of fonts.

#### **MUSIC AND MIDI**

MUM01: ACCOMPIANIST, a 16 voice sequencer for use any model of ST, with room for over 10,000 notes, multi-recording with separate MIDI channels and a

water range of county uniques.

MUM02: IN CONTROL, a user definable MIDI controller with
over 20 sliders that can be programmed to control
your midi instruments. SCONVERT, compress or

expand sound samples.

MUM18: 1632 voices for use with the Yamaha DT/TX series of 6 operator synths with a file reader for loading the voices directly via the midi. A varied and useful range

of voices on the disk.
MUM19: TRI-SOUND SEQUENCER, a chip/digi-chip 3

channel music sequencer.

MUM20: SAMPLE EDITING DISK, a disk full of useful

MUM21: MIDIDRUM & MIDIPLAY, two useful programs for creating sounds with a drum machine and Midiplay is a basic sequencer. German documents with English

Hybred Arts Freeware.

MUM24: ALCHIME Jr V2.22, this has got to be one of the best musical sequencers for the Atari anywhere. Come with over 200 tracks for your use and has far too

many features to list.
MUM57: FINAL SCORE, a graphic based fully WYSIWYG preview mode, etc. Printer drivers now added for

most makes of printer.

MUM58: ROLAND 'D' SERIES SOUND BANKS, a bank of tones for the D5, D10, D20, D110 and GR synths.

#### POSTAL CHARGES

Please add the following amounts

to your order 1-5 disks.....50p 6-10 disks...... 75p over 10 disks .....£1.00

#### **Public Domain: Graphics**

#### PD ZONE


#### **ATARI IMAGE MANAGER 3**

TUMBLEVANE PDL • DISK NO: AAG.49 (2 DISKS) • £3.00 • MEMORY: 1MB • PUBLIC DOMAIN

**IN BRIEF:** Image processing is usually an expensive business, but one beacon of light shines out from the public domain world – the *Atari Image Manager*, newly promoted to version 3.

This clever package allows you to take a scanned or digitised picture and apply a myriad of powerful filters and effects to it. It will work with several image formats including IFF, NeoChrome and Degas. The catch is a rather complicated attitude to life – instead of providing some simple effects, such as "blur" or "sharpen", all are firmly on the techie side. Mind you, the interface has become a lot more logical in recent times, the hierarchical menu system alone making things much easier to keep under control. Although superficially compatible with the Falcon, *AlM 3* is very temperamental as far as colour is concerned and the menus misbehave badly.

**ST REVIEW COMMENT:** "If you know what you're doing, *Atari Image Manager* is a truly amazing package and the macro language makes it more flexible than many commercial packages."



## | California | Cal

Mandel will use any hardware you happen to have bolted onto your machine including a coprocessor or DSP.

#### MANDEL

#### GOODMAN INTERNATIONAL • DISK NO: GD.2122 • £1.95 • MEMORY: 0.5MB • FREEWARE • FALCON ENHANCED

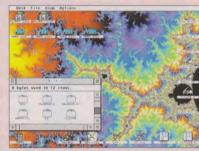
**IN BRIEF:** Some people call them mathematical miracles, others pretty patterns, but one thing is for sure – fractal generations are one of the most beautiful things a computer is capable of creating. *Mandel* is the latest in a long line of fractal generators to appear on the ST and supports all varieties of Atari hardware, running in everything from mono to Falcon true colour.

By default the program runs full screen, but a prod of the space bar will summon a standard GEM interface that can be used to customise the results. Digging deeper into generations is just a case of dragging a box around the area to view. The program fully supports a DSP or maths coprocessor if you have one, which means that the generation speeds can be very good on the right machine. You will need to rename the MAND\_ENG.RSC file to MAND\_INT.RSC to gain English prompts.

**ST REVIEW COMMENT:** "If you've got an ST, *Mandel* is nothing more than a passing interest, but on a Falcon in true colour – Wow! The generations it

produces really are postcard material and make exceptional desktop backgrounds."

The finished generations make fantastic desktop backgrounds as this 256 colour piccy clearly shows.



#### **STOS PAINT 2**

LAPD • DISK NO: L.62 • £2.50 • MEMORY: 0.5MB • LICENCEWARE


**IN BRIEF:** How many times have you merrily been programming away in *STOS* only to find that your main game backdrop requires some last minute adjustments? Well my friend, what you need is an art package that can be

PRESS ANY KEY OR HOUSE BUTTON

used without leaving the program and what do you know – STOS Paint 2 will do nicely.

STOS Paint 2 runs as an accessory alongside the language, memory permitting. It's supplied as an ACB program and can be loaded into any one of the STOS accessory slots. The drawing tools themselves are quite basic, but adequate for most small adjustments. In addition to the standard lines, circles and boxes there's a nice option to paint with sprites that can be loaded from disk in the standard format. The program occupies around 100Kb of memory, so it will run on a half meg machine, but it's a lot more comfortable with a full meg.

**ST REVIEW COMMENT:** "STOS Paint 2 doesn't stand up very well against the likes of Crack Art, but the fact that it can be run from within STOS is a big



bonus. If you've got a 1Mb machine it comes recommended."

The program is no match for a dedicated art package, but it's ideal for last minute adjustments.



#### RPZONE PDI

53 Ropewalk, River St., St. Judes, Bristol BS2 9EG Telephone/Fax: 0272 553758

#### BUSINESS

arrivers, specific or general then this is the

rinting Press (Cards, Disk labels, Posters, Banners, Mailing Labels and much more)

P. Press Support (Extra graphics)
Make the most of your nine pin printer with the help of BUS-17 & 19, print Greetings & Business cards, Flyers, Posters, all types of Add, book/Card ST/D'base +5 others Organiser/S'sheet/Word pro +7 others ALICE... Excellent Text Editor

EZ-Label/Cardfile/Mailmerge + 8 more Three excellent main programs: Labeller, Card File & a Mail Merge prog + Calendar Mouse Accelerator, Disk Labeller and 5 other

#### zz Soft

Quality, Professional Software at a Budget Price

#### Easy Text Prof. Vector

Now with text at any point size and text can be rotated at any angle. Requirements: Speedo GDOS, Double sided drive, Hard Drive, 2 Meg RAM

OUR PRICE £37.95

#### **IMPRINT**

View, Convert & Process images, Print to most 9 pin or 24 pin, Mono or Colour printers Comes complete with picture grabbing utility!

OUR PRICE **£14.99** RRP £15.99

#### E-ZTEXT+

The perfect introduction to Desktop Publishing A good starting point for beginners, giving professional results, requires Mono for 300 D.P.I. **OUR PRICE £18.99** RRP £19.99

Introducing

#### **ATARI ST Machine Code**

Learn to program in Assembler:- This excellent package, comprising of a well written and very extensive book & disk crammed with ource code from the book and other utilities, is suitable for a beginner, novice or intermediate programmer

**OUR PRICE £18.99** RRP £19.99

#### A E-Z TEXT PROFESSIONAL A

A full features, high quality, award winning – (ST USER's Blue Chip Award), DTP program. Compatible with 99% nters inc. Lazer and Inkjet. Uses GDOS & standard GDOS fonts. Requires a minimum of 1 Mbyte of memo

OUR PRICE £36.99 RRP £39.99 fully inclusive of post and packing

Mental Hangover, Amiga Conv, 1 meg This is another one of those Amiga dem STE Presentations (5 demo' Fantasia (not Tos 1.62/1 meg) +3 more

Slime Balls + An Cool Demo's
The Tobias Richter Art Show
This famous AMIGA artist comes to your ST
with a fabulous STEREO soundtrack (mono

#### FREE

10 capacity clear Library Case with order of 10 normal price PD disks OR only £1 with any order

#### GENERAL

All the little things (and some not so little) that our friends at ATARI should have told you but didn't. This is the manual that should have been supplied with your computer (at least in our

Adventure Writer/Skymap + 4 more Archive Suite (back-up in less space) ZX-81 Emulator + lots of programs Back to those halcyon days of the ZX-81

Emulate (if you must) this forgotten unit Formfinder 2.1 (find a winner (find a winner?) If you like a flutter on the horses then maybe

This is a Working Demo. Full version available
This is a Working Demo. Full version available
60 assorted samples
(SPL Format)
Firstbase DB+7 more good programs

E-Plan (Electronic Circuit Designer) Joke Database (Laugh with us!) Quartet Samples II (730k of samples)

Film File Enquiry With this unusual Database you can keep track of all your favourite Films, Actors, Directors etc. Lots fo classic films inc

Data File (TV Titler/Asst. Chef/Paarty) Great value on this one: A Video Titler and extensive Recipe/Instruction Database + a bevy of alchafrolic cocktails!!

Sozobob 'C' (language) Spectrum Emulator (with programs) Introduce your ST to that long, long ago entity, the ZX SPECTRUM complete with working progs

#### **INK.IET SUPPLIES**

A full range of supplies including all major brands of refills, paper etc always available. Please call for further information

#### **DEMO'S**

DEM-102 Doctor Who Demo

DEM-90 Delirious Demo (2 DISK SET £2.75)
DEM-95 Wings of Death Music Demo
DEM-97 KLF Demo (House hit + dancers)

DEM-101 Spinning Dolls + Shiny Bubbles This one takes a while to load but the end

result is more than worth the wait Things Not to Do (EXCELLENT) Very Humorous, animated account of things

not to do and the result if you do! Fish & Chips (GET THIS ONE) Loads of excellent demos with some very

uropean Demo's (2 DISK SET £2.75) kid Row (2 DISK SET £2.75)

Punish Your Machine(2 DISK SET £2.75)
Countless demos on all of the above two disk sets. Can any ONE user really handle

DEM-75 Dark Side of the Spoon

DEM-82 Wasted Years

DEM-100 The Run (animation from T. Richter)
This one is so much better than the original

#### ART & GRAPHICS

GRA-26 process your pics in ways you will not believe: Curve, Twist, Wave, Tube, Palette edit, Dither, Animation and far more. Uses Degas, Neo & Tny format
Paintlux (full feature paint/art prog)

raintiux (tull feature paintart prog)
Kozmic (needs 1 Meg)
Create fantastic, colourful psychedelic
patterns on your ST & save to disk
PAD (Mono Art program)
Absolutely the best Mono art package we've
seen to date, many commercial features and
the ability to bed many commercial features and GRA-17 the ability to hold many screens in memory

(1 Meg min)
Mono Pictures (43 high-res pics)
Colourburst II (+5 other programs)
A very good little Art/Paint prog also on the
disk: MAC to Degas converter Fine Line; art GRA-27

prog using Bezier/Spline prog using becarbying.

A.M. (Atari Image Processor

Exactly what it says, if you can create an image on your Atari then you can process, add or alter it with A.I.M. GRA-11

GRA-14 Ani-ST Excellent Art & Animation package that started life as a commercial art program costing £89.95!!

GRA-31 Kid Publisher & Master Doodle A DTP package + Art/Paint program both good starting points for the kids

GRA-32 Colourspace This is another program that started life as a commercial package now released as Shareware by Jeff Minter. Create your own colour & light show. Turn up the music, sit back and be amazed

GRA-33 Sprite Works Art Prog geared towards creation of Sprites for use in your own programs GRA-28 Hi-res Art

4 programs & pictures for Mono users (needs 1 Meg!) GRA-1 Picswitch 7.0 Converts your pics between various formats

and all screen resolutions GRA-2 Combine picture and sound into a story board with special scripting commands

#### C-FONT

Converts Calamus fonts into Bitmap fonts for use with any GDOS package

OUR PRICE £8.99

#### 公 TOS 2.06 Upgrade

This software switchable board comes complete with TOS 2.06 rams to enable you to switch between your original TOS and the much improved 2.6 version. Comes complete with Icon Editor and utilities.

OUR PRICE £62.95

#### TRACKERS & MODULES

TRAX-44 Digi-Composer (STE Tracker)

TRAX-47 Mega Tracker (4 n/trackers) Sun ST or STE + 6 modules FRAX-48 STOS Tracker (for STOS users)

5 outstanding Amiga converted mods TRAX-45 Rave On (10 mods in Rave style)

SALE

Due to the success of January sale i.e. all disks £1.25 each, this offer has now been extended until 28th February To qualify, all orders must be received by February 28

#### MIDI

SYS-EX Kit
System Exclusive Kit... if your keyboard supports
(YAMAHA) Sys-Ex then this set is for you, two
disks chock full of MIDI & SYSTEM
EXCLUSIVE progs, utilities, accessories & tips
Alchemic Inr (good sequencer)
Recording Studio Utilities
Keep track of your tracks with these
exceptionally good Studio Utilities
Henry Cosh Sequencer
Name That Tune (111 midi files)
PSS special (just for PSS k'boards)
If you own of YAMAHA's PSS series
keyboards YOU NEED THIS DISK......
Create an album from 43 SNG files MIDI-20 SYS-EX Kit

keyboards YOU NEED THIS DISK.
MIDI-03 Create an album from 43 SNG files
MIDI-04 42 SNG files with CZ101 player
MIDI-05 to 08 Each disk has 40 SNG files
MIDI-11 Picture show with 10 midi songs
MIDI-14 Name That Tune + 111 midi files
MIDI-18 Sound Shifter... Yamaha PSS editor
MIDI-19 Feeling Partner & EZ Track demo's
Working Demos of these two great
commercial MIDI packages
MIDI-22 Super Conductor sequencer + utils

MIDI-22 Super Conductor sequencer + utils MIDI-09 32 Track Sequencer + utils

#### **AUTHORS**

#### of PD., Shareware & Licenceware

Here at Warpzone PDL we're always looking for new and innovative titles for inclusion in our library, if you have written something you feel is of good standard en please call us, we will be happy to hear from you

#### COMMS

COM-02 Galactic Empire... Get on-line game... You'll need two ST's & null modem cable COM-03 Vanterm 4.0 (best PD comms prog) Still the best PD TERM program!!

COM-04 Uniterm (Excellent terminal prog) COM-07 Freeze Dried Terminal

COM-08 View D/L files when off-line + 4
COM-05 D-Term with Z-modern module
COM-06 Mo-Term Elite (for

VISA





WE NOW OFFER CREDIT CARD FACILITIES

#### THIS MONTHS SPECIAL OFFERS

Ouality Mouse House/Pen-Pencil Holder ......£1.99 Mouse Mat & Mouse Holder .....£2.99

these items are inclusive of postage & packaging

If you have

- SHIRT

NOW EVERYONE CAN WEAR THEIR IDEAS

Design - Print - Iron - Wear

Print 'n' Wear

Textile Transfer Papers

Design your masterpiece, using any art package on any computer then print out your design with

Colour and iron on to any fabric!! all thats left to do is to wear your very own creation!

Now only £7.99 per pack

0000000000000000

Nasa Game, Desktop Cala & more

Quark... 30 Sci-Fi stories on disk Professional Astrology

15 asst'd utils inc. Goodies/Fontrix

inc, File Packer, File Reader, Qwikmouse,

A truly professional Astrology prog with serious support and upgrade - add on modules, available from its very helpful

12 asst'd utils inc. Coodesir Online
12 asst'd utils inc. Codefind/Arc
Inc. Archive prog. Assembler to GFA STD

code finder, Format prog. HD-Utility, Data

STOS upgrade (to any ST), Dual-Column printer, Fastprint utility, Spell Checker & Artprint – a way to keep graphic track of

(31 asst'd utilities)

(best disk labeller)

(compression progs)

Desktop Music, 2 Demos, Battlezone Game,

MIXED BAG

MXB-20 Fcopy 3/Disktool + 10 others

MXB-14 Geography/Typewriter + 10 more MXB-12 Grammar check/Loan calc + 10

MXB-10 Diskmech/ST Init + 11 others

Salvage & more

your piccy's and Clip Art

UTIL-40 Minidraft 2 (+ST CAD + 1 more)

UTIL-06 HD utils/Ramdisk and 12 others

UTIL-21 Sticker III (best dis UTIL-22 10 progs for printer owners UTIL-05 7 suites of various label progs

UTIL-30 Address book/V kill/Packer + 12

UTIL-34 Mega Utility

UTIL-20 Archive Suite

UTILITIES

MXB-16

MXB-25

For Dot Matrix Printers either in Mono or

GAM-79 VIOLENCE (brill shoot-em-up) No. 4 in December's STR PD Game TOP 10 Bubbles McGee/Viking + 6 more

Clowns & Missile (8-bit clones) AstroDodge/Subhunt + 10 more

AAM-22 Astrobolgersholman + for hore fAM-28 Question of Snooker/Frogger + 1 fAM-34 X-word/Bugs/Warrior + 2 more fAM-36 Klaxtrix/Entombed/Mr Dice + 2 fAM-38 Caves of Rigel/Froggy/Harris

iAM-45 Die Alien Blob (very addictive)
iAM-51 Battleships (with speech) + 2 more
iAM-59 Dungeonz/Gravity/Maze + 3 more
iAM-60 Armour/Haunted/Quizical + 3

AM-62 Bermuda Races/Geoquiz + 2 more AM-67 Battle for the Throne/Video Vegas AM-68 to 70 Adventure Solutions... Solution

well over 100 adventures on 3 disks for £3.00 Lazerchess/Time Bandit + 7 more

AM-74 Chess Nut + over 90 game cheats

Midimaze 2 + 2 more S.T.A.C. Adventure Writer Demo Tetris/Drachen + 4 (MONO games)

AM-85 Mutant Camel/Llamatron (1 meg) AM-88 Odeuss & Sir Ramie Hobbs (adv)

GAM-23 Go-Up/Nova/Target GAM-30 Mix & Match + Plumb Crazy

#### GO FOR GOLD!!!)

Join WARPZONE GOLD CLUB now! and get FREE s/ware each quarter + 20% off D/S disks, 10% off S/S disks, 10% off RRP of commercial software/hardware, Free Disk & other gifts on joining.

All this for only £10.00 per annum

GAM-101 Droid, Inseco & Miss Munchie

All arcade clones GAM-102 Fokker, Megapede & Match-up

GAM-95 Bomb Jack, Mad Mole, Lazer Racer + 2 GAM-84 MONO 3

Tetris, Poker, Push, DRACHEN, Cipher & Daleks all for Mono Monitors

#### SUNDRIES

#### SCOOP BULK **PURCHASE**

High quality lifetime guarantee **DS/DD** Blank Disks

100 - £ 30.00250 - £ 72.50

500 - £135.00

Post and Packaging on all disk purchases: £4.50 parcel post. £8.50 courier

#### DISK STORAGE BOXES

50 Capacity £5.99 100 Capacity £7.99

#### ☆ PRINTING PRESS ☆

Print Labels, Cards, Flyers etc. PRINTING PRESS SUPPORT Extra artwork, icons & borders Both Programs only £2.50

#### CLIP ART

CLIP-I omputer, Disney, Flags & much more CLIP-6

eriatrics Guide to Sex, very funny extract

orders, Frames, Titles & decorations lip Art Vol. 7 (Viz & Garfield) lip Art Vol. 8

(unix type system)

UTIL-04 Disk cataloger & Labeller + 1 more

UTIL-16 17 ass/d desk accessories
UTIL-24 Desk DoobtenDaal Format +12
UTIL-27 Sagneam (Verus killer, very good)
UTIL-38 Vanit (best HD) back-up) +5 more

UTIL-40 ST CAD II texcellest CAD proxi

UTIL-41 Spreadsheet/Sector pdn + 4 m

#### PRICES

#### £1.50 per D/S disk

Intro disk catalogue including 700k software £1.00 + S.S.A.E.

All orders over £5.00 add 50p p&p unless otherwise stated (U.K. only). All overseas orders in Sterling. Overseas postage rates on request.

Catalogue Only:-Please send Blank Disk & S.A.E.

Only one Free Offer per order please Cheques/P.O.'s to Warpzone PDL

#### MUSIC

MUS-31 Megarave (extra long Rave track)

MUS-29 Energy for You (5 Dance tracks)

Hardcore Dancefloor (NOT STE) MUS-21 Hi-Fidelity Dreams

As reviewed in March STR, you have just got to hear this! Better on an 'E', Amiga eat your heart out!!!

MUS-22 to 27 Peeks & Pokes 1 to 6

All these tracks are of the same quality as Hi-Fidelity Dreams (MUS-21)

MUS-30 Musical Wonder Demo

88 pieces of music some original some Digital tracks & some Sound Chip tunes

#### P.D. STARTER PACK

10 Double Sided Disks of Your

Choice in a clear plastic library case. An offer that is definitely not to be missed!

F £11.99 T

Fully inclusive of post & packing \* excludes all free offers \*

EDU-4 Body Shop, Kid publisher/Story

Spelling Easy + Alphabet

EDU-21 Master Time (Analogue & Digital) Playtime (6 activities for very young)

Stargazer (astronomy - 2 programs)

Rip It Up (learn Highway Code-Demo)

We also carry the full range of: SHOESTRING Educational Software

#### WATCH THESE PAGES NEXT ISSUE

We know by now you must be getting rather tired of seeing this same old ad, so watch our next issue for a great new ad with lots of new disks and Special Offers plus new packages never before seen in this country.

Also to be announced in the new Ad are the winners of the Xmas Draw.

#### MEGA Pack

21 packed to capacity d/d disks over 14.5Mb of software. A cross section of our library - all this for only £22.99 inc p&p.



#### **DEMO Pack**

A feast for your eyes and ears with over 60 Demos, many doing just what the ATARI is not supposed to be able to do!!! £8.99



#### SOUND Pack

Music just for the pure pleasure of it. That's what this pack is all about, you will be surprised how good our ST sounds. 40 tracks to feed your ears. £8.99

#### EXTRA VALUE PACKS

The equivalent of 7 Double Sided Disks full of programs now only £7.99 per pack

#### MIDI Pack

If MIDI is your thing, then this pack is for you Over 60 files inc. Sequencers, MIDI Utilities, MIDI format seq files, Librarians, Patch editors & more



#### **GAMES Pack**

47 widely varied games, from the really easy to the frustratingly hard, you're sure to find something to test your mettle in this collection.

#### **EDUCATION Pack**



From pre-school (shape/colour recognition) right through to late teens (Highway Code) you will find through to late teens (Highway Code) you will find the learning aids in this collection many and varied.

#### MUSIC Pack

This pack will have you and your ST making music in no time. Sequencers, Noise Trackers and Modules Musical Trivia + songs just for listening to.



#### ART Pack

If you have always wanted to create a masterpiec and all that was lacking was the tools then look no further... Art progs and pics galore in this pack!!!

#### ADVENTURE Pack



and mystery with the many and varied text & graphic adventures in this



#### **BUSINESS Pack**

Need a Spreadsheet? or a Database? or maybe a Word Processor? In this pack you will find all three and much more.



#### UTILITY Pack

Here are no less than 50 utilities for countless weird and wonderful uses. Best used with your ATARI ST/E.

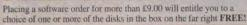
#### CLIP ART Pack

This Pack is so new that the files are not even in the main library yet!!!!! 🖾 🖔 🛞 As usual 7 full D/S disks

TAKE any TWO packs For Only

£13.99

★ Twinpack offer excludes library cases ★





More than £9.00: choose any 1 disk More than £18.00: choose any 2 disks

More than £28.00: choose any 3 disks More than £40.00: take all four disks!



1) OPERATION GARFIELD - Excellent new STE game 2) MIDI MUSIC MAKER – Play most types of Midi/Music files
3) ART TUTOR – Let your ST be your Art Teacher
4) EASY PLAYER – Play MOD files by just clicking on them

# PDZONE

#### LET 'EM FLY

FLOPPYSHOP • DISK NO: UTL.4140 • £2.50 • MEMORY: 0.5MB • SHAREWARE • FALCON-COMPATIBLE

**IN BRIEF:** Let 'em Fly intercepts the ST's dialogue handler and replaces it with a powerful alternative. As the title suggests, the main effect is movement; by clicking and holding the mouse over a dialogue box, it can be uprooted from the screen and freely dragged around.

What's more, the benefits don't end at simple alert boxes. More complex "forms" also become much more user-friendly. Editable text can be copied to the GEM clipboard, and special characters entered with a single mouse click.



Let 'em Fly adds keyboard shortcuts to most GEM dialogue boxes – even with MultiTOS!

Even more classy are the keyboard shortcuts which are automatically added to most boxes and a CPX module is used to enable, disable and adjust all of these features.

Unfortunately, a large proportion of ST business software side-steps the standard FORM\_DO routine and so aren't greatly enhanced by Let 'em Fly.

ST REVIEW COMMENT: "Let 'em Fly is much faster than Multi-Dialogue and contains some inspirational ideas. It's just a shame that more software doesn't adhere strictly to the rules."

Exotic characters can be accessed by pressing <Shift> and <Insert> in a text field.



#### **TERADESK 1.36**

GOODMAN INTERNATIONAL • DISK NO: GD.2120 • £1.95 • MEMORY: 0.5MB • FREEWARE • FALCON-COMPATIBLE

**IN BRIEF:** If you've ever had a chance to experiment with TOS 2.06, you'll realise just how limited Atari's original desktop really is. *Teradesk* is a firm PD favourite, being a compact and flexible replacement that occupies very little memory.

Numerous improvements have been added to this latest release, perhaps the best of which is a greater degree of configurability. Windows and desktop patterns can be adjusted with ease and you needn't worry about any badly behaved programs stealing your trendy colour schemes,



Adjustable memory reserved for a buffer makes for nippy copy operations on a 4Mb machine.

because *Teradesk* will install the default set-up as it is brought back into play.

The program also seems to be a good deal faster than most other replacement desktops, which is good news for standard ST owners. It runs beautifully as a task under *MultiTOS* and can also be used as the default shell to save

THE OWNER OF THE PARTY OF THE P

**ST REVIEW COMMENT:** "Teradesk runs happily on a 520ST machine in all resolutions and provides a slightly higher level of sophistication than Atari's Newdesk. A great upgrade for ST owners."

#### 0000

A MultiTOS-style text viewer is built-in, as are a number of original desktop icons.

#### **GERMAN TO ENGLISH 3**

FLOPPYSHOP • DISK NO: UTL.3766 • £2.50 • MEMORY: 0.5MB • SHAREWARE • FALCON-COMPATIBLE

**IN BRIEF:** It's no secret that the majority of quality ST packages come from Germany, and that includes public domain and shareware. *German To English* is a utility designed to help out with the tricky process of translating instruction files by taking any German text and attempting to turn it into coherent English. True, many other programs claim to do a similar job but the

File Dictionary info

German To English Translator #3.8 by Carlos Bareta (18-Ray-1993)

File: OKTRELL.TR Vards: 8/514 BX Lices:152 Free Remary: 2668858

Translating file... Please wait

Informations globales:

Done: 808222 words in 8:80:04 at 82783 words/min
Dictionary m\*881 M.-10.M.625

Linfornations concerning the tent:
Line n\*77......

Percentage: 18.89

A graphical display shows how much of the text remains to be translated and also gives an indication of the success rate. thing that makes this one special is a truly gigantic dictionary, containing over 26.000 words.

The whole kaboodle is fully GEM driven and it's just a case of choosing a text file and watching the progress box. When the process is complete, the English text is displayed in a window with any untranslated words highlighted in red. One or two crashes were experienced when running on the Falcon, but it only seems to occur when more than one file is translated per session.

**ST REVIEW COMMENT:** "There are plenty of translation programs on the market, but unlike most *German To English* is a complete solution. You get a whole disk full of dictionary which includes a large amount of computing jargon."

0000

Untranslated
words are
displayed in
red and
can be added
to the
dictionary
with a
simple click
of the mouse.

#### **ASTUBANK**

### TUMBLEVANE PDL • DISK NO: UTA.057 • £1.50 • MEMORY: 0.5MB • SHAREWARE

**IN BRIEF:** Are you the sort of person who never knows how much money you've got in your bank account until the statement arrives at the end of the month? Then perhaps it's time to take the risk factor out of using your cheque book by installing *Astubank*.

A STOS (read slightly tacky) menu screen fronts things up and from here you have the option to allocate money, print statements, analyse a bank account and so on. Full on-line instructions are included and once you've discovered that <e> bails you out of any dialogue box, it's quite easy to use. The program is quite heavily keyboard based, but if you'd rather stick to the mouse characters can be clicked by pressing the right button.

Be careful when you install Astubank. The program only runs from a write enabled disk and starts by asking for a blank floppy, which it then formats. It's the easiest thing in the world to hit <space> and wipe the program disk...

**ST REVIEW COMMENT:** "There are better general purpose accounts programs available in the public domain, but for simple money management *Astubank* is well worth a look. Ignore the lacklustre interface and it's a very capable program."

000

Bask Accounts	S. Honey In/Die C.Card	Times, and the	AstaBank
Bidard Scenaries	Mines Botifus C.Cord	inelysis Inquira	Today EX.18.95
C. Mialgris Accounts	Illocate Namey	For Engine	Last 81-18-55 Start 88-88-88 End 88-88-88
Rutametic Pots	Dellocate Mosey	Prior Statements	DESTRE MODESE
E. Leus Details	thock Statements	View Messages	TO SELECT OPTION
Instructions	Pers tole / fullt	Dieu/Clear Oxings	FOR SYSTEM 1870

Astubank is not the most powerful accounts package available, but it's ideal for simple money management. A simple interface fronts up the program and figures can be entered via the mouse if need be.



#### **QUICKBBS - ST**

FLOPPYSHOP • DISK NO:

COM.3895 • £2.50 • MEMORY: 1MB

SHAREWARE
 HARD DISK RECOMMENDED

**IN BRIEF:** Don't worry – *QuickBBS* is not "yet another comms program" but in fact a piece of software that allows you to set up a BBS on your ST. All you need is a modem, a gargantuan hard disk and plenty of patience.

In terms of power, *Quick* is a heavyweight; it features unlimited file areas, powerful message handling and full Fidonet compatibility amongst many other things. The main problem with this type of software is usually getting the thing up and running, but even this aspect shouldn't cause too many problems, thanks to the installation program and acres of superbly written documentation. In order to put your BBS on-line however you will need a "key" from the authors – a 60-day taster is free, while an unlimited version costs around £50.

**ST REVIEW COMMENT:** "Setting up a bulletin board is never an easy task, but *QuickBBS* is probably the best software to do it with. The documentation is truly excellent and you should be up and running in days rather than weeks."

#### 00000

Maintaining the board is relatively straightforward and the stout manual is always on hand to help out if you get stuck.



#### TOP TEN UTILITIES

1 LET 'EM FLY • FLOPPYSHOP • DISK NO: UTL.4140 • £2.50 • MEMORY: 0.5MB • SHAREWARE • FALCON-COMPATIBLE

A superb AUTO folder utility that improves the ST's GEM interface no end. All alert boxes are fitted out with keyboard shortcuts and it allows most dialogue boxes to be dragged around the screen at will. To top things off, it's fully compatible with the Falcon and MultiTOS.

#### 2 PINHEAD 2.1 \* NEW AGE PDL \* DISK NO: BY NAME \* MEMORY: 0.5MB \* SHAREWARE

When it comes to loading programs, TOS 1.02 is extremely inefficient. *Pinhead* is a small software solution that lifts loading speeds to a more acceptable level – in fact it's faster than TOS 1.04 in most cases! Incompatible programs can be listed in the configuration file in which case *Pinhead* will disable itself automatically.

3 GERMAN TO ENGLISH 3 • FLOPPYSHOP • DISK NO: UTL.3766 • £2.50 • MEMORY: 0.5MB • SHAREWARE • FALCON-COMPATIBLE

Translation of German documentation files need never be a problem again with this program on your hard disk. The results can tend to resemble Pidgin English more than anything, but at least it helps to get the gist of things and it copes with a good range of computer terms.

4 MEGA DEPACK • GOODMAN INTERNATIONAL • DISK NO: ST FIX
• £1.95 • MEMORY: 0.5MB • PUBLIC DOMAIN • FALCON-COMPATIBLE

Many Falcon compatibility problems can be traced to the use of TOS 4-unfriendly packers. This utility allows a number of file formats to be decrunched and saved in their "raw" format, thus curing the problem. Clever huh?

5 TERADESK 1.36 • GOODMAN INTERNATIONAL • DISK NO: GD.2120 • £1.95 • MEMORY: 0.5MB • FREEWARE • FALCON-COMPATIBLE

If you fancy the benefits of the TOS 2.06 desktop without the outlay, *Teradesk* is the program to go for. It offers a degree of speed that can't be approached by Atari's own offering, runs in all screen resolutions and only occupies a measly 180Kb of memory.

6 FIX GIF • FLOPPYSHOP • DISK NO: F.3935 • £3.00 • MEMORY: 1MB • FREEWARE • FALCON ONLY

There is nothing more annoying than downloading a huge GIF file only to find that it can't be read by any ST package. Fix-GIF solves the problem – it understands almost all varieties of the format and saves out a squeaky clean file that can be decoded easily by most programs.

7 QUICKBBS - ST • FLOPPYSHOP • DISK NO: COM.3895 • £2.50 • MEMORY: 1MB • SHAREWARE • HARD DISK RECOMMENDED

Fancy trying your hand at running a bulletin board? *QuickBBS* is a complete software solution that is used by a number of dedicated ST boards in the UK. It's relatively easy to install and comes complete with copious amounts of well written documentation.

8 DESKTOP PATTERN • FLOPPYSHOP • DISK NO: UTL.3882 • £2.50 • MEMORY: 0.5MB • PUBLIC DOMAIN • FALCON-COMPATIBLE

TOS 2.06 improved the configurability of the desktop considerably, but the number of available patterns is still a bit lame. This handy desk accessory allows the full range of VDI fills to be used, including tiles, crosses and dozens more besides.

9 DISK LABELLER • FLOPPYSHOP • DISK NO: UTL.3882 • £2.50 • MEMORY: 0.5MB • PUBLIC DOMAIN • FALCON-COMPATIBLE

Labelling disks is a pain in the backside, but this utility removes some of the pain from the chore. It automatically searches any disk and prepares a correctly sized label containing all of the files it finds.

10 DELETE BAK • GOODMAN INTERNATIONAL • DISK NO: GD.1895 • £1.95 • MEMORY: 0.5MB • FALCON-COMPATIBLE

A truly precious utility that purges a hard disk of space-wasting BAK files. The whole process is automatic and the only input required is confirmation before each file is trashed. Especially useful if you use a program like 1st Word Plus which saves a back-up file regardless of whether you want one or not.

# New Age PDL

#### THE BEST FOR ST AND FALCON 030!

#### THE ATARI FALCON

At New Age PDL we are supporting the new Falcon 030 101%. We currently have a huge stock of Falcon specific and enhanced software all on High Density (1.44 meg) disks. We also fill these disks to capacity wherever possible to give you the best possible value for money. We now have a dedicated Falcon catalogue containing loads of free software including utilities, demos, music and a game. This catalogue is COMPLETELY FREE to new customers with your first Falcon order - just ask for it.

#### **ALL FALCON DISKS** £1.75 EACH ONE FREE WITH **EVERY 4 BOUGHT!**

#### **FALCON ART & GRAPHICS PROGRAMS**

- POV Raytracer, fully zipped, expands to 3 meg of hard drive spacel Birdy 2 Animation (4 meg+), very cutel Cyrel Polette Master demo. Fractal DSP, Fractal Zoomers, IFF, GIF, RAW & TGA viewers, Bit Camera for allering raster images, Speed of Light 2.6, F-Paint, Chagall demo,
- FALC 16 Lexicor demos (zipped): Chronos 1.2, Pheonix 0.91, Prism Paint 1.0, FALC 37 Fractal Playtime, Gemview 2.48, Delmpaint, Gix Git, Binaris 2.0 + more! FALC 95 Geotech landscape generator, Neochrome, Photo Studio demo + more! FALC 98 Chloe demo, Overlay demo 1.03 (zipped), Pixart demo 1.02. FALC 102- Raystart demo 1.1, View XGA, IMG converter.

#### **FALCON PICTURES & ANIMATIONS**

- FALC 31 Temptation! The first disk of an EXCLUSIVE pack of JPEG pictures of gorgeous girls. Excellent quality pictures and the three disk pack contains no less than ninety pictures! Yes 90! Disks 2 & 3 on FALC 32 & 33.

  FALC 34 The Chippendale Auditions. This time a disk of gorgeous blokes!

  FALC 38 FLI Animations: AS Lamp, Balloon, Bart, Glass, Hands, Bounce 2.

  FALC 39 FLI Animations: A3DS, Apple, B Ball, Bugs Bunny, Chubb, Cone, Tigercat FALC 85 Startrek Pictures JPEG format 1.27 pictures in all.

  FALC 87 Boat Pictures in JPEG format. 43 pictures on all varieties of dags.

  FALC 89 Animal Pictures the first of five disks of all sorts of mammals. JJPEGS).

  FALC 99 Car Pictures in JPEG format Ferraris, Porsche's, Lambo's, Mercedes etc.

#### **FALCON DEMOS**

- Cebit '93 (RGB), 1600x600, 3DTT, Paragon, Convention (RGB Superb!).
   Grotesque (Excellent!), Gourad, Speeder, Plasma 30 & 50, Intel + more!
   Morphing demo requires 2 Meg memory + hard drive space. + 3 more!
   Left Donut by Griff (RGB), EKO (RGB Outstanding music!), Big Digi.
   When Dreams Become Reality (RGB), Warum (RGB), Inconvex (RGB).
- FALC 96 · When Dreams Become Reality (RGB), Warum (RGB), Inconvex (RGB), FALC 97 · Fuji Ray animation · zipped requires 2 meg memory + hard drive space.

#### **FALCON MUSIC RELATED PROGRAMS**

- Fortune for creating cites, Protracker 2, TCB Tracker, Desktracker 1.11.

   Winrec 1.35 (D2D), Wincut for editing Winrec samples, Hardchor (D2D).

   Startrek Cites for Fortune, Dame Digital Audio Multipayering Editor.

   System Audio Manager 1.1 assign samples to events, Digitape 2 demo.

   49 Wav samples for System Audio Manager.

   Another 41 Wav samples for System Audio Manager.

   Protracker 50Khz modules: Come & Get me, Pugsy, Tripout, Hardcore etc.

   As above: Freudian Dreams, Goodbye, Harry, Intro, Journal + 5 more.

   As above: Watch Your Bass Spin, Boom And She Cums, Fin + 4 more.

   Willizelk's Huse sound Javes racorpm. Zinged exprands to 2 mar.

- FALC 94 Mjuzakk Huge sound player program. Zipped, expands to 2 meg

#### **FALCON GAMES**

- FALC 21 Humans Demo disk 1. Zipped, expands to 3 Meg. Disk 2 on FALC 22.
  FALC 35 Nethack 3.1.1 2 Meg memory+. Brilliant dungeons and dragons game.
  FALC 103 Oxyd (excellent!), Des Lasers et Des Hommes (3D shoot em up), Masters of
  Chaos (Dungeon Master clone), Tron, Ishar Editor, Mario Kart demo.
  FALC 104 Spacola (RGB) great space shoot em up, Modris (RGB) crazy Tetrus!,
  Vertical Mayhem (RGB) nice version of Columns.

#### **FALCON UTILITIES**

- FALC 2 - Falcon Boot 1.2, Backward 2.23 (ST emulator), New Depack, Text Files,
- raicon Boot 1.2, Bockward 2.23 (5) emiliator), New Depack, Text Fries, Desk Copy, Deskpic 1.05, Sysinfo, Multi Dialogue, DC Xtract 2.1, Revive. 45 assorted MiN17/MultiTOS utilities + extended colour icons. X Control 1.2, Clock 2.0, Edison screen sover, Mini FS 0.55, Magic Boot. RDE 3.1, Toswin 1.4, Lha 2.22, Zoo 2.1, Zip 2.3, Gem Bench 3.25, Good Backup 1.13, Boot Init 1.1, Ecopy 1.5, Fcontrol, Shouf 1.3. Emacs 3.11, Everest 1.5, KM Term, Atomik 3.5, X-Menu 1.3, Profile 1.43, Rezfooler (run RGB stuff on VGA monitor), Fullres 1.01, Swabs. FALC 36

#### THE ATARI ST/STE

New Age PDL in now in it's third year of business supplying top quality ST/E software. We now have over 1300 disks of some of the best PD, Shareware and Licenceware to suit all tastes. Just look through our advert to get an idea of the huge range that we carry. Our disk based catalogue describes every single program in detail, has a beginners section and is very easy to use - it's also COMPLETELY FREE to new customers! Just ask for it, there's no need to send any disks or SAE's. If you are an existing customer and you would like an update then send back your disk with a stamped SAE.

#### HIGH RESOLUTION GAMES

- GAME 1 Anduril, Eliminator, Galaxy, Gilgalad, Mini Golf, Bubble, Runner, Space War, Tetris, Play Thing, Once 'A King.

  GAME 8 Diamond (Boulderdash), Invaders, Macpan, Megaroids (Asteroids), Minefield, Missile, Murray, Solitair, Spreng.

  GAME 28 Pyramid, Escape, Sokaban, Cube World, Battleships.

  GAME 30 Air Traffic Control, Go-Boord, Munchers, Pong, Puz Puz, Trivia, Go-Up.

  GAME 33 Bola (Excellent breakout game), Super Breakout, Baseball.

  GAME 34 Pork 1 & 2 spool Zark type adventure games, Enchanted Realms.

  GAME 35 Net Hack V2.3, Scribble, Sherlock, Zarge, Checkers.

  GAME 39 Eamon Fantasy Role Playing Kit, DDST dungeons and dragons.

  GAME 30 Jeopardy, Cluesa, Airline Manager, Locomotive, Bandwurm, Hextris.

  GAME 76 Hack & Slay Construction Set, Chess, Macth-ti, Crossward Editor 2.

  GAME 112 Risky Construction Set, Rouselte, Yatsy, Backgammon, Poker, Pai Gow.

  GAME 168 Napolean a 'Risk' style game of war and strategy.

#### **COLOUR GAMES**

- A Question of Snooker, Pinball, Devestator, Roll n Nudge, Ranger. GAME 11

- GAME 11 A Question of Snooker, Pinball, Devestator, Roll in Nudge, Ranger.

  GAME 88 Squidge, Fruit Machine, Pin Game, Rocket Ball.

  GAME 78 Popeyed apop music game with an adult theme.

  GAME 81 Battlescape, Blox Pollitant variation on the Tetris theme.

  GAME 81 Grandad & the Holey Vest Superb animated adventure. I Meg+.

  GAME 94 Hacman 2 (1 Meg+), Dungeons, Wheel of Money 3.

  GAME 104 Blatt A very nice version of Tetris. STE ONLY.

  GAME 105 Infiltration 3D game, Ozone, Atomik Robokid great shoot em up.

  GAME 105 Infiltration 3D game, Ozone, Atomik Robokid great shoot em up.

  GAME 117 Fast Freddy lovely platform game with superb graphics.

  GAME 121 Darklyte great Isometric 3D wor/ strategy game similar to Hero Quest.

  GAME 122 Last Arcadian fly around + blast everything. Hoverjet Simulator MegtGAME 123 Top Trainer (horses), Anarchy Academy wreak havoc in school. Boing.

  GAME 128 Dungeon Lord good Dungeon Master Clone. Arch Mage-shoot em up.

  GAME 131 Glass Buthock of Tharg sove the land from the evil buthock! 1 Meg+.

  GAME 135 Grey Matter difficult brain teaser from DCS, Splat! Picardy, Galactic.

  GAME 136 Choos 1/2 Meg version classic spectrum game converted. I meg on GAME 146.

  GAME 137 Grandad II the sequel to Game 83, comes on 2 clists 1 Meg+. S3.00.

  GAME 143 Brain Damage the biggest, most difficult brain teaser yet form DCS.

  GAME 147 Freaked Out nice puzzle game. Shift-it [1 Meg) another good puzzle.

  GAME 150 Course Angler 1.02 go tockle fishing on your ST!

  GAME 151 Sim Pigl a brilliant pig form simulation Like Sim City. & Sim Earth.

  GAME 153 Wormhole nice vertically scrolling shoot em up with slick graphics.

  GAME 154 Midi Zap multi-player asteroids. A Highly Suspicious Aquarium.

  GAME 155 Three Realms of Suspicion STAC adventure. Spaceball like lee
  Hockey.

  GAME 157 B17 bomb the building, F-16 very good flight game, 8 missions.

- GAME 155 Three Realms at Suspicion STAC adventure. Spaceball like Ice Hackey.

  GAME 157 Both he building, F-16 very good flight game, 8 missions.

  GAME 158 Viking Ill shoot em up/strategy game. Demon but like Xenon.

  GAME 162 Baby Mugluck platforms + ladders, Entombed more platforms!

  GAME 163 Theme Park Mystery, Combat kill everything!, Summaria.

  GAME 163 Theme Park Mystery, Combat kill everything!, Summaria.

  GAME 164 The Obscure Naturalist STAC adventure with lovely graphics. 1 Meg.

  GAME 165 Quiz Master quiz that actually has answerable queshons! STE only.

  GAME 166 Nirvana platforms, Pure Logic, Maze, Chain Reaction columns.

  GAME 169 Megaline four player Tran/Light Cycles, Insectoid, Cops n Robbers.

  GAME 170 Magic Tomb (1 meg+), Hysula great new 3D CK game.

  GAME 171 Oxyd (1 meg+) superb puzzle/strategy game, Duck Dash.

  GAME 172 Boffin Brothers the best Trivia game yet! Excellent presentation!

  GAME 173 Loboty Invaders uses hardware scrolling, stereo sound. STE only.

  GAME 174 Bludgeon 1.1 a fantasy role player with full colour graphics.

  GAME 177 Fatemaster superb arcade adventure/dungeons and dragons.

  GAME 178 Argon, Out, Codename Bomb, Pyramid, Disk Hunt, Sirtet, Turbo, War Jeep, Plumber, Picker, Planet Man, Uboat, Ypsilin 1.3 games!

  GAME 179 Asteroid, Bang 3, Battle, Bellum, Guiz, Blaster, Chunks, Europe, Explode, Fuzzball, Gems, Invaders, Megaroids, Micro, Octopod, Othello, PacMan, Plant, Rockfoll, Tanx, Tennis, Wall Street, Zappy.

  GAME 180 Mystic Well, Deep Lair, Football, Harris Goes Skiing, Hounted House, Invaders, Jumpster, Rocm, Stoneage Deluxe, USA, Zyxm, Firestorm.

#### **BUDGIE GAMES - £2.75 EACH**

- BUGAM 83 Cyberstorm, a very slick Defender game, really fast!
  BUGAM 89 Horse Racing Simulator for 1 to 5 players. Buy/sell and bet!
  BUGAM 100 Clad Hopper lovely version of Manic Miner from the 8-bit days.
  BUGAM 104 Jetpack another faithful clone of a classic Speccy game.
  BUGAM 113 Football Tactician tormerly a £20 release! Excellent!
  BUGAM 120 Dungeon traditional hack & slash game written in Talespin.
  BUGAM 121 Super Scramble take a trip to the 8-bit days with this shoot 'em up.
  BUGAM 122 World Cup the latest Football Management game from Budgie UK.

#### POWERFIST GAMES - £3.00 EACH

- POWER
- POWER 2 POWER 3
- Snott 93 previously commercial playable platform game. I Meg+(512 on POWER 11).
  Ghalfa One four levels of alien blosting chaos!
  Seven Galaxies extremely slick shoot em up, one of the best so far.
  Hunchy, 1066 go back in time with some artillery for this classic!

- POWER 5 Deluxe Nostrum great flip screen arcade adventure. 1 meg+.

  POWER 6 Deluxe Nostrum the 1/2 meg version.

  POWER 8 Power Cut fly-around-blast-em-up with 25 power bases to destroy!,

  POWER 9 Lord Ramsey in the 25th Century great carbon-style coper.

  POWER 13 Location Universe 3D escape tour taxing levels of this brill 3D game.

  POWER 14 Castle Capers wonderland platform game set in a hounted castle.

  POWER 15 'Ees Lost His Marbles! Huge adventure written in STAC.

  POWER 16 Freaked Out 2 the sequel to the great PD puzzle game.

#### **ADR GAMES COMPILATIONS**

can be fitted onto one disk and then put them onto a nice menu so that you just have to press one button to load them. These disks represent outstanding value for money at U.S.O. each!

ADR 1 - Galaxion. Gray 24. Kirber Plane

- ADR 10 -

# U each! Galaxion, Grav 2+, Kubes, Plop, Spacewar, Mega Depack 2.12. Balls, Violence, Kid Kong [1meg+], Hoppy Pac Worm, Llamatron. Grandad (1meg+), Grandad 2 parl 1, Critical Mass, Turbo. Grandad 2 parl 2 (Both parts needed), Prensonum +. Rush 2, H-Mec 2 (STE), Ozone 2, Blob Race, Breakout +, Atomik 3.6. Super Dark Pearl (1meg+), Operation Gorfield (STE), Nirvana (trained), Pacmac (STE 1meg+), Teserae.

The most up-to-date football strategy game ever! Yes, all the program data is updated every week! F12 puts you in complete control over every detail of your game plan – change tactics, make substitutions, adjust tormation, mark players, inspect possession at any point in the game but watch out for the first ever real referee intervention! Up to 46 players, a massive database with complete details of every match going back 20 seasons. You'll never want to play another football game after Football Tactician 2!

**FOOTBALL TACTICIAN 2** 

£22.95

#### **ART & GRAPHICS**

- A disk full of 23 miscellaneous utilities including viewgif 1.2.
   Crackart 1.36 latest version of the best ST art packaget 1 Meg+.
   Gemview 2.48 new version of this superb viewer/converter.
   PAD 2.4 English version of this high res drawing package. 1 Meg+.
   Paintshop Plus 2.03 A commercial quality drawing package.
   Paintpot an ex-commercial painting package which was £15.00
   Templation! Volume 1 fine first pack in a whole new range of top quality pictures of tempting girls! Two versions (please state which) one for STFM and one for STE which takes advantage of a 32,768 colour pallete! EXCLUSIVE to New Age PDU Ten crammed disks at just £12.50. ART 1 ART 128 ART 157 ART 172

#### DEMOS

- DEMO 339 DEMO 336/337 -DEMO 335 DEMO 328 -STAX Hat Keinan Plan Demo. Traou'n Int Ket Bet Graet Ben Breman (2 disks) 1 Meg+ £3.00. Reality Is A Lie demo 1 Meg+.

- DEMO 328 DEMO 325 DEMO 323/324 DEMO 320-322 DEMO 316 DEMO 311-313 DEMO 311-313 DEMO 276 DEMO 276 DEMO 270-272 DEMO 264 DEMO 258 DEMO 251 DEMO 251 DEMO 251 DEMO 251 DEMO 242
- Reality Is A Lie demo 1 Meg+.
   Ambience Demo By Chaos.
   Perpetual Dawn Demo. 1 Meg+.
   TIMM Megodemo. 2 disks. £3.00.
   Froggies Over The Fence 3 disks. 1 Meg+. £4.00,
   Grumbler In a Ruffling Season Demo.
   Coding So Far Demo. 2 disks. £3.00.
   Relapse demo -3 disks. STE Only! £4.00.
   Ecstocy 1, Ecstocy 2 brilliant STE demos.
   E603 a great STE only demo by Percy of Light.
   Dreamzone the latest megademo from the Wild Boys. £3.00.
   The Omikron Megademo takes up 3 disks! 1 Meg+. £4.00.
   The Omikron Megademo takes up 3 disks! 1 Meg+. £4.00.
   Brutal Techno Fantastic STE and 1 Meg only demo.
   Brutal Techno Fantastic STE and 1 Meg only demo.
   Great Techno Compilation 5 brilliant pieces of techno music.
   Music Dream II 9 superb 50Khz tunes by E.L. STE only

#### SOUNDTRACKER MUSIC

- TRAC 115 2 Unlimited Rock, Lost Forever, Moonchild, Techno '93.
  TRAC 114 Acidpan, Delight, I Feel Love, No Limit, Popcarn, The Scene, 1993.
  TRAC 113 Boom! And She Cums! Do Ya Trust Me? Know What To Say, STE only.
  TRAC 111 Empty Spaces, Taik yor Tym, Listen 2 The Rhythm, Hardcore. STE only.
  TRAC 110 Midnight at Noon, Watch Your Bass Spin, Hardcore Hypno 4. STE only.
  TRAC 105 Alright, Daft Trip, Juicy, Moody, Two, Mod 3 (Techno Tunes).

#### **WORDPROCESSING (ANY RES)**

- ST Writer Elite, EDI Text, Zap ST, ST Page, Typist, Desk Accessories.

  Mail Merger, Spell Check, Large Printer Maker, Count, Double, Convert.

  Font Master Deluxe (High res) a kind of DTP program in German.

  First Word + tools, Grammar checker demo, Spell Binder, Text Filter.

  Calamus Demo, no save function but you can print. High Res only.

  Redacteur 3 demo contains everything except for the save function.

  DB Writer 1.4 slick document processor with spell checker & mail merge built in plus all the usual functions. High Res only.

### £1.50 EACH

Unless otherwise stated

# New Age PDL

#### **UTILITIES (ANY RES)**

Startgem, Head Start 1.1, DC Clock, Disk Checker, Hard Disk Utils, Ram Disks, Hack 'n' Copy, Turtle 3.0 (HD backup), Megaformat, Memory Test. ST Almanac, Class 3.0 - combinaton spreadsheet/database for teachers, Disks, Hack 'n' Copy, Turtle 3.0 (HD) backup), Megaformat, Memory Test.

UTIL 3 - ST Almanac, Class 3.0 - combination spreadsheet/ database for teachers, Treesaver - prints several pages on one to save space - good for long docs.

UTIL 4 - Pools 2.5, ST inil 3.4, Switcher - loads pragrams faster, 20 DC utilities.

UTIL 5 - F-Capy, 3, DC Showit, Desk Manager, Disk Scan, Mono Emulator 5, Spool, DC Stuffer (loads 32 accs), Speech Symthesiser, Mouse Accelerator.

UTIL 6 - James The Butler, London Phone Codes, MenuSYS, Pinhead, Super Calendar Batch Startup, Auto Sort, Postmortem, No Bombs, E-Disk, 9 Quick Utilities.

UTIL 12 - Jam Packer 4, Wind-XES (Modulator control panel), Satellite 4.01, Clock Set.

UTIL 13 - German to English translator, fast Print, DC Salvage, MiNT, Maccel 3.0.

UTIL 14 - Printer Drivers inc Canon Bubblejet, Quime Daisywheel, Brother + Epson,

UTIL 15 - Calculator, D-Copy 3.08, Directory Printers, Guardian Virus Detector, Label Maker, Recover, Sector Editor, Virus Die, CUI, Diary, Reboot, Mousetrap,

UTIL 15 - Canmeleon - loads and unloads accessories without having to reboot, Sticker 3.0 (mono only), Definitive File Selector, Super Virus Killer, Benchmark.

UTIL 19 - Your Second Manual, Jokes, GDOS info, Bombs info + several magazines.

UTIL 35 - Cheetah 1.1 (high speed copying util), Rainbow TOS patches, Unarj 2.2.

UTIL 38 - Printer Drivers inc: KXP 1124, Star LC24, NEC Pinwriter, Brother, Canon, Citizen, HP Deskjet, Oki, Quime, Taxan, Toshiba, Riteman, Atari.

UTIL 40 - Loads of packers inc: Atomik 3.5, Automation 5, Dragon 3, Fire 2, Ice 2.4, Pompey 1.9, Speed Packer 2, Branch Always Packer. + Multi Depocker 1.5

UTIL 42 - Intro Maker - mix pictures, sprites, scrolls and music together. Colour only.

UTIL 51 - Form Finder 2.2 - horse racing predictor which is easy to use. Colour only.

UTIL 52 - Revenge Doc Displayer 3.0, Wordfinder 3.0, Desktop infoonfigurator.

UTIL 53 - Spectrum Emulator 1.2 - un Speccy agmes - includes Hobbit, Manic Miner UTIL 59 - Neodesk patches - upgrades 3.01 to 3

#### **BUSINESS (ANY RES)**

BUSI 1 - Invoice And Statement Generator demo, Sales Controller - High Res only.
BUSI 2 - Sheet 2.0, Dbase One, First Base 1.6, Home Budget Template.
BUSI 4 - Opus 2.2 - brilliant spreadsheet. 1 Meg+.
BUSI 5 - WG Data, 5T Sheet, Visi Clone - three more spreadsheets.
BUSI 6 - Double Sentry Book Keeping System, Address Book.
BUSI 7 - Astubank 1.1 at - complete home accounts system - colour only.
BUSI 8 - G-Base - a graphical database designed for importing graphics. Colour only.
BUSI 11 - Compact Office Management Program 2.05 - for any small business, loads of features.

#### **MUSIC & MIDI**

MUSIC 1 - Noisetracker 1,5 - a popular soundtracker creator with samples & source.

MUSIC 2 - Samples disk 1, works with mast soundtracker creators.

MUSIC 7 - Hacker voice sets and songs for use with Quartet.

MUSIC 9 - Midi Magnet, Chard Master, Keys KMP, TX81z, Satellite (High Res only).

MUSIC 11 - Arpeggiator, Zeppelin, MIDI Beat, Project, Jukebox, MKS-50 - any res.

MUSIC 12 - Henry Cash Sequencer, Composer - any resolution.

MUSIC 13 - Drum Patterns for Cu-Base in standard MIDI format - any resolution.

MUSIC 13 - Drum Patterns for Cu-Base in standard MIDI format - any resolution.

MUSIC 22 - Alchemie Junior 2.2 - sequencer with real-time, multitasking etc. High res.

MUSIC 23 - Sound Merlin - good ex-commercial program, Mozarts Dice Waltz compose music without musical knowledge, High res only.

MUSIC 24 - Octolyser 8-track tracker - STE only, Protracker 2.1, YM Tracker.

MUSIC 25 - DR T's Omega II demo of their amazing new sequencer. 1 Meg+.

MUSIC 26 - PSS Utilities disk, loads of programs including patch editor, librarian etc.

MUSIC 27 - Casio CZ sounds, 32-track sequencer, Kawai K1 editor, MIDI menu.

MUSIC 29 - Kawai K1 synth sounds.

MUSIC 29 - Kawai K1 synth sounds.

#### **EDUCATION**

EDUC 1 - Kid Music, Kid Notes, Kid Piano, Kid Puzzle, Kid Graph, Rebus Writer.
EDUC 2 - Kid Grid Z, Kid Mixup, Kid Publisher, Kid Sketch, Kid Story, Kid ABC.
EDUC 6 - Moths Made Easy, Kid Shapes, Kid Shapes Plus, Roce Cards.
EDUC 7 - Michaels Big Adventure - colourful graphics, easy to play. Age 8+.
EDUC 9 - Bodyshop, Computer School 2 & 3, Butlerfly in the Park.
EDUC 12 - English Conjugation System, Pure Logic, Phonics, Key Capers.
EDUC 16 - Franglais 1 & 2 - French Tutors, Me First 2.0, Numbers, Slimming.
EDUC 18 - Spanish Verb Tutor, World at Risk, About the House, Perfect Match.
EDUC 9 - Computer School 4 - tests reflexes, memory, logic, coordination etc.
EDUC 20 - Easter Egg Hunt - pleasant adventure for 7-12 yrs without violence etc.
EDUC 21 - G.C.S.E. Higher Moths Grade Tutor, Franglais 3 - French Tutor.
EDUC 22 - G.C.S.E. Chemistry Tutor - all you need to attain grade 'C' or above.

#### C.I.A. WORLD FACTBOOK

Four disks crammed with information about the world, covering 247 nations and their populations. An absolute mountain of knowledge useful for research. Also covers weights and measures and contains a complete Chemistry Reference Book. Amazing!! EDUC 23-26.

#### £5.00

 Mastertime - brilliant time tutor, Simple Cinema, Weather Time, Human.
 1900's USSR - a very good interactive learning system.
 Sample Time, Picture Time, Add Up - great learning programs just for kids.
 Math Circus, Ellie Mouse Colouring, Piggy Bank, Seaside - more kids programs.
 Benjamin's ABC - teaches the alphabet using speech and pictures.
 From Picts to Parliament - a textual and graphical look at British history. EDUC 27 EDUC 31 EDUC 33 EDUC 35 EDUC 36 EDUC 37

#### SHOESTRING EDUCATION

SHOE 1 - Robot Attack - tests children on their times tables. £2.95.
SHOE 2 - Moon Letters - a nice spelling type game. £2.95.
SHOE 3 - Picture Mix - Age 6+ the aim is to recreate a mixed-up picture. £2.95.
SHOE 4 - Robot Words - a friendly hangman type game for kids. £2.95.
SHOE 5 - Alphabet Mix - like SHOE 3 but with words instead. £2.95.
SHOE 6 - All Blocked Up - A really good maths/shoot em up game. £2.95.
SHOE 7 - Word Race - win races by spelling words correctly. £2.95.
SHOE 9 - Maths Fun 1 - a nice maths game for children. £2.95.
SHOE 10 - Mini Boggle - a good version of the classic game of boggle. £2.95.

LANG 1/2 - Sozobon C Compiler release 2. Includes documentation, shell etc. £3. LANG 3 - C Source code, loads of routines including documentation.

#### **GNU C++ COMPILER 2.1**

This five disk set is archived and will need to be unarchived to a hard drive before use. It also requires at least 2.5 meg of memory. This is intended as a developers version - ie not for novices. LANG 5-9.

LANG 11 - GFA Basic programs, includes runner program. ST Basic 1 programs, LANG 13 - Professional GEM guide - 17 chapters of tutorial with C source.

LANG 16 - STOS Tutorial and various Basic programs.

LANG 24 - C Adventure Toolkit - the very best adventure creator available.

LANG 27 - GFA Basic v 2.0 - GFA Expert - a nice GFA Basic tutorial.

LANG 32 - STOS Trocker - adds a new set of STOS commands for Soundtrocker.

LANG 33 - Coronado Enterprises C++ Tutorial 2.0 - 12 chapters + source.

LANG 33 - Pascal Compiler, includes linker, library files, shell + programs.

LANG 36 - STOS Extensions: Missing Link, Misty, Blitter, MIDI, STE, + 7 more!

LANG 37 - STOS Sottware pack 1 - millions (almost!) of routines etc.

LANG 39 - The complete STOS source code to Pandora's Bax.

STOS 9 - The latest issue of STOSSER disk magazine, tutorials, articles, reviews.

BUPRO 2 - 68000 Programmers Library - hundreds of routs for games. £2.95.

BUPRO 16 - ST-68K Reference 3 - includes full data on ST internals, excellent. £2.95.

#### **BEGINNERS GUIDE TO** STOS BASIC

This is a compete programming course for all ST/STE's consisting of a 618 page, ring bound course manual plus two double sided disks with over 190 programming examples! 26 chapters will take you through step-by-step how to create shoot em up's, art programs, junior educational programs, GCSE much more. Recommended retail price is £39.95 pius postage but we are doing it for an amazing £29.95 plus postage but we are doing it for an amazing £29.95 plus postage [£3.00 UK only]. Read the box below for details of our unmissable EXCLUSIVE software mega-pook.

£29.95

#### STOS PD SOFTWARE **MEGA-PACK**

This is a collection of seven double sided disks seeded to see especially for their value to STOS programmers. We are STOS programmers of the Beginners Guide to STOS Boss at the amazing price of just £6.95! This pack consists of LANG 25 at 37, GAME 19 & STOS 7, 8 & 9 which contain an upgrade to version of STOS, tons of STOS extensions, mountains of source code including several complete games and the three latest issues of STOSSER magazine which are crammed to the brim with articles, hints & fips. tutorials, routines and many freebies. NOT TO BE MISSED!!

£6.95

This pack is only available to customers of the Beginners **Guide to STOS Basic** 

#### OTHER COMMERCIAL PRODUCTS

Eazy Text Plus DTP Eazy Text Professional DTP (1 Meg+)
Eazy Text Professional Vector DTP (2 Meg+ & HD & Speedo GDOS)
Eazy Text Professional Vector DTP (2 Meg+ & HD & Speedo GDOS)
Eazy Text Professional Vector DTP (2 Meg+ & HD & Speedo GDOS)
Eazy Text Professional Vector DTP (2 Meg+ & HD & Speedo GDOS)
Eazy Text Professional DTP (1 Meg+)
Eazy Text Professional DTP (1 Meg+

IMPrint, same as above but for colour printers For full details on any of these products just give us a call!

#### **POSTAGE RATES:**

UK: FREE EUROPE: 15p PER DISK REST OF WORLD: 50p PER DISK

FREE ST CATALOGUE WITH FREE SOFTWARE FOR NEW CUSTOMERS **UPON REQUEST** 

#### PLEASE RUSH ME THE FOLLOWING DISKS:

DISK CODE	PRICE (£)
CLID TOTAL 1 (O)	
SUB-TOTAL 1 (£)	

ST CATALOGUE FALCON CATALOGUE TEMPTATION 1 STFM (£12.50) ......
TEMPTATION 1 STE (£12.50) ...... ATARI ST MACHINE CODE (£17.95) IMPRINT MONO (£9.95) IMPRINT COLOUR (£13.95). SUB-TOTAL 2 (£)

Telephone .....

SEND YOUR ORDER TO: NEW AGE PDL (DEPT STR9), P.O. BOX 30, LEIGH-ON-SEA, ESSEX, SS9 4AD

### PD ZONE

#### **MOVING PIXELS**

GOODMAN INTERNATIONAL • DISK NO: GF.49 (5 DISKS) • £4.95 ALL IN • MEMORY: 1MB • PUBLIC DOMAIN • FALCON (VGA) ONLY • HARD DISK REQUIRED

**IN BRIEF:** You and I know what a great machine the Falcon is, but the chances are if you've seen one in a shop it's been running that highly original demo – the desktop. Hardly the sort of thing dreams are made of is it?

A group of Australian Atari enthusiasts thought exactly the same thing and have produced *Moving Pixels* to show what the Falcon is capable of in the graphics, business and sound departments. It's supplied spread over five high density disks and all are archived to save space – unpacked it takes a shade under ten megabytes of disk space!

The initial menu contains four pictorial options and clicking on one will display a slideshow with accompanying sound effects on that topic. The productivity button shows *Atari Works* and the desktop, while the music section gives a run through D2D and the specifications of the machine (in an Australian accent!) and so on.

**ST REVIEW COMMENT:** "Moving Pixels is a good demonstration of the abilities of the Falcon, but it's more suited to a shop window than a head to head with an Amiga owning friend. On the other hand, I did want to buy a Falcon all over again after watching this!"





Several example animations are included on the disk, although none go beyond 16 colours

#### **OVERLAY DEMO**

FLOPPYSHOP • DISK NO: F.4257 • £3.00 • MEMORY: 1MB • BANNERWARE • FALCON ONLY

**IN BRIEF:** From day one Atari have promoted the Falcon as a multimedia machine and *Overlay* could be the application to fulfil the software side of the bargain. It's a package designed to play animations in a range of colourful screen modes with sampled sound to complete the illusion of reality.

A tiny control panel sits over an empty screen when you boot up and buried under the GEM style menus you will find a huge range of effects – text can be scrolled across the screen, pictures faded, logos rotated and, oooohh, lots of other exciting things.

Several demos are included to play with and although the prompts are in German the package is reasonably easy to grasp – besides, how many Falcon owners can afford not to speak German these days?

**ST REVIEW COMMENT:** "If you are interested in producing video presentations on the Falcon, the *Overlay* demo should be near the top of your shopping list. It could do with being just a bit smoother, but it's great

fun to play with all the same."


This small control panel heads up the whole program and contains numerous scrolling, fading and animation effects.



#### LASERS AND MEN PREVIEW

FLOPPYSHOP • DISK NO: BY NAME • £3.00 • MEMORY: 4MB • SHAREWARE • FALCON ONLY

**IN BRIEF:** Ask any PC owner to name their favourite shareware game and they will invariably come back with either *Wolfenstein* or its sequel *Spear of Destiny*.



The extra speed afforded by the Falcon means that "Wolfy" style texture mapping is now a possibility on Atari machines

Here's the task that stands before you: a huge dungeon to explore and a whole hoard of nasties intent on stopping you dead in your tracks. and this game is the first to take advantage of that potential.

The plot remains identical to the original and the aim of the game is to wander round a spooky dungeon dispensing with any nasty characters who cross your path. Your hero is controlled with the mouse and the animation is wonderfully fluid throughout. Although this preview only contains one level, it's quite challenging and registering now will ensure that you get the full game as soon as it is released.

ST REVIEW COMMENT: "What can I say? Wolfy is on the Falcon, it's running


in true colour and it's just as fast as the original. The finished product is going to be a real crowd puller, believe me."

The pre-release version uses Wolfenstein graphics but the finished article should be totally original in all but gameplay.



# CUT OUT 'N' SEND COUPONS

Impressed by any of the PD programs on offer this month? Go on – treat yourself by filling in the relevant coupon and using the great British invention of the stamp...



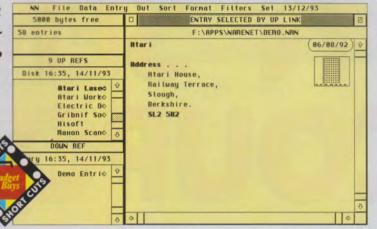
Goodman Int., 16 Conrad Close, Meir Hay Estate, Longton, Stoke-on-Trent, Staffs, **ST3 1SW** NAME..... ..... ADDRESS..... ...... ☐ MOVING PIXELS £4.95 MANDEL £1.95 ST ASS. LANGUAGE 2 £1.95 WELLER TOOLS FOR GFA £1.95 TERADESK £1.95



# SHORT CUTS

Fancy the latest version of UVK, or a solution for your printer problems?

Then read on...



Nicely Gem'd – NameNet's main screen.

PRODUCT NAME	RATING
NAMENET	0000
PRINTER BUFFER	0000
ULTIMATE VIRUS	
KILLER 6.0	00000
EDHAK 3.01	000

#### **SCORING**

All products in this section have a rating out of five stars.

OCCO = An absolute essential for your computer...

GOOG = Great product - well worth investing in!

OOO = Nice item - but you could live without it.

On = Not really - unless it happens to be your cup of tea...

Definite turkey – avoid like the plague!

PRODUCT:	NAMENET
CONTACT:	SYSTEM SOLUTIONS
TEL:	0753-832212
PRICE:	£39.95
RATING:	0000

#### NAMENET

#### **Review by Graeme Rutt**

NameNet is one of a growing number of address managers – unlike the others, which to a man remain in the shareware arena, it is a commercial product sold by Systems Solutions. And although no address manager is going to shake the world, NameNet certainly does it's job well.

Any number of entries may be stored in a file to be looked up at will. Several files can be held in memory at once, allowing you to switch between them with a swift button click. The entries may be attached to one another as either up or down links, shown in their respective windows, and it is possible, for instance, to have a file with two main entries "customers" and "suppliers" both of which link upwards to lists of each type of people. An entry may have many links, so if you both buy and sell with a person you could link the same entry down to both main entries.

An entry consists of many items although only a name and type are essential. The type of entry is shown as both text and a (pretty basic) icon and can be used for filtering. As well as the the standard fields, the comment field can be used for any data and has no size limit – in setting up a file for product registrations, I used this field to store the name, serial number and code word for a customer. Entries are also tied to a number of user-definable terms – for instance, in my file I use "Registered", "Paid" and "Disk Sent" to denote where a customer is in my registration scheme.

Filters can also be set; using either the type or class fields just about any entry may be selected. Once entries have been filtered it is possible to skip through them via the left and right arrows on the main window. Additionally, you can get to a single entry very quickly by typing the name into the window in the top left of the screen.

NameNet also has a third type of link – the crosslink. This powerful facility allows different entries to share addresses and telephone numbers which is very useful if more than one person lives or works at the same address. If they move address just change the master copy and all crosslinked entries will be amended. It is even possible to retain a current address whilst crosslinking to another – great

for keeping both home and business addresses for friends and contacts.

NameNet will output in a variety of formats to any printer as standard ASCII, to Epson printers with formatting or to a text file. A simple double-click outputs the entry on the main screen. There's even a facility to dial an entry's telephone number via your modem – an innovative feature!

Like most good software there are at least two ways – often more – of selecting any operation. The interface design makes for easy mouse-work and the keyboard shortcuts have been intelligently chosen. Perhaps the interface could do with minor improvements graphically speaking as it all looks a little cluttered and doesn't rest easy on the eye, but despite this minor grumble NameNet is a well designed program with many powerful features.

#### PRINTER BUFFER

#### Review by Mike Robinson

One of the major shortcomings of the ST range – TT and Falcon included – is an underpowered printer control integrated circuit which doubles as the sound chip in its spare time! Some machines seem to be harder hit by this problem than others and it can manifest itself in various different ways. Your printer may start printing garbage, or ejecting sheets of paper when you switch off your computer.

This is due to the inaccuracy of the control chip inside the ST and gets worse as the chip

gets warmer. The signal fluctuations eventually confuse the printer



Perfect print

- if your

DeskJet or

Laser printer
is refusing to
print properly,
the Printer

Buffer may be
just the ticket!

this area, some computers may be fine while others just don't want to know.

The problem is more likely to strike if you are using a print accelerator like FPrint and seems to affect Desklet and Laserlet printers more than other models due to the extra current required to print at 300 dots per inch. In many cases it is possible to cure the bug by removing FPrint or FastPrint from the system, but the whole purpose of having such a patch is to speed the printing up!

Enter the Printer Buffer. This is a small box, measuring less than 30mm square, that plugs into the printer port between the computer and printer. Rather neatly, it does not use an external power supply or a battery, drawing current from the printer instead. By cleaning up and boosting the signal that passes through it, the problem is completely solved. If your printer isn't behaving itself, then the Printer Buffer may be just the solution you've been looking for.

PRODUCT:	PRINTER BUFFER
CONTACT:	C&P ROSSITER
TEL:	0602-631631
PRICE:	£24.95
RATING:	0000

#### **ULTIMATE VIRUS** KILLER 6.0

#### **Review by Maurice Collins**

The Ultimate Virus Killer started life in 1987 as a PD program called the ESSENTIAL BUY

and evolved into a fully supported commercial package (version 3.0) the following year. With the release of version 6.0, it keeps its place at the top of the virus killing heap, thanks to a redesigned interface and improved virus and boot sector recognition. It can also function as either a program or a desk accessory and is fully compatible with all Atari computers from the ST to the Falcon, as well as new operating systems like MultiTOS and Geneva.

UVK will now recognise 1,486 different boot

but as component tolerances can be quite large in sectors, mainly of commercial games, 73 boot sector and 5 link viruses, 43 anti-virus programs and boot sectors, 6 harmless file types and 137 special applications. It can also restore 710 different boot sectors, again mainly on games and demo disks. The list of viruses includes the newly discovered Beilstein virus (a horribly clever virus that can mutate into a third of a million different forms) and UVK claims to be the only program capable of defeating it.

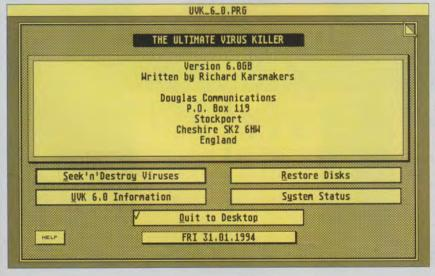
The interface has been improved considerably and although the rather puerile messages about birthdays and such things still exist, they aren't quite as intrusive. For a start the dialogue boxes can be moved around the screen if you have a large screen monitor but perhaps more importantly the keyboard shortcuts are a lot easier to use. All options now have <Alternate> key combinations instead of confusing function key assignments and the dialogues are much larger and easier to understand.

UVK can scan hard disk partitions very quickly looking for link viruses attached to files. You can specify which files need to be checked and the program will report any that are compressed, along with the name of the packing program. These aren't checked of course and you're advised to de-pack them with the relevant program if you suspect infection.

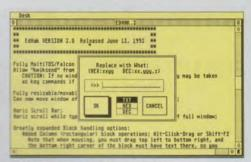
As well as being disinfected, floppies can be immunised against further attack using a clever system that fools the viruses into thinking they have already copied themselves onto the boot sector!

There's no printed manual with UVK, largely because updates come every three months or so and the number of addendums and additions would soon be too much to cope with. Instead you get a 70Kb text file on the distribution disk, which makes interesting reading, plus two other authoritative text files listing the boot sectors recognised and the different types of virus and their effects. At this kind of price, there's little to say against UVK - if your data and disks are worth anything to you, UVK represents the best possible insurance policy.

PRODUCT:	ULTIMATE VIRUS
	KILLER 6.0
CONTACT:	DOUGLAS
	COMMUNICATIONS
TEL:	061-456 9587
PRICE:	£12.99
RATING:	00000



Safety first. and UVK can be bought from ST Review's Offers pages at iust £9.99!



Edhak 3 - a useful text editor.

#### **EDHAK 3.01**

#### **Review by Maurice Collins**

EdHak 3.01 is a flexible ASCII and binary editor that lets you hack, examine and edit everything from text, data and binary files to disk sectors and your computer's RAM. It is supplied on a single disk complete with an informative A5 manual that runs to more than 50 pages.

Version 3 has a number of improvements including the ability to use smaller system font sizes, a new fully configurable window and better block handling operations. It can be used as a stand-alone program or as a desk accessory simply by renaming it with the appropriate extension though it takes up some 120Kb of RAM as an accessory, which can be a large overhead even on a 2Mb system.

Edhak has a somewhat clumsy non-standard menu - a double column list of options can be dropped down by placing the mouse pointer over the Menu option built into the program's window bar. Although everything can be accessed using the mouse, there is an on-line help facility listing five screens full of useful keyboard shortcuts.

There are three main operating modes. Text mode is for everyday use as a text editor and programming tool while hack and hex modes are there for those needing to look at binary files in either ASCII or hexadecimal format.

In text mode EdHak displays all 256 ASCII characters except line feeds with optional carriage returns. It could be used as a word processor, if necessary, as it has all the familiar features like search and replace, word wrap, block cut, paste and delete. Up to ten 80 character macros can also be defined, corresponding to the ten function keys.

EdHak also works in conjunction with QuickCIS, the Compuserve off-line reader, and STalker, the comms package from Compo. There is an interesting facility called Qwiksend whereby a block of text of any size can be selected using the mouse or function key markers and transmitted straight into a waiting application as if you had typed it in yourself. It uses the ST's keyboard buffer and works with a number of programs including Pagestream.

Edhak isn't as stylish as some of the better shareware editors like Everest but it has some fascinating features and should serve you well, particularly if you're into hacking, programming or generally messing about with your system.

PRODUCT:	EDHAK 3.01
CONTACT:	DOUGLAS
	COMMUNICATIONS
TEL:	061-456 9587
PRICE:	£14.99 (£9.99
	at present)
RATING:	000

Andrew Wright continues his series on becoming an expert with your Atari.

# BEAT THE

#### PART THREE: WORKING WITH FILES

o many Atari owners, the GEM desktop and its mouse driven interface is anything but intuitive, particularly if you're not particularly computer minded. Too often those of us who spend all day and every day with computers take it for granted that a quick tutorial will suddenly make everything fit into place.

There are two main sides to the learning process, whether it's learning to play the piano, kick a football or get to grips with home computing. The first is knowledge but it needs to be followed up with the other ingredient – practice.

In last month's issue we spent some time formatting and creating a boot disk. If you followed the tutorial through you will have created a boot disk with an empty AUTO folder and a single desk accessory. This was achieved mainly by using that essential desktop skill, copying a file. It is the single most important thing you can learn as without the ability to



Figure 1- the root directory

copy a file, you'll never master the machine.

This month we'll reinforce those file copying techniques and show you a few more. Practice makes perfect, as they say!

ON COURSE

First of all, before we start work, we need a crash course on navigation. Not around the world but the desktop. The desktop can be a very confusing

place especially when you're working with two disks or a disk containing lots and lots of nested folders. The term "nested" refers to the situation where you have folders within folders within folders that might themselves be within folders!

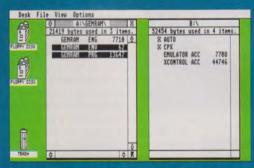
For example, on my hard disk I have a folder called GRAPHICS. Inside that folder are two more folders called BITMAP and VECTOR, corresponding to the types of graphic file. Inside BITMAP are a dozen or so others such as TIFF, DEGAS, IMG and NEO, each corresponding to the actual graphics file formats they contain.

That's fine as it goes but how do you tell where on earth you are in a series of nested folders? And how do you navigate through them to get what you want? The first thing to do is look at the top of the drive window containing the files – if you are currently looking at the root directory of disk A, you should see A:\ displayed in the centre of the move

#### **COPYING MULTIPLE FILES**

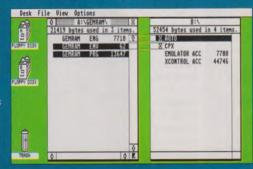
In this example we're going to copy two files at once from the issue 21 cover disk and insert them in the AUTO folder of the boot disk we created last month. If you don't have it, try the back issues department – or improvise using another disk.

Use your new found skills with folders and window sizing to get two drive windows side by side. Here A is the cover disk, B the boot disk. Hold down the <Shift> key (this lets you select

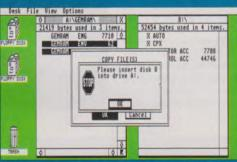


more than one file) and select first GEMRAM.ENV then GEM-RAM.PRG. Notice both turn black.

2 Drag the files as one across to the drive B window and position them over the AUTO folder until it too turns black. Click on OK if the confirmation dialogue box appears.



### STEP BY STEP



You'll be asked to do some disk swapping (TOS unfortunately only reads then writes one file at a time).

After all the dialogue boxes clear, click on the B window and double click on AUTO to check the files are there.

# 



Figure 2 - down a level

bar, the grey area at the top.

Figure 1 (in low resolution for clarity) shows this situation on a typical boot disk. There are four folders and two accessories in the root directory. We'll call these "first level" folders.

Now we select the folder named MISC (click once on it until it turns black) and from the File menu select Open. The window changes as in Figure 2, and displays the contents of the folder called MISC - in this case four more "second level" folders. Notice that the text along the move bar also changes to tell us where we

Now if we move back to the File menu and select Close, we get back to where we started. Now's the time to try another method - this time double click on the folder called MISC. Again the folder opens to reveal the second level contents. Click the square gadget in the top left of this drive window and you're back again.

The second method is the quickest and the best one to practise. After a while you should be able to descend ten or more levels and back again in a matter of seconds. Why would you want to do this? The folder system was designed to make file management easier.

Look at the way the graphics files were stored in the earlier example imagine how much easier it is to find things when you use folders to the full. That letter to the editor would be much easier to find if it was stored in a folder called ST REVIEW, inside a folder called LETTERS, inside a folder called DOCS, than if it was saved in the root directory of a disk with a hundred others!

#### CONFIRMATION

You may have noticed that every time you try and do something that the operating system considers pretty drastic like copy or delete a file, you are asked to confirm your choice by a two button dialogue box. You aren't presented with any options other than to proceed (OK) or cancel and this is one way of making you Click to confirm...



stop and think what you are about to do. By and by this can get jolly irritating, particularly when you're a more experienced user. If I drag a file to the dustbin, the chances are I'm doing it for a reason – I want to delete it. If you find yourself getting frustrated at the endless clicking for confirmation, you can tell the operating system not to ask for it.

Look under the options menu and select the Set Preferences... entry. You will see the options for setting the screen resolution at the bottom (with High greyed out if you have a standard colour monitor or TV) and the three confirmation options above.

If the File Deletes box is selected (white text on a black background) you will be asked to confirm when you try and delete a file. If the File Copies box is selected you will be asked to confirm when you try and copy a file. Finally, if the File Overwrites box is selected you will be asked to confirm when you try and copy a file on top of another file of the same name. You can change these settings to suit yourself.

delete confirmation on and the others off. This makes copying much quicker and easier but gives some protection against accidentally erasing an important file. I prefer it the way you can see in the accompanying screenshot this makes deletion and copying fairly painless but pops up an This way you don't get bugged alert if I already have a file with by constant dialogue boxes the same name in the destination but you may accidentally directory.



erase files.

#### DELETING AND MOVING FILES

In many ways, deleting and moving files is just like copying them. Deleting a file is easy - all you do is select a file, hold down the left mouse button and drag the doomed file over to the dustbin icon until it turns black. I know it's called TRASH but that's because of the ST's American origin. I'll be showing you how to change it to something a little more English in a future article.

Depending on which confirmation option you have selected (see the other panel on confirmation) you will get a DELETE FILE(S) dialogue box where you have to click OK to proceed. The file has now been erased from your disk and you'll never see it again. Actually that's not true at all – the directory entry gets changed so it's no longer recognised by the system and there are special programs that will retrieve deleted files, but let's not run before we learn to

Moving files is identical to copying files except that the original is automatically deleted. For example, when you copy a file you end up with two copies, the original and the copy you've just made. When moving, you end up only with the copy. The bad news is that

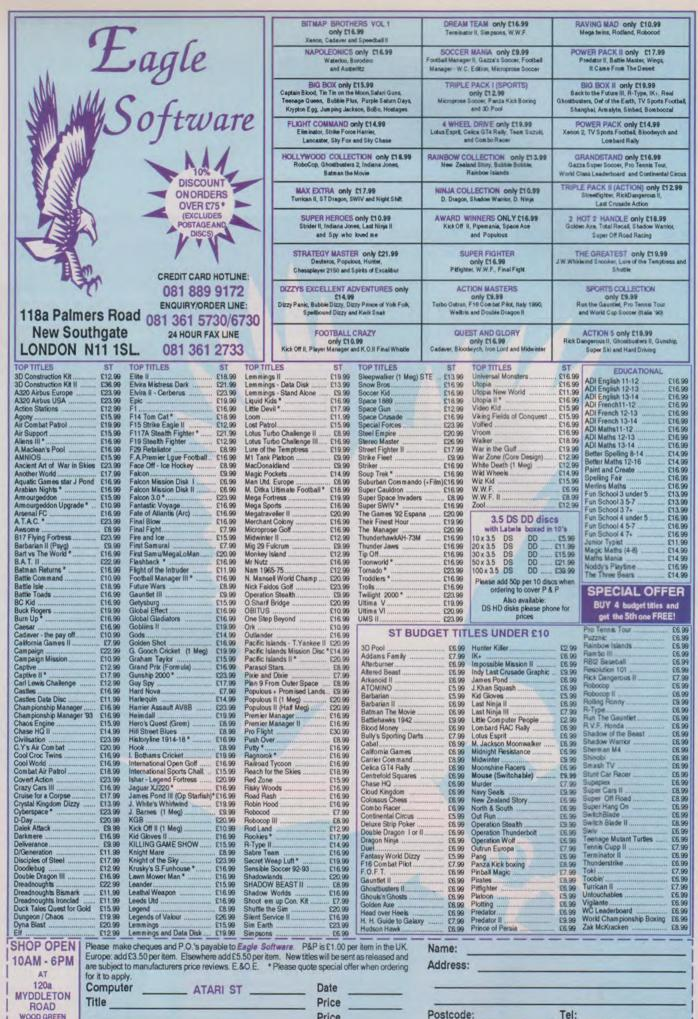


moving is only possible if you have TOS 1.04 or a later machine. To move a file or files you carry out a normal copying operation but hold down the <Control> key when you first select and drag the original file(s). The operating system does the rest.

On the move...

Select a file and drag it towards the dustbin icon (again low resolution for clarity). When the dustbin turns black, you know the lid is open, so to speak. Let go of the mouse button and the file is dropped inside – if you have confirmation on, you'll get a final warning dialogue box.





AT 120a MYDDLETON ROAD WOOD GREEN LONDON N22 4NQ. 081 889 9172 SHOP PRICES

MAY VARY

234
Not released at time of going to press



Price \_\_\_\_\_\_Price \_\_\_\_\_P & P \_\_\_\_\_Total

Postcode: \_\_\_\_ Tel: \_\_\_\_\_
Card No: \_\_\_\_\_ Signature: \_\_\_\_
Account No: \_\_\_\_ (Please quote when reordering)
Access Visa Cheque P.O's

# TOP NOTCH

To help you get the most from the utilities we frequently provide on our cover disk, Ofir Gal continues to build up the perfect blend of desk accessories and auto folder programs...

Before looking at more Auto programs that can help get the most out of your system, let's first examine one of the most debated system bugs on the ST – the forty folder bug...

#### **HOW MANY FOLDERS?**

The original version of TOS had a serious problem with its memory management. Without any warning, the system would suddenly display the message "OUT OF INTERNAL MEMORY – USE FOLDER100.PRG TO GET MORE – SYSTEM HALTED – PANIC!". The system would virtually halt and you would be forced to reset and start again.

The reason for this annoying bug was eventually traced down to the way in which TOS manages its memory. Whenever a program opens a folder and loads or saves a file, TOS allocates a small section of memory (about 100 bytes) which it needs to access the file inside the folder. Once the file is closed, TOS should return the memory back to the system so that it can grab it again when needed. Unfortunately, TOS versions 1.00 and 1.02 simply forgot to return that memory! TOS has a limit of about 4000 bytes for

Batch Size Timeout
In Bytes In Milliseconds

40 4\_\_\_

Clear Off

Set Abort

SPrint comes with a simple desk accessory to get the best performance out of your printer.

this purpose and so after accessing 40 folders, the system runs out of memory and crashes.

The root of the problem lies in the way memory allocation is handled deep down in TOS and rather than bore you with the technical details, add a small program called FOLDRxxx.PRG to your Auto folder. The program works by pre-allocating memory for folders. For instance, naming the program FOLDR100.PRG adds 100 more folders so reducing the likelihood of the error occurring.

The good news is that Atari fixed the problem with the release of TOS 1.04. The bad news is that they have fixed the wrong problem! There is still a bug in the memory management only it is less likely to bite. It is therefore recommended to use the Folder fix program in all TOS versions, even on a Falcon with TOS 4.04. Installing this program also eliminates other memory-related problems.

#### SPEED UP THAT PRINTER

Using GDOS or SpeedoGDOS for printing has the advantage of producing much nicer looking documents in comparison with simple text printouts. You can add graphics to your documents and use a large selection of fonts in various sizes. The disadvantage of a font-based application is that it tends to be very slow when printing. The truth is that it is not the program's fault – the blame, as usual, lies with TOS.

There are several programs that can speed up printing to a great degree, with two basic methods of achieving this. The first is to replace the TOS routines that handle printer output with much faster ones. FPrint is such a program and with a size of only 280 bytes, it performs miracles with inkjet and laser printers in particular. Fprint is simple to install – just copy it over to your Auto folder and reboot. There are no complex parameters to worry about as the

# GEM Spooler U2.2 NO ERROR OCCURED BYTES PRINTED: 0 1:\SPOOL\PRN8.SPL Hold 3 P --- 4 P Spool Jobs Timing Printer Malt all Setup Save Delete Sort Quit

GSpool features a job manager dialogue box where each job is listed and can be moved or deleted. The program offers many more options such as accurate printer timing which, like SPrint, lets you optimise printing speed.

RGON JOGGER

Boot Drive: When a computer is turned on, it checks if there is a disk in the internal floppy drive A. If a disk is found, TOS checks if the first sector on the disk contains any program data. This sector is "invisible" and is normally used to load games. It can also contain a virus. Next, TOS checks if an auto booting hard disk is connected, if so, the boot drive is changed to C, otherwise it remains as A. TOS then looks for a folder called AUTO on the boot drive. If one is found, all files with the extension .PRG are loaded and run. Finally, the system looks for desk accessories in the root directory of the boot drive and loads the first six. The last thing TOS loads is the desktop either from a DESKTOP.INF file or directly from a chip inside.

Boot Sector: The very first sector on the disk. It normally contains some information about the structure of the disk and is 512 bytes long. If the boot sector gets corrupted for some reason it is impossible to read the disk although there are several programs that allow you to reconstruct it.

Memory Buffer: A temporary area of memory that programs use for storing data.

Root Directory: The outermost directory. Files that are not inside any folders are located on the root directory.

Spooling: The process of diverting data, normally destined for a printer to a file or to a section of memory.

		The strip	ng begins	at 15884932d	(8xE4F584)	
	E4F4B8 E4F4C8 E4F4D8 E4F4E8 E4F4F8 E4F508 E4F518 E4F528	4C 28 4D 45 4D 4 28 55 53 45 28 4 47 28 54 4F 28 4 8D 8R 18 4B 8R 1 45 4D 28 48 41 4 78 61 6E 69 63 2	F 52 59 38 18 6 4F 4C 44 52 7 45 54 20 40 8 4B 8B 2B 2B 6 54 45 44 28 11 80 80 1B 48	848 88 86 80 82 82 848 80 88 28 28 28 231 38 38 28 58 58 34F 52 45 28 18 4 328 28 53 59 53 5 328 28 28 18 48 48 48 3 358 41 48 49 43 3 269 67 67 65 73 7	A L MEMORY:  USE FOLD  G TO GET  KANANA  KANAN	R100.PR MORE.\{K ++ SYST +++\{K. HPANIC:
E	Renory	Keyboard	Search.	Copy	Offset:	Display:
L		Filename:	+ d Swap	Setector	680064 0000	Decimat Hex
5	ides:	Sectors/track	: Track	cs/side:	otal sector	s:

Even TOS 4.04 which is shipped with the latest Falcons has the "Out of internal memory" alert hidden deep inside it, indicating that the old 40 Folder bug is still there waiting to bite...

Job settings: PRNØ. SPL Filter output Output port : Printer 3 Trash job Priority : Printer reset Status Wait Form feeds : None 4 copies | Accept Cancel

Each print job can be given a priority, put on hold and the printer reset before GSpool starts. The job manager supports multiple copies of each job.

program is not configurable. SPrint is a similar program that offers a combination of the FPrint method with the addition of a RAM buffer. Instead of trying to print everything in one go, the data is temporarily stored in a buffer so that the application you are using is fooled into thinking that the printout has been completed. This lets you get on with your work while SPrint carries on printing in the background.

The main disadvantage of this method is that it requires a lot of memory for graphics output, typically 0.5Mb per page! However, even a small buffer can help speed up printing and *SPrint* can be configured via an accompanying desk accessory, enabling you to set it up for maximum performance.

How much acceleration these programs actually achieve varies according to printer and system. Typically, printing time is halved or better. Both FPrint and SPrint are freeware. One program that is not available in the public domain is FastPrint which comes as part of FontKit Plus. Written by Jeremy Hughes, the author of ImageCopy, this is very similar to FPrint and the two often get confused. In my experience, FastPrint is the fastest of the three (see table).

#### **SPOOLERS**

If you have a hard disk there is another option for improving printer handling which is known as disk spooling. When running a spooler program, all printout is redirected to a disk file. Since writing a file to a hard disk is much faster than printing it out, the print operation is completed very quickly and you are free to carry on with other tasks. The spooler then carries out the printing job in the background.

There are a variety of spoolers to choose from, but my personal favourite is *GSpool* which features a simple-to-use GEM interface and runs as a desk accessory. The program is available as shareware and includes several utilities to customise the way it works. Installing *GSpool* is rather simple and only involves copying the accessory file to your boot drive and

PRINTING SPEEDS

Program Normal FastPrint

Calligrapher 180 80

Atari Works 128 50

STraight FAX 100 66

34

The table above shows how FastPrint affects printing times (in seconds), each application outputting a single page to a DeskJet 500. Notice how text-based programs are hardly affected. You can expect similar improvements from FPrint and SPrint.

resetting the computer. The disk path needs to be set as well as a few other parameters.

1st Word Plus

GSpool uses the <Control>+<Shift> key combination to call it up even if you cannot access the menu bar for some reason. It also keeps a log file which means that even if the system crashes while printing, GSpool will carry on once you reboot the system. It features a job manager dialogue box where each spool file can be given priority over others and can be printed more than once and also offers the options of resetting the printer before each job and sending a form feed after a job which ejects the last page. The

printer timing dialogue box can be set to achieve the best throughput, but does require a little experimentation. When setup correctly, it is possible to carry on writing, playing a game, or anything else while *GSpool* is printing away. V2.2 is available as shareware and you get the latest version upon registration.

33

Desk	Co	OMM	ands	5 !	Shou	J	Read	i	FAT	' \$	For	rma	t/C	opy	Ol	ptions	
0000:	EB	34	90	49	42	40	20	20	DF	4B	A2	00	02	02	01	00	δ4ÉΙΒΜ ∞Κό.ởở.
0010:	02	70	00	AØ	05	F9	03	00	09	00	02	00	00	00	00	00	δp.á□°Φ.Θ.δ
0020:	3E	3E	20	46	61	73	74	43	6F	70	79	20	50	52	4F	20	>> FastCopy PRO
0030:	3C	30	20	62	79	20	4D	61	72	74	69	6E	20	42	61	63	<< by Martin Bac
0040:	6B	73	63	68	61	74	20	20	42	65	72	67	73	74	72	2E	kschat, Bergstr.
0050:	31	36	20	20	44	20	38	30	37	31	20	48	65	70	62	65	16, D-8071 Hepbe
0060:	72	67	20	2F	2F	20	28	63	29	20	31	39	39	31	20	49	rg // (c) 1991 I
0070:	43	50	20	56	65	72	6C	61	67	2F	54	4F	53	20	40	61	CP Ver lag/TOS Ma
0080:	67	61	78	69	6E	20	20	57	65	6E	64	65	6C	73	74	65	gazin, Wendelste
0090:	69	6E	73	74	72	2E	20	33	20	20	44	20	38	30	31	31	instr. 3, D-8011
00A0:	20	56	61	74	65	72	73	74	65	74	74	65	6E	20	20	54	Vaterstetten, T
00B0:	65	60	2E	20	30	38	31	30	36	33	33	39	35	34	00	00	el. 0810633954
00C0:	00	00	00	00	00	00	00	00	00	00	00	00	00	00	00	00	
00D0:	00	00	00	00	00	00	00	00	00	00	00	00	00	00	00	00	
00E0:	00	00	00	00	00	00	00	00	00	00	00	00	00	00	00	00	
00F0:	00	00	00	00	00	00	00	00	00	00	00	00	00	00	00	00	
A7 A7 A. 77 7 73	22.25																vene
PHENI	(1)																NERT

The contents of a boot sector as displayed by KnifeST, a disk editing program. This boot sector contains a Fast Copy anti-virus and is quite harmless.

### MT SOFTWARE

UBLIC DOMAIN. LICENCEWARE. SHAREWARE FOR ATARI ST/STE

5 DISKS ONLY £10 - 10 DISKS ONLY £16

Greensward House, The Broadway. Totland, IOW, PO39 0BX

TEL: 0983 756056 FAX: 0983 755800





1 disk=£2.50 - 2-5 disks=£2 each - 6-9 disks=£1.80 each - 10+ disks=£1.60 each

#### THE A-Z OF PD, LICENCEWARE + SHAREWARE

Our brand new, printed, A-Z Guide details all the disks and products shown below plus many, many more. The guide is SUPPLIED FREE WITH ALL ORDERS. If not ordering then please send 3 x 1st class stamps.

Fastcopy 3 & Hypocopy 2

Fastcopy 3 & Hypocopy ATION From Pics to Parliament Franglais 1-6 Master Time Magic Story Book 2nd World War USAR 1900's USA 1900's (2 disks) Computer School North

Noah GCSE Maths Dot2 Dot, Kideolour, Kidshape Mix in Match Body Shop Geography Tutor The Search Zoo Maker Butterfly in the Park, Me First Shipwreck

Kids Programs History File (3 disks) Kidpublisher Maths Made Easy

FONT DISKS
We have a huge selection of fonts for:

Write On & That's Write
FOOTBALL.

U105 Plan Reader Suite
U109 Poolwise
U109 Poolwise
U88 Football Data
GAMES - ADVENTURE
G650 Treasure of the New King
G662 Pegasus (1Mb)
G660 Black Dawn
G651 Wish You Were Here, Wizards
Dungeon, The Boogey Man
G261 Eaglestar
G250 Granda 1
G235 Everyday
G206 Don't Bank On It
G158 Pyramid of Muna
G159 Battle of Philip Against Forces of
Creation

Underground Adventure Sir Ramic Hobbs & The High Level

sir Ramic Hobbs & The F a

Quest for the Holy Grail
Dragon Slayer
Son of Stageyright
House of the O's
Fast Lane
Crusade Adventure
Adventures of Alice
Paranoia
Squynchia
Elfs Adventure
Star Portal
Pork
Easter Egg Hunt
Ghost Town
A Fable
Operation Blue Sunrise
The Mystic Well
Dungeon Quest
Dudleys Dilemma
Tark
Elseen Crustale

Film File

Calamus
Easy Text Plus/Pro

Colouring Book Racing, Monkeys & Balloons, Spectral

ACCO	UNTS
U141	Biz Accounts (Demo)
U140	Accountability
U117	Inv & Statements (Demo)
U/4	Double Sentry Accounts EUR RADIO
C679	Morse Tutor
C12	
C13 C11	Hambase (Mono) PK232 Fax (Mono 1Mb)
C10	Packet System
ART 8	GRAPHICS
A684	Ramworld 2
A680	Clip It
A78	Electronic Art
A77	Mini Draft
0.72	PChrome
A72 A71	Crack Art
A71	Art Tutor (1Mb)
A70	Autoplay
A69	Printing Press
A66	View Gif
A64	KDoodler
A63 A61	Colourburst II
A59	Electronic Image Mandelbrot Adventure
A58	Fractal Chaos
A50	Image Manager
A44	Image Manager Sprite Studio Low Cost Cad
A43	Low Cost Cad
A36	Format Converters
A34	Animate
A32	Hypertext
A31	St Cad
A26 A24	Doodle
A24	Ani ST
A692	Paint Pot
A20	Fractal Zoom
A18	Printmaster Library
AL	Palette Master
A8	Degas Extras
11100	OLOGY Astro 22
U95	Astro Selection
	ONOMY
U115	Stargate (Mono)
U65	Planets
U45	Planetarium
G137	Solar System Geography
BUDG	IE UK
We sto	ck the entire range of Budgie UK disks
- Pleas	e see our catalogue for full details.
BBS	
U48	Citadel
U43	Mini BBS, Starnet
	HSTRY
	Lewis 123 (Mono)
U62	Chemistry – various
U60	Welcome to chemistry (not ST)
CLIP	AKI
we nav	ve a vast range of clip art on all sorts of
COM	s – please see catalogue. MUNICATIONS
THE PERSON NAMED IN	dementions

PC Intercom, Flying Start

Assistant Chef

Datastore Zapcard TCos Address Book WG Data Card ST DB Master rst Base CCESSORIES Deskpac Mouse Tricks Selection of DA's DC Shifter & Accs

**THE BEGINNERS** 

Invasion Wizards Tower Under Berkwood Once a King Darkness in Forever 618 Page, ring bound manual + 2 double sided disks

The Beginners Guide to STOS Basic introduces the reader in a step-by-step fashion to what is one of the most powerful and versatile programming languages available for the Atari ST range of computers - STOS BASIC.

The course takes the newcomer from basic principles through to the development of complete programs. A practical approach is adopted throughout with the emphasis being on using the computer rather than wading through reams of theory. Programming should be fun, and with this in mind, the course tries to cover as many interests as possible. It does not matter whether you are retired or still at school there is something for everybody. You will learn how to produce shoot-em-up games, art programs, junior educational programs, GCSE mathematics programs, databases, word processors, musical programs and much, much more.

Only £29.95 + £3 p&p

**GUIDE TO STOS BASIC** 

PLEASE NOTE: You also need the main STOS Interpreter to use this course

### ES – COLOUR Course Fisherman (1Mb) Money Mania Tower Power Recoil Megapede, Mrs Munchie (1Mb) Hardcore Fast Freddy Board Games Siam Railway Sims Hacman 2 (1Mb) Plax Attack, Byte Man, Air to Air Fruit Possois Ruthless KO2 Team Editor, Hyper Fighter Compendium Revenge of Mutant Camel Mystics Number Guesser Chess, Blaster, Poker Zedonoid Pop Music Challenge Llamatron Casewars Daniels Dungeon Daniels Dungeon Jitterbug Bonk the Gonk Fly Over Boxing Champ Tracker Overlander Key to Atlantis Battle Command Wheel of Fortune The Name Game Colour Chess Masterbreak, Chess Escape, Battleships Jokes Bermuda Race 2 Top of the Pops Stumped League Soccer Yahtzy Stocks & Bonds Yahtzy Stocks & Bonds Flight Simulator Treasure Search ST Vegas Strip Breakout EALOGY Tree Neugen Genealogy FAMILY ROOTS

An excellent, fully featured Genealogy system with graphical interface, printer support etc.

Only £24.95

Forminder
TING
Knitting Patterns/Puncher (not STE)
C - SEQUENCERS
Accompany ST
Midi Sequencer
16 Track Sequencer
C - QUARTET
Music + Samples
Music (9 pieces)
Music (9 pieces)
Music Files
50 Samples
Samples + Songs
C - SAMPLING
Sound Merlin
Programming
Sample Player

MI/MIR Voice Ed (1Mb) C - ROLAND
Roland D10/20 Ed (Mono)
Roland Juno 1/2 Ed
Roland D50 Ed
Roland MT32 Ed
C - SCORE WRITING C – SCORE WRITING Final Score (Mono) ST Score (Mono 1Mb) C - YAMAHA QY10 Manager (Mono) SY22 Voice Ed (Mono 1Mb) DX/TX Voices Yamaha 40p Editor PSS 680/780/790 C-OTHER
Music Tutor
Electric Chord Dictionary
The Midi Guide
C2 Artist (Mono)
Midi Music Maker
Midi Xmas Songs
Midi Channel Score (Mono) PROGRAMMING - ASSEMBLER

#### INTRODUCING ST MACHINE CODE

(FREE CODE DISK WORTH £5)
A 400 page book plus DS disk that provide
a complete introduction to serious machine
code programming on the ST/STE.

Only £19.95

PROGRAMMING C
P682 Heat N Serve C
P692 Heat N Serve C
Sozoban C (2 Disks)
P51 C Information
P50 C Adventure Toolkit
P49 C Database Toolkit
P23 C Tutorial
P70 C Compiler
P70 C Compiler
P70 C Programs
P70 Graded C Programs (2 Disks)
P70 CRAMMING - GFA
P852 V3 Graphics Surger Code RAMMING - STOS STE Source Code Rasters + Borders Code Adventure Creator Command Reference STE Upgrader Stos Sound FX Stos Sound FX Stos Speaktex Stos Sound Tracker Shoot-'em-up kit Stos Programs

Sheet v3.2
Gemcalc
Sheet 2
Opus 2000 (1Mb)
ST Sheet
NG TUTORS DbWriter (Mono) ST Writer v4.8 + Spellcheck, rge First Word + Spellcheck, Mailmerge

WP11 Fastword WP3 Disk Mag Maker WP6 Printer Drivers WP24 HP Drivers

#### Mr. Smart's BIG TIME The largest suite of educational programs ever released for Atari ST/STE

Twenty five, yes 25!, educational games for 5-11 year olds.

Complete with video tape detailing the various games and how to use them

\* SPOKEN CLOCK
\* GRID WORK 2
\* TILL PLUS
\* PICTURE POP-UPS
\* SEA COLOUR
\* UP THE POLE
\* NUMBER FRIENDS
\* 12 HOUR CLOCK
\* GRID SUMS 1

TWENTY FIVE SEPARATE GAMES

\*TILL MINUS

\* WORD MEMORY

\*SHAPE MATCH

\* COUNTRY WIDE

\*24 HOUR CLOCK

\* GRID SUMS 2

\* PICTURE SPELL

\* PICTURE MEMORY

\* STREET WISE

\* GRID WORK \* WORD POP-UPS

\* BODY BUILDER

EDUCATION IS FUN - SO LEARN WHILE YOU'RE YOUNG..

90% rating - ST Review

#### SOFTWARE PACKS

Each pack consists of 6 double sided disks

1 Pack = £9.952 Packs = £8.95 each 3+ Packs = £7.95 each

#### ADVENTURE GAMES

14 complete adventure games covering a wide range of subjects

#### ACTION GAMES

Shoot-em-up and action games non-stop, mega, alien zapping fun

#### BUSINESS

For home or office - WP's, databases. spreadsheets, organisers, address books etc.

#### **EDUCATION 1**

Educational fun for 3-7 year olds - maths. spelling, music, colouring, etc.

#### **EDUCATION 2**

More educational fun for 3-7 year olds - lots of games here.

CLIP ART Hundreds of images for use with your favourite desktop publisher

**CALAMUS FONTS 1** Over 100 new fonts for use with Calamus DTP

#### **CALAMUS FONTS 2**

Another 120 new fonts for use with Calamus DTP (all tested)

#### ART - Requires 1Mb

Art programs, tutors, fractals, 3D, animation, virtual worlds, etc

#### MUSIC + MIDI

Sequences, music files, music tutors, sample players, midi info chart guides and more

STE - Requires 1Mb STE Games, STE Art, STE Music, STE Demos, etc.

#### **C Programming**

Sozobon C, C Tutor + programs, graded programs and information - Teach Yourself C

#### **GFA Programming**

General tutorials, graphics and music, lots of source code - great pack

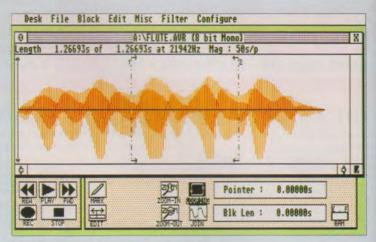
#### **STOS Programming**

What a pack - advanced graphics, musi speech, STE programming, lots of source code Last month we introduced you to the powerful editing features of the Replay Stereo editor. This month, Mike Robinson takes a further step forward with a look at sample looping.

ooping is a technique that is used to create long samples from relatively short ones. Sample looping is heavily used in dance music to create background grooves from "break-beats". The process involves sampling a short drum beat from a record, usually from a drum break or solo, and editing the sample with software like the *Replay Stereo* editor.

The next step is to remove unwanted fragments from the beginning and end of the sample, leaving exactly one or two bars of the beat. The zoom-in buttons are used to get an accurate view of the beginning and end of the sample.

Once the sample is trimmed to perfection, you can activate the looping facility. In loop mode, a sampler plays the sound repeatedly. Each time it gets to the end of the



The flute sample is only 1.27 seconds long, yet with the help of the editor it is possible to extend it indefinitely without needing any extra RAM or disk space.

# LOOPING THE LOOP



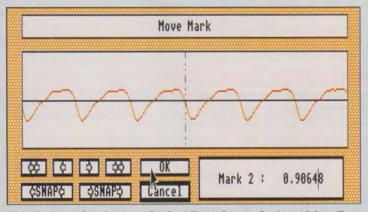
sample it jumps right back to the beginning of the loop and plays it again. In this way, a short segment of a drum beat can be used for the full length of a song.

#### GROOVING...

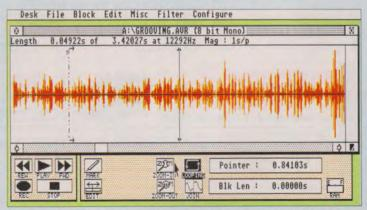
On this month's cover disk you'll find a sample file called GROOVING.AVR. This is a mono 8-bit sample just over three seconds long. Load the sample into Replay Stereo and press Play. You will notice that the sample repeats itself indefinitely; press the right mouse button to stop. This sample contains two markers, and the Looping icon is selected. Replay Stereo plays the sample from the beginning, but once it reaches the second marker it jumps back to the first marker and then repeats the section in between until it is told to stop. Unlike a "broken"

record, it is quite difficult to hear the join! This is because the marker points were carefully selected at what is referred to as "zero-crossing" points.

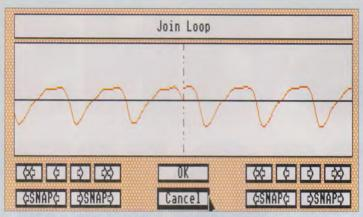
Before you start worrying about technicalities, you have to find a good loop point which is all about musical timing. Ideally, you should set the first marker exactly at the beginning of a musical bar and the second exactly four beats later. The



This dialogue box lets you finely adjust the marker's position. By using the snap buttons, it's simple to find suitable looping points.



You can set the waveform display mode to Envelope which you may find useful when trying to create loops.



The Join Loop dialogue box allows simultaneous adjustment of both loop start and end markers.

sample from the cover disk is just over a bar long and the markers are set to the beginning and end of the bar.

#### **FINE TUNING**

Click on the Edit icon at the bottom of the screen, select Mark 1 in the following dialogue box and click on "OK". This brings up another dialogue box which allows you to adjust the position of the first marker. You can move the marker by simply pressing the left and right arrows, or by entering a new value in the box. The accuracy is almost down to a single sample, but the down side is that you have to "OK" the dialogue box and exit it to hear the difference, which can be extremely subtle.

To simplify things, Replay Stereo has two snap buttons. The function

of these is to automatically suggest possible loop points. This isn't down to pure guesswork; the program searches for a point where the waveform crosses the horizontal line in the centre of the screen, hence the name "zero-crossing points". By snapping both markers, you effectively ensure that there is no jump in volume at the join. Not every snap point sounds perfect, so it is a case of trial and error.

#### MORE LOOPING

There is another type of looping which is mainly used when trying to emulate "real" instruments. The flute sample from last month's cover disk is a perfect example. Normally, samples are quite short in duration due to memory and disk space restrictions. A real flute, however, can

#### THE AVR FILE FORMAT

The AVR file format was developed by AVR for use with their original sampling cartridges. It has since become more or less a standard format on the ST and Falcon. Many programs support AVR files and there are plenty of shareware and PD programs for conversion. Other common file formats are WAV, MOD and SND.

The advantage of the AVR format is that the loop points and markers are stored in the file along with the sound; most other formats do not cater for this. The format also incorporates MIDI keyboard mapping and other useful features.

play a sustained note for quite a while, much longer than the average sample. Instead of sampling as long a note as possible, only a short sample is used and a suitable portion of it looped. Unlike the loop in the previous example, this loop is only half a second in length while the whole sample is just over a second long.

The first part of such a sample is not suitable for looping but is left in to add to the authenticity of the sound. As you can see, the sample is already perfectly looped, courtesy of the programmers at AVR, so we can take a peek at how they have managed it. Click on the Edit icon and select the first marker for fine editing. The marker is located exactly on a zero-crossing point. If you click once on the double arrow button to the very left, the marker will move to a peak in the waveform. Click "OK" to exit the dialogue box and play the sample. You should be able to hear a click each time the sample loops.

Now click on the Join icon which displays the meeting point of the loop. It is easy to see why the loop is not smooth as the joins do not match.

There are two sets of arrow and snap buttons in this dialogue box; the ones on the left adjust the end point while the right ones control the start point of the loop. If you try the snap buttons on the right you will be able to see how *Replay Stereo* finds the best loop points. Once the join looks smooth try playing it back, and in most cases it will be impossible to tell where the loop point is.

#### YOUR TURN...

I hope this tutorial has helped you get to grips with *Replay Stereo* and with sample editing in general. Sampling and looping is considered an art form and it takes a lot of practice before you can setup the perfect loop...

Next month, we'll take a look at using the special effects!

#### **GET THE FULL PACKAGE AND SAVE £50!**

While the Replay Stereo software on our cover will give you a great start in the world of sound on your ST, there is one thing that it won't allow you to do and that's record your own sounds! For that you need the special module that plugs into the cartridge port on an ST.

The usual price of the full Replay Stereo package is £89.95 but

through a special deal with HiSoft/AVR, we can offer this to you for just £39.95 – that's a saving of a massive £50! With this, you can record your own sounds in mono or stereo! Also included are three manuals and the full software incorporating loads more sounds, programming information and a superb percussion sequencer called *Drumbeat*!

#### TO: ST REVIEW REPLAY STEREO OFFER, PLEASE RUSH ME REPLAY STEREO BY THE METHOD **REPLAY STEREO OFFER** OF POSTAGE SELECTED ON THE LEFT. I ENCLOSE TOTAL PAYMENT OF £41.95 OR £44.95 REPLAY STEREO COMPLETE.....£39.95 PAYABLE BY: CHEQUE P.O. CREDIT CARD DELIVERY....£2.00 NEXT DAY DELIVERY.....£5.00 NAME: ..... ADDRESS: CREDIT CARD ORDER LINE - 0525 713671 OR FAX YOUR ORDER - 0525 713716 POSTCODE: TEL (DAY): ..... VISA/ACCESS/MASTERCARD/DELTA/SWITCH NUMBER: [ ] **IMPORTANT!** Paying by CHEQUE or POSTAL ORDER - please make payable to MICRODEAL and EXPIRY DATE: write your cheque and guarantee number on the back. All prices are inclusive of VAT. Please allow 28 days for delivery from when we receive your order. For SWITCH ISSUE NO. SIGNATURE:\_\_\_\_ non-receipt of goods call 0525 713671, Monday to Friday between 9am and 5pm

Send your order to: ST REVIEW REPLAY STEREO OFFER, MICRODEAL, THE OLD SCHOOL, GREENFIELD, BEDFORD MK45 5DE,

**Nial Grimes** unwraps the third instalment in our DTP series and begins to explore full page layouts...

ver the past two issues we've taken a careful look at all of the elements that go to make up a desktop published page. Now the moment has arrived to bring the whole lot together and begin work on an A4 design.

Stepping onto a whole page for the first time can seem daunting. With so much extra space to play with, the design process becomes

a greater range of point sizes are now usable and there's more room for experimenta-


> All of the frames positioned on the master will appear on every page throughout the rest of the document.

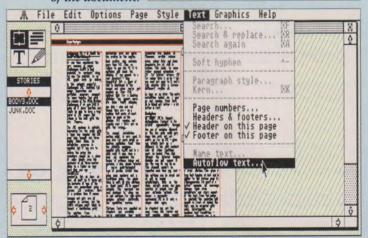
tion. So you've got the blank page on the screen and a whole world of opportunities lie before you - what comes next?

#### SPACE - THE FINAL **FRONTIER**

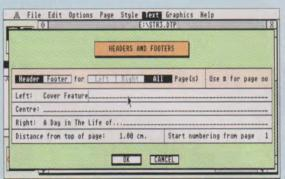
The easiest lesson to learn when it comes to page layout is that of using white space effectively. Yes, believe it or not, blank paper is just as important as any other part of the page. All modern designs are very roomy and a wide leading, good margins and well spaced columns can in themselves take you a long way towards a nicely balanced page. Try to break up big chunks of text in articles. Pictures, boxouts or pull-quotes - a small amount of text lifted from the body text - are priceless in taking the monotony out of articles or catalogues.

The biggest temptation when





Once you've decided on a basic column set-up, click on "Autoflow" and Timeworks will lay the rest of the document out in the same format.



Text entered into this dialogue will appear at the top and bottom of each page. "Header" and "footer" text styles are created to allow adjustment of fonts.

dealing with a full page is to cram as many words onto a page as possible, but when you think about it carefully this makes no sense at all, either in design or business terms. After all, if two catalogues or magazines sit on the shelf, one tightly packed, the other relaxed and easily readable, which will the customer choose? Remember, readers mean revenue, so the the more expensive catalogue in printing terms is probably more economical in the long run.

Never forget that simple designs are often the most effective. Perhaps the classic example is Ocean's Batman - The Movie advert, which featured solely a Batman logo - no words, no explanation, but it worked! The game was a huge success.

It all boils down to keeping the reader in mind and thinking carefully about what you are trying to achieve through the page. If you are designing an advert, you need to grab attention - make that your aim. If you're putting together a magazine, the goal is slightly different; yes, you still need to rouse interest, but the page also needs to be approachable, readable and easy on the eye

#### YES MY MASTER

Of course, the one aspect we haven't taken on board yet is that of design style. Usually the basic look of the page will be more or less decided by its application. To use an extreme example, a funeral director's cataloque would differ a great deal from a fashion designer's in style!

In this regard it makes good sense to practice various design styles until you have a good range within your grasp. Even within the boundaries of style there's plenty of room for experimentation. Having said that, it is important to keep the same approach throughout a document. For example, the page numbers must appear in the same place and the column set-up will usually be regular

Desktop publishers make it very easy to put both of these concepts into action. For example, once you've

#### MASTERS OF THE UNIVERSE

The master page is best viewed as a template for the whole document. Timeworks takes all of the frames on the master and dumps them on each new page as it is added. Because of the way the package thinks, it's always best to set up this page before you do anything else.

Headers and footers are a neat addition to this principle. For example, entering "Goat Herder's Monthly - Page #" into the "Headers and footers" dialogue will add those words together with the correct number to the bottom of each and every page - clever huh?



#### **TIMEWORKS TIPS**

• Hide pictures: When you are switching rapidly between view sizes, Timeworks can slow to a crawl. Try using "Hide all pictures" to blitz the precious seconds spent updating graphics.

Screen redraws can be given an extra injection of speed by hiding all of the pictures.



- Save style sheet: A style sheet contains all information on guidelines, paragraph styles and the master page. An option to load all of these bits and bobs is given whenever you choose "New" from the "File" menu.
- Headers & Footers: A new style is added when your document contains headers or footers. Use the "Paragraph style" option to adjust the font and size.
- Page numbering: For most purposes the default page numbering system is fine. But if you're preparing a technical document, you might want to switch to Roman numerals which can be done through the "Page numbers" dialogue box.
- Master page: To edit the master, summon the "Goto page" dialogue box and click on the check-mark with the left mouse button.



The master page can be accessed from this dialogue – just click on the tick and you'll be there!

good-looking page. If you find your-

self in this situation it often helps to

sketch out a page before you start - a

rough two-minute draft has the abili-

ty to tell you whether a layout is

going to be successful. It's surprising

just how telling a few hand written

headlines and squiggles for text can

decided on a basic column set-up, *Timeworks'* autoflow option can be used to lay out the rest of the document for you. In addition, most packages feature some form of master page. In effect, anything you position on this page will appear throughout the rest of the document without lifting a finger. To illustrate, take a look at this month's walk-through. Both the magazine information and the black frames are part of the master page and will appear on every new page.

#### A CERTAIN STYLE

Even with all this knowledge in mind, it can be difficult to come up with a



Of course, there are only so many guidelines that can be given; the ultimate aim is to create a unique design style of your own. With that goal in mind, find a layout you like, pick the best bits and copy them! Even experienced desktop publishers will use this technique when they are faced with a new challenge (although getting

them to admit it is a different matter

altogether!). In time you will be able to add a little sprinkle of inspiration and will find yourself well on the road to Fleet Street...

Make sure margins don't creep too far towards the edge of the page otherwise the design will feel cramped.

### STEP BY STEP



#### **CHOCKS AWAY!**

This month we're going to deal with a little more text and create an article for a fictional magazine called Flight Fanatic...



Having laid out all of the standard elements onto the master page, import the article itself (it's in 1st Word Plus format). Reduce the number of columns to four and flow the text across three frames, as shown above.

Next lay in the Spitfire picture and crop it to fit nicely onto the page. Create a number of transparent frames and lay them along the left hand edge of the picture. Lastly squeeze the text frames downwards to make way for a striking headline.





Now liven up that dull chunk of text by adding a pull quote and drop-cap. Remember to use italic styling and bordered frames to highlight the quote.

Finally drop the headline into position, size it up to 48 points and add the byline just underneath it. If you get into any difficulty take a quick peek at the finished article which can be found on this month's cover disk.



# MISSED THE CHRISTMAS ISSUE COVER DISK WITH TIMEWORKS PUBLISHER 2

AND OUR BUMPER UTILITIES DISK?

No problem – just turn to page 106 for information on how to order back issues.



# TIMEWORKS

### Publisher™2



#### THE AFFORDABLE STEP INTO DESKTOP PUBLISHING

The best selling desktop publisher for

the Atari ST puts professional quality DTP at your fingertips. Now you can produce good-looking newsletters, reports, price-lists, catalogues, invitations... in fact, any printed

material where presentation is important.

This versatile value-for-money

program will run perfectly on a wide range of different Atari ST's from an Atari 520 STFM with 1MB memory to a TT with 8MB.

With Timeworks Publisher, you have the power to design and print professional

quality documents with no need for previous design or computer expertise.


Call your local dealer to place your order

Lancs LADBROKE COMPUTING 0772 203166

London **GASTEINER** 081 365 1151

**West Yorks** FIRST COMPUTER CENTRE 0532 319444

- Fully WYSIWYG
- Templates document blueprints for ease of
- Paragraph Styles apply common styles throughout the document
- Wide variety of page sizes from A to Personal Organiser and Custom Page size
- Long documents up to 999 pages
- Text imports from your popular word processor (inc. 1s Word Plus)
- Picture imports from the most popular drawing programs
- Type text straight to the page
- Automatic or manual text flow
- Wrap text around irregular shaped graphics
- Text control justification, leading paragraph spacing word spacing and indents
- Search and replace
- 9 typefaces supplied in variou sizes
- 7 different drawing tools





£49.95

#### PHILIPS TV/MONITOR



£249.00

Including VAT, delivery & cable

#### SPECIAL OFFERS & CLEARANCE ITEMS (limited stocks)

VIDI Complete Colour Solution Video digitising package £ 99.95
LYNX 2 Game console Incl. Batman Returns' and Power Supply ... £ 49.95 £ 14.95



#### SPECIAL OFFER III

FIRST WORD PLUS TIMEWORKS DTP 2

£49.95

e with any hardware purchase over £75.00

#### TRUEMOUSE 300dpi

£14.99

520 STE 1Mb upgrade (2 x 256k SIMMS)	£14.95
520/1040 STE 2Mb upgrade (2 x 1Mb 9-chip SIMMS)	£100.00
Trackball	£29.95
Joystick / Mouse ports accessibility adapter	
For STF/STFM/STE machines	£4.95
ZY-FI Amplified Stereo Speaker System	£39.95
VIDI-RGB automatic colcur separator add-on for colour input	£64.95
Star LC 100	£143.35
Star LC 24-100	£176.25
Star LC 24-20	. £206.80
Star LC 24-200C	. £243.23
NEW! Star LC 24-30	£237.35
NEW! Star LC 24-300	£299.63
Cut Sheet Feeder for above please state model	£64.95
Star LC 24-15	. £329.00
NEW! Hewlett-Packard Deskjet 310	. £217.38
Hewlett-Packard Deskjet 510	£245.58
Hewlett-Packard Deskjet 500C COLOUR	. £316.08
Hewlett-Packard Deskjet 550C COLOUR	£457.08
	-

### Panasonic KX-P2123 ONLY £198.58

#### 31/2" FLOPPY DRIVES

£57.99

**INCLUDES ITS OWN** 

**EXTERNAL PLUG-IN PSU** 

# QUALITY SCANNING - AT THE RIGHT PRICE! Representing outstanding value for money, this package combinestop quality scanning hardware with the distinctively powerful DAATASCAN

distinctively powerful DAATI
PROFESSIONAL software.

£99.99

ALL PRICES INCLUDE VAT @ 17.5% AND DELIVERY Same day despatch whenever possible. Express Gourier Dalivery (UK Mainland Only) £6.50 extra. ST products are now available from selected

Superb value 24-pin colour printing.

RETAIL SHOWROOMS

Normal opening times: Monday – Saturday 9.00 - 5.30 Late night opening until 7.00 Wednesday – Friday

Unit 9 St. Richards Rd, Evesham, Worcs WR11 6TD Tel: 0386 - 765500 Fax: 0386 - 765354

251-255 Moseley Rd, Highgate, Birmingham B12 0EA Tel: 021 - 446 5050 Fax: 021 - 446 5010



MAIL ORDER DEPARTMENT
Monday-Friday, 9.00 - 7.00; Saturday, 9.00 - 5.30
Technical support (Mon-Fri, 10.00 - 5.00): 0386-769403

x: 0386-765354 Call us now on © 0386-765500 Unit 9 St Richards Road, Evesham, Worcs WR11 6TD

Send an Order with Cheque, Postal Order or ACCESS/VISA/SWITCH/AMEX card details. lease allow 5 banking days for Cheque clearance

Government, Education and PLC orders we All products covered by 12 Months Warr All goods subject to availability.

#### Premier Mail Order

Please send cheque / PO (made out to Premier Mail Order) / Access / Visa No. and expiry date to:

Dept STR23, 9-10 The Capricorn Centre, Cranes Farm Road, Basildon, Essex SS14 3JJ. Tel: 0268-271172 Fax: 0268-271173 Telephone orders: Mon-Fri 9am-7 pm and Sat & Sun 10am-4pm, We Are Open 364 Days A Year P&P and VAT is included for all UK orders. Please add £2 P&P for Europe and £3.50 for Rest of the World Next day delivery service available £4 per item. Some titles may not be released at the time of going to press.

(E&OE)

1st Division Manager	0	44
3D Construction Kit 2	.32	99
A320 Airbus Europa Edition	.22	99
A320 Airbus USA	22.	99
AVSR Harrier Assault	22	ÓÓ
Addams Family	0	00
Addams Family	10	00
Air Support	114	77
Alien 3. Ancient Art of War in the Skies.	JY.	.44
Ancient Art of War in the Skies .	22.	99
Another World	.19	99
Archer Maclean's Pool	.16	99
Atomino Award Winners (512K)	9	99
Award Winners (512K)	19	00
Awarama	0	ÓÓ
Awesome B17 Flying Fortress	22	ÓÓ
B17 Flying Formess	44.	93
Bart vs The World	Y	77
Bart vs The World	17.	99
Bat 2	.22	.99
Batman Returns Battlehawks 1942	.16	.99
Battlehawks 1942	.10	99
Battletoads	17	99
Bart ve the Space Mutants	R	00
Beast 2	0	00
Blue Angels	0	00
blue Angels	0	77
Board Genius		
Boston Bomb Club	8	.99
Bully's Sporting Darts	8	QQ
Caesar	.19	99
California Games 2	.19	99
California Games 2	.16	99
Caesar. California Games 2 Campaign [512K]	.16	99
Caesar. California Games 2. Campaign [512K]. Campaign 2.	.19	99 99 99
Caesar California Games 2 Campaign [512K] Campaign 2 Campaign Mission Disks	19 16 22 22 11	99 99 99 99
Caesar	.19 .16 .22 .22 .11	99 99 99 99 99
Caesar	.19 .16 .22 .22 .11 .20 .16	99 99 99 99 99
Coesar California Games 2 Campaign (512K) Campaign Alission Disks Cannon Fodder Championship Manager 93 Championship Manager 94 Season Dis	.19 .16 .22 .22 .11 .20 .16 k8	99 99 99 99 99 99
Caesar California Games 2 Campaign (5 1 2K) Campaign 2 Campaign Mission Disks Cannon Fodder Championship Manager 93 Championship Manager 94 Season Dis Chaos Engine	.19 .16 .22 .22 .11 .20 .16 k8	99 99 99 99 99 99
Caesar California Games 2 Campaign [51 2K] Campaign Alission Disks Cannon Fodder Championship Manager 93 Championship Manager 94 Season Dis Chaos Engine Chuck Rock 2	.19 .16 .22 .22 .11 .20 .16 k8	99 99 99 99 99 99
Boston Bomb Club Bully's Sporting Darts Caesar. California Games 2 Campaign [51 2K] Campaign Aission Disks Cannon Fodder Championship Manager 93 Championship Manager 94 Chaos Engine Chuck Rock 2 Civilisation.	.19 .16 .22 .11 .20 .16 k8 .16.	99 99 99 99 99 99 99
Caesar California Games 2 Campaign [51 2K] Campaign A Campaign Mission Disks Cannon Fodder Championship Manager 93 Championship Manager 94 Championship Manager 94 Chuck Rock 2 Civilisation Cobort 2 Cobort 2	.19 .16 .22 .11 .20 .16 .8 .16 .16	99 99 99 99 99 99 99
Cohort 2	.19	99
Cohort 2 Combat Air Patrol Creatures Cruise for a Corpse Crystal Kingdom Dizzy Crystals of Aborea Cybersance	.19 .16 .12 .1488	99999999999999999999999999999
Cohort 2 Combat Air Patrol Creatures Cruise for a Corpse Crystal Kingdom Dizzy Crystals of Aborea Cybersance	.19 .16 .12 .1488	99999999999999999999999999999
Cohort 2 Combat Air Patrol. Creatures Cruise for a Corpse Crystal Kingdom Dizzy Crystals of Aborea Cyberspace Dark Mere D D D	.19.16.12.148.22.21.22	99
Cohort 2 Combat Air Patrol. Creatures Cruise for a Corpse Crystal Kingdom Dizzy Crystals of Aborea Cyberspace Dark Mere D D D	.19.16.12.148.22.21.22	99
Cohort 2 Combat Air Patrol. Creatures Cruise for a Corpse Crystal Kingdom Dizzy Crystals of Aborea Cyberspace Dark Mere D D D	.19.16.12.148.22.21.22	99
Cohort 2 Combat Air Patrol Creatures Cruise for a Corpse Crystal Kingdom Dizzy Crystals of Aborea Cybersance	.19.16.12.148.22.21.22	99 99 99 99 99 99

Dream Team	17.99
Dream Team Dynablaster Elite 2 (Frontier) Elity 2 (Frontier)	19.99
Elite 2 (Frontier)	19.99
Elvira The Arcade Game	16.99
European Champions	.17.99
European Super Soccer	16.99
Eye of the Storm	19.99
Tologon and the second	.17.99
F15 Strike Eogle 2	
19 Stealth Fighter	.12.99
FA Premier League Football (1 Meg)	10.99
A Fremier League Football [1 Meg]	17.99
Face Off Hockey	22.00
Fantasy World Dizzy	6.99
Fast Food Dizzy	4.00
Final Fight	8 00
inal Fight ire and Ice Firehawk	16 00
Firehawk	14 00
Firehawk First Samurai + Mega Lo Mania Flight of the Intruder Coolballer of the Year 2	19 99
Flight of the Intruder	10.99
Footballer of the Year 2	7.99
Formula One Grand Prix	22.99
Goal	.20.99
	10 00
Graham Gooch (1 Meg)	17.77
Graham Gooch (1 Meg)	8.99
ormula One Grand Prix Goal Graham Gooch (1 Meg) Graham Gooch (1 Meg) Gunship Gunship	10.44
Gunship 2000	22.99
Gunship 2000	22.99
Gunship Gunship 2000 Hard Drivin 2 Hard Nova	10.99 22.99 8.99
Gunship Gunship 2000 Hard Drivin 2 Hard Nova	10.99 22.99 8.99
Junship Gunship 2000 Hard Drivin 2 Hard Nova Hall Street Blues	
Junship Gunship 2000 Hard Drivin 2 Hard Nova Hall Street Blues	
Journip Gunship 2000 Hard Drivin 2 Hard Nova Heroquest Hill Street Blues Took	22.99 8.99 8.99 7.99 8.99 8.99
Sunship 2000 Hard Dirvin 2. Hard Nova. Heroquest. Hill Street Blues. Hook Luckleberry Hound in Hollywood.	10.99 22.99 8.99 8.99 7.99 8.99 8.99 8.99
Sunship 2000 Hard Dirvin 2. Hard Nova. Heroquest. Hill Street Blues. Hook Luckleberry Hound in Hollywood.	10.99 22.99 8.99 8.99 7.99 8.99 8.99 8.99
Sunship 2000 Hard Dirvin 2. Hard Nova. Heroquest. Hill Street Blues. Hook Luckleberry Hound in Hollywood.	10.99 22.99 8.99 8.99 7.99 8.99 8.99 8.99
Journal Double De La Company D	10.99 22.99 8.99 8.99 7.99 8.99 8.99 6.99 7.99 17.99
Journal Double De La Company D	10.99 22.99 8.99 8.99 7.99 8.99 8.99 6.99 7.99 17.99
Sunship 2000 Gunship 2000 Hard Drivin 2. Hard Nova. Heroquest. Hill Street Blues. Hook.  Hook Market Blues.  Hook Market Blues	22 99 8 99 8 99 8 99 8 99 8 99 8 99 17 99 17 99 19 99 20 99
Sunship 2000 Gunship 2000 Hard Drivin 2. Hard Nova. Heroquest. Hill Street Blues. Hook.  Hook Market Blues.  Hook Market Blues	22 99 8 99 8 99 8 99 8 99 8 99 8 99 17 99 17 99 19 99 20 99
sunship 2000 Hard Drivin 2 Hard Nova Heroquest Hill Street Blues Hook Huckleberry Hound in Hollywood K*  1. 3D Tennis. In. Rugby Challenge In. Sports Challenge (5 12K) shar shar 2 hard Shard Shard Shard Hard Shard Shard Hard Shard Shard Hard Shard Shard Hard Shard	22 99 8 99 8 99 7 99 8 99 8 99 8 99 17 99 17 99 19 99 20 99
Sunship 2000 Hard Drivin 2. Hard Nova. Heroquest. Hill Street Blues. Hook Huckleberry Hound in Hollywood. K+. nt. 3D Tennis. nt. Rugby Challenge nt. Sports Challenge 512K). shar Shar 2. Loha. gir Khan World Championship Squash. Limmy While's Snooker[see The G	22.99 8.99 8.99 8.99 8.99 8.99 8.99 17.99 17.99 19.99 20.99
Sunship 2000 Hard Drivin 2. Hard Nova. Heroquest. Hill Street Blues. Hook Huckleberry Hound in Hollywood. K+. nt. 3D Tennis. nt. Rugby Challenge nt. Sports Challenge 512K). shar Shar 2. Loha. gir Khan World Championship Squash. Limmy While's Snooker[see The G	22.99 8.99 8.99 8.99 8.99 8.99 8.99 17.99 17.99 19.99 20.99
sunship 2000 Hard Drivin 2. Hard Nova. Heroquest. Hill Street Blues. Hook.  1. 3D Tennis. n. 1. Rugby Challenge n. Sports Challenge (512K). shar 2. shar 2. championship Squash. Immy White's Snooker (see The G Kick Off 2.	22 99 8 99 8 99 7 99 8 99 8 99 8 99 17 99 17 99 19 99 20 99 7 99 7 99 7 99 7 99 7 99 7 99 7 99
sunship 2000 Hard Drivin 2. Hard Nova. Heroquest. Hill Street Blues. Hook Huckleberry Hound in Hollywood. K+ nt. 3D Tennis. nt. Rugby Challenge nt. Rypty Challenge Championship Squash. Hard White's Snooker(see The G	22 99 8 99 8 99 7 99 8 99 8 99 8 99 6 99 7 99 17 99 19 99 20 99 7 99 5 99
sunship 2000 Hard Drivin 2. Hard Nova. Heraquest Hall Street Blues Hackberry Hound in Hollywood. K. n. 3D Tennis. n. Rugby Challenge n. Sports Challenge (5 12 K). shar 2. shar 2. K. Shar Shard	22.99 8.99 8.99 8.99 8.99 8.99 17.99 17.99 17.99 20.99 20.99 5.99 5.99 5.99
sunship 2000 Hard Drivin 2. Hard Nova. Heroquest. Hill Street Blues. Hook Huckleberry Hound in Hollywood. K+ nt. 3D Tennis. nt. Rugby Challenge nt. Rypty Challenge Championship Squash. Hard White's Snooker(see The G	22.99 8.99 8.99 8.99 8.99 8.99 17.99 17.99 17.99 17.99 17.99 20.99 7.99 5.99 22.99

P	/
Leander	9.99
Legends of Valour	24 00
Legends of Valour	17.00
Lemmings 2 (The Tribes)	10.00
Lather Wesses	16 00
being vvedpon	12.00
Later Const Torks Challenge	7.00
Loom Lotus Esprit Turbo Challenge Lure of Temptress (see The	Turneshort
AA1 Tank Distance	12.00
Mone Roy	17 00
Magic Boy Mega Traveller 1 [1 Meg]	17.99
Manahina	9.00
Megalwins Metal Mutant	8 00
Midwinter 2	14 00
Now Zooland Stone	0.00
Nich 2	17 00
Nick Folds	22.00
Nice I Gloo	10.00
Night Chife	10.00
Midwinter 2. New Zeoland Story Nicky 2. Nick 7aldo Nigel Mansell World Champ. Night Shift No Second Prize	17 00
Obitus	0.00
One Stan Reward	12 00
Operation Harrier	8 00
Obitus	11 00
Populous 2 (1 Meg) Populous Promised Lands. Powermonger & WW1 Data Disk. Premier Manager Premier Manager 2	10.00
Populous 2 /1 Meal	10.00
Panulous Promised Lands	17.00
Paymemonas & WAA/1 Data Disk	12.00
Promier Manager	17 00
Premier Manager	17.00
Prince of Persia	4 00
Pro-Tennis Tour	8 00
Pushover	
Pampart	16 00
Reach for the Skies	10 00
Piehr Woods	8 00
Risky Woods	10.00
Robinsons Requiem	10.00
Pohocon	6.00
Robocop 3	10.00
Pooling	17 00
Scrabble	20.00
Secret of Monkey Island	12 00
Rookies. Scrabble Secret of Monkey Island Sensible Soccer (192/193)	16.90
Shadow lands	8 90
Shadow Worlds	10 00
Shadow Londs Shadow Worlds Shuttle Sim City + Populous Simpsons (see Drec	Grantast
Sim City + Populous	10 00
Simpsons (son Dros	m Toom
Jilipsonssee Diec	in redinj

	3-	
Sleepwalker	21	00
Slicks	14	00
Sacra Carrada	14	00
Space Crusade Special Forces (512K)	22	00
Special Forces (312K)		77
Speedball 2	0	.77
Spellbound Dizzy	0	22
Starblade	0	33
Storm Master Streetlighter 2 (1 Meg)	19	33
Streetighter 2 (1 Meg)		32
Striker		
Strip Poker 2 + Data		99
Super Cauldron	17	.95
Superfighter Superski 2	17	.95
Superski Z	8	.99
Super League Manager	17	99
Super Space Invaders	8	9
Switchblode 2	8	.99
leam Yankee 2 (Pacific Islands)	9	.95
Tennis Cup 2		.99
Tetris	14	.99
The Greatest	21.	99
the ratrician	66	. У
The Immortal	10	.99
Thunderstrike	7	.99
Toki	8	.99
Tornado	22.	99
Toyota Celica GT Rally	6	.99
Transarctica	19	.99
Trolls	16.	99
Turbo Challenge Turbo Challenge 2 Turbo Challenge 3	8	.99
Turbo Challenge 2	8	.99
Turbo Challenge 3	16	.99
1196	22	.QG
Ultimate Golf	6	.99
Ultimate Golf UMS Compilation	27.	99
Honia	8	OC
War in the Gulf	20	99
War in the Gulf	19	.99
Winter Supersports	16	.99
Wizkid	16	.99
WWF1	8	99
WWF2	8	.99
SPECIAL OFFERS		
Dizzy Panic	4.9	00
DIZZY I UIIIC	4.7	1

SPECIAL OFFERS			
Dizzy Panic       4         Football Crazy       9         Kick Off + Extra       4         Microprose Golf       1.4         Ninja Collection       9         Popeye 2       4	99 99 99		

JOYSTICKS/ACCESSORIES
40 Capacity 3.5" Disk Box .4.99 80 Capacity 3.5" Disk Box .6.99 80 Capacity 3.5" Disk Box .6.99 Cheetah 125+ 7.99 Competition Pro Extra 14.99 Gravis Adv. Switch Joystick 22.99 Gravis Gamepad 15.99 Mouse Mat 1.99 Quick Joy Top Star 17.99 Quick Joy 2 Turbo 10.99 Quick Joy 2 Turbo 10.99 Suncom Tac 2 7.99 Suncom Slik Stick 5.99 Wico "Q" Stick 4.99

	3.5	BLANK	DISKS	
	TDK VERBATIM	PRECISION	UNBRANDED	RECYCLED
0	7.99	6.49	5.99	4.50
0	14.50	11.99	10.99	8.50
0	21.99	17.49	15.99	12.00
0	28.49	21.99	20.49	15.00
0	35.00	26.00	23.99	17.50
00	65.00	49.99	44.99	35.00

# GEMMING

The first in a series of tutorials from Ofir Gal to help you start programming GEM applications and desk accessories.

GEM is probably the most difficult yet rewarding part of the operating system, so a little perseverance is going to be needed here. The cover disk this month contains the essential tool for GEM programming – a resource file editor. K-Resource and HiSoft BASIC are all you will need to create the most complex of GEM programs.

#### WHAT IS GEM?

The Graphic Environment Manager consists of two separate libraries the AES and VDI, both of which are included in HiSoft BASIC using the LIBRARY statement. The BASIC names are gemaes and gemvdi. The VDI is the larger of the two and is used to output text and graphics to the screen or a printer via GDOS or SpeedoGDOS. The AES is the part of TOS that is responsible for windows, dialogue boxes and menus. GEM programs always have the extension .PRG, although some non-GEM programs also use this extension. Writing a GEM application means jumping in at the deep end; there is no gradual way of getting there, you just have to go for it!

#### **OBJECT TYPES**

The AES supports 13 object types which the programmer can select while constructing the resources. Most objects can have a border, some can have a colour as well. The possible objects are: Box: A plain box that can have different attributes like border thickness and colour.

Text: An object with text in it. The text can be aligned left, centre or right.

BoxText: Text surrounded by a box.

Image: A monochrome image of limited size. Normally used for logos.

ProgDef: This is a special type which is used for displaying object shapes that are not provided by the AES. Round buttons are a typical example.

IBox: This is like a box but is invisible if the border thickness is zero.

Button: The most common object. It contains a text string, which is always centred, and a fixed border. The border thickness is doubled on default buttons.

BoxChar: A box with a single character in it. One possible use is in file selector drive letters.

String: Just a text string - no border and always left aligned.

FText: This is an editable text field. For an example of this, select "Install Drive" from the desktop. The text field for entering the drive letter and name are FText objects.

FBoxText: Just like FText, but enclosed in a box.

Icon: An icon is an image with a mask. The mask is used to create a background for the icon and is normally white.

Title: This object is only used in menu bars.

Cicon: This fourteenth object was added with the introduction of the new AES as used on the Falcon. It is similar in appearance to the standard icon but typically contains 16 colours. LISTING 1 'loading a resource file

DEFINT a-z LIBRARY "gemaes"

'\$option k50
'\$include gem1.bh

IF FNrsrc\_load("GEM1.RSC")=0 THEN
 junk=FNform\_alert(1,"[3][Error while loading|resource file.][ Abort ])
 SYSTEM
END IF

'rest of program goes here

'freeing a resource file before quitting junk=FNrsrc\_free SYSTEM

#### TOS OR GEM?

Programs that do not use GEM are normally referred to as TOS applications and mainly use the .TOS or .TTP extension. They normally have a limited interface, often based around a command line with a blinking cursor. On the other hand, GEM applications are much friendlier to use. They have self-explanatory menus and dialogue boxes and let you use the mouse to click on buttons, select text and pull down menus. A well designed GEM program is nice to look at, easy to learn and fun to use.

TOS programs have a few things going for them. They are normally much smaller, use less memory and tend to be faster. And, of course, they are much easier to write. At the end of the day, users almost always prefer a GEM application – for instance, it is virtually impossible to have a complex word processor or database program without using GEM.

#### THE AES

The key to programming a GEM application or desk accessory is

knowing how to use the AES. A resource builder like *K-Resource* is used to create the resources the application needs. Follow the tutorial on pages 10 and 11 and then create a resource file called GEM1 with a single form – a dialogue box as shown in the boxout entitled "WHAT'S IN A DIALOGUE BOX". The header file must then be converted using the conversion program *KR2HB.TTP* which is supplied on the cover disk – see the boxout entitled "USING KR2HB.TTP"

The resource file is loaded into a program using a single AES call, FNrsrc\_load. This function takes the file name as a parameter and returns 0 if it failed. Failure is rare but can happen, in which case the program should not continue. The standard format for handling resource loading is shown in listing 1. You should always remember to remove a resource file before quitting. This is simple enough; just call FNrsrc\_free and the AES does the hard work for you.

Note the use of the "k" option which is used to reserve 50Kb of memory for the program, freeing the rest for the system. The \$include statement imports the header file



GEMBench is an example of a full-blown GEM application written in HiSoft BASIC. It features menus, windows, dialogue boxes and icons.

# ITUP

which will be used later on to manipulate the dialogue box.

The next step is to display the dialogue box you have created in *K-Resource* and interact with it. It won't do anything useful at this stage, but will be used for practice before we embark on a full GEM program.

#### **FORM HANDLING**

There are essentially two AES calls that are used to first display and then interact with a dialogue box. The drawing call is <code>FNobjc\_draw</code>, a function that returns 0 on failure. This is highly unlikely, so there is no need to check the return value, something that applies to many other AES calls. Listing 2 shows the full process; let's take it step by step...

First you need to obtain the memory address of the form that is required for the following calls. FNrsrc\_gaddr does the trick, placing the address in the variable tree&. This is followed by two FNwind\_update calls which are essential and will be fully explained later on in this series. form\_center (yes, it does have an American spelling) is then called to centre the dialogue box on the screen prior to displaying it. form\_dial is yet another call that seems to have no purpose but is in fact crucial and at last we can display the dialogue with FNobjc\_draw.

FNform\_do is the function that actually handles the dialogue box, much like FNform\_alert, waiting for the user to click on a button. FNform\_do is capable of much more as you will see next month. When the dialogue box is finally exited, another series of AES calls is made to return the AES to its original state.

Note how the CONSTant FORM1, which is the name of the form, is used to obtain the address of the dialogue box. Next month I will carry

LISTING 2 'form handling junk=FNrsrc\_gaddr(0,FORM1,tree&) junk=FNwind\_update(1) junk=FNwind\_update(3) form\_center tree&,x,y,w,h form\_dial 0,0,0,0,0,x,y,w,h junk=FNobjc\_draw(tree&,0,10,x,y,w,h) result=FNform\_do(tree&,0) form\_dial 3,0,0,0,0,x,y,w,h junk=FNwind\_update(2) junk=FNwind\_update(0) IF result=OKBUT THEN PRINT "OK" ELSEIF result=CANBUT THEN PRINT "Cancel"

#### WHAT'S IN A DIALOGUE BOX

This simple dialogue box is made up of three AES objects. The outer box is a standard one with an outlined border. There are two buttons, each set to be both a selectable and an exit object. In addition, the OK button is also set as the default object which gives it a thicker border.

You should name the form FORM1. Each object also has a name which is used internally. Make sure the OK button is named "okbut", and that the Cancel button is called "canbut". Remember, these names are going to be used by your program and are separate from the text that actually appears in the buttons. The object names are CONSTants that represent the index for each object and the index value is used to access the object in the program code. Whenever you save a resource file in K-Resource, an additional file with the extension .H is created. This file contains the CONSTants as they would be used in a C program. We provide the program KR2BH.TTP to let you convert this file to a BASIC format.

Your dialogue box called GEM1 should look like this... OK Cancel

on with this series, providing a fuller explanation of form handling and also showing you how to use radio buttons and editable fields, gradually introducing you to many of the tricks the AES is capable of.

#### **NEW COMMANDS**

FNrsrc\_load(filename\$): Loads a resource file into memory.

FNrsrc\_free: Removes a resource from memory. Must be called at the end of a program.

FNrsrc\_gaddr(type,index,tree&): This function obtains the address of a tree or an object and places it in the variable tree&.

FNwind\_update: This call is used to take over the screen or return it to the system. A fuller explanation of this rather complex call will be provided later in the series.

form\_center tree&,x,y,w,h: Used to centre a dialogue box. The new coordinates are returned in x,y,w,h and may be used later. Note that this call does not actually draw the dialogue box.

form\_dialflag,x1,y1,w1,h1,x2,y2,w2,h2: Like FNwind\_update, this call is used for various reasons that will be explained in detail later in the series.

FNobjc\_draw(tree&,start,depth,x,y,w,h): This AES function draws one or more objects, depending on the values of the parameters.

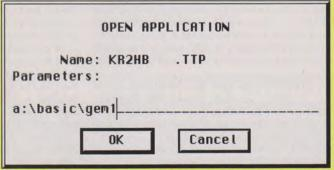
FNform\_do(tree&,edit): The actual form handler. Returns the index of the exit button selected by the user.

#### **USING KR2HB.TTP**

K-Resource produces C-style header files. You will need to use this program to convert such headers to BASIC each time you modify the resource file. The program is easy enough to use.

If you are using the standard desktop on TOS versions before 2.xx, double-click on the program and type in the full path of the file to convert.

You do not have to type in the extension. If you have TOS 2 or later, or an alternative desktop, you can simply drag the file and drop it on the KR2HB icon. The conversion only takes a few seconds and should produce a file with the same name but with the extension .BH, which stands for BASIC Headers.



To use KR2HB.TTP just type in the name of the header file.

# WHAT A GEM

To make C programs more visual requires GEM. Jon Ellis makes the introductions...

n the last tutorial, we ended with a question: why is the following bug particularly bad news?

while (TRUE);
do\_useful\_function();

The answer is that the function is never called, and control remains at the *while* line indefinitely. The effect of this is that the machine "hangs" in an unresponsive state, and a reset is needed to get out. Definitely one to avoid!

#### **GETTING FANCY**

So far in this series, all of our programs have featured very basic command line interfaces, made up of functions from the ANSI C library like gets() and printf(). No programming series involving the ST can carry on for long with this approach, as it is failing to exploit one of the operating system's most useful parts: GEM.

We have covered enough of C already to enable us to begin to explore how to use GEM to create a more sophisticated user interface. To unlock the potential of the ST in this way, a C program needs to be able

Desk File Block Find Compile

| Compile | Compile | Compile | Compile | Compile | Compile | Compile | Compile | Compile | Compile | Compile | Compile | Compile | Compile | Compile | Compile | Compile | Compile | Compile | Compile | Compile | Compile | Compile | Compile | Compile | Compile | Compile | Compile | Compile | Compile | Compile | Compile | Compile | Compile | Compile | Compile | Compile | Compile | Compile | Compile | Compile | Compile | Compile | Compile | Compile | Compile | Compile | Compile | Compile | Compile | Compile | Compile | Compile | Compile | Compile | Compile | Compile | Compile | Compile | Compile | Compile | Compile | Compile | Compile | Compile | Compile | Compile | Compile | Compile | Compile | Compile | Compile | Compile | Compile | Compile | Compile | Compile | Compile | Compile | Compile | Compile | Compile | Compile | Compile | Compile | Compile | Compile | Compile | Compile | Compile | Compile | Compile | Compile | Compile | Compile | Compile | Compile | Compile | Compile | Compile | Compile | Compile | Compile | Compile | Compile | Compile | Compile | Compile | Compile | Compile | Compile | Compile | Compile | Compile | Compile | Compile | Compile | Compile | Compile | Compile | Compile | Compile | Compile | Compile | Compile | Compile | Compile | Compile | Compile | Compile | Compile | Compile | Compile | Compile | Compile | Compile | Compile | Compile | Compile | Compile | Compile | Compile | Compile | Compile | Compile | Compile | Compile | Compile | Compile | Compile | Compile | Compile | Compile | Compile | Compile | Compile | Compile | Compile | Compile | Compile | Compile | Compile | Compile | Compile | Compile | Compile | Compile | Compile | Compile | Compile | Compile | Compile | Compile | Compile | Compile | Compile | Compile | Compile | Compile | Compile | Compile | Compile | Compile | Compile | Compile | Compile | Compile | Compile | Compile | Compile | Compile | Compile | Compile | Compile | Compile | Compile | Compile | Compile | Compile | Compile | Compile | Comp


to access GEM. This is done using a library of GEM interface functions, or **bindings**; see the box for more details.

#### **GETTING READY**

All we need to do is make a couple of changes to the configuration of the compilation environment to allow GEM programs to be compiled. In *Prospero C*, the GEM library is the file *CGEM.BIN*. This library will have to be included when our programs are linked. This is simply a matter of telling the C workbench what we want: click on the "with CGEM" item on the "Link" menu, so that it becomes ticked.

Up until now, none of our programs have used the mouse. When run from the workbench, they have started in an environment with a blank white screen, a black text cursor and no mouse pointer. GEM programs expect to find themselves running on the shaded desktop background with an active mouse. To tell the workbench to give GEM

Linking the CGEM.BIN GEM library.



Preparing to run a program under GEM.

programs the right environment, tick the "Run under GEM" item from the "Run" menu.

Finally, these changes to the workbench setup should be saved using the "Save configuration" option from the "Options" menu.

#### LET'S GO

Having made these changes, the C workbench is now ready to compile our first C program using GEM. In



Your first GEM program!

#### **HOW DOES IT WORK?**

Let's look at how our first GEM program works. There's a lot of material that's new in this program, as a quick glance at the listing will show. The remainder of this tutorial will focus on the structure of the program and the new C language features, leaving a detailed explanation of the GEM calls for the next instalment.

the C.TUT folder on the cover disk is

a file called ALERT.C. Load this file

into the workbench, and compile and

link it. If the linker throws up error

messages complaining of "unsatisfied externals" like APPL EXIT.

included in the link.
Running the program

APPL\_INIT and so on, the CGEM.BIN file has not been

results in the display of a

simple alert box with one

button. Clicking the but-

ton returns control to the

desktop or the workbench, depending on where the

program was run from.

If you've not already got hold of the GEM manuals via the Readers' Offer, now is probably a good time to do so. Trying to write software that uses GEM without documentation can be very frustrating.

Back to the listing. The first thing to notice is that the program includes two new header files. These contain declarations for the functions contained within the GEM library. The AES part of GEM deals with high level facilities like drawing and animating dialogue boxes. The VDI provides much lower level operations such as drawing lines and text.

main() is very simple. It calls functions to set up and close down the GEM programming environment. Between these calls, it actually does the apparent work of the program: displaying an alert box using the GEM call, form alert().

The key parts of the listing are the functions that do all the GEM housekeeping. Although these do little that the user can see, they are essential. In fact, initialise\_GEM() and shutdown\_GEM() are much more comprehensive than we strictly need at this point, but you should be able to use them as useful building blocks in your own programs.

initialise\_GEM() is the more complicated of the two functions. In addition to the various new GEM library functions, it also illustrates some new C features. First, all the local variables are of the "short" type,

#### **BELLS AND WHISTLES**

The interface between the operating system calls that make up GEM and a high level language like C is provided by a package of adaptor routines called bindings. These routines allow a programmer to write software that uses GEM without having to worry about the nuts and bolts of how the GEM interface works at the machine code level. Similar bindings allow C programs to interface to other parts of TOS, such as the XBIOS functions that control the video and sound hardware.

The GEM bindings take the form of a set of library functions, just like the ANSI standard library functions we have used so far. There is one important difference though: you will find the ANSI library functions as part of any ANSI-compatible C package on any platform, from a VAX to a PC, from a Mac to the ST. These functions will always have the same names, take the

same arguments, and perform the same tasks.

Theoretically, a program that uses only the ANSI library should have a strong chance of recompiling with few problems on any ANSI C system, regardless of the underlying hardware. This is part of the concept of portability, which is a favourite buzzword of C programmers. Of course, things are rarely that simple...

In contrast, the GEM library functions are specific to systems that run GEM. Functionally, this means the ST family, as any foothold that GEM had in the PC world has now been completely eroded by the advance of Windows. Programs that use other parts of TOS such as the GEMDOS, BIOS and XBIOS are equally tied to the ST.

For this reason, it's important to remember which functions are part of standard C, and so will be useful to you on any system, and those that are ST-specific.

which is a variety of integer (see box) of the right size for dealing with GEM.

The numbers in curly brackets forming part of the work\_in array declaration are a list of initial values for the elements of the array. You'll remember from an earlier tutorial that local variables with the auto storage class begin life with junk values, unless explicitly initialised.

The first number in the list gives the value for work\_in[0], the second for work\_in[1], and so on. Sometimes in C listings you'll see fewer items in the initialiser list than there are elements in the array. In such cases, C initialises the surplus elements to 0.

The final new C language feature is contained in the odd-looking couple of lines:

```
if ((ap_id = appl_init())
== -1)
return(FALSE);
```

This is a piece of shorthand that is frequently used by C programmers. The code is functionally the same as:

```
ap_id = appl_init();
if (ap_id == -1)
  return(FALSE);
```

It relies on a feature of C that can seem a little strange to those coming from a BASIC background. In C, assignment to a variable is not just an action, it's also a mathematical expression with a result.

The value of the result is the same as the value of the right-hand side of the assignment. As an example, the value of the assignment

```
total = 56;
```

is just 56. This means that wherever

we need a value, it is possible to put an assignment. Following on from the example above, if we had two variables that both needed initialising to 56, we could write:

```
total1 = total2 = 56:
```

In most other forms of this construct, brackets are needed around the assignment to make sure that it is done first. This is the case in the alert program: we need to call <code>appl\_init()</code> to get a value for <code>ap\_id</code> before we can test its value.

This feature is extremely useful, not just because it can save a line of typing, but because it allows some programming tasks to be written in a quite elegant way. See if you can work out what this fragment does:

```
while ((c = getchar()) != ESCAPE)
    printf("The ASCII code for %c is
%d\n",c,c);
```

#### **TOOLING UP**

In this tutorial you've seen how machine-specific features like GEM integrate into the C programming environment. You've also met the important programming concepts of portability and implementation-dependency, and had a first sight of a GEM program in C.

Next time we'll finish looking at the alert box program, and then go on to design a dialogue box interface for the backup-file purging program. To do this, we'll need an essential tool for developing GEM programs: a resource editor. Quite by coincidence of course, just such a beast, K-Resource, happens to be featured on this issue's cover disk! You've got a few weeks to learn how to use it...

#### THE LONG AND SHORT OF IT

You've already come across "long" which defines an integer type that may hold larger values than a standard "int". "short" is designed to store smaller integer values in a space-economic fashion. The trouble is that C does not lay down how big a number can be before it is too big for an "int", and so needs a "long"!

This decision is left to the programming team producing each individual compiler system. As a result, the size of an int varies from computer to computer, and from compiler to compiler on any given computer. The only guarantee that C makes is that a "short" will never be bigger than a "long".

Code that relies on a particular data type being of a particular size is termed implementation-dependent. In general, this is thought to be a bad thing, but it can be difficult to avoid, particularly when dealing with operating system interfaces. In this case, GEM needs to work with 16-bit integers, so the "short" type was used. The "int" type would have done just as well too, but would not have made the point!

To help you when looking at code, here is a comparison of the sizes of integers in *Prospero* and *Lattice* C (default configuration):

Туре	Prospero C	Lattice C
char	8 bits	8 bits
short	16 bits	16 bits
int	16 bits	32 bits
long	32 bits	32 bits

```
/* GEM AES function declarations */
#include <aesbind.h>
#include <vdibind.h>
                               /* GEM VDI function declarations */
** The program starts here...
void main()
  if (initialise GEM() == FALSE)
          return;
  form_alert(1,"[1][IA GEM program writtenlin Prospero C !!][ Ok ]");
  shutdown_GEM();
int initialise_GEM(void)
  short work_in[11] = {1,1,1,1,1,1,1,1,1,1,2};
  short work_out[57];
  short physical_handle, dummy;
  if ((ap_id = appl_init()) == -1)
          return(FALSE);
  physical handle =
graf_handle(&char_width,&char_height,&dummy,&dummy);
  handle = physical handle;
  v_opnvwk(work_in,&handle,work_out);
  if (handle == 0)
          appl_exit();
          return(FALSE);
  VDI_active = TRUE;
  screen_width = work_out[0] + 1;
   screen_height = work_out[1] + 1;
  vq extnd(handle,1,work_out);
   screen_planes = work_out[4];
  graf mouse(ARROW,0);
  return(TRUE);
void shutdown_GEM(void)
  if (resource_active == TRUE)
          rsrc_free();
  if (VDI_active = TRUE)
          v_clsvwk(handle);
  appl_exit();
```

#### SEPTEMBER ISSUE IS SOLD OUT...

...but we still have some of the cover disks! If you missed out on Prospero C and would like a copy of the disk along with the first tutorial, send £2.50 (payable to Europress Enterprise) to: *Prospero C Disk*, ST Review,

Europa House, Adlington Park, Macclesfield SK10 4NP.

#### 'S for MOI

olour? Now you can with Atari "FlexiKolor Kit". Each Atari FlexiKolor kit comes complete with everything you need to print in colour, including superb software. The colour kit is simple to use, the ribbons fit exactly the same way as your black ribbons so it will not affect your guarantee. Also on all models listed below

paper alignment is automatic, you do not have to manually align. PRINTS AS GOOD AS COLOUR PRINTER. If your printer is not listed below please phone. Atari FlexiKolor kits for Star LC10, LC20, all Star 24 Pin. Panasonic 1080/81/1123/1124. Epson FX80, LQ100, LQ400, LQ800 etc. Citizen 120D+, NEC P6, P6+, COMPLETE KIT £39.95

- Balance control for picture enhancement
- Select area to be printed

- Page control Colour sieve

- Automatic poster mode for larger than A4 Gamma correction (fully adjustable and saveable) Spooler for colour letterheads etc
- Multiple copy control Colour correction
- Colour/mono catalogue function
- Imports a large range of file types including (IMG) larger than screen size, tiny, Spectrum 512, IFF, Degas, Neo, IFF (Amiga), HAM (Amiga) yes you can even print Amiga pics.
- Colour separation (Print colour on your Bubble Jet)
- Dot pattern control

- Ideal for T-shirt printing Now with 'smooth' control, get rid of those jagged edges. Large range of dithering (dot pattern) modes.
- Run in any resolution, view, manipulate and print in any other
- Colour catalogue function will print a miniature of each picture
- configurable between 1 to 8 across
  Will drive 9 or 24 pin Star, Citizen Swift, Panasonic, NEC,
  Epson, Canon etc. The colour pictures possible with this new version will astound you.

STILL ONLY £39.95 inc UPGRADE FLEXIDUMP PLUS TO FLEXIDUMP PLUS 2

ONLY £11.95 inc. RETURN MASTER DISKS

#### T-SHIRT PRINTING RIBBONS

4 Colour Citizen Swift	£29.95
4 Colour Citizen Swift (Reload)	£14.95
4 Colour Star LC10	£14.95
4 Colour Star LC200 9 Pin	
4 Colour Star LC200 9 Pin (Reload)	£12.95
4 Colour Star I C200 24 Pin	£29.95
4 Colour Star 24 Pin (Reload)	£14.95
4 Colour Seikosha SI 95	£29.95
4 Colour Seikosha SL95 (Reload)	£14.95
1 Colour Citizen 120D/Swift	£11.95
1 Colour Star I C10	£11.95
1 Colour Star LC200 9 Pin	£11.95
1 Colour all Star 24 Pin	£11.95
1 Colour Epson FX80/LQ400/MX80	£11.95
1 Colour Epson LX80	£11.95
1 Colour Epson FX100	£11.95
1 Colour Panasonic KXP 1080	£11.95
1 Colour Taxan/Canon 1080A	£11.95
Heat transfer Pens 5 large red/orange/yellow	/green/
blue, Large pens have a marker size nib£	14.95 a set
Heat transfer Pens 5 large red/orange/yellow blue, Large pens have a marker size nib	/green/
blue, Small pens have a fine nib£	12.95 a set
HP Deskjet (T-Shirt Printing Ink) black refill	£14.95
HP Deskjet T-Shirt Printing Ink) black refill HP Deskjet (T-Shirt Printing Ink) tri colour ref Transferlag' for putting prints onto ceramic, aluminium etc. (for use with T-Shirt riphons a	ill£39.95
Transferlag" for putting prints onto ceramic,	glass,
aluminium etc (for use with T-Shirt ribbons at	nd inkel

T-SHIRT RIBBONS NOW AVAILABLE IN RED, BLUE, GREEN, BROWN, YELLOW and BLACK AND FOR A WIDE RANGE OF PRINTERS
Phone our order line on 0923 894064 ALL PRICES INCLUDE VAT AND CARRIAGE

How to order: Enclose cheques/PO made payable to: CARE ELECTRONICS or use Access/Visa.

# MAIL ORDER CARE ELECTRONICS Dept STR, 15 Holland Gardens, Garston, Watford, Herts, WD2 6JN. Tel: 0923 894064 Fax: 0923 672102

Don't throw away your plastic printer ribbon cases when the ribbon wears out. Just take the top off, take out the old ribbon and reload it with a new one. It's simple. Full instructions supplied.

Reloads for:-Star LC200 9 Pin 4 Colour (Normal Ink)

.5 Reloads - £23.95

5 Reloads - £29.95

1 Reload – 65.99...........5 Reloads
Star 24 Pin 4 Colour (Normal Ink)
1 Reload – 65.99..........5 Reloads
Citizen Swift 4 Colour (Normal Ink)
1 Reload – 66.99.........5 Reloads
Panasonic KXP2180/2123 4 Colour (Normal Ink) .5 Reloads - £29.95

1 Reload – £6.99.......... 5 Reloads – £29.95 Ink ribbons also available in Gold, Silver, Magenta, Orange, Purple, Brown, Green, Blue, Red for a wide

#### NO MESS INK REFILLS FOR HP DESKIET PAINTIET AND CANON BUBBLEJETS

"CARE THREE PACK" will refill HP51608A Cartridge 3 times. The Canon BC-01/5J48 Cartridge 3 times. Three Pack available in Yellow, Magenta, Cyan, Red, Blue, Green, Brown, Purple, Black £14.98 each. "TRI-COLOUR PACK" 1 refill of Yellow, Magenta and

Cyan £17.95.

"CARE SIX PACK" will reful HP51608A Cartridge 6 times. The Canon BC/01 Cartridge 6 times. 6 PURE BLACK REFILLS ONLY £24.95

Please state type when ordering

# TEL: 0453 882793

WE ASK YOU TO TELL US WHAT YOU WANT ON YOUR DISKS FOR £1.25 PER DISK INC. P&P

#### LICENCEWARE - PRICES VARY

POW 16	FREAKED OUT 2 - Find your way through the maze	£3.00
BW 122	SUPER SCRAMBLE - Horizontal scrolling shoot 'em up	£2.75
	PROBE ST v2.1 - Ripper utility exclusive to Merlin	£3.95
EXC 2	NOSTRAM '93 - Brilliant maze/shoot 'em up exclusive	£2.00
OCL 2	MURDER ON THE ORION EXPRESS - Humorous sci-fi mui	rder mystery £3.00

#### PD/SHAREWARE - £1.25 PER DISK

MPD 1661 INVOICE MASTER - Superb invoicing system MPD 1553 FATE MASTER - Graphic adventure game

MPD 1617 MAGIC TOMB - Maze game

MPD 1646 PAD v2.4 - 1 Meg. Best PD art package


MPD 0825 MICHAEL'S BIG ADVENTURE - Graphic adventure game for children

To order any of these, complete the coupon and send it with cheque/P.O. payable to Merlin PD. To get a catalogue send 3 x 1st class stamps.

lame
ddress
Postcode

### A F WEAVER ENGINEERING

071 267 3308



LONDON N19 5AB WE STOCK 1000'S OF

ATARI ST TITLES

AND MOST OF THEM ARE

JUST £1.35 EACH!!! OUR LIBRARY CONTAINS VAST QUANTITIES OF DISKS INCLUDING ACCOUNTS, ARTS, BUSINESS, EDUCATION, GAMES, MUSIC, PROGRAMMING, PUBLISHING AND MUCH MORE.

**OUR FREE CATALOGUE CONTAINS OVER 30 A4** PAGES CRAMMED TO THE MAX WITH 1000's OF UNBELIEVABLE BARGAINS

Please phone for free advice and quotations on all your hardware expansions or upgrade requirements.

Callers by appointment only

# FaST Club

For users of Atari ST & Falcon computers

7 Musters Road - Nottingham - NG2 7PP Tel: 0602-455250 - Fax: 0602-455305

#### Software

	Address 1.6	£12.95	Imagecopy 1 (Mono)	£ 9.95
	Astronomy Lab	£24.95	Imagecopy Colour	£14.95
	C-Font2	£ 9.95	Key Master	£ 6.95
	CalAssistant	£19.95	Molgraph 2	£24.95
	CalAssistant SL	£29.95	Mouse Master	£ 9.95
	Clip Art Catalogues (2)	£ 4.00	Mouse Tricks 2.15	£ 9.95
	TW Clip Art Catalogue	£ 2.95	Multiprint	£ 9.95
	TW Clip Art Set 1	£ 8.50	PageAssistant	£29.95
	TW Clip Art Set 2	£ 8.50	Redacteur 3.15	£99.00
	TW Clip Art Set 3	£ 8.50	Redacteur Lite	£69.00
	Easy Text Plus DTP	£19.75	Redacteur Junior	£39.00
	Easy Text Pro DTP	£39.95	Trimfont	£ 9.95
	EdHack	£14.95	Ultimate Virus Killer	£ 9.95
	Fontkit Plus 4	£24.95	Universal Item Selector I	11£14.95
	Fonty: Calamus Font Editor	£11.95	Warp 9	£24.95
0	FontGDOS and Drivers	£ 2.95	X-Debug	£24.95

#### Second Time Around

20 x 3.5" DSDD disks £5.95

Following re-organisation of our PD catalogue we have lots of disks that have been used, reformatted and re-labelled. A bargain!

#### Newsletter setter

☐ Fontpac+ Newsletter Set £14.95 Complete set of fonts suitable for use with Timeworks Publisher or any other program that uses GEM bit-mapped fonts. Ideal for newsletters, magazines, reports, and booklets. Requires high-res monitor and 300-dpi printer.

#### Fonts to go

☐ Textstyle - launch price £14.95 Another cracking program from Jeremy Hughes, author of Imagecopy. Enter your text into Textstyle, select a Calamus or GEM font, add text effects and justification, and the resulting picture file can be imported into a whole range of packages. Great for generating headlines for wordprocessors like First Word Plus, Redacteur or Write ON; or use it with an art package such as PixArt to make posters, banners, greetings cards, etc. Thousands of applications. RRP - £19.95

□ Textstyle bundle £9.95 Order Textstyle at the same time as Imagecopy2 or PixArt and save another £5.

#### PD and Shareware

☐ ST Club Catalogue Free Probably the most comprehensive catalogue for the ST. Details on hundreds of PD and Shareware disks plus specifications of all of the products listed in this advert. Disks cost £1.25ea; or just £1 for subscribers!

☐ Falcon Club Catalogue Free Details of our Falcon specific software.

#### What a picture

☐ Imagecopy 2 There is no better way to grab, view, convert and print images on your ST or Falcon. Supports 9pin and 24-pin Epson compatibles, Cannon BJ. HP Desk/Laserjet mono and colour printers.

#### Only the best

☐ View II £14.95 "The most useful utility ever written" ST Format.

#### Fast and furious

☐ Warp9 v3.8

At last, the Falcon enhanced version of our highly acclaimed screen accelerator package, Warp 9.

#### New stocks!

☐ Your Second Manual £8.95 Hidden away in an office in Denmark we have unearthed what must be the last stocks of this classic ST book. If you feel as if your computer knows more about computing than you do, then you need this book! A brilliant introductory text for beginners or anyone new to Atari computers. This is the authorised printed version of Y2M: beware of imitations!

#### **Great fonts**

☐ Calamus Font Set £8 50 10 DS disks of PD and Shareware fonts in a box.

☐ PageStream Font Set £8.50 10 DS disks of PD and Shareware fonts includes four disks of PostScript fonts.

☐ STC Fonts Catalogue £2.95 Catalogue and printouts of the fonts in our professional quality range of Calamus fonts

#### Omikron

software publisher. Our release schedule for the

☐ PixArt

£34.95



Feature packed true colour pixel painting program. PixArt is very quick supports digitizers and graphic tablets, supports all ST-TT and Falcon

screen resolutions (monochrome to 16.7 Million colours) and runs on all fully GEM-compatible graphics cards.

Other highlights: you can zoom in or out of the picture and still use all the drawing tools. PixArt has very creative block manipulation facilities that will be of great use to DTP users. PixArt is fully Falcon compatible. Wonderful, wonderful! is how the German Atari magazine TOS summed up its feelings about PixArt! Available: Now.

☐ Freeway



A new generation database that combines free-form text database structures with traditional field structures. Accessible internal SQL-structure and fully Falcon compatible. Available: February

☐ Mortimer

Memory resident multi-function utility that can be Features include: text editor,



printer spooler, keyboard macros, screen grabber, disk utilities such as file copying and disk formatting, and a pop-up pocket calculator. Available: Now

☐ Mortimer DeLuxe

£34.95

Even more features: ten text editors, file search, disk copier, better file selector, time scheduler with alarm, and more... Fully compatible with ST, TT and Falcon computers. Available: February

### **ST Applications**

a monthly magazine for ST users. Full of informative and authorative articles ST Applications is an essential read for all Atari users who are serious about getting the best out of the

Don't take our word for it, here are some unsolicited comments from happy readers unfallingly interesting, superbly written NWF really excellent value GFS invaluable service for ST users PS consistently impressed AS no hesitation in renewing my subscription PPK you can read it again and again RF Originals of these letters available for inspection

Falcon **Applications** 

Includes our mag-in-a-mag supplement on all things Falcon

#### Subscriptions

- ☐ 12-issues: £24.00
- 3-issue trial: £5.00
- ☐ Sample issue: £2.50

Overseas subscriptions welcome, in fact 25% of our readership live outside the UK. Air Mail subscription rates: Europe - £27; RoW - £37.

Risk Free. Susbcriptions to ST Applications are risk free. Write asking us to cancel your subscription and the full unused balance of your subscription will be refunded by return of post. We have been publishing software books and magazines for the Atari market for over 8 years

#### **Dust Covers**

These dust covers are manufactured from top quality water resistant and tear proof nylon fabric coated with tough polyurethane and treated with an antistatic inhibitor. Unlike cheap PVC covers they may be washed and ironed. Covers are grey with blue piping

#### **Computer Covers**

- ☐ 520STFM/1040STF/STE £5.45
- ☐ Falcon030

#### **Monitor Covers**

- ☐ 12" monitors £6 95
- ☐ 14" monitors £6.95

#### Please specify monitor make and model:

- **Printer Covers** □ Dot Matrix Printers £5.95
- ☐ Lasers/Deskjet £7.95 Please specify printer make and model:

#### Books

- Users' Guide to 1st Word £ 6.95
- ☐ ST 3D Graphics Programming £22.95 £18.45
- ☐ Atari ST Basic To C ST Disk Drives: Inside And Out £18.95
- ☐ ST Machine Language £18.45
- ☐ Atari ST Programmer's Guide £22.95
- ☐ Desktop Publishing: The Book £ 6.95
- ☐ Introducing ST Machine Code £19.75
- ☐ Midi and Sound Book for ST £17.25
- ☐ Musical Applications of the ST £ 5.95
- □ Tech Ref Guide Atari ST Vol 2 £19.95
- ☐ Tech Ref Guide Atari ST Vol 3 £22.95
- ☐ Guide to Timeworks DTP £ 995
- Your First Basic £14.95
- C-Manship Complete Atari ST £14.94
- ☐ ST Assembly Lang' Workshop £14.95

#### Ordering

... Tick the items you require and send this advert, a photocopy, or just a list on a sheet of paper with your name and address, along with a cheque or Postal Order, to us at: ST Club, 7 Musters Road, Nottingham, NG1 1PS. Please allow up to 4 days for your goods to reach you. Sorry, we do not take credit card orders or telephone order

Overseas Orders Welcome - Please request a copy of our Overseas Price List. Membership -You do not have to join or subscribe before you can buy from us, and you are not under any on-going obligation to buy from us when you do subscribe.

Cheque/PO enclosed. From:

...... ☐ ...Delivery: £1.25 for orders under £20

- M ... VAT included in all prices
- ... Catalogues & Telephone support FREE

# FAST READING

Have you noticed QWK being mentioned in our list of Atari BBSs? Graeme Rutt explains all...

ne way to use a bulletin board is to log on, read messages and reply to any that grab you, but spending less time on-line leads to a smaller phone bill! Off-line readers (OLRs) help in this aspect as they are programs that allow you to read and answer all your mail off-line at leisure. Only two short calls are required: one to download all new messages, one to upload any replies.

The most common OLR format is the QWK standard which is found on most Atari boards. There are several PD and shareware programs available – see the box for three of the most common.

#### WHAT IS OWK?

There are two sides to using QWK. The BBS you call must be set up correctly to send and receive QWK mail and you must use an OLR to read and reply to mail. The BBS side is dealt with by using a standard terminal program.

If a BBS has access to a QWK mailer then it will probably be accessed either from the main menu

Internet's QWK system.

QWK menu will have a configuration option where you must make sure that you select an archive file format (ZIP, LZH or ARC) to use. It is also handy to set up the maximum number of messages to receive per message base. You could end up with a QWK file several megabytes in length if you don't!

You'll need to find out how your BBS' QWK mailer decides which message areas to include in your mail. The clever ones take the information from the areas you have toggled on and off in the BBS proper. Less intelligent systems make you toggle areas on and off inside its configuration system. Find out which system the BBS mailer uses and select the message areas you want.

The option to get your message packet is often called "Scan Packet" or something similar and it may take anything up to several minutes to create your mail packet. Follow any prompts – for instance, "Compress Packet?" and "Transfer Protocol" – to



Selecting an area in Captain's QWK.

create and download your new mail.

Once you've read your mail and replied to it, an OLR will create a .REP packet – a compressed file full of your messages in QWK format – to be uploaded. Redial the BBS, enter the QWK system and use a command such as "Upload .REP Packet" or "Upload Replies". Follow the prompts and upload the .REP packet.

In a nutshell, that's what QWK mailing is all about at the bulletin board end – now all you have to do is learn how to use one of the many QWK off-line readers and you'll be in business.

### COMMON QWK PROGRAMS

MTQWK by Wolfgang Zweygart • available from <<internet>>


An excellent QWK reader with a fully GEM'd interface. Easy to set up via a single dialogue box – simply click on "Paths To...", under the configuration menu. Selecting message areas and messages is simple and intuitive and editing is made a breeze by the very good internal editor. Comes with no compression or external editing programs.

# Captain's QWK • available from most turbonet and NeST networked BBSs

A strange "nearly GEM" offering. Configuration is difficult, spread over several dialogue boxes. Everything happens in a small GEM window – use the arrow keys to scroll as there are no scroll bars! Has its own internal editor but has trouble with the WINX AES enhancement and so will probably have difficulties with both MultiTOS and the Falcon.

# IMHO by Ian Print • available from CIX and some networked BBSs

A semi-GEM program that uses dialogue boxes in part but no drop-down menus. Edit IMHO.CFG appropriately with a text editor before you run the program. Includes some on-line help via the <Help>key. Comes with no internal editor but does include an external editor and a zip archiving program in the package.



Current Packet is KEITHPT.123

Read Messages
Close Packet

Read Pers Messages
Enter New Message
Load Repty Packet

Diew Replies
Rdd to Previous REP

Save Bookmarks
Use ACCessories

Pause
Run Program

IMHO's main selection screen.

# ALL ABOARD!



Mark Baines with his fourth set of Atari-specific BBSs...

#### I'LL TRY THAT ONCE!

INFO: Dial-in: 0453 765378 (Stroud)

Sysop: Mark Taylor Times: 24 hours

Speeds: Up to 14400 bps with V42bis

NeST 90:106/150 NeST 90:106/150 TurboNet 100:1051/0 FidoNet 2:251/35 AtariNet 51:501/150 FishNet 777:300/0 TrekNet 107:1701/20

VNet 46:9614/29 ByteNet 88:440/4 TechNet 111:440/8

ST-PD-Net 10:1/2

Running at 25MHz with a serial port at 38400 baud, I'll Try That Once is very slick and is in so many networks that you needn't go much further for all your comms needs. It supports all the major Atari networks and there are also eight on-line games including Space Empire Elite. Mark is keen to have any one set up as a point from him.



There is an exclusive Merlin PD Library File Area where callers can order the catalogue and both download and upload files. Mark is also helping develop the *WettWare BBS* system in conjunction with others in FishNet.

#### **DIGITAL IMPULSE BBS**

INFO: Dial-in: 0555 772016 (Glasgow)

Sysop: David Malins Times: 24 hours

Speeds: up to 14400 bps with V42bis

NeST 90:105/6 TurboNet 100:106/2 FidoNet 2:259/64 AtariNet 51:501/154

Digital Impulse specialises in all types of Tracker music and has echoes for the Amiga and ST. There are five music style sections – ambient, electronic, metal/grunge, classical and rave/dance music. Each section has at least ten or more mods in them, most with around thirty files. There is also every Tracker



program for the ST including the new eight channel Tracker for the STE.

As members of the main Atari networks, with plans to join more, and QWK mail OLR support there is something for everybody here.

#### **ATLANTIS BBS**

INFO: Dial-in: 081-715 5420 (London)

Sysop: Laurence McDonald

Times: 24 hours

Speeds: up to 16800 bps with V42bis

NeST 90:102/102 TurboNet 100:1011/16 FidoNet Awaiting address AtariNet 51:502/3 PixNet Awaiting address

Atlantis specialises in all types of graphics especially SPX pictures and utilities, animations, rendering and demos although other areas are also strongly supported, such as utility, text and Falcon files. Archimedes, PC and Amiga areas are also available so you can keep up to date with what is happening there.

The PixNet network is mainly graphics orientated (with some sound) and carries a few message areas but its main strength is the number of files it carries with a high level of quality images.

Atlantis will soon become a multi-line/multi-user system with the addition of CD-ROM access to graphics libraries and other files. It already imports the major file echoes from Germany.

#### **BLACK CAT BBS**

INFO: Dial-in: 0222 707359 (Penarth)

Sysop: Mark Butler Times: 24 hours

Speeds: Up to 14400 bps with V42bis

NeST 90:106/0 TurboNet 100:1051/1 FidoNet 2:251/27 AtariNet 51:501/0 VNet 46:9614/46.0

Mark has 500 message and 300 file areas regularly updated from AtariNet and NeST file areas, including Sdn, ADS, SKY, Clipper, Remote Access, Maximus, Windows, Novel and Geneology – so there is something for everybody on Black Cat. There is support for the Falcon and hardware such as Turbo 25MHz. Mark is currently testing a Turbo 33MHz for Atari Workshop!

Black Cat is also in STPDnet and is the SouthWest host for NeST and AtariNet.

#### **BLACKWATER BBS**

INFO: Dial-in: 081-299 3933 (London)

Sysop: Gordon Drayson Times: 24 hours

Speeds: Up to 14400 bps with V42bis

Blackwater is a new and interesting BBS run by Brandt Fernandes Europe Ltd – the company behind Atari Workshop, System Solutions and Sumner Type.

Callers can leave messages relating to repairs or ask technical questions about Atari Workshop/System Solutions' software or hardware. The latest news and up-to-date information about products can be found, and even orders can be placed.

Blackwater BBS is not connected to any of the networks at the moment let's hope that it will be soon.

Want to express a heartfelt opinion?
Drop me a line and think about what you can spend your £25 on if your missive is chosen for the Star Letter...

# LETTERS

#### **TIMEWORKS TOO...**

Your comments on the Next Month page of December's issue of a "usable" version of Timeworks 2 had my mouth watering. Having the "save" feature enabled led me to believe that what I was going to get was the full working version of the program.

The reality was very different. With GST's "watermark" across the page on every print out, the program is no better than a demo – so why didn't you label it as such? Last year's *Timeworks 1* program was a far better offer. To charge us an extra 50p for this rubbish is downright insulting. **Leo Vincent, West Midlands** 

You've raised two different points, Leo. The first is whether our cover disk version of Timeworks 2 is "usable". What we gave you was the full on-screen program along with a four-part series encompassing ten pages of tutorial to really allow you to "get into" DTP. The full Timeworks 2 package comprises seven disk! As for the GST watermark, this was mentioned in three places in the magazine including on the cover disk label itself. We certainly didn't try to hide the fact.


The increase in cover price wasn't for Timeworks 2 – we could have squeezed the program onto a single disk. It was to let us bring you a second cover disk packed with some of the best utilities currently available for the ST. You would probably need to buy four PD disks to get these programs, and the cost would be significantly higher than the extra 49p we added to the cover price.

As for the Timeworks 1 cover disk last year being a better deal, of course it was, as it was complete in all respects – and the unbelievably high price that had to be paid for the right to cover mount this was partly responsible for ST Review being canned by the previous publisher.

Why do you buy ST Review?
Purely for the cover disk? If so,
I'm failing in my job to bring you
the best editorial coverage of any
ST magazine. That Xmas issue
had reviews of Protext 6, Chagall,
the T Board, MiniS hard drives,
the HiSoft upgrades, Outside and
Photo Show not to mention over
15 pages of excellent tutorials on

everything from programming to working with a word processor...

Flying high – the Xmas cover disks included some superb utilities such as Let 'em Fly which gives you keyboard shortcuts in dialogue boxes.



#### **HAPPY CHAPPY**

First and foremost I must say that you are doing a great job with excellent content, information, Cover Disks and so on. Keep up the good work!

I have got an ancient STFM, TOS 1.02, single-sided internal drive... you get the picture? Anyway, I convinced my missus that I was in desperate need of some serious upgrading and checked out some offers in mags and some local hi-fi stores. We decided to try our local Currys (are you serious?) store. To our surprise there it was, a sparkling 1040STE, with Family Curriculum Pack 2. Could we stretch our budget to accommodate such a worthy piece of kit? I approached the assistant nervously. "How much?" I squeaked. "£149.99" was the reply. Well, you could have knocked me down with a feather! I hurriedly fumbled out the blue folding stuff, settled up, and quickly set off home. Needless to say I am one happy chappy!

The moral of this story is, that if you are considering purchasing a "sensible" computer, heed my tale of joy and happiness!

By the way, I would just like to thank the staff at Currys, Gants Hill, Essex, especially Elaine, for all their help. I know some companies come in for some stick (often justified) but they were great! Cheers!

Neill Kirk, Chigwell, Essex

You were in luck, Neill – the price of a 1040STE with Family Curriculum II should be £199!

Interesting to hear that you bought it from Currys, the more domestic appliance side of Dixons who, from my experience, tend to sell Amigas and games consoles by the bucket-load. Perhaps the recent price cuts have convinced some retailers that there is life in the ST market yet.

#### FATED FALCON

Whoa! Stop! Cease! Desist! The Falcon is a most wonderful piece of kit, on that we are all agreed. However, at the moment it is far too expensive.

My experience with the ST has taught me that the Falcon will be next to useless without at the very least, 4Mb of RAM and a hard drive exceeding 100Mb, which at £900 puts the machine out of my price range. I have invested a lot of time and money on software and hardware for my ST, which I am reluctant to give up without good cause.

The point of this letter is not to denigrate the Falcon, but merely to point out that I shall not be buying the machine within the foreseeable future. As such I am fed up with buying your magazine, which is supposed to be for the ST, with the occasional article thrown in for the Falcon. Enough is enough — let's get back to the ST, thank you very much.

D McGeachie, Mansfield, Notts

I couldn't agree with you more; the Falcon is too expensive despite the fact that the price has dropped by around £200 over the last few months. And yes, I also agree with your premise that 4Mb is the minimum memory required to get anything useful out of the machine. With 1Mb of RAM, the colour video memory requirements are too prohibitive.

But I draw the line when you intimate that ST Review is giving the Falcon too much coverage. In the past three issues, only seven editorial pages out of nearly two hundred have been dedicated to Falcon-specific programs – not a bad balance and probably in keeping with the ratio of STs to Falcons out there...

### GOT SOMETHING TO SAY?

ST Review is your magazine and putting pen to paper gives you direct contact with us. As editor, I read every letter that you send and carefully select the ones for publication. I receive far more letters than can be printed, so make yours interesting if you want to see it in these pages!

It may simply be that you have a constructive criticism about an article in ST Review, or that one of our columnists has inflamed you with his honesty. Whatever the reason, drop a line to me, Vic Lennard, at:

Points Of View, Atari ST Review, Europa House, Adlington Park, Macclesfield SK10 4NP.

Please do not send stampedaddressed envelopes; personal replies cannot be entered into.

All mail received is considered for publication unless otherwise stated and we reserve the right to edit letters where necessary without altering the context.

#### **IRRITATING ICONS**

What is this obsession with the icons that so pervade programs available for the ST? Until the user becomes familiar with these icons he or she is forced to refer to the instructions, and when different programs use differing icons the problem is only multiplied; it can be a nightmare for the casual user. Some icons are so finely detailed and complicated that even on my Atari SM146 monitor I am often unable to understand what they are trying to indicate. It would appear that a competition has developed among smart-arse programmers to develop ever more esoteric icons.

We do have a well proven and standard medium for communication in the language we read and speak. What is wrong with merely displaying the word or the words to indicate the nature of the function, as in 1st Word Plus? This whole icon culture has a nasty smell of exclusivity and an amateurism which is all very well for the spotty herberts who like pretty pictures to adorn the few applications they may use between the life-wasting games they play, but for those of us who want to work in a more straightforward, professional environment it is a major irritation. I have spoken to a



number of people who use computers either at work or home and have found an overwhelming opposition to this iconism and exclusive dependence on the mouse, the latter of which often causes a hit or miss on closely situated function "buttons". Furthermore, I wish programmers would provide guidance via the <Help> key that so often sits redundant.

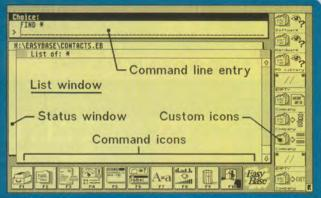
I was totally disappointed with Easy Base. I have tried out a number of databases in my search

for something suitable and this has to rank among some of my worst. Not only was it full of incomprehensible icons, but it has an over-dependence on the mouse and it is not at all easy to use. The fact that one can backspace over field names is a blatant example of sloppy programming, appalling for a commercial package worth over £100. For all its faults, for now I'll stick with *ProData*.

I Bateson, Hanworth, Middlesex

The like or dislike of programs that use icons instead of, or as well as, drop-down menus is very much a subjective affair. There are good and bad examples and while I certainly disagree with you regarding EasyBase, I can accept your opinion.

Given the choice between a Command Line interface or mouse-driven menus, I'd go for the latter every time, and yet you, the readers of ST



Pretty pictures – do you prefer icons or a Command Line?

Review, voted Arnor's Protext as the Word Processor of the year. Let's be grateful that there is a good enough selection of ST programs to cater for all of our individual tastes and needs.

As for your comments about the <Help> key, you get no argument at all from me – and I would take the issue further. How about every text-based program using the <Delete> key to actually delete text? And why do we have to tolerate different keyboard shortcuts for each program – if they're supported at all? There again, if we had such a professional approach to programming on the ST, would we still have the plethora of excellent PD and shareware utilities?

#### **MORE SHAREWARE**

First of all, I really like your magazine – it is almost perfect. It is a very good read and the commercial programs included are always excellent (and often the only way some users can afford them). Easy Money, Flair Paint and Write On are all very good (guess what I'm using now).

However, when you have a large commercial program, there is not much room on the disk for anything else, and while the programs may be good, they are not always useful to everyone. So why not add a second disk of PD stuff? This could complement the PD Zone, without being too much extra bother.

David White, Ealing, London

One problem of running a letters page is the turn around time between receiving a letter, using it and the final copy appearing in print. In David's case, his letter was written before our Christmas edition which, indeed, had two cover disks, the second jam-packed

with good PD and shareware, and the current issue has the likes of Selectric and Teradesk.

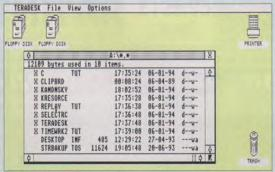
Viewed from a purely financial side, putting an extra disk on the cover should increase the price of ST Review by over 50p. My personal feeling is that four pounds is an awful lot of money to pay for any magazine, irrespective of the number of cover disks.

Letters is your forum. Do you agree with David? Would you like to see a second cover disk full of PD and shareware at the cost of an increased cover price? Drop me a line and we'll discuss this point further.


#### LADY IN WAITING

In the December 1993 edition of ST Review, Tony Kaye asked for letters from ladies who use computers.

A short time ago, my son bought a PC and gave me his old 520STFM which I use for Genealogy.



Super shareware - Teradesk is an excellent replacement desktop, and it's on this issue's cover disk!



Branching out – Family Roots is just the ticket for family trees!

I purchased Family Roots, Data Manager Professional and 1st Word Plus. All pretty basic you may say, but with my bronze-age brain cells (I won't see 49 again!) it's been an uphill battle trying to make sense of the manuals. However, I now know exactly what I am doing and am pleased with the results. Very soon I will have a brand new STE 1040 and will be able to get at the 1Mb goodies on your Cover Disks.

I do appreciate that most of the people out there are "computer literate" (Tony's Open House Column) but please don't ignore the learners – we are doing our best. Your magazine has been of great help to me – thank you very much. Joan Edwards, Wallasey,

Joan Edwards, Wallasey, Merseyside

Five years ago, I set up a consultancy on the back of a single MIDI sound module whose manual was totally incomprehensible, so you have my sympathies! As someone who has written the odd manual or two over the years, I also appreciate how difficult it is for someone who knows the program inside out to "get down" to the level of a beginner.

Add the current financial restraints of letting someone spend, say, six months constructing an excellent manual along with the inevitable German to English translation and it is easy to see why we are inundated with many manuals that would have been better off remaining in their original tree-like state.

At ST Review, we realise that there are a lot of people out there like yourself who want to work with their ST but need help – and I have a distinct feeling that the majority of ST owners are not "computer literate" – hence our tutorials.

In this area, no other ST magazine comes close. We've just completed a six-part word processor series, are part way through working with DTP and about to start a set of Paint tutorials. If there are any other areas that you would like us to cover, please don't hesitate to drop me a line...

ATARI ST/STE PUBLIC DOMAIN SOFTWARE 123 HAZELWELL CRESCENT, STIRCHLEY, BIRMINGHAM B30 2QE, ENGLAND

021-458-4345

FOR A COMPLETE DISK CATALOGUE SEND £1 OR A BLANK DISK.

PD Software only £1.50 each, 10 or more £1.25 each, 15 or more then choose two free PD Disks

We stock: Demos, Art, Music, Business, Clip Art, Games, P.O.V., General, Utilities, Program, Sound Trackers, Adventure, Education, Communications, plus loads more!!!! Powerfist/Licenceware

Please make cheques/postal orders payable to: A. FERN

#### 16/32 Systems..... 1st Computer Centre ......24, 25 AF Weaver Engineering ......98 Analogic.....IBC AWF PDL.....106 C.G.S.....12 Care Electronics ..... Datagem ..... Drives ......22 Eagle Software ..... Evesham Micros..... Fast Engineering ......106 Floppyshop.....22 Gasteiner.....38, 39

HiSoft.....OBC

#### Advertisers' Index

Ladbroke	28
L.A.P.D	62, 63
Merlin	98
MT Software	
New Age PDL	76, 77
Premier Mail Order	93
Silica Systems	21
Special Reserve	
ST Club	99
System Solutions	9
T.S.C	31
Tumblevane PDL	
Warpzone PDL	72, 73
Wizard Games	26
Wizard PD	30

#### Engineering requirements

\* GUARANTEED SAME DAY SERVICE

£34.99 + parts computers received by 11.00 a.m.

\* NORMAL SERVICE £24.99 + parts (Typically 24 hrs)

Door to door pick up + delivery anywhere in the U.K.

Also Mono + Colour Monitors

Central London

Low Cost upgrading STE to 1Mb ..... STE to 2Mb ..... STFM to 1Mb ... STFM to 2.5Mb £13.99 £49.99 £44.99 £79.99 £25.00 TOS 1.4.. TOS 2.06 £47.00 £39.95

144, Tanner St., Tower Bridge, London SE1 2HG

Tel. 071-252 3553



ISSUE 11 - March 1993 DTP • High Density Internal Drive Step-by Step • 16MHz Processor for any ST ON THE DISK - Breakthru

ISSUE 16 - August 1993

OCR Senior NVDI DeskJet 1200

NO LIMITS

ISSUE 20 - December 1993

Image Processing special
 The lastest game

reviews\* Geneva Preview\* Atari Works
ON THE DISK — Easy Base worth £100

• DTP in Colour • PhotoCD • Colour Printing



ISSUE 12 - April 1993 Arcode classics on the ST • 16MHz Processor rade Step-by-Step • MultiTOS Preview



ISSUE 13 - May 1993 Digital sound on the Falcon® Buying a printer DA's Vector
 VGA monitors
 Oversco



ISSUE 18 - October 1993 Born Yesterday - Eight years of the ST. ON THE DISK — Easy Money worth £25 ON THE DISK - Concerto worth over £40



 Optical, Floptical and Syquest Drives Digitage • DGraph • Monitoring the Falcon ON THE DISK - Flair Paint worth £35



ISSUE 21 - Christmas 1993 Protext
 Chagall
 T Board
 ST Accelerator MiniS Hard Drives Outside Photo Show
ON THE DISK — Timeworks 2/Utilities





ISSUE 22 - January 1994 • Cubase Audio • Easy Text Vector • Prism Paint 2 • Geneva • Warp 9 • Dogfight
ON THE DISK — Replay Stereo

T-Shirt



If you've missed any issues, now's your chance to obtain them. But hurry - stocks are limited...



#### **BACK ISSUES ORDER FORM**

lease seria me.		
Issue 11, March 1993	£4.50	
Issue 12, April 1993	£4.50	Name
Issue 13, May 1993	£4.50	
Issue 16, August 1993	£4.50	Address
Issue 18, October 1993	£4.50	
Issue 19, November 1993	£4.50	
Issue 20, December 1993	£4.50	
Issue 21, Christmas 1993	£4.50	
ST Review T-Shirt	£3.95	
Issue No's 1-10, 14, 15 and 17		Tal No.

Please allow 14 days for delivery. Send cheques payable to:

Europress Enterprise at Europa House, Adlington Park, Macclesfield SK10 4NP or phone Vicky 0625 878888 (9am-1pm only) quoting your credit card no.

Analogic Computers

Unit 6, Ashway Centre, Elm Crescent,

Kingston-Upon-Thames, Surrey KT2 6HH

TEL: 081-546-9575 FAX/TEL: 081-541-4671

£59.95

520/1040 ST/STM/STF/STFM/STE ......  delivery back by courier service



We pick up computers for repairs and memory upgrades for Next Day delivery to us by Courier Service for only £5.00 + VAT

MARPET DEVELOPMENTS OFFICIAL XTRA-RAM DELUXE INSTALLERS

520 STE to 1 Meg..... 520 STF/STFM to 1 Meg .....\* £59.95 \* £17.95 \* £59.95 520 ST/STM/STF/STFM to 2.5 Meg .....£89.95 520 STE to 2 Meg..... .....\* £114.95 520 ST/STM/STF/STFM to 4 Meg......£139.95 520 STE to 4 Meg.

(subject to availability)

QUANTUM/MAXTOR MECHANISM WITH CACHE

Compatible with all ST/STF/STFM/STE/Mega ST/Mega STE/Falcon Profile 50DC.....£249.95 Profile 170DC.....£369.95 Profile 120DC.....£319.95 Profile 240DC .....£479.95

• POA for Higher Range of Profile Series II and SCSI Bare Drive

### SCSI BARE QUANTUM WITH CACHE

£129.95 170Mb..... £269.95 120 (Maxtor) Mb.....£199.95 240Mb .....£349.95

1040 STE Family Curriculum Pack II 1040 STE Music Pack Falcon 030 with or without Hard Drive



with Hardware Switch

Solderless DIY Kit

STE TOS SWITCHER...£29.95 STE TOS ROMS...£39.95 STE TOS SWITCHER + 2.06 ROMS...£69.95



with Hardware Switch

**Solderless DIY Kit** 

£79.95 including 2.06 ROMS

£129.95

High Resolution Monochrome Monitor

including VAT excluding delivery

.POA Philips CM8833 Mk II

	the state of the s	Name and Address of the Owner, where the Owner, which the
STFM/STE Power Supp	olies (Service Exchai	nge)£29.95

NEW STFM/STE Power supplies with ONE YEAR WARRANTY .....£49.95

#### ACCESSORIES and EMULAT

STE/STFM Scart Lead .. £14.95 10 Blank Sony Discs STE/STFM Lead to Philips CM8833 IL£14.95 10 Blank Unbranded Disks.
Philips CM8833 Dust Cover ......£6.95 Forget Me Clock Forget Me Clock... £21.95 Twin Joystick/Mouse Port ext Lead .. £5.95 PC Speed. £59.95 Squik Mouse... £14.95 AT Speed 8. £199.95 AT Speed C16. Mouse Mat. £4.95

1 Meg 3.5" Internal Drive		£44.95
High Density 3.5" Internal	Drive	£54.95
High Density 3.5" Interna	Drive + Module	£79.95

#### HP550 Colour £549.95 RINTERS HP510 £299.95



 All prices include VAT and NEXT DAY DELIVERY subject to availability • Fixed charge for repair does not include Disk Drive Replacement & Keyboard

All prices subject to change without notice
 We reserve the right to refuse any ST Repair
 Please allow 5 working days for cheque clearance

VISA

## New Software for a New Year



#### **Business Applications**



### **Atari Works**

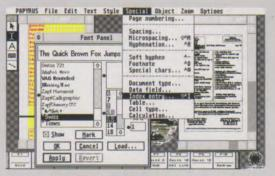
The comprehensive, up-to-date, integrated business package for any Atari 680x0 computer with 2Mb of memory and a hard disk. Atari Works contains a word processor, a spreadsheet and a database in one program, so that swapping between the applications is a piece of cake

The word processor contains all the normal editing functions plus the drawing of lines & boxes, graphic import, spell checker and thesaurus, mail merge etc.

The spreadsheet is as powerful as many people will ever need - organise your data clearly and simply as text, percentage, fixed or floating-point or currency and then, using the 53 built-in functions, create interdependancies between your information. Then display the results graphically with pie charts, line graphs etc. and cut/paste these into the word processor!

The database is a joy to use; create as many fields as you need and position them on your form using the mouse. Once the data has been entered you can sort it, match records, find specific entries and produce reports, all quickly and simply. It is easy to import data from other databases and export data for use with the mail merge facility of the word processor.

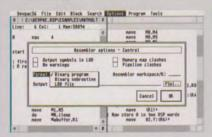
All modules support the new SpeedoGDOS and are fully integrated - Atari Works is probably the most powerful integrated package yet seen on the Atari computers.



If you need a high-end word processor with many desktop publishing features then Papyrus is the new package for you.

The application is ideal for producing all types of professional-looking output, from one-page flyers to complete manuals. With extensive SpeedoGDOS support, paragraph styles, headers, footers, footnotes, reliable undo, automatic table of contents, flexible zoom, index creation, full margin control, freely adjustable paper format, letter micro-spacing, GEM vector import, text flow around objects, master pages, RTF support and more, Papyrus is the premier choice for all serious writers and designers.

#### **Programming**



#### DevpacDSP

Another new programming package joins the HiSoft family of languages for the Atari 680x0 computers. DevpacDSP is a complete development system for the Motorola 56001 digital signal processor used in the Falcon030.

Remember that we've also updated our DevpacDSP consists of a fast 56001 other programming languages for the assembler, fully integrated with our Falcon. Devpac 3.10, Lattice C 5.60 and friendly GEM editor, which supports HiSoft BASIC 2.10 all contain extra macros, conditional assembly, include libraries/include files for the Falcon, an files and direct production of .LOD extended debugger that works in all files or Falcon binary plus an Falcon resolutions and much more. The easy-to-use GEM-based debugger for Modern Atari System Software book (free disassembling and stepping through with Lattice C 5.60) gives full Falcon your code, modifying registers, setting developer documentation. breakpoints etc.

If you have difficulty obtaining our new titles, just call, quoting your



Rec. film Play film


#### Video/Music

Extend Load pic





The best-value real-time video digitiser you can buy. VideoMaster is available for the ST/STe and, in a special enhanced true colour version, for the Falcon. VideoMaster RGB includes our new colour splitter, ColourMaster and produces amazing quality colour stills.



Clarity is our latest sound sampling system for the Falcon. Featuring an extensive sample editor, a complete drum sequencer and a powerful MIDI controller, Clarity is an ideal companion for all musicians. Includes extra hardware for CD (44.1KHz) and DAT (48KHz).



#### **Utilities**



### RLEKIN 3

This popular collection of utilities for all Atari computers gets another facelift. Harlekin 3 contains a multitude of enhancements including a multi-file editor, a new communications module with a scripting language, support for high density disks, a new Alarms module,

for use with the Manager, separate keyboard and font editors and much more. The whole package has a new look, with all modules in a window or a flying dialog so that they can be moved and the memory configuration is now even simpler. Upgrades from Harlekin 2 cost only £19.95.

All products on this page are either available now or by the end of January '94 - please call to confirm availability.



The Old School Greenfield Bedford MK45 5DE UK. Tel +44 (0) 525 718181 Fax +44 (0) 525 713716

Access/Mastercard/Visa/Switch/Connect card number and expiry date and we will despatch the goods within 5 working days. For an extra £5 we will despatch the day of order by ParcelForce 24 hour service. Ask for our new 32-page catalogue.



© Copyright HiSoft 1993, E&OE.