

## ARE YOU READY FOR A

The Godfather™ A computer adventure which captures the very essence of the Godfather trilogy, where Domination, Power, Wealth and Justice are all part of the game plan.

- Digitised sound effects.
- Full colour bitmaps allowing stunning detail and realism.
- Unique graphic interaction sequences.

Available on: Atari ST, Amiga and PC (VGA only)

TM and © 1991 Paramount Pictures. All rights reserved. The GODFATHER is a trademark of Paramount Pictures. U.S. Gold authorised user.



G-LOCTM

At the controls of an experimental super plane you plunge headfirst into the unknown fighting territory. Fast and frantic G-Loc takes you to the edge!



 36 missions and three 'player selectable' modes.

 Armed with impressive lazers and a missile guidance system.

Available on: C64 & Amstrad cassette & disc, Spectrum cassette, Atari ST and Amiga © 1990, 1991 SEGATM. All rights

of SEGA ENTERPRISES LIMITED.

Indiana Jones™ and the **Fate of Atlantis Action Game** Nazi Germany has rediscovered the Lost Kingdom of Atlantis, and with it the formula to produce the ultimate bomb. Only one obstacle stands in their way - Indy! 9 lavishly detailed action packed locations.

> Dazzling 3D isometric world - click from one camera angle to the next. Awesome animation, music and sound effects.


> > Indiana Jones™ and the Fate of Atlantis © 1992 LucasArts **Entertainment** Company. All rights reserved. Indiana Jones and Indy are registered trademarks of Lucasfilm Ltd.



## .. SERIOUS EXPERIENCE!



## CONTE



## ON THIS MONTH'S COVERDISKS

#### THE FOOD OF THE GODS

Load and enjoy the inspiration for the likes of Populous and Utopia!

There's a whole game on disk one
— Powerplay, specially commissioned from Arcana, is an
isometric chess 'n' trivia game
that's based around warring Greek
gods.

So get back to the Parthenon, sharpen your wits, and then pit yourself against the finest that Fate has to offer. . . .

#### AND ON OUR SECOND, "SWINGING" DISK

SWING to the sounds of Feeling Partner, with our useable demo of the much-awaited music arranger from MPI. . .

SWING your bat and be hit for a six by the canny little sports sim, International Cricket. . .

#### AND THERE'S MORE...

Spread the word – and have masses of fun in the process, by learning how to create your own magazine, adding pictures and sound, with ST-Zine, the latest Fanzine Shell. It's exclusive to ST Review.



#### **FEATURES**

#### **38 TURNING A NEW LEAF**

The ST Book, Atari's latest portable, falls under the spotlight. Is it more than just a tool for musicians?

#### **42 BURSTING THE BUBBLE**

The top ten bubblejet printers are subjected to test. Which is the one for you?

#### 54 BOOST YOUR PERFORMANCE

For very little expense you can fit extra memory and greatly enhance the performance of your machine.

#### 122 CHOOSE THE RIGHT SEQUENCER

Our head-to-heads continue with benchmark tests of Fractal Music Composer and the latest from Ladbroke, MIDI Studio Master, and a comprehensive buyers guide follows.

#### 128 NEW DIMENSIONS

How does STOS 3D compare to its rivals? Find out how it's being used to create a new shoot 'em up

#### 136 FULL THROTTLE


Software accelerators allow windows to open at the speed of blinking eye — so how will Software Solution's new program, NVDI, fare against the already-established Quick ST?


#### 138 THE TOP 30 EDUCATION PROGRAMS

The first in a three-part series on learning guides for your children, la creme de la creme, as Miss Jean Brodie says. This month it's spelling guides.

#### 147 WHERE IN THE UK CAN MY ST BE REPAIRED?

In need of a quick fix? Repair your ST and get everything in order with a quick trip to one of these dealers.





UPGRADE YOUR 520 BY
UP TO TWO MEGS STARTING AT THE
RIDICULOUSLY LOW
PRICE OF £15.50,
INCLUDING POSTAGE
AND PACKAGING.
THERE'S NO CATCHES,
YOU WON'T FIND A BETTER OFFER ANYWHERE!
TURN TO PAGE 59 FOR
DETAILS NOW!!

## N T S



#### REGULARS

#### 8 NEWS

Atari drop the price of the family curriculum pack and announce the launch of the Falcon 0.30 — and, at last, Postscript compatibility has been made easy. . .

#### **16 FIRST IMPRESSIONS**

What's up 'n' coming in the games market? We've got more sneak previews than there's space to mention...

#### **20 COVERDISKS**

Change the course of ancient history in our specially commissioned strategy, Powerplay; arrange your own compositions with Feeling Partner; be bowled over by International Cricket and become your own publisher by using ST-ZIne.

#### **61 SUBSCRIBE TODAY**

Get ST Review brought to your door and get a fantastic new game, an art package or a printing program.

#### **67 SCREEN SCENE**

What's hot and what's rot in the world of gaming? Expert mouse-men and joystick wagglers vent their opinions. . .

#### 99 LYNX GAMES

If you've got to have a handheld, get one from Atari.

#### 110 PD ZONE

Welcome to the PD Zone, where you'll find tests, tips and techniques that relate to the growing world of freeware, shareware, licenceware and public domain.

#### **122 PRODUCT TESTS**

This time round it's the serious stuff, with reviews of the latest in hardware and productivity software.



#### **SCREENSCENE**

What's hot and what's rot in the world of computer games?


Another World	102
Damocles	105
Knights of the Sky	79
Pacific Islands	68
Race Drivin'	80
Space Crusade	72
Unreal	76
Wonderland	85
World Class Rugby	83
VFM	88

#### **GET THE BLUES**

The mag within a mag that's brimming with information for the serious user

Joystick Round Up	148
Using the Desktop – first steps with your ST	152
Secondhand goods – a buyer's guide	155
STOS tutorial - using a game writing program	156
Sticky Moments - build a mouse/joystick switch	158
Oldies but Goldies – classic programs re-lived	160
COMMs - Communicate with others	172
User Groups- Go clubbing with your computer	174
Books and Mags	175
Charts	176
Plain English – a few terms explained	177
Next Month	178

## ST REVIEW ISSUE 1 MAY 1992



Editor Garth Sumpter
Production Editor Heather Turley
Art Editor Gordon Barrick
Designer Fiona Bourne
Contributors
Mark Smiddy, Pat Winstanley,
Dave Burns, John Mallinson,
Ken Ward, Chris Jenkins, Paul
Presley, Frank O'Connor, Mark
Patterson, Steve Keen, Steve Merrett, Rik Haynes.

Managing Editor Steve James
Advertising Manager Tom Glenister
Deputy Advertising Manager Martyn James
Senior Sales Executive Michelle
Gardiner
Sales Executive Karen Neill
Classified Production Manager
Esther Rodd
Production Assistant Remzi Salih

Marketing Manager Marc Swallow Marketing Executive Sarah Hillard Publisher Garry Williams

Editorial and advertising Tel: 071 972 6700 Fax: 071 972 6701

Atari ST Review, EMAP Images, Priory Court, 30-32 Farringdon Lane, London EC1R 3AU.

Distribution BBC Frontline Ltd, Park House, Park Road, Peterborough PE1 2TR. Tel: 0733 555161.

Subscriptions
PO Box 500, Leicester LE99 OAA.
Tel: 0858 410510 or 0858 410510
(answerphone).

Back issues PO Box 500 Leicester LE99 OAA. Tel: 0858 410510

## Blue moon . . .

... you saw me standing alone

The Star Business Series is in a class of its own. Because for quality, value for money and hassle free printing, the blue Star logo stands alone.





Specifications: Business Series \* LC20 – 9 pin, 80 col, 180cps draft 45 cps NLQ \* LC-15 – 9 pin, 136 col, 180 cps draft 45 cps draft 45 cps NLQ \* LC24-10 – 24 pin, 80 col, 180 cps draft 60 cps LQ \* LC24-15 – 24 pin, 136 col, 200 cps draft 67 cps LQ \* LC-200 – 9 pin colour/mono, 80 col, 225 cps draft 45 NLQ \* LC24-200 – 24 pin, 80 col, 222 cps draft 67 cps LQ \* LC24-200 Colour – 24 pin colour/mono, 80 col, 222 cps draft 67 cps LQ Standard drivers are available through your Star Registered Dealer.

The Business Series was designed for the rigours of the office. Which means it's better designed, packed with features and easy to use. But it's also affordable by serious home users.

Competitively priced, the range comprises seven dot matrix printers. From the LC-20, the new low cost printer to replace the award winning LC-10. To the LC24-200 Colour at a price our competitors charge for black printing.

The blue Star logo. The mark of a better printer.

For more information, contact your local Star Registered Dealer or complete the coupon.



Star Micronics U.K. Ltd., Star House, Peregrine Business Park, High Wycombe, Buckinghamshire HP13 7DL. Tel: (0494) 471111. Fax: (0494) 473333.

			any information	on the
21	iar Business Se	eries. Please	send me some.	
N	ame			
A	ddress			
Po	ostcode		Tel	



HMSO preferred. For information, ring 0603 695250.

## GUIDE TO ICONS



This icon denotes text-based adventures, that are played by entering commands in the form of an adventure parser. Examples include Wonderland and Operation Stealth



Games which are similar in content to adventures, but are graphics-based and rely on little or no keyboard input.Heimdall and Mercenary III are good examples.



A breed unto itself, racing games involve getting into some sort of speed machine and seeing how fast it can go. Classic racing games involve Lotus 2 and Stunt Car Racer.



Any game that lets you compete in a physical contest. The best of these are so realistic that after a game you are left exhausted and needing a shower These include Kick Off 2, Microprose Golf etc.



Strategy - Involves pure brain power and a planning to win, with little emphasis on physical reaction. Populous II and Sim City fit into this category.



The Grand-daddy of all video games is still used as inspiration for new products. Remember, the smash-hit Arkanoid. . .



For all those little brain busters and quick thinking, why not take a glance under this icon, where you'll find games like Lemmings and Tetris



This is where all the pure action games hang out, usually arcade licenses. An adrenalin pumpin blast, would have this icon put with it. Turrican and Final Fight



Role Playing - Role Playing games differ from adventures as your character has the ability to grow with experience. True RPG's include Bard's Tale titles.



Anything that lets you climb into the cockpit of a plane, tank or boat, and take on real enemies. F-19 and M1 Tank Platoon are the sort of thing you'll find here.



Platform games are those horribly addictive scrolling games that have you leaping from level to ledge. Harlequin and Robocod explain what we mean.



Arcade Strategy - For games that tax the brain cells as well as joystick reactions, look no further. Midwinter and Elite are arcade strategy games.



Not so much games, as full flight trainers. These games are highly sophisticated and include classics like F19



Everything you ever needed to know about Communications on your Atari. From Electronic mail, to sending faxes and networking



If a review has anything to do with music or your Ataris MIDI ports, whether we're reviewing a music package or a musical



Program - Articles on programming, different languages, operating systems in fact anything that pertains to programming.



Look out for this icon if you want to read a eature that lets you know which add-ons are worth buying and how to use them. . .



The icon to watch for. We mean to help the buyer in you so ST Review will be synonymous with the words value and fairness.



If a package covers clip art, photos, scanners or is anything to do with drawing/art packages, then you'll see this sign.



Utilities are not given a lot of space in other mags but we will. Well, without them, an ST is almost naked.



One of the most popular uses for Ataris is as word processors and so printers are important buys for everyone.



Broad-based interest articles will carry this logo. Articles on software houses, products, groups or even repairing your machine.



Want something that will help you to title that family video? Any program that can be utilised for video gets this icon.



You'll see these in the Game Tips section - they are the STR rating of just how difficult we think the game is. one is easy, ten is hard. Here at ST Review
we believe in
making things
simple — not
patronising, but
accessible and
easy-to-understand. That's why
we colour code our
sections, and that's
why we introduce
articles with the
icon system. . . .

When we review a game, we pride ourselves that we know enough ablout computer games to be able to make a balanced, informed and accurate assesment of the actual entertainment value of the package.

For every game that is reviewed we provide a series of easy-to-understand icons, symbols and scoring systems to provide you with an immediate and easily digestible method of rating the products.

#### GUIDE TO PRODUCTIVE SOFTWARE

At ST Review, we believe in aivina readers choices. That's why when we review non-game programs, we never review then alone. We comparative in reviews - so that new products can be reviewed alongside established ones. Giving the reader every chance to draw a comparison between programs and products that they know and don't know.

## EWS THE FALCON HAS LANDED

#### LETTER FROM THE EDITOR



"As Editor of a new magazine I'm supposed to do what's trendily known as setting out my agenda. I've got to nick a few phrases from the marketing department, blow a large

trumpet and trot out a few well-worn prejudices.

Well, I won't have any truck with that sort of thing except, perhaps, to trot out a well-worn but, I think, perfectly justifiable complaint about the type of magazine that ST owners haven't been getting. How many times have you traipsed along to the newsagent only to be faced with indifference: indifference to the need for clear and accessible tutorials; indifference to your needs as a buyer. . . I hope that issue one of ST Review will satisfy the need that readers have shouted loudest about namely not having a magazine that gives you the right editorial mixture of information, interest and insight.

From leisure and pleasure to number-crunching and databases, we intend to look at all uses of the ST and evaluate the wealth of available software in each category. We'll look, learn and test them to destruction while comparing them with similar programs. And once we have the results, we'll hand them all onto you in a format that means something.

Starting on page 31 there's a comprehensive questionnaire - and soon we'll be inviting readers to the office for a chance to tell everyone, from the Staff Writers up to the head of the company, just exactly what they want from us. . .

Which brings me to my final point. I hope that we will succeed (my instincts are that we will). And I trust that you will help us. . .

But nothing will speed us toward success more quickly than your opinions, your thoughts and your letters - they'll be one-thousand percent fresher and more useful than any sort of sales pitch or agenda"

Garth Sumpter, Editor.

1 . 1, vel .

Amid a wealth of rumours and speculation, the Falcon 030, Atari's top-secret Amigabustin' home computer was finally unveiled to a select few in Hanover at the CeBit show. ST Review was there to welcome the new machine...

Atari has finally unveiled its amazing new machine, the Falcon 030. Hailed by a spokesman for Atari US as "An Amiga-buster that's gonna kick some Commodore ass", the Falcon has been the working title for Atari's development of the machine, based around the 80030 series chip that the company has used for the TT. But Atari bosses have refused to release further details of the new

machine, which has led to growing speculation in the British press about its specification.

The machine has been seen by ST Review however. It was shown during the CeBit show to "friends of Atari" and German software developers. By the time you read this, the developers will have received the first machines in order to begin developing business and utility software for it.

Britain has also been recognised by Atari for its expertise in software development, especially games, with companies like Electronic Arts, DMA and Images all expected to be at the forefront of games design for the new machine - games that utilise all the new technology used in the

#### ATARI COMPUTERS

Price reductions across the whole range of Atari computers have just been announced. . .

Atari UK has announced a series of price cuts which will effectively reduce the price of every machine in its existing product range.

The STE520 Discovery Extra Pack which is bundled with four games will drop £30 in price. Atari maintains that reductions in production costs have enabled the price cuts.

Right now Atari seems to be gearing up for a long, tough battle, with the company taking on new staff for key marketing roles. It's rumoured that further prices cuts and rebundling of the Family Curriculum pack could be expected before the release of the new Falcon computer.


Atari is now looking to raise the profile of the range of business machines which have been subject to the largest price cuts. The entry-level Mega STE with one megabyte of memory sees its price fall to £499 excluding VAT.

The TT range will also see some large price cuts and will now



Atari computers - the cost is down but further price reductions are expected.

become more widely available in Britain thanks to "overcoming international production constraints". The entry level TT 030/2 can now be bought for £995 excluding VAT bringing the cost of the entry-level machine to a new, less-than-£1000 price tag.



uct in this country before a full range of peripherals and software have been developed. They do not anticipate the machine being released before early 1993.

as a retail prod-

The price is still the subject of some conjecture, with Atari reluctant to name a price, but in an interview with ST Review at the Hanover show. Dr Hans Riedl of

Atari Germany said that the new machine was to be "consumer-priced" to compete with the Amiga. This would put the top price for a basic machine at around the £600 mark. This price should dispel some of the rumours about the machine being based around the new, prohibitively expensive 80040 chip.

If the specification remains the same as the machine that ST Review saw in Germany, and Dr. Riedl's "consumer price" is competitive, then Atari will have a graphically blistering machine that should put the A600 into second place as a games machine and pave the way for the next generation of home computers.

#### **COULD THIS BE THE FUTURE OF ATARI** COMPUTING?

Thanks to sources close to the project, ST Review can now reveal just what the technology of the machine is expected to be once it is finally released in the UK.

- A fully multi-tasking version of TOS
- An MC68030 processor running at 16 Mhz but switchable to make it compatible with ST and TT software and an optional FPU
- A digital signal processor (DSP) with full stereo in/out ports.
- High density, 1.4 Megabyte disk drive (3.5 inch)
- Up to 16 Megs of memory

Unfortunately, reliable information about the graphics display was not available at the time of going to press.

#### GO DOWN

#### SLASHED!

SC1435 colour monitor (stereo)

Atari UK is cutting the costs of their products, and here's how it'll affect you (all prices exclude VAT)

£127.65

£221.27

£1595

#### **PERIPHERALS** SM144 mono monitor

TT030/8

Scivi ous laser printer	2033.00
MEGA MACHINES	
Mega STE1	£499.00
Mega STE 2	£599.00
Mega STE 4	£694.00
Mega series	
hard drive (50 Meg)	£195.00
TT MACHINES	
TT030/2	£ 995
TT030/4	£1245

#### TT 50 Mb hard drive £195 £395 TT 80 Mb hard drive £895 TT 210 Mb hard drive FTM 144 mono (VGA) TT monitor £149 PTC 1426 colour monitor PTM 194 19" mono VGA monitor £599

IF YOU'VE A STORY FOR US, CALL OUR NEWSDESK NOW ON 071 972 6700 AND ASK FOR GARTH SUMPTER

#### **FOOTBALLING IN** THE FUTURE

US Gold are now getting pretty excited about the forthcoming release of Software 2000 - The Manager. Due for release at the end of April, it's a full football management simulation. Up to four players can play simultaneously managing their teams and even giving instructions to their team manager. Full graphic representations of matches are shown and the program even goes as far as to putting players on the transfer market, and even upgrading your stadium as you hopefully take your team to the top.

The Birminghambased giants are also set to release Indianna Jones and the Lost Kingdom of Atlantis from the film-cum-software company Lucasfilm.

#### ARY DATE

your-at-a-glance-guide to forthcoming events. . .

#### THE THIRD MIDI SHOW MUSIC SHOW

Dates: 24 - 26 April. Venue: Novotel, Hammersmith, LONDON. Organiser: Westminster

Exhibitions.

Tel: 081 549 3444. Event: One of the biggest MIDI events in Britain for musicians and ST enthusiasts alike.

#### **ALL FORMATS COMPUTER** FAIR

Dates: 16 May.

Venue: Sandown Exhibition Centre LONDON.

Organiser: Bruce Everiss. Tel: 0225 868100.

Event: One in a line of regular small market-like gatherings. The car boot sale of computing. Lots of hardware and software bargains to be had.

#### SPRING COMPUTER SHOP-**PER SHOW**

Dates: 28-31 May.

Venue: Olympia, Kensington, LONDON.

Organiser: Blenheim. Tel: 081 742 2828.

Event: Large-scale gathering of hardware manufacturers with a big market feel, but with seminars and product

demonstrations.

#### THE COMPUTER SHOPPER SHOW

Dates: 28-31 MAY. Venue: Olympia.

Organiser: Blenheim On-

line.

Tel: 071 373 8141 (box

office).

Event: Everything for the 16-bit crowd under one roof - including an ST Review

#### **DÜSSELDORF ATARI MESSE**

Dates: 21-23 August. Venue: Düsseldorf Messe. Tel: 01049 211 350505. **Event: The huge Dusseldorf** show acts as a magnet to French, German and Dutch Atari users.

- 3D perspective of the rading track
- Arcade and competition levels
- Controls: mouse or joystick
- · Possibility of practice laps and qualifying rounds
- · Save option available for championship roces
- · Possibility of being connected to another computer





AVAILABLE ON AMIGA AND ATARI ST



Unique graphic environments and realistic sound effects are combined with incomparable control...

UBI SOFT U.K.
Saddlers House, 100 Reading road
Yateley, Camberley, SURREY GU17 7RX
Tel. (0252) 860.299





Lankhor

## WHAT'S NEW?

You need to know what's new and we want to be able to tell you all about it. So, send all the details on latest products to the ST Review News Desk. . .

## **ALLONS Y, ALLONS Y...**

France's most popular word processor for the ST, Redacteur, is now available in an English version.

The package allows you to display up to four documents at a time, and gives a wide choice of paragraph styles, editable fonts, and other features such as spellcheck and mailmerge. Options are displayed through a series of cascade menus. *Redacteur* can read and save in 12 different word processor formats, including the most popular.

An unusual feature is the ability to analyse text in terms of its composition, showing, for example, how often a particular word has been used in a piece. The spell-checker works at a staggering 800 words per second.

The package is designed to handle a wide range of graphics to complement its text handling options -

8	File Edit Rulers Style Block Options Graphics Dict Util.  A:\EXAMPLES\EXAMPLE.LIB
B.	LIME: 2 L/P: 2/42 COL: 23 CHARS: 10856 ⇔ 22/04/87 00:07:01 (  Redacteur 3
	Redacteur 3 is published in the UK by: ST Club Tel: 8682-418241 2 Broadway Mottingham MG1 1PS
	Cost: £119.88 inclusive.
	The only function disabled in this deno is Save. Printout is only possible in Text Mode: you need the GraphPrint 3 application for graphics mode printing of proportional text with multiple GEM printer fonts. Also excluded from this demo are: Sigma, the formulae editor;
¢	FE FE F4 /F5 /F6 /F7 /F8 /F9 F10 NOTHALL NOTHALL NECESTIVE NECESTI

Images can be imported in 18 different formats, and can be cropped, scaled and converted to IMG or P13 files. Graphics mode printing is handled by the separate **Graphprint 3** program.

The package also contains several smaller applications, including a RAM disk, font compacter/decompacter, and an anti-virus program. It is distributed by the ST Club, and costs £119.



## OF MICE AND TODDLERS...

Logitech has just unveiled a new mouse that's been designed exclusively for children. Called the KIDZ mouse, it's aimed at five to 11 yearolds and is shaped just like a mouse.

Logitech's research and development claim that the scaled-down mouse will fit snuggly into the palm of a child's hand. It's out now at £35 plus VAT from Logitech.

#### NEW TOS FOR OLD

The Enhanced Operating System (EOS) is now available on ROM - supplied with hardware-based accelerator boards. The EOS, which can also be supplied as a software version, can replace all versions of TOS older than version 2.0. The developers of EOS claim that they have documented eighty bugs in the old versions of TOS - and this means that EOS will be of benefit to up to 300,000 users.

EOS on ROM is available at £99.95 (£39.95 on disk) from the Atari Workshop on 071 252 7775.

## THE ST LIFE CONTROLLER

This switched-on box of tricks can even

draw your curtains. . .

Switchsoft's imaginatively named Input/Output box, which the company claims will allow your ST to interact with the outside world, now has eight extra inputs. This means that there are now 13 outputs and eight inputs. The input/output box acts like a switching unit which you can control from simple basic programs written on your ST. You can therefore use it to turn on/off electrical switches, control bugler alarms and even act as a controller for a robot. Should you want to pursue any of these activities the hardware will cost you £26.95.




#### **DTP NEW INCENTIVE**

Electric Distribution is dangling a great big carrot for everyone who is thinking of buying Timeworks Publisher 2.0 in April or May - a free copy of FirstWord Plus which is fully-compatible with the DTP program. The package has been put together to promote the latest version of Timeworks which, whilst having all the standard features of the original, includes automatic text flow, up to 999 pages per document, text wrap around irregular documents and a text import facility that is specific to First Word Plus text files.

TIMEWORKS Publisher 2

The recommended retail price for the package is £110 plus VAT.

## PS, IT'S FOR YOUR ATAR



Composoft claims to have beaten the PostScript trap with Compo-Script

#### At last! PostScript compatibility on the ST

Composoft's new program is set to free users from the PostScript trap. CompoScript is a PostScript interpreter that lets your ST or TT

machine use PS files.

Encapsulated PostScript (EPS) files can now be displayed on screen and output to a PostScript printer. Composcript will also convert the image to a TIFF or IMG graphics files.

Neil O'Nions of Compo Software said, "There is nothing else like this out there. CompoScript uses a lot of licensed technology from other areas in order to produce a

professional program that will be an asset to anyone who works with text, DTP, graphics, musical notation or presentation software".

Anyone who uses a Spectre setup (the Macintosh emulator) will also find it indespensible when printing out to a PostScript printer.

Calamus owners are also going to benefit as they will be able, through CompoScript, to produce .IMG files at a resolution of 600 dots per inch from the original EPS files.

The cost of the package is £199 excluding VAT. This price includes all 35 of the fonts required by all today's PostScript printers.

#### ATARI DEV

Atari has released the full documentation of the ST, previously only available to programmers buying the full developers' kit.

The DocSupport series consists of four modules, aimed mainly at budding programmers, and has been released alongside a new version of the ProSupport ST/TT Developers' Kit, which lets programmers create applications for all configurations of the Atari TOS, from the earliest 520ST up to the recently released ST Book.

#### DOCSUPPORT ONE KIT – GEMDOS & GENERAL **PROGRAMMING**

The main element of this pack is the Atari GEMDOS Reference Manual, which describes the way GEMDOS works on the ST. It also includes the Pexec cookbook, which tells you all about starting and terminating programs, a Hitchhiker's Guide to the BIOS, and guides to the AHDI 3.00 standrd for hard drives, as well as notes on Line\_A functions, the Intelligent Keyboard Interface, and the CHKDSK3 program. There is also a leaflet giving information on the MIDI Association. The package costs £29.99.

#### DOCSUPPORT TWO KIT — NEW MACHINES PROGRAM-MING GUIDE

This package includes the Rainbow TOS Release Notes, the STE TOS Release Notes, and the TT030 Release Notes, describing the changes made to the operating systems. Also included are the STE Developer Addendum, to help developers use the new graphics, sound and interface ports on the STE, a hardware reference manual for the TT030 and a document VME expansion. Also included are a set of utilities on disk for use with hard drives, Rainbow TOS and STE TOS, along with a program demonstrator. DocSupport Two is £29.99.

#### **DOCSUPPORT THREE — GEM VDI & AES**

DocSupport Three contains two elements. The first is a guide to the GEM Virtual Display Interface, covering the use of VDI functions from within your own programs and including a full library of C-language files. The second introduces the concepts behind GEM AES, and is designed to enable you to write GEM applications. The package costs £49.99.

#### DOCSUPPORT FOUR

At £99.99, this consists of packs one, two and three together.

#### DOCSUPPORT FIVE — HARDWARE & CHIP **SPECIFICATIONS**

This package is basically a guide to the ST's hardware characteristics. It also includes application notes on the Atari Computer System Interface and documentation on the MC6850, MFP68901, AY-3-8910 PSG, WD1770 and Blitter chips.

#### CALLIGRAPHER WRITES UP

Working Title has re-jigged its Calligrapher range of document processing software.

The full featured version, Calligrapher Professional, now sports a series of new features. With 700k the dictionary will now load automatically, and, as long as you have a hard drive, you can now save to the standard ST clipboard. The new version also allows you to retain the file directory during a work session.

Printing options have been

improved, with the addition of a series of new printer drivers and 26 new typeface disks available. The best news though, has to be the fall in price of the program. Calligrapher Professional will cost £119.

There are three new add-on Packs at £25 each. The deal includes an Interactive Formula Editor which lets you create and edit formulae. There are also a Zebra industrial label printer and a Barcode Pak.

People said Hard Drivin' was the best Well, the best just gets better - with Race Drivin'. Even more outrageous than the original, Race Drivin's the ultimate Driving Simulation.

A choice of 4 hot cars.

3 different race circuits - including speed racing, autocross and the incredible super A host of stomach-chuming obstacles - including the jump loop (upside down), the full pipe (nerves of steel required) and the corkscrew loop

friend's best recorded races with the original buddy-race feature. Record your best times and then race against yourself or your ■ The 3D graphics are legendary, the re-played crashes are

awesome and the handling couldn't be more realistic. Race Drivin' - prepare to be amazed.

AMIGA SCREENSHOTS

)()MARK

Arrwork and Packaging © 1991 Domark Group Ltd. Arrwork and Packaging © 1991 Domark Group Ltd. Ferry House, 51-57 Lacy Road, London SW15 1PR published by Domark Software Ltd. Ferry House, 51-57 Lacy Road, London SW15 1PR © 1991 Tengen Inc. All Rights Reserved. "A dari Games Corporation. P. Amiga Alain ST Programmed by Graham Stafford P.C. Amiga Alain ST Programmed by Graham Stafford

## GOT A HAND-HELD?

GET



HT'S FREE



THE HARDEST
CONSOLE & COMPUTER
MAG IN THE GALAXY!

#### Over 100,000 people have joined Special Reserve The club with no obligation to buy Phone 0279 600204 for a free COLOUR catalogue

## becial Reserve



9.99



9.99



9.99 14.99



Ultima V

10.99

9.99



16.99

MURDER



6.99









8.99

9.99



8.99

3.99



8.99



9.99

9.99



13.99



6.49

Philips CM8833 Mk 2 Monitor FREE MEMBERSHIP FREE MONITOR LEAD



7.99

CITIZEN 120D+ 80 COLUMN, 9 PIN 144 CPS/25 NLQ 24 MTH WARRANTY

FREE PRINTER LEAD FREE SPECIAL RESERVE MEMBERSHIP

CITIZEN SWIFT 9 COLOUR PRINTER. 80 COLUMN, 9 PIN, 213 CPS, 24 MTH W. FREE SPECIAL RESERVE MEMBERSHIP FREE PRINTER LEAD ......199.99

CITIZEN 224 24 PIN COLOUR PRINTER. 80 COLUMN, 192CPS/64LQ, 24 MTH W. FREE SPECIAL RESERVE MEMBERSHIP, FREE PRINTER LEAD ......249.99 AUTO SHEET FEEDER FOR CITIZEN 224 79.99 RIBBON (COLOUR) FOR SWIFT 9 OR 224 15.99 

SQUIK MOUSE FOR ATARI ST 15.99 SPECIAL RESERVE MOUSE MAT...4.99



QUICKJOY 19.99

QUICKSHOT 111A TURBO 2 9.99

54.99

DELUXE DISK BOX 10.99 EXTERNAL



FULL RANGE OF JOYSTICKS IN OUR CATALOGUE



3.99

70	2 HOT 2 HANDLE	
	(OFF ROAD RACER, TOTAL	
	RECAL, SHADOW WARRIOR)	19.4
	3D CONSTRUCTION KIT	.29.9
	3D TENNIS	8.9
	4 WHEEL DRIVE	
	(LOTUS ESPRIT TURBO.	
21	TEAM SUZUKI, TOYOTA	
50	CELICA, COMBO RACER)	104
2.3	A320 AIR-BUS	
100	ACTION MASTERS	.21.4
-	(F16 COMBAT PILOT, ITALY 19	nn
	DOUBLE DRAGON 2.	30,
	DOUBLE DRAGON 2.	
_	TURBO OUTRUN, WELLTRIS)	18.9
	ADVANTAGE TENNIS	
	AFTERBURNER	7.9
•	AGONY	.16.9
-	AIR SEA SUPREMACY	
	(GUNSHIP, SILENT SERVICE,	
100	PAT F15 STRIKE FAGUE	
	CARRIER COMMAND)	.19.9
-	ALCATRAZ	15.9
	ALIEN STORM	16.9
_	ANOTHER WORLD	16.0
	ARKANOID 2	7.0
$\sim$	ARMOUR-GEDDON	0.0
2		
9	AWESOME	9.9
	BAAL	6.9
	BATTLE ISLE	.19.9
	BATTLE OF BRITAIN D/S	. 19.9
	BEYOND ZORK (INFOCOM)	
	BIG RUN	.16.9
T no	BLUE MAX	
	BLUES BROTHERS	.16.9
	BONANZA BROS	.16.9

BONANZA BROS	16.99
BREACH 2 (ENHANCED)	18.49
CAPTIVE	6.99
CARRIER COMMAND	7.99
CELTIC LEGENDS	19.99
CELTIC LEGENDS	100
LITTO BOYING MANAGER	
J.KHANN SQUASH)	12.99
CHAMPIONS OF KRYNN (SSI)	19.99
CHAMPIONSHIP MANAGER	19.49
CHART ATTACK	Seat ser
(LOTUS ESPRIT, GHOULS AND	
GHOSTS JAMES POND	
VENUS THE FLY TRAP)	19.49
CHASE H.Q 2 (SCI) D/S	16.99
CHUCK ROCK	16.49
CHUCKIE EGG	9.99
CHUCKIE EGG 2	9.99
CORPORATION CORRUPTION (M/SCROLLS) COVERT ACTION CRUISE FOR A CORPSE	7.99
CORRUPTION (M/SCROLLS)	3.99
COVERT ACTION	22.99
CRUISE FOR A CORPSE	19.99
DAILY SPORTS COVER	
GIRL POKER	16.99
DEJA VU	.3.99
DEUTEROS	16.99
DOUBLE DRAGON 3	16.99
DYNA BLASTERS	
ELF	16.49
FITE	9.99
ELITE	16.99
ESWAT D/S	13.99
EXILE	16.49
EYE OF HORUS	6 99
F15 STRIKE EAGLE 2	11.99
F16 FALCON	10.99
F16 FALCON + MISSIONS 1&2 F19 STEALTH FIGHTER	19.99
F19 STEALTH FIGHTER	14.99
FERRARI FORMULA 1	8.99
FINAL BLOW	16.99
FINAL FIGHT	16.99
CIDCT CAMI IDAI	
AND MEGA LO MANIA	19.99
FISTS OF FURY (DYNAMITE DU	JX.
NINJA WARRIORS, SHINOBI,	
DOUBLE DRAGON 2)	19.99
FIVE NATIONS RUGBY	16.99
FLAMES OF FREEDOM	11.99
FLOOR 13	19.99
FORMULA 1 GRAND PRIX	22.99
FUN SCHOOL 2 (2-6, 6-8 or 8+)	14.99
FUN SCHOOL 3 (2-5, 5-7 or 7+) FUN SCHOOL 4 (2-5, 5-7 or 7+)	16.99
FUN SCHOOL 4 (2-5, 5-7 or 7+)	16.99
GAUNTLET 2	3.99
GAUNTLET 3	16.99
GODS	16.99
0000	0.40

...7.99

	10.00	
١		
	HARLEQUIN	16.99
	HEAD OVER HEELS	7.99
	HEAD OVER HEELS. HEIMOALI (I MEG) HEROQUEST (GREMLIN). HILL STREET BLUES. HITCH HIKERS GUIDE HOLLYWOOD COLLECTION (ROBOCOP, GHOSTBUSTERS: INDIANA JONES ACTION, BATMAN THE MOVIE) DIS. HOME ACCOUNTS 2. HOME ACCOUNTS 2.	17.99
	HEDDONECT (CDCM IN	16.99
	HEHOGOEST (GHEMLIN)	10.99
	HILL STREET BLUES	15.99
	HITCH HIKERS GUIDE	8.99
	HOLLYWOOD COLLECTION	
	(BOBOCOP GHOSTBUSTERS	,
	MODOCOF, GROSTBOSTERS	pd.
	INDIANA JONES ACTION,	
	BATMAN THE MOVIE) D/S	9.99
	HOME ACCOUNTS 2	.39.99
	HOME ALONE	16.99
	HOOK	16.99
	HOOK	16.99
	HUNTER	19.49
	IAN BOTHAMS CRICKET	19.49
	IK+	7.99
	INDIANA JONES ADVENTURE	.8.99
	INDIANA JUNES ADVENTURE	16.99
	INDY HEAT	16.99
	INT SOCCER CHALLENGE	16.99
	INT SOCCER CHALLENGE INT SPORTS CHALLENGE JAGUAR XJ220 (1MEG)	19.49
	IACUAR Y 1990 (IMEC)	17.99
	JAGUAN AJEZU (IMEG)	7.49
	JAMES POND	7.49
	JAMES POND 2 - ROBOCOD JET + JAPAN DISK (SUBLOGIC)	16.99
	JET + JAPAN DISK (SUBLOGIC)	9.99
	JIMMY WHITES SNOOKER	14.99
	JIMMT WHITES SHOOKEN	0.00
	JINXTER (M/SCROLLS)	3.99
	KICK OFF 2 D/S	8.99
	K/OFF 2 FINAL WHISTLE	9.49
	KIDEE 2 GIANTS OF EUROPE	7.00
	WOFF & DET IDN TO FURDOR	7.00
	NOFF 2 HETUHN TO EUHOPE.	/ .00
	K/OFF 2 FINAL WHISTLE K/OFF 2 GIANTS OF EUROPE K/OFF 2 RETURN TO EUROPE K/OFF 2 WINNING TACTICS	6.99
	KICK OFF 3	.16.99
	KICK OFF 3	16.99
	KILLING CAME CHOW	9.99
	KINGS QUEST 4 (SIERRA) D/S	12.99
	KINGS QUEST 4 (SIERHA) D/S	
		7.99
	KNIGHTMARE	19.49
	KNIGHTMARE	19.49
	KNIGHTS OF THE SKY (1 MEG)	22.99
	KNIGHTS OF THE SKT (T MEG)	
	LEANDER	16.99
	LEATHER GODDESSES	8.99
	LEGEND OF THE SWORD	5.99
	LEISURE SUIT LARRY 2 D/S	14.99
	LEISUHE SUIT LAHRY 2 D/S	
	LEMMINGS	13.99
	LEMMINGS DATA DISK - OH NO!	13.99
	LIFE AND DEATH	16.99
	LOMBARO BAC BALLY	.7.99
	LOMBARD RAC RALLY LOTUS ESPRIT TURBO	111.00
	LOTUS ESPHIT TUHBO	23035
	CHALLENGE	16.99
	LOTUS TURBO CHALLENGE 2	16.99
	LOTUS TURBO CHALLENGE 2 LURKING HORROR (INFOCOM) MAGIC POCKETS MAGNETIC SCROLLS VOL.1 (GUILD OF THIEVES, FISH, CORRUPTION) (1 MEG) MANCHESTER LUNTED EUROPE MEGA LO MANIA AND EIRET SAMI (PAI.)	7.00
	LUNKING HOHHOH (INFOCOM)	10.00
	MAGIC POCKETS	16.99
	MAGNETIC SCROLLS VOL.1	
	(GUILD OF THIEVES, FISH,	
	CORRUPTION) (1 MEG)	19.99
	MANCHESTER LINITED ELIROPE	15 99
	MEGALOMANIA	10.00
	MEGA LO MANIA	
		19.00
	MEGA TWINS	16.99
	MEGATRAVELLER 1	19.99
	MERCENARY 3	16.99
	MENGERALI OOLONG	18.99
	MEGATRAVELLER 1 MERCENARY 3 MERCHANT COLONY	
	MICHOPHOSE 3D GOLF	22.99
	MIDWINTER	19.99
	MOONSHINE BACERS	12.99
	MOONSTONE	19.49
	MURDER D/S	6.49
	NITRO OPERATION WOLF PAINTWORKS (ART PACKAGE)	6.49
	OPERATION WOLF	7.99
	PAINTWORKS (ART PACKAGE)	6.99
	PAPERBOY 2	16.99
	PAPERBOY 2 PARASOL STARS PAWN (M/SCROLLS)	10.00
	PARASOL STARS	16.99
	PAWN (M/SCROLLS)	.7.99
	PIRATES	16.99
	PITFIGHTER	16.49
		19.49
	PLAN S PHOM OUTER SPACE	0.00
	PLAYER MANAGER	8.99
	POPULOUS & SIM CITY	16.99
	PLAY 9 FROM OUTER SPACE PLAYER MANAGER POPULOUS & SIM CITY POPULOUS 2	19.49
	POWERUP	
	CHACE HO THORICAN	
	X-OUT, ALTERED BEAST, RAINBOW ISLANDS)	
	X-OUT, ALTERED BEAST,	14.
	RAINBOW ISLANDS)	9.99
	POWERDRIFT	3.99
		40.40
	POWERMONGER D/S	
	POWERMONGER D/S	19.49
	POWERMONGER WORLD	
	WAR 1 DATA DISK	11.99
	WAR 1 DATA DISK	11.99
	WAR 1 DATA DISK	11.99
	WAR 1 DATA DISK	.11.99 2.99 7.99
	PRESIDENT ELECT (SSI) PRINCE OF PERSIA	.11.99 2.99 7.99 .16.99
	PRESIDENT ELECT (SSI) PRINCE OF PERSIA PRO TENNIS TOUR 2 PROTEXT VERSION 4.3	.11.99 2.99 7.99
	WAH 1 DAIA DISK PRESIDENT ELECT (SSI) PRINCE OF PERSIA PRO TENNIS TOUR 2 PROTEXT VERSION 4.3 QUEST & GLORY	.11.99 2.99 7.99 .16.99
	WAH I DATA DISK PRESIDENT ELECT (SSI) PRINCE OF PERSIA. PRO TENNIS TOUR 2 PROTEXT VERSION 4.3 QUEST & GLORY (BLOODWYCH, MIDWINTER.	.11.99 2.99 7.99 .16.99
	WAH I DATA DISK PRESIDENT ELECT (SSI) PRINCE OF PERSIA. PRO TENNIS TOUR 2 PROTEXT VERSION 4.3 QUEST & GLORY (BLOODWYCH, MIDWINTER.	.11.99 .2.99 7.99 .16.99 39.99
	WAH 1 DATA DISK PRESIDENT ELECT (SSI) PRINCE OF PERSIA. PRO TENNIS TOUR 2 PROTEXT VERSION 4.3 QUEST & GLORY (BLOODWYCH, MIDWINTER, CADAVER IRON LORD)	.11.99 2.99 7.99 .16.99 39.99
	WAH 1 DATA DISK PRESIDENT ELECT (SSI) PRINCE OF PERSIA. PRO TENNIS TOUR 2 PROTEXT VERSION 4.3 QUEST & GLORY (BLOODWYCH, MIDWINTER, CADAVER IRON LORD)	.11.99 2.99 7.99 .16.99 .39.99 20.49 .16.99
	WAH I DATA DISK PRESIDENT ELECT (SSI) PRINCE OF PERSIA. PRO TENNIS TOUR 2 PROTEXT VERSION 4.3 QUEST & GLORY (BLOODWYCH, MIDWINTER.	.11.99 2.99 7.99 .16.99 39.99

0.00	3.33
RAINBOW COLL	ECTION
(BUBBLE BOBBL	
RAINBOW ISLAN	IDS,
NEW ZEALAND S	STORY)9.99
RBI BASEBALL 2	19.49
HEALMS	9.99
ROBIN HOOD	DPA (SSI)3.99
ROBOCOP 3	16.99 16.99
BOCKET BANGE	R 3.99
RODLAND	H 3.99 16.99 Y 16.49 15.99 CUP 12.99 /AY OF
ROLLING RONN	Y16.49
RORKE'S DRIFT	15.99
RUGBY WORLD	CUP12.99
THE WARRIOR	AY OF
SEASTALKER (IN	UXE
(SLAND (1 MEG)	E BEAST 29.49
SHADOW OF TH	E BEAST 29.49
SHADOWGATE .	3.99
SHADOWLANDS	19.49 2 (1 MEG) 22.99 ULOUS 16.99 16.99
SILENT SERVICE	2 (1 MEG)22.99
SMASH TV	16.99
SPACE CRUSAD	F 16.99
SPECIAL FORCE	S 22.99
	8.99
STORM MASTER	8.99 19.49 REATOR)19.99 24.99 317.99
STOS (GAMES C	REATOR)19.99
STOS 3D	24.99
STOS COMPILER	10.00
SLIPER CARS (G	19.99 BH) 6.99 16.99 N 7.99
SUPER CARS 2	16.99
SUPER HANG OF	V
SUPER LEAGUE	MANAGED 10.43
SUPER SPACE IN	NVADERS16.49
SUPREMACY	9.99
SWIV	16.99
T.N.T 2 (HYDRA, SKULL)	COOCCOONE
BADLANDS, STU	N BUNNER
HARD DRIVIN 2)	16.49
TERMINATOR 2	16.99
TETRIS	12 99
THE GAMES - SUI	MMER EDITION 7.99
THE MANAGER	16.99
	16.99
TIP OFF	16.49
TITUS THE FOX	16.99
TOKI	16.99
TOYOTA CELICA	GT RALLY7.99
TURBO CUP (WIT	9.99 16.49 16.99 16.99 GT RALLY 7.99 TH CAR) 4.99 16.99
TURTLES 2	EBALL 10.00
ULTIMA 5	EBALL19.99
ULTIMA 6	20.99
A TRACK OF COMMENT	
UNIVERSAL MILI	TARY
SIMULATOR 2 (1	TARY MEG)22.99
LITOPIA	19 49
UTOPIA NEW WO	DRLDS DATA11.49 EXCALIBUR19.49
VENUS THE FLY	TDAR 7.49
VROOM	TRAP7.49
WAR ZONE	16.99
WAR ZONE	
WHEELS OF FIRE	E
(HARD DRIVIN, P	OWERDRIFT,
CHASE H.Q. TUR	BO OUTRUN)8.99
WOLFPACK	12.99
WOLFPACK	19.99
WORLD CLASS F	RUGBY
(AUDIOGENIC)	1 MEG)13.99 RUGBY16.49
WWF WHESTLIN	G16.99
X-OUT	5.99

Goldstar DS/DD Disks with labels 69p each or

24.99 for 50



#### NRG NOW WITH TWICE AS MANY PAGES

Best Service, Best Prices, Biggest Selection That's why over 100,000 people

have joined Special Reserve.

Open to 8pm Weekdays and to 5pm Weekends

ANNUAL MEMBERSHIP UK £6.99 EEC £8.99 WORLD £10.99

reviews of new games plus mini-reviews, all the gen on new products, the Special Reserve charts, Release Schedule of new games and hundreds of special offers.
PLUS - EVERY ISSUE CONTAINS

£30 worth of money-off coupons to save even more money off our amazing prices. We sell games and accessories, all at amazing prices, for Megadrive, Master System, Game Gear, Super NES, Gameboy, NES, Lynx, Amiga, Atari ST, IBM PC, CDTV and IBM CD ROM.

The Special Reserve full colour club magazine NRG is sent to all members bimonthly. NRG features full

bers but you can order as you join



Atari Lynx 2

PLUS FREE Mains Adaptor (essential) worth £12.99 PLUS FREE Special Reserve Membership worth £6.99 Back-lit screen. 4096 colours. 64K RAM. 8 meg game capacity. 4 channel sound, 16MHz processor. Lemmings coming soon

APB23.99	KLAX23.99	SLIMEWORLD 23.99
AWESOME GOLF 23.99	MS PACMAN23.99	SUPERSKWEEK 23.99
BILL AND TEDS	NINJA GAIDEN 23.99	TOKI23.99
EXCELLENT ADV23.99	PACLAND23.99	TOURNAMENT
BLOCK OUT 23.99	PAPERBOY23.99	CYBERBALL23.99
CHECKERED FLAG 23.99	QIX23.49	TURBO SUB26.99
CHIPS CHALLENGE 21.99	RAMPAGE 23.99	ULTIMATE CHESS 27.99
CRYSTAL MINES 2 23.99	ROBO SQUASH23.99	VIKING CHILD23.99
ELECTRO COP23.99	ROBOTRON 2084 23.99	WARBIRDS23.99
GRID RUNNER 23.99	S.T.U.N RUNNER 23.99	XENEPHOBE23.99
HARD DRIVIN 23.99	SCRAPYARD DOG26.99	XYBOTS23.99
ISHIDO23.99	SHANGHAI23.99	ZARLOR MERCENARY 23.99

Inter-Mediates Ltd. Registered Office: 2 South Block The Maltings, Sawbridgeworth, Herts CM21 9PG INEVITABLY, SOME GAMES MAY NOT YET BE RELEASED PLEASE PHONE SALES ON 0279 600204 FOR LATEST RELEASE DATES AND STOCK AVAILABILITY

A STATE OF THE PARTY OF THE PAR	
WE ONLY SUPPLY MEMBERS BUT YOU CAN	ODDED AS VOIL IOIN
THERE IS A SURCHARGE OF 50p PER GAME ON	TELEPHONED ORDERS.
(PLEASE PRINT IN BLOCK CAPITALS)	
(FEEROE FRINT) IN DECOM CAT TIALO)	OT DEVIEW OO

LEASE PHINT IN DEC	OUR CAPTIALS)	ST REVIEW 20
ame		
ddress		
	Postcode _	
elephone	Machine type	
	number (if applicable) or UK, £8.99 EEC, £10.99 Wor	id
em		
em		
em		_
em		
LL PRICES INCL	LUDE UK POSTAGE & VA	T £
	Control of the state of the sta	north barrier in more

Credit card

Signature Cheques payable to: SPECIAL RESERVE

P.O. BOX 847, HARLOW, CM21 9PH Overseas Orders: EEC software orders - no extra charge World software orders please add £1.00 per item. n-software items please add 10% EEC or 25% World. Overseas orders must be paid by credit card.

## FIRST IMPRESSIONS

ST Review dusts down its crystal ball for a gander at the games that are soon-to-be-released. . .

## JAGUAR

## Core switch into top gear GAMEPLAY:

Adding to the myriad of race games that grace the ST, Core's Jaguar licence is a multi-stage affair, sending you careering across several continents for prize money and glory. Seated behind the wheel of Jaguar's luxurious XJ220, the game is a lap affair, with the player racing toward the finishing line. Progress is hindered, though, by swamps, waterfalls,



canyons and other obstacles which slow down the unwary competitors and damage cars' chassis.

Start the game with money used to pay for entry to any of the races on offer. The further away the race is, the greater the fee, so it's wisest to compete in local races. Once the circuit has been chosen, laps must be completed against a number of computer-controlled cars, and your final ranking determines how much cash you have to spend on your next race. Fare badly and your racing days are over.

#### PLUS POINTS:

If there's one thing that can be said about Jaguar, it's that it's FAST. The roadside objects are massive compared to those of, say, Lotus II and the Outrun games, and they move past the car at an astonishing speed. They're varied, too, with the assorted countries boasting treehouses, massive oak trees and glittering waterfalls, and, of course, the tunnels and hairpin bends. The cars themselves are small but detailed with neat little touches, such as the brake lights. Core have got the most important thing, the control of the car, just right, and although it responds to the joystick, it doesn't oversteer.

#### **BEHIND THE SCENES:**

There will be two versions of the Jaguar game: one will be

> vector-based and the other will be arcadestyle. Mac

'Thunderhawk' Avery is behind the arcade game's wheel. Apart from Core's superb Helicopter sim, Mac has previously worked on the road scrolling system for Gremlin's Combo

Racer, which is obvious when the Jag starts to zip along. The game is currently five months into development, has all the important routines up and running, and the final graphics are being added. Mac is attempting to make the game as realistic as possible, and has even managed to code picket fences which line the road — even round the corners!

#### FIRST IMPRESSIONS:

Obviously, Core have got stiff opposition in the shape of **Lotus II**, but **Jaguar** certainly has the all-important speed element in its favour. During development, Core asked several games players to submit ideas for the game. On the basis of these notes, the final game is likely to include ramming, skids, and more roadside obstacles than any other game. If it can live up to its promise, they could be heading for pole position.



Core have made Jaguar as fast as possible, while keeping as much roadside detail as the processor will allow. The result is one of the fastest race games the ST is ever likely to see.



Mac has incorporated as many 'novel' features as the already tight memory will allow. Consequently, he has added fences which line the roads, cascading waterfalls, and the Jag even has brake lights!

## ZOOL

#### Gremlin go Super-Sonic

#### **GAMEPLAY:**

Obviously influenced by the Megadrive's blue-spiked hero, Zool stars the eponymous 'space ninja' as he runs, jumps and somersaults his way through several worlds of strange beings. Each of the worlds follows a particular theme, with Zool making his way through areas made up of musical instruments. confectionery, and tools, and the nasties within are also level-related. The basic aim of the game is to explore each level in search of the

exit point, whilst collecting as many bonuses as possible. Obtain these goodies by jumping on enemy sprites or shooting them. Zool also has access to a series of magic spells which bestow the sticklegged hero with smart bombs, a secondary 'self' with which to take some of the oncoming flak, or extra weapons for his hidden gun. At the end of each world is a larger 'boss' creature You must hit it before access to the next stage is granted.

#### PLUS POINTS:

Bright and colourful, **Zool** is a treat to look at and it's obvious that Gremlin are

## THE ADDAMS FAMILY

#### Ocean are altogether Ooky...

#### THE GAMEPLAY:

Virtually ignoring the film's scenario, The Addams Family follows the adventures of family-leader, Gomez, as he attempts to rescue his kidnapped family from the evil developers planning to demolish his house. The kidnappers have stashed Morticia, Wednesday, Puggsley, Lurch and Granny in distant wings of the massive building, and Gomez must tackle each section before they can be sprung. The game is a Mario-style platform romp, with all manner of spooky and kooky creatures ready to be stomped on as Gomez gathers bonuses and family

additions include a Fez-Copter which sends our squat hero flying into distant parts of the house, and other useful utilities, such as temporary invincibility and larger jumping powers.

Huge guardians stand between you and the stricken family members: they must be bounced on a number of times before they can be sent packing and Morticia and company rescued. So, with the kitchens, the gardens, and even the stove awaiting Gomez's attentions, he's going to be very busy...

#### PLUS POINTS:

If there's one game that ST owners have been begging

be Mario. However, in the squat, moustachioed figure of Gomez, Ocean have a more-than-worthy successor to the Brooklyn Plumber's crown. All the features which make Mario's games so great have been

incorporated into The Addams Family, ranging from guardians to little touches, such as secret rooms and complete control over the main sprite. The game is large, too: the eight-wayscrolling house occupies hundreds of screens, all filled with weird creatures from the programming team.



Gomez must surely rate as one of the most athletic sprites of all time...

that Ocean's team of in-house coders were drafted to produce a Famicom version of the game, so they took a break from working on the 16bit versions. During this time, though, they worked on what made for a decent

console game, and put all their ideas into a steadily revamped game. Everyone at Ocean's Mancunian offices is very excited about Addams, and think it's their best film licence yet.

#### FIRST IMPRESSIONS:

Quite simply, The Addams Family is the nearest thing to Mario that an ST owner is likely to get - and that's not meant to put it down in any way. It has cute sprites, engaging gameplay, and all the touches you expect to see in a Nintendo game.

A lot of care has gone into the finer aspects of control and sprite detection, and this will set it apart from its many potential cutesy competitors. In all, this is an excellent game, and could well be a classic in the making.

There are pleasant touches throughout Addams. Not only are the graphics

superb, with all manner of weird creatures patrolling the sprawling

to be released for their

building, but they all tie in with the levels' themes.



#### **BEHIND THE SCENES:**

It had always been Ocean's intention to produce a 'Mario Beater' and the decision to make Addams that game was taken as soon as Gary Bracey acquired the film's script. Since the project was started eight months ago, the game has evolved a great deal. The main

003700 00370



Not content with somersaulting and skidding from zone to zone, Zool can also scale walls to reach the higher levels.

after Robocod's crown as 'Best ST Console Game'. The programmers have extended the screen's borders for a larger onscreen play area, and this makes the game look more packed than it actually is. This degree of variety is echoed in the waves of creatures, too, which appear at random and are eager to sap Zool's energy.

#### BEHIND THE SCENES:

Zool is the pet project of ex-Switchblade II coder, George Allen, who came up with the idea shortly after

The little 'Space Ninja' is also armed with limited magic resources.

Switchblade was finished. Although there are some similarities, he stresses that copying Sonic wasn't his intention and that "if anything, Robocod had more of a hand in its design." He also wanted to answer the critics who argued that Switchblade II didn't have enough sprites on-screen to make it a constant challenge. Supplying the graphics is Ade Carrs, who's creating the graphics on an Amiga with **DPaint**, then using Allen's Snasm-based system to convert them to the ST. Sixteen colours are being used for the palette, and it's hoped that the ST version will be as fast as its Amiga cousin.

#### FIRST IMPRESSIONS:

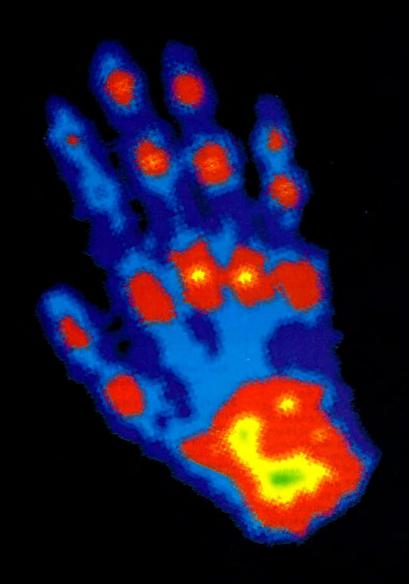
If Gremlin can ensure that the on-screen nasties appear



regular rate and if they keep the gameplay trotting along nicely, then Zool will quite easily earn its crown. The sprites are massive, and the 'Space Ninja' is an ablebodied fellow who can scale walls and somersault with ease. The game's look is excellent, too, and the assorted worlds are nothing short of stunning. Expected to be released in July or August, Zool could be another major feather in Gremlin's cap.

\*

xenon
cadaver
speedball 2



volume 1






## GUY SPY Can Readysoft teach an old dog?



The animations between the 14 sub-games are used to progress the plot.



#### THE GAMEPLAY:

Guy Spy is Readysoft's answer to James Bond. He's a suitably suave and rugged hero, always ready for action. His adventures are set to take him on the most dangerous mission he's ever likely to encounter, as an evil Mr Big (there's so many of them - it must be a blood trait!) attempts to gather the crystal for a massive supergun. Guy's travels take him to the wintry waste lands of Switzerland where the only après ski activities are a bout of fisticuffs with one of Big's cronies. Using the same style of graphics as Dragon's Lair and Space Ace, the main difference, boast Readysoft, is in the game's control method. Whereas Ace and Lair only allowed the player the briefest of control,

There's no doubting that Guy Spy is a massive advance in gamestyle...

Guy is fully controllable, with the player actually guiding him within set limitations.

Guy must tackle 14 stages, including a downhill ski section where he must avoid collision with assorted obstacles, and a battle against spear-lobbing natives in the Amazon. Guy's life energy is shown by a picture of his body, upon which bullets holes are sprayed whenever he takes a hit and when he is suitably impaired, it's 'Adios, wouldbe hero.

#### PLUS POINTS:

Guy isn't fully interactive by any stretch of the imagination (he can only perform six moves within each level), but he is as controllable as, say, Gremlin's Harlequin in that

> he responds when the player wishes - but only for a few moves. Graphically, the game is stunning, too, with Space Ace-style intro screens paving the way for the actual levels. This gives the game a filmlike look and makes it another step nearer an 'interactive cartoon'.



From the perilous Amazonian jungle and its spear-lobbing natives, Guy eventually moves on to the snowy, and deadlier, climes of Switzerland - complete with a cable car chase!

#### **BEHIND THE SCENES:**

Three graphic artists and a coder are responsible for Guy Spy: one artist sketches the events, another digitises them, and the third collaborates to bring them to life. The game is being developed on an Amiga, before being ported to the host machine. The ST version is reckoned to be identical to the Amiga version, and judging by past Readysoft ST games, this should be true. The incorporation of 'true' gameplay followed continued criticism of Space Ace and Dragon's Lair, which Readysoft considered unfair

as they were constraints placed by the original coin-

#### FIRST IMPRESSIONS:

We're never likely to experience fully interactive Readysoft games on the ST, but within the limitations set, Readysoft have struck the right balance with Guy Spy. Guy isn't particularly responsive, but he does perform a number of useful moves, ranging from fight scenes to explosive shootouts. Graphically, of course, it's nothing short of superb, but that's not the issue here is it?

## COVERDISKS

More games and fabulous utilities than you can shake a very large stick at, as ST Review's first brace of cover disks unveils the like of Powerplay, Feeling Partner, ST-Zine and International Cricket.



#### THIS MEANS WAR...

High atop Mount Olympus, the Gods are again at war. Of late, the battles have become so frequent that the Pantheon has decided to do something about it. Thus, the almighty Zeus has summoned four of the warring Gods to his chamber, where he has split them into two groups ready for the ultimate test. Each of the Gods must select key team members to support him in his trial, and these teams must feature a heady balance between agility, strength and might. Famous names, such as Apollo. Hermes, Hecate and Aphrodite are summoned with their selected Cyclops and Sirens to battle the likes of the Minotaur and other Zeus-created horrors.

A multi-coloured courtyard has been chosen for the meeting of minds, but the action swaps to other parts of the heavens when a final battle for a playing piece takes place. The players can only move one square at a time, but white transporter squares can send a brave contestant directly into the fray. Because the Gods are invincible, they cannot be hurt, even though

their teams can be gradually destroyed. However, once all members of an opposing team have been wiped out, the survivors are deemed to the victors, and the controlling God is proclaimed the "Wisest And Most Powerful God Of All!".

#### **GETTING STARTED..**

Your first task on loading is to choose your team, and each has its pros and cons, depending on the individual members' strength and powers. Listed opposite are the Gods' team members, with the weakest at the top of the list, graded down towards the most powerful. Once selected, your team will use whatever they possess until victory is attained.

Before Populous, the Gods battled using the power of their minds. ST Review harks back to those days in a specially-commissioned update of Arcana's Powerplay - The Game Of The Gods...

## POWERPLAY

POWERPLAY - ARCANA MIN MEMORY 512K - JOYSTICK, MOUSE OR KEYBOARD



Starting in their chosen corners, the team members can move one square at a time, until they eventually battle for possession for one.

#### BY THE GODS

#### **HOW THE TEAMS BREAK** DOWN

#### **APOLLO:**

Heracles - Son of Zeus Atlas - Holds Heaven and Earth apart Cyclops - Has the strength of many men Minotaur - Massive power

#### HERMES:

Orpheus - Poet whose music can charm virtually anything Prometneus - Powerful Titan who gave fire to man Talos - Living bronze statue Pan - Half man, half goat

Maenad - Wine goddess Nereid - Mystical sea nymph Siren - Deadly sea creature Scylla - Dog-headed maneating beast

#### APHRODITE:

Persephone - Dwells in Hell Pandora - Guardian of the box

Eros - Archer Iris - Winged goddess









#### LET THE GAME BEGIN...


As soon as the credits have either been viewed or bypassed using the Esc key, the game is ready to play. Powerplay's many options are all accessed via a series of menu screens, with the spacebar switching between the options, and the return

#### CONTROLLING YOUR HEROES

As the question boxes appear, simply move the joystick or mouse in the relevant direction to select the necessary option. However, if you prefer to use the keyboard (you old-fashioned thing, you), then go for the numeric pad.

key moving on to the next. Once you are happy with your choice, pressing Esc will set the decisions.

The options allow selection of the number of players (between one and four), and the game's difficulty level which determines how long you get to answer each question. However, if you are playing the game on your own, there is also a practice mode available. Following these screens, you are then asked how you wish to control the game, and there are options for the mouse, a joystick or good old-fashioned keys. All that remains then is to select your



a chess piece?

Horse Bishop

"Cruise for a Corpse was murderously good, The Secret of Monkey Island sent everyone ape, but now 'point and click' graphic adventures are set to undergo a

{AMIGA FORMAT}

**REVOLUTION"** 

...All real change must come through revolution...

Anon

#### **BACK TO BASICS**

Each player starts the game with four pieces, each placed in one of the four corners of the arena. To avoid confusion, the teams are also given individual colours, and these match the squares on the arena's floor: blue, red, green, and yellow. To begin with, your characters will indicate their readiness for battle by moving up and down on the spot. Using your control device, you can cycle through your characters until you have selected the one you wish to control.


During the game, the players take turns to select one of the pieces.

Depending on which colour square you land - blue for general knowledge; red for sports and leisure; green for science and technology; and yellow for history and geography - a question will then appear at the bottom of the screen, with four possible answers shown next to a directional arrow. By using your control

device to select the answer you feel is correct, you must make the decision before the timer expires. Failure to answer correctly allows the next player a go, whilst a right answer will add to your player's wisdom rating and if 25 wisdom points are attained, your character can be upgraded, or mutated to a more especially useful as

upgraded characters cannot be killed outright when challenged.

Following each successful answer, the character can then be moved one



mutated to a more Shown here are the team members in all their individual glory. forceful hero. This is Each family contains creatures with whom you can team up.

square in any direction. However, should you try to move onto a square currently containing one of your opponent's characters, a battle will begin.

deity and associated army, and it's time for the battle to begin.

#### THE CHALLENGE...

On attempting to move onto a square inhabited by an opposing team member, you are effectively challenging the occupier of the square to a duel. From here, the action then switches to a specially-prepared area, where each must answer a series of questions until one is destroyed - or, if they are suitably powered-up, mutated down to a lower power figure.

On entering a challenge, the players will be asked how

they wish to control the challenge (if both players wish to use keys, one will use the cursor keys and the other the numeric keypad). Basically, a challenge is a series of quickfire questions, which the duo must attempt to answer correctly before their opponent. Whoever replies correctly will swing the balance in their favour, depleting their opponent's energy, as shown beneath each each character, by one point. The first to be fully depleted is consequently destroyed or reduced in power. After each battle, the surviving contestant or contestants become reunited with the board.



#### MUTATING

Every time a question is answered correctly, the currently-selected character is rewarded with a wisdom point. On collecting 25 of these, they are then entitled to upgrade their status to a more powerful entity. Although it isn't compulsory, a mutation can be initiated by pressing the spacebar, your mouse button or the joystick's fire button. The game will then pause slightly as your character is transformed ready for his or her next move. The main advantage of mutating to a higher character is that your sprite can be defeated in a challenge without being destroyed outright, and so live to fight another day. The only drawback with this is that any questions asked get harder with each upward mutation.

#### SECONDARY OPTIONS

One of the nicest features of **Powerplay** is the "irritability factor". If, for example, the player concentrates on using the Minotaur to fight all the battles, the result will be that other team members will get a little disgruntled. If this



happens, then they will start to move about on their own, using up your moves in the process. Thus, a bored character may manoeuvre you into a challenge just for something to do. As a matter of both tact and self-determinism, it is best to use each of the characters in rotation.

Bad move. A rather weedy human prepares to engage the mighty Minotaur in battle. Several defeats will be needed before it is regressed to a weak enough state to kill it.

#### IF YOUR DISK WON'T WORK

Before they're fixed to the cover, each of our masterdisks go through a stringent checking procedure. However, in the event of your ST Review cover disk not loading, first remove all external drives and peripherals and try it again. If it still won't load, pop the offending disk in an envelope and send it to: ST Review Disk Returns, PC Wise, Merthyr Industrial Park, Pentreebach, Mid Glamorgan, CF48 4DR. They will then test the disk and send a

replacement to you as soon as possible. You can also ring the PC Wise Helpline for any urgent problems. It's open between 10.30 am and 12.30 pm on weekdays and you can phone them on (0443) 693233.

Whilst ST Review makes every effort to check cover disks for all known viruses, we cannot accept responsibility for possible damage caused by viruses which may have escaped our attention.

#### LOADING POWERPLAY

Pop your Powerplay into the ST's drive and then turn the computer on. The game will auto-boot and an introductory sequence will appear, which can be quit via the escape key

## **DISK TWO**

#### WHAT'S ON DISK TWO?

- FEELING PARTNER An exclusive, useable demo of the latest and, many say, greatest music arranger.
- ST-ZINE Create your own disk-pased fanzine with this easy-to-use Shell.
- International Cricket Do the perfect googlie as you wiggle away with your joystick. . .

## FEELING PARTNER

FEELING PARTNER • MPI • MINIMUM REQUIREMENTS: ONE MEG PLUS KEYBOARD • MOUSE-CONTROLLED

Turn yourself into a music maestro with our cover demo of this innovative and flexible package...

Feeling Partner is a sequencer-comearranger for musicians who want to create their own musical arrangements. Once you've grasped the basic principles it's very easy to use, so that, after a little practise, even novices should be able to use some of the more advanced features which are of serious interest to professional musicians.

The great strength of Feeling
Partner is that you can build

up a complex song using various predefined elements. If you like, you can then add your own tracks, making the arrangement even more sophisticated. Finally, you can use the special harmony function to generate harmonies from the melody or chords you are playing – in realtime. This last feature sets it apart from other arrangement software.

**Feeling Partner** also interacts with other MIDI software, thanks to its ability to save and load MIDI pattern files.

This cover disk contains a practical demonstration of the main program's functions. It is only intended as an introduction to the software's capabilities – you will find out more by experimenting. By following the steps described on these pages, you'll be able to create a pattern which will play through your own MIDI devices.

This demonstration disk comes with four default configurations, including Roland MT32, Roland Canvas and Korg M1. If you have different "Looks set to become

Britain's answer to

Sierra and Lucasfilm"

{Paul Presley · PC Review}

...All wickedness is but little to the wickedness of a woman...

The Bible • Apocrypha Ib.25:19

## CHECK

This is what you'll need to use the program...

- ATARI ST WITH AT LEAST 1MB RAM
- MEDIUM (COLOUR) OR HIGH RESOLUTION (BLACK AND WHITE) MONITOR
- MIDI-COMPATIBLE MULTITIM-BRAL DEVICE

instruments in your setup, you will have to modify the configuration file accordingly, using the fourth General Standard configuration (GS).

A number of features have been disabled in this demonstration version. These include the MIDI file Save and Load functions, the Save Pattern, Song and Drum configuration options, the Create Track Driver function, the Create, Delete and Save New Model functions, the Relative Mode and Extended Driver functions and the Track Edit function.

#### LOADING THE PROGRAM

Load Feeling Partner 1.52 by powering up your ST and from the desktop, open drive A: and double-click on DEMOFP.PRG.

The main screen appears displaying a default song, consisting of one pattern (Automatic Pat.).



Here's the default, one pattern song.

To show off Feeling Partner, we are going to load and play a song. This means configuring your system to work with Feeling Partner. To start with, open the Files menu and select Load Song. A box appears showing a selection of songs named after popular multi-timbral devices: Roland MT32, Roland Canvas and Korg M1. Click on the one which corresponds to your own equipment, or else choose GS.FP.

#### The following screen will appear:

Now go to your multitimbral device and specify the follow-



ing channels:

10, 2, 3, 4, 5, 6, 7.

If you're not using one of the configurations supplied, you'll also need to define the sounds. You do this from the MIDI mixing board on-screen.

Return to **Feeling Partner** and click on Shuffle Demo in the Pattern List window.



The instrument window. . .

#### The instruments are addressed as follows:

Instrument	Channel
Drums	10
Bas	02
Piano	03
String	04
Brass	05
Muted guitar	06
Classical guitar	07

#### **CLICK ON PLAY**

Click on Program in the multicontroller (next to the MIDI mixing board): the little numbers above the faders will change to match your channel setup. The number underneath each fader on the MIDI mixing board corresponds to the channel: the number in the little window above is the sound number. To change the sound or a particular channel, click and drag the relevant fader button, or left-click/right-click on the number above it (left-click to increase, right-click to decrease).

Click on Play, to make sure the instrumental voices are being addressed correctly. To listen to each track individually, left-click on a track number (the left-hand number next to each track in the Pattern window): this will mute the track. To switch off Mute, simply left-click on the number again.

Once you are happy with the instrumental sounds, you must make sure your drum kit is properly configured. Open the Files menu again and select Load Drums Configuration. If your device is not shown, choose GS.DFP. Click Play to test it. If your configuration is still not perfect, follow the instructions below.

#### DRUMS CONFIGURATION

Open the Parameters menu and click on the Drums Configuration option. A dialogue box will appear, showing the 16 percussion instruments available and a keyboard. If your MIDI device is not one of the three mentioned above, you will need to match the drum sounds on our keyboard to the instruments displayed in the dialogue box. Example: Right-click Bass Drum. You'll hear the sound which the software has



The drum configuration menu.

assigned to the bass drum. It may sound wrong - but this means you have to find the right sound for the bass drum by clicking on the keyboard in the dialogue box. This represents the percussion instrument assignments on your master keyboard.

Left-click on keys at random until you find a bass drum sound. When you find it, move your mouse pointer to the key description next to the bass drum entry (the key is described as a letter plus number): right-click on the number. The sound associated with the last key you left clicked will be assigned to bass drum: the key description will change to match. Repeat this operation for all 16 percussion instruments, until they're configured to your satisfaction.

Once you are happy with your configuration, close the dialogue box (by clicking on the command button in the upper left-hand corner). The full version of the program allows you to save your drums configuration; in this demonstration version, you have to reset it every time.

#### SETTING UP YOUR SOUNDS

This is where we discover why *Feeling Partner* is the ultimate arranger for the Atari ST series.

You can select sounds:
from your MIDI device(s) i.e. synthesiser, expander,
drum machine etc.)

 or from the MIDI mixing board available in Feeling Partner.

Once you have set up your sounds correctly, you may want to change the volume. Do this by clicking on Volume in the multi-controller. The mixing board will display the volume settings for each MIDI channel. Move the relevant fader up or down until the volume for that instrument is at the right level.

#### **MAKING MUSIC**

This demo contains seven patterns, which are listed in the Pattern List window. Click on the title Pattern List. The name of the window will change to Arrange Song.
Press Return once, and then press '0' on the numeric keypad to play the song. Each pattern contains a selection of predefined ("automatic")



Building up a complex song.

instruments, over which you have total control, thanks to the models and algorithms described below.

As the song plays, each pattern in the Arrange Song window is highlighted in turn. As each pattern gives way to the next, the instru-



Rock Pattern



Shuffle Pattern



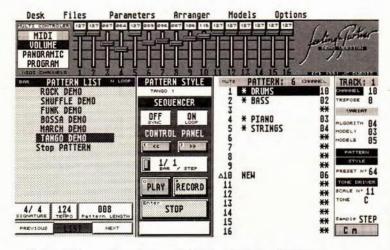
Funk Pattern

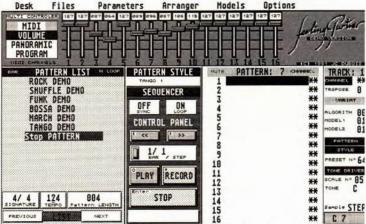


Bossanova Pattern



March Pattern





Turn yourself into a musical maestro with our cover demo.

ments shown in the Pattern window also change accordingly, as shown below.

When the song is over, click on Stop, then switch back to the Pattern List window by clicking on the title Arrange Song. Now click on the pattern you are interested in and take a look!

#### MODELS AND ALGORITHMS

Models are two-bar sequences, which can be combined within a pattern. Each music style has a different library of models. First of all, take a look at the music style library by clicking on the Pattern Style window. A list of pattern styles will appear. Click anywhere outside the

open the Models menu and click on Style Info. A list of the different models available for each instrument playing the Shuffle is displayed.

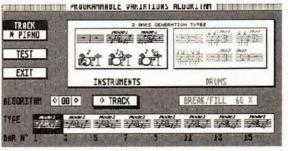
Select Piano in the Pattern window by clicking on it, then open the Models menu and select Taste Model. A small dialogue box appears with a piano model number, and you'll hear the model playing. To hear a different model, change the number (by left/right-clicking on it).

Move to the Variat window and change the model numbers to match those piano ones you prefer.

You can choose two model numbers at a time combined by the algorithm. So, for example, change the number next to Model 1 to '04' and the number next to Model 2

to '06'.
Now combine your models using an algorithm.
Open the Parameters menu and select the option Set up Algorithm. A

large dialogue box appears. The length of your pattern is shown at the bottom of the Pattern List window: in this case a whole 12 bars....



Setting up your algorithm.

window to make it disappear again.

Now select Shuffle Demo in the Pattern List window, then revolution in
game design,
Revolution Softwares'
goal is to change the
conventions of
role-playing games
forever with..."

"Acclaimed as a

{GAMES X}

...Art is either a plagiarist or a revolutionist...

## ST-ZINE SH

#### ST-ZINE SHELL SHAREWARE 512K REQUIRED MOUSE REQUIRED

Have you ever dreamt of being an electronic publisher? Stop dreaming and start writing now. Creating your own disk magazine is easy with ST-Zine Shell. . .

This disk-magazine development kit is designed as a simple way of mixing text, pictures and music. It enables you to publish a magazine as simple or as complex as you like.

An ST-Zine-based disk-magazine is simply a collection of text files (called Articles), low or high resolution graphics files (Pictures) and a music file (Tracker Module), all grouped together inside folders. The Shell program then



The minimum requirements for creating a disk mag with ST-Zine Shell are:

ANY ATARI ST OR STE COM-**PUTER WITH 512K OF RAM AND** A SINGLE-SIDED FLOPPY DISK **DRIVE, PLUS ANY SUITABLE** SCREEN.

- A COPY OF THE ST-ZINE SHELL DISK. MAKE A BACK-UP, TOO.
- A BLANK DISK TO PUT YOUR MAGAZINE ON.
- A BASIC WORKING KNOWL-**EDGE OF HOW TO USE THE ATARI**
- YOUR TEXT FILES, PICTURE **FILES AND TRACKER MODULE** ALL READY.



The whole of cover disk two has been built using ST-Zine Shell.

reads these files when it loads. An additional file, the Nametag, tells the Shell the name and issue number of the magazine.

Despite being called a diskmagazine kit, ST-Zine Shell works perfectly well from a RAM disk or hard drive, and also from inside folders. It can operate without pictures or music, but it does require a minimum of one article. You'll need a TV or colour monitor to play Tracker music.

#### PREPARING YOUR DISK

Your magazine must be created on a floppy disk in drive A:, although you can move it on to a hard disk when completed. Format a work disk before you try to create a magazine on it: how you choose to format your work disk is up to you - but remember that there are still a few single-sided drive users around. You could use a program such as Dualform by M. Murray (available from most PD libraries) to create a double-sided disk, the first side of which can be read by users of single-sided drives. And unless your disk magazine is for 1Mb+ machines only, you should be able to fit all the components of an ST-Zine Shell V3+ disk mag on a single-sided disk: it's also worth remembering that formats of over 81 tracks or 10 sectors can cause errors on worn disk drives.

Once you've formatted your disk, you'll need to copy the Shell program onto it. If you can't find it, try looking inside the Auto folder. If you have one on your disk, place the shell program inside it the magazine will automatically run when you switch on and insert the disk.

#### THE INSTALLER PROGRAM

The installer program is used to install text, pictures and music onto your work disk. Most of the time, it guides the user through its functions with on-screen prompts; but if you're using more than one disk drive or a hard drive, you may find that some of these prompts do not apply to you.

The first thing you should do is decide what you are going to call your disk magazine. ST-Zine Shell allows names of up to eight characters, plus an issue number of up to three digits.

To name your magazine, you need to create a file on your work disk called a Nametag. The Shell program

can't operate without this file. Select Create Nametag from the Disk menu and type in the name, then hit Return, then the issue number, and then Return again.

#### ARTICLES

All articles are stored in folders, each one representing a menu heading. There are up to nine to choose from, each with a maximum of 20 characters in the heading.

To create an article folder. select Create Folder from the Article menu. You can then choose which of the nine menu folders you would like to create. Click on the appropriate one, and then type in the menu heading name, and Return. You must start the menu with number one and continue in sequence, or you'll find later ones get deleted. The actual folder names created on the disk will be ST-ZINE.SZ1 through to ST-ZINE.SZ9. If you change these folder names, the Shell will not be able to find your articles.

You will need to have created at least one article folder before you can install any text articles. All the text articles you wish to install should be saved from your word processor or text editor in ASCII format.

Returning to the installer program, select Convert ASCII from the Articles menu, insert the disk containing the ASCII file and follow the onscreen prompts. You can then choose a menu heading and a name for your article.

#### THE FANCIES FOLDER

"Fancies" is the term the author uses to mean pictures and music. You will need to create a Fancies folder to store all your pictures and music. Do this by selecting

ZIME EXPERT FEE ossibil ities

The SIEL:

The smell is like an emoty man, with spaces for all your files. Once you have converted all your files to a format the shell car undertsmad. In will provide you with signosts, and lead you by the hard to your destination, until the fairnes come....

Hell, that's a very simplistic way of looking at it

An ST-Zine-based disk mag is simply a collection of text files.

People Heard of SI Zine

1. Brian Cant
2. Lesley Judd
3. The han your nother varned you about (Milks riley!)
4. Bob Hosting
5. Heary Mides
6. The lattle bald one from Benry Hill
7. Judith Charmers

Just one of the lighter items in our own Zine creation.

Create Folder from the Fancies menu, and following the on-screen prompts.

Kiefer Sutherland Desent Inchio

**ST-Zine Shell** has a maximum capacity of nine colour pictures and another nine mono pictures.

The Shell can only display colour pictures on a TV or colour monitor, and mono pictures only on a high-resolution monitor.

With your Fancies folder, you can begin installing pictures. The Shell can use **Degas**. Pl1 and **Neochrome**. NEO pictures with TVs and colour monitors, and **Degas**. Pl3 files on mono monitors.

To take up less memory, the installer program will pack your pictures while it installs them. They are then unpacked only when the Shell wants to display them, so keep your originals if you think you might want to change them.

To convert a picture to **ST-Zine Shell** packed format, select Convert .Pl1, Convert .NEO or Convert .Pl3 (depending upon which format your originals are in) from the Fancies menu, and follow the on-screen instructions. You will eventually be asked which picture you would like to install, ranging from 1 to 9.

The Shell will display the pictures in order. As with articles, if you miss a number out, then all pictures after the missing one will be ignored.

#### TRACKER MUSIC

Tracker music is only available to colour users, because the timing of the music is worked out from the speed of the display, and mono monitors run half as fast as colour monitors. Tracker Modules contain both samples and notation, and hold all the information needed to make the music.

If you don't want to make up the music yourself, you can get disks full of other people's modules from most PD libraries.

The ST-Zine Shell uses STOS Tracker. ABK format for its modules. If the worst comes to the worst, you can use the popular Noisetracker. MOD format, but it is not advised. STOS Tracker. ABK Files can be copied directly into your Fancies folder without having to convert them.

So all you have to do is copy the file into the ST-ZINE.SZO folder. The Copy File option from the Disk menu will copy files for you.

#### **TESTING YOUR MAGAZINE**

Once you've created your magazine, you'll want to check that it will work on everybody else's computers.

- If you've got a colour 512K ST/STE, then you'll be well aware of any memory problems. Providing your magazine works on a colour 512K ST/STE, then you have no worries about it working elsewhere.
- Users of larger memory machines can use the supplied MAK512.TOS program to limit their machine to 512K.
   Switching your ST/STE off and then back on brings back full memory.
- You can find out how much free memory you have to play with by running the Shell program, and selecting Quit from the article displayer. Then click on the right mouse button (anywhere) to bring up a free RAM value. Click again to return to normal.
- ◆To really test it, use MAK512.TOS, load up your longest article from the Shell and then check the free RAM value. If you're using Mono and have a tracker file installed for colour users, remember to deduct the size of the module. Similarly, don't forget to take into account the fact that colour and mono pictures are unlikely to be the same size. After all that maths, if you've got over 10K free then you're safe.

## Now let the game commence...

## LURE OF THE TEMPTRESS

...I can resist everything except temptation...

Oscar Wilde





INTERNATIONAL CRICKET - JOYSTICK-CONTROLLED

CRICKET

Howzat! International Cricket offers all the thrills and spills of a good afternoon at Lord's and a chance to participate in the favourite English summer pastime of wearing bright white trousers and staining them with a red ball. All that's missing is the radio commentary...

#### **MENU OPTIONS**

On the main screen, clicking on batting or bowling averages brings up any scores that have been recorded so far. Clicking on Instructions brings up on-screen help with any of six topics, whilst a tap on Play takes you to the game options menu.

Choose one or two players, by clicking on the faces next to the team names. To change the teams, click the left mouse button on one of the map icons to choose team one, and click with the right to choose team two. It's that simple.

You can adjust the difficulty level by clicking on the box marked Beginner and clicking on play to go into the game itself.

Throughout the game, whenever you are asked to make a choice, such as selecting batsmen or bowlers, use the left mouse button to

select and the right to accept.

#### **BATTING INSTRUCTIONS**

When batting, take hold of your joystick and prepare to swing wood against ball. You can decide for yourself which shot you want to try, but you should attempt to make out the bowler's style and the ball's direction before you select. We know this doesn't give you a lot of time to make your swing, but that's cricket.

#### **BOWLING INSTRUCTIONS.**

From the opposing batsman's point of view, your bowler is, of course, the greatest threat on the field. To get the most out of him you need to follow a few simple rules.

The first thing to take note of is the style of bowler you are controlling. Is he a spin or a speed player?

Speed bowlers are marked as either slow, medium or fast - all of these terms relating to the velocity of their throw.

Controlling their bowling action involves watching a swinging arrow, and clicking the left mouse button when it's centre. The computer does the rest. On top of that, there are some keyboard controls too:

"": Makes the bowler throw a bouncer. Only one bouncer per over is allowed. "\understand ": Makes the bowler throw a yorker. Only one yorker (a full toss ball that bounces very near to the bat) per over is allowed.

"\[ \int ": If you are controlling a fast or medium bowler, pressing this makes him bowl a slow ball, to confuse the batsman.

If you are controlling a spin bowler, then "" and "" " determine whether he bowls a short or full-length ball.

The rest is up to you - keep practising and you might get an invitation to the West Indies.





Ah, the sound of leather hitting the willow. . .





Abeville

Tel: 0533 628182

Kingston Upon Thames Tel: 081 546 9575

Atari Business Centre

Nottingham Tel: 0602 810009

Atari Workshop

London SE15 Tel: 071 708 5755

Atari Workshop

Tel: 0753 832212

Cambridge Software

Tel: 0763 262582

C & P Rossiter

Tel: 0602 631631

Evesham Micros

Tel: 021 458 4564

Evesham Micros Tel: 0223 323898

Evesham Micros

Tel: 0386 765180

Fidget Computerware High Wycombe Tel: 0494 533144

First Choice Com

Tel: 0532 637988 Gate Seven Cor

Tel: 071 602 5186

HCS Croydon

Tel: 081 777 0751

Tel: 0772 203166

Miditech

Tel: 0532 446520

R J Computers

Tel: 0272 566369

Silicon Centre

Edinburgh Tel: 031 557 4546

Silica Shop Tel: 071 629 1234 ext 3914

Silica Shop Tel: 071 580 4000

Silica Shop

Tel: 081 309 1111 Softmachine

Tel: 091 510 2666

Star Computers Tel: 081 961 4412

Tel: 0924 473556 Risetime

Tel: 0732 351234

We Serve Tel: 0705 325354 of



Are you a serious ST user looking for highperformance WP software or a PC emulator? Look no further ... COMPO™ have everything you need!

Write ON™, our low cost word processor, has won great praise from press and users including an ST Format Gold Disk Award. That's Write™ (Write ON's big brother), was designed for the professional user and is now the top selling ST word processor.

Our best-selling PC emulation products range from PC SPEED™, the ideal low cost route to PC computing, to the superfast 16 Mhz 286 AT SPEED C16™. Needless to say our PC emulators work with all STs including the ST(E) and Mega ST(E).

Then there's C-Font™, a brand new utility program which converts outline fonts from Calamus for use with Timeworks Publisher 1 and 2, all GDOS programs, and our word processors That's Write and Write ON.

There's more on the way too: coming soon is COMBASE™, a fully relational database and CompoScript™ to print PostScript files to non-PostScript printers . . . not to mention our new PostScript font packs and a continuous development programme for our existing software.

Want to know more? Just send in the coupon or contact your nearest authorised COMPO dealer.



COMPO Software Ltd, 7 Vinegar Hill, Alconbury Weston, Huntingdon PE17 5JA. Tel: 0480 891819 (sales), 891271 (hotline), 890787 (fax)

COMPO, That's Write, Write ON, CompoScript and COMBASE are trademarks of COMPO Software Ltd. PC SPEED, AT SPEED and AT SPEED C16 are trademarks of Sack Electronics GmbH. All other trademarks are acknowledged.

Please rush	me details of:
Write ON & That's Write word processing software	Name:
PC SPEED, AT SPEED & AT SPEED C16 emulators	Address:
C-Font Calamus font convertor	
Other new COMPO products as and when they appear	Postcode:
they appear	Postcode:



# 8 TOP MODELS REVEALAL!!!



#### IF YOU PLAY YOUR CARDS RIGHT!



To be available on:
PC 5.25", 3.5" - £29.99
ST/AMIGA - £25.99
C64 Disk - £15.99
C64 and Spectrum
Cassette - £11.99
CDTV to follow



From the bedroom to the beach, play your hand against famous cover girls such as Trine Michelsen and Maria Whittaker.

Each girl will use tricky poker tactics to outwit you, is she leading you on or using bluff mode?

Do you raise your bets on a double pair or play safe?

- Whatever your choice prepare yourself for that winning streak. • Three player option

• Moving strip sequences • Real action poker game

• Includes explicit digitised graphics of 8 top models.

• Choice of English, French, Italian and German

- as well as the international body language







© 1992 Emotional Pictures/ The Sales Curve Ltd. Distributed by The Sales Curve Ltd., 50 Lombard Road, London, SW11 3SU.Tel 071 585 3308.

#### **ST REVIEW QUESTIONNAIRE**

# READERS

It's not often a new magazine gets launched into an established market against competitions that have been around for some time. Unless the competition is doing something wrong. We believe we're doing something right but we need you, the readers, to help us...

It's always a risk to bring out a new magazine. It's risky being the first journal to cover an area of consumer interest: Will you get your market right? Is there enough interest to support the magazine? Who will buy it? Will we cover the right subjects? These are all questions that any publisher asks themselves when working on a new venture, but how many of them ask their readers? And of the ones that ask, which ones actually listen?

This is why ST Review's first issue has a three-page questionnaire. And not only do we want you to fill it in and return it to us, but we also want you to know that every single questionnaire that we receive will be read by the ST Review team, before being put onto computer (ST naturally), where all the results will be correlated. And then, by issue three, strange things will happen to the magazine. We'll be using your thoughts, your comments and your scrutiny to determine the direction that the magazine will take in the coming year.

And just to make it that little bit more interesting, we'll be giving away a 40-Meg hard drive to one lucky person in our prize questionnaire draw – we also have over £2,500 worth of software to give away to the next 99 people out of the hat.

## HOW TO ENTER Please try and answer every question. If you're stuck for an answer to any particular question, simply miss it out and go on to the next one. Most questions simply require a tick in a

it out and go on to the next one. Most questions simply require a tick in a box, but some require more extensive answers – again, please try and complete as much of the questionnaire as possible. You can either tear out this form and send it in, or a photocopy is just as acceptable. You can even write out your answers on a sheet of paper – we're not worried about neatness just data! Once you've filled everything in, send it to: ST REVIEW CONSUMER SURVEY, PRIORY COURT, 30-32 FARRINGDON LANE, LONDON, EC1R 3AU. Entries to arrive not later than June 1st, 1992

IMPORTANT: Where appropriate, please tick the relevant boxes to indicate your answer. All information given in this questionnaire will be treated in the strictest confidence and individual details will not be given/sold to any other organisation.

1. About You

0

0

Name:	
Address:	
***************************************	

Age:				
Sex:	Male ☐ Female ☐			
	ving box if you would like to participate	in an ST		
Review reade	r's review			
Yes	You can phone me at home $\square$			
My telephone	number is:			

**£2,000** worth of

#### 2. What do you do for a living?

At school Sixth Form Sixth Form University/Poly Full-time work Part-time work Unemployed

#### 3. What's your income per year?

£2,000 or less
£2,001-£6,000
£6,001-£10,000
£10,001-£15,000
£15,001-£20,000
£20,001-£25,000



£25,001-£30,000 £30,001 plus				Accelerator Card 24-Bit Graphic Card				
4. You use your Atari for? (Tick more than one box if needed)  Regularly Sometimes Never		10. How much time per week do you spend using your Atari? less than 2 hours per week □						
Music/MIDI				2-5 hours per week				
Graphics				6-10 hours per week				
Programming				11-15 hours per we				
DTP				16-20 hours per we				
Games								
The state of the s			L. Coppel Corn	Over 20 hours per v	veek			
Word Processing						100		
Education				11. How much mon		pend on y	your Atarı p	er month?
Comms				Less than £20				
Business				Between £20-£30				
CONTRACTOR DE CO	8.6			£31-£40				
5. What type of Atar	-	wn?		£41-£60				
520ST				£61-£100				
520STF				More than £100				
520STFM								
520STE				12. What percentag	ge of your a	nswer to	question	11 is spent or
1040STFM				games software?				
1040ST E				25%				
MEGA 1				50%				
MEGA 2				75%				
MEGA 4				100%				
TT				10070	_			
LYNX 1				13. What other con	nuter man	azines d	o vou regul	arly huv?
LYNX 2				ST Format		uzilico u	o you regul	uny buy.
LINAL	_			Atari ST User				
Othor				ST Applications				
Other				ST Action				
C In the next 10				C&VG				
		ou interest	ed in purchasing any	Zero				
of the following item	7							
ST Book				14. How important			nagazine's	coverdisk in
Falcon				influencing you to				
CD Rom				Not important				
			ALC: I	Occasionally influen	ces me			
7. Do you have any		and the same of th	11 2020 777	Major influence				
0.5 Meg		1 Meg						
2 Meg		4 Meg						
				15. Where did you	buy this co	py of ST	Review fro	m?
8. What type of softw	ware do yo	u want on	the disk?	Local Newsagent				
Application programs		Utilities		Subscription				
Game demos		PD games	s 🗆 :	Chain Store				
				Computer Store				
9. Which of the follo	wing perip	herals do y	you own?	Didn't buy it				
	201 -01	Own	Intend to buy this year					
Monitor (Atari Hi-Res	mono)							
Colour Monitor				16. How many othe	r people wi	II read th	is copy of	ST Review?
Television				0				
Disk Drive				1				
Hard Disk				2				
Printer				3				
Genlock								
				4				
Sound sampler			_	5				
Modem								
MIDI interface				17. If there's one th			The same of the sa	
Scanner				make it better, wha		and the second second	CALL DESCRIPTION OF THE PARTY O	With the second
PC Emulator				of paper if there isn	rt enough s	space for	your answ	er).

DNSUMER SURVET GUI

T' REVIEW - CONSUMER SU

#### 23. Do you buy Public Domain software? Never Occasionally Regularly 24. Which sort of PD are you most interested in? (Tick more than one if necessary). Demos 18. How many copies of ST Review have you bought in the last Music year? Slideshows 1-3 Games 4-6 Animations 7-9 Utilities 10-12 Virus Checkers 19. How do you rate the following sections in this month's 25. From the following list, please indicate how you rate ST issue? Review's design? Very Good Poor Fair Yes No News Attractive Coverdisk pages Gives enough info Lead Comparative test -Easy to read **Bubblejet Printers** Too serious First Imps Not serious enough Game Reviews Just about right VFM Music/MIDI Reviews 26. Which of the following Buyer's Guides would you like to see PD coverage appear in the magazine over the next 6 months? Buyer's Guide: Education Hard Drives **Accelerator Cards** Buyer's Modems Animation packages Guide: Joysticks Memory Expansions □ **Emulators** Ask the Experts Digitisers 24-bit graphics Buying Secondhand Word Processors Public Domain STOS Tutorial Business software Mice/Trackballs **Desktop Tutorial Printers** Games Music Supplement DTP Cam-corders Comms Coverage Genlocks **Programming Languages** Education coverage **Databases** Education 20. Have we the right balance between our technical and 27. Would you buy ST Review produced merchandise, includgames coverage? ing videos, book guides, binders, games and utilities? Yes Yes Yes Videos Disk-boxes 21. If you answered 'No' to question 19, how should we change Books Mouse mats our coverage? **Binders** T-shirts More technical coverage Games **Binders** More games coverage Utilities Mugs 22. Does ST Review give you enough information to make a purchasing decision? Yes No Phew! That's the lot. Thanks (If 'No', what could be done to improve our reviews/comparative for taking the time to complete this questionnaire. Only with your help can we make ST Review YOUR magazine.

# "Try the Turbo 20/25 from Atari Workshop. It's unbelievably fast three times ST performance. Screen updates are actually faster than on a TT."

Andrew Wright, Technical Editor, ST User

Running at a clock speed of 25 mHz, the remarkable new Turbo 20/25 is very nearly as fast as, and much more software compatible than, other accelerators costing almost twice the price.

It comes bundled with the very latest "wafer" 68000 CPU. New technological advances mean that this new processor handles much faster clock speeds than the old type supplied by Atari.

And, because this new 68000 chip is 100% compatible with the old chip, you'll have new speed without the software problems associated with 68030 processors.

The Turbo 20/25 works like a dream with Spectre GCR and, additionally, you can toggle between 25 mhz and true 8 mhz at the flick of a software switch.

But the speed story doesn't end here. Now there's new nVDI.

As a stand alone program, or with Turbo accelerators, nVDI boosts some graphics/windows functions to up to 25 times faster.

It also has a built in mouse accelerator plus a fast and robust, easy to configure, GDOS.

These are just two of the dozens of new products we've got for ST and STe computers. Ring us on **0753 832212** or write today for more information.


The remarkable new Turbo 20/25 new accelerator board is available only from Atari Workshop and costs just £299. DIY or workshop installation. Its superb software companion, nVDI, is just £39.95. All prices include VAT but exclude post and packing.

Atari Workshop, Suite 47/8, Windsor Business Centre, Vansittart Road, Windsor, Berks SL41SE. Tel: 0753 832212 Fax: 0753 830344 Prop: Brandt Fernandes (Europe) Ltd



## NEXT MONTH

## COME ON AND JOIN THE CUSTOMER CLINIC!







Buy the next issue of ST Review and read about a brand new way of testing hard and software...

hat do Kit Watson, Mark Bryant, Greg Russell, Dave Burns, Caroline Price and Carole Witts have have in common? As part of our belief in punter power, next month all six readers will be joining our customer clinic and evaluating six word processors and desk-top publising systems.

Our testers have a variety of occupations, ranging from teaching, running a PD company to hairdressing and freelance journalism — and all of them use DTP or WP programs as part of their day-to-day lives.

First and foremost, each of our testers will

evaluate the programs from their own points of view — just how useful are they? But, most importantly, they'll be letting us know how they think each program will go down with ST owners countrywide. And if you'd like to join a future customer clinic, don't forget to fill in the relevant part of our reader's survey, starting on page 31.

Continuing our theme of desk top publishing, brace yourself for the clash of the Titans, with a head-to-head comparison test of *Calumus SL* against *Didot*. You won't find more in-depth coverage in any other ST magazine.

## PLUS THERE'S MORE...

- Our totally comprehensive roundup of the hard drives available which one should you buy?
- A world exclusive test of Multi-Gem 2, the latest and allegedly greatest utility to allow multi-tasking. It's German and so ought to be reliable — but will it live up to its promise?
- Turbocard from Fast Technology will be getting the ST Review treatment — we'll measure its performance against other hardware accelerators.

#### AND THERE'S GAMES, TOO

- Head-to-head link-up games.
   Linking up your ST to a friend's means double the excitement —
- we'll let you know which games you can do this with and rate them. . .
- Plus how about this for a line-up?
  First rate reviews of Bonanza
  Brothers, Ninja 3, Tornado, Epic, Fire
  and Ice and we're keeping our fingers crossed for this Sensible
  Soccer....

WE'LL GUARANTEE YOU QUALITY AND VALUE-FOR-MONEY

YOU'D BE MAD TO MISS OUT. . .

THE NEXT ISSUE OF ST REVIEW ON SALE 22ND MAY!

COMPUTER SHOPPER LIVE · COMPUTER

## 



**Save 25% - BOOK NOW!** 

COMPUTER SHOPPER LIVE · COMPUTER

Try it before you buy it! That's what the Computer Shopper Show is all about. It's the only exhibition that covers all you've ever wanted for your computer and more, so whether you're into consoles, Amigas, STs or PCs, don't miss it!

As well as offering you the best deals around from major hardware and software suppliers, you can have a crazy time making your mind up what to buy.

#### CHECK OUT

the games arena experience and be the first to put the very latest software to the test.

#### TAKE

a strole down Console Alley and get the feel of the latest consoles on the games market.

#### Don't wait for the Zero hour before checking into the Games Zone, book **NOW and save yourself some cash!**

#### **GET SMART**

and take advantage of FREE technical and buying advice from Computer Shopper

Magazine's team of experts and the **CU Amiga** clinic.

beat the queues book ear

#### **Ticket Hotline** 071 373 8141

**Spring Computer Shopper Show** 28-31 May, Olympia

Show opening times: 10am to 6pm each day

The show is taking place at Olympia Exhibition Centre, Hammersmith Road, Kensington, London W14 and can be easily reached by TUBE: Olympia - District line, Circle line, Picadilly line and Metropolitan line. Or by BUS: No's 9, 10, 27, 29, 91.

BOOK NOW: Complete and return the following coupon to: Spring Computer Shopper Show, Earls Court and Olympia Ltd, Earls Court Exhibition Centre, Warwick Road, London SW15 9TA.

<b>Spring</b>	<b>Computer</b>	Shopper	Show
28-31	May, Natio	nal Hall,	Olympia

Pre-registration form


(£6 & £4 on the

Address Postcode adult tickets @£4.50 and child tickets @£3.00 I enclose a cheque made payable to Computer Shopper Show for £ ☐ Please debit my ACCESS/VISA account Signature Expiry date

Closing date for ticket applications 22 May 1992. Which of the following are you interested in at the show?

> ☐ Amiga □ Printers/Other Peripherals □ ST ☐ PC ☐ Games Software ☐ Other Software

PPER LIVE · COI



Will the ST Book provide the next chapter in the Atari story or will the firm's latest portable just lift a faded page from the Portfolio's sorry saga? ST Review looks at what's gone before and how Atari plans to make amends...

# TARINES



"The Book should fully adopt the position that STacy should have attained" — Darryl Still, Product Marketing Manager, Atari.

here was a time when computers came in two sizes - 'I'm important' and 'I'm VERY important'. "Big is best," echoed the marketing bods and desks bowed under the weight of the new technology with footprints the size of King Kong's dainty size 77s.

In recent years, however, the fashion has been for computers to shrink whilst prices have grown inversely. This increase in technology, public awareness and profit has led to the computer world scraping around for new names to convey the petiteness of their machines.

In fact, the list of adjectives reads like something from a thesaurus. We had: Notebook, Desktop, Laptop, Portable, the familiar sounding Portfolio, Compact, and lastly the Book. The ST Book, in fact.

Atari has a chequered history of micro technology. Its first portable machine was the ill-fated STacy which, when launched over 18 months ago, was aimed squarely at the as-yet-infant, but potentially gob-smackingly

lucrative, portable computer market. This was just beginning to take off, with proper computing power at last coming down to a truly portable size.

Unfortunately the STacy missed its biggest market in this country - the young, yuppie and aspirational, all of whom presumably preferred to keep their cash in off-shore securities rather than tie it up with a portable machine that had a serious problem in terms of battery life. But the STacy still sold: to a group of people for whom portability is a must – musicians with attitude – the



and The three-hour battery life of the STacy had shocking effects.



The vector pad, whilst not a new concept, is a tricky one to get to grips with. The two top buttons are used as normal mouse buttons whilst the pointer's movement around the screen is down to the circular "vector pad". Pushing down on the pad moves the pointer in the required direction. Movement is speeded up by pressing the disk nearer to the edge — although the faster movement is far from perfect at the moment as the pointer, as on so many LCD screens, disappears or "submarines", making it impossible to see. There is a software solution currently being programed that has the buzzword "mouse droppings" — a term for a trail left behind the pointer so that the motions of the mouse are easier to follow.



The vector pad is removeable for no apparent reason, but on closer inspection...



...There is the provision for a dedicated modem plug-in to be inserted. Atari has speculated that it may even fit a standard telephone jack.



Sneakily tucked away is this connector, which is, suprisingly, destined for a second keyboard or an Atari mouse. Neither of these plug-ins have yet been sighted, but watch this space...



Behind yet another neat sliding cover lies a 120-pin extension bus providing direct access to the CPU. An optional 120-pin adapter will allow you to plug in existing ST cartridges or dongles. This means that the true compatibility of software across the ST range is not impaired – even with plug-in dongles.

# A NEW LEAF

attitude that the ST was the best music computer around. The STacy gave them the ST's power in a portable form, even though they had to run it from the mains to get more than three hours of use. This wasn't truly portable...

#### CHAPTER ONE

The ST Book is, without doubt, very portable. Weighing in at a very healthy 2Kg (that's just two bags of sugar) and having some very sweet vital statistics (215 x 290 x 37mm), the Book certainly looks pretty sexy with a full, qwerty keyboard, a peculiar yet workable vector pad, and boasting a very reasonable entry level specification that seems to show that Atari has learnt from the failings of the STacy. For example, there is no battery-eating backlit screen, and the matt black casing is very pleasing to the eye and gives an overall impression of solid construction and more than

just a passing thought about design. These, of course, are all superfluous details, but if ever a machine looked right then the Book does.

Of course, the real area where the Book will score above any competition is with the users themselves, and it's here that Atari has defined its market. The company has an existing user base within an already ebullient ST market. As the Book is fully compatible with the full range of "serious" ST software and will also accept ST data direct via the included internal communication package, it makes it a very easy machine onto which to download existing software. There is one market which, above all others, will need this facility, and Atari is targetting it first and foremost.

#### MUSICIANS ON THE MOVE

Atari argues that its immediate market for the Book rests, as it did

for the STacy, with musicians on the move. Darryl Still, the UK marketing manager said, "There were perceived inherent problems with the STacy to do with battery life. This [the Book] corrects all those problems. The STacy was a very nice machine in concept. The Book should fully adopt the position that the STacy should have attained".

Whether the Book reaches that position remains to be seen, but with the cost of buying the hardware, it's reasonable to assume that only some end-users will be able to justify the price tag – luckily musicians are used to paying out high sums for their music hardware, and so the bitter pill should be far easier for them to swallow.

#### MADCAPS AND STUDIO MEN

Atari states that 3,000 to 5,000 STacys were sold in this country -

to either musicians on the move or "madcap enthusiasts" and it is to this market that the company hopes to address itself once more with the ST Book.

Darryl Still, says he knows what the primary markets will be. "Musicians and music studios will be the primary markets until the ST becomes fully established as an all-purpose, word processing, database type of machine, which is happening quite quickly at the moment."


He also says that Atari is looking at the Book to make some inroads into the pre-press market, although the difficulties of running this memory-intensive software with its inherent problems seem to make the Book a very unlikely candidate. With the limitations of a 640 x 400 high res, LCD screen and only 512K of RAM, the best it could do is just a little playing around with medium-range DTP packages.

#### Exclusive: First Pictures Of The New ST Laptop

What Atari seems to have with the ST Book is a well-balanced product that looks like it will come into a musical consumer market at a price that will be easily absorbed by its audience. The most comforting thing though, is that unlike the STacy, the Book will be able to compete with some of the mainstream portables, thanks to some rethinking and low-voltage circuitry. The improved battery life, coupled with the existing wide range of professional ST software, means that business-based mono programs can be used on it.

and familiar fully-featured highword end spreadsheets, databases and lowadvantage of just hit its target market of 'musipossibly even attract buyers from

the Book after having learned some expensive lessons. It remains to be seen just how expensive a lesson was learned by those that bought the not-soportable STacy. Hopefully, they've not been too deeply scarred by their experience as the ST Book is without doubt an eminently portable ST.





THE PORTFOLIO - JUST FOR THE RECORD


Atari is adamant that the Book shouldn't be branded an electronic organiser, as this is a market that it has already tried to address in this country, with limited success. The Atari Portfolio is the company's personal organiser and is a major departure from the ST range in that it runs MS DOS-style commands that you'd normally associate with PCs.

The reason for this is that when Atari decided to address the electronic filofax market, against stiff opposition from the Psion Organiser, it aimed it at the established business users who invariably needed compatibility with their workbound PCs. The Portfolio therefore came complete with five standard software packages - an Address Book, Text Editor, Calculator, Worksheet and Diary.

Packages that are built into the Book's chips will include: ST Trans - the transfer facility; battery management system (power off); and a desk accessory that will include a full-function scientific calculator and an electronic diary with alarms.



The power lead, RS 232 serial interface, parallel printer port, ASCII DMA port for external 3.5 floppy or hard disk and the allimportant sub-miniature MIDI in / MIDI out ports.



The brain of the machine, and more controversially, the powerhouse in the top left houses the seven batteries - or in this case the NiCad rechargable batteries.



"The ST Book is beyond state-of-the-art for notebook computers. The emphasis on providing ST power in a machine small and light enough to be carried anywhere. Its portability and longer battery life make it ideal for people who need computing on the move." - Bob Katz, Software Development Manager, Atari.

#### THE ST BOOK

Although the Book will be available in several different configurations, this is the proposed specification for base-level models:

Motorola 68HC000 running at 8MHz

1 Mb (4 Mb memory will be available on higher specification models)

512K

#### Hard Disk:

40Mb, 19 ms access

Liquid Crystal monochrome (unlit)

Three voices

Standard qwerty plus 10 function keys

**Built-in pressure-sensitive vector pad plus** socket for planned optional Atari mouse.

#### Ports:

RS 232 to modem

#### **Parallel printer port**

Sub miniature MIDI in /MIDI out ASCII DMA port for external 3.5 floppy or hard disk

120-pin expansion bus which means you can design your own hardware to fit it and use it to add peripherals; or by using a 120 to 40 converter you can plug in existing cartridges that use the cartridge port on the STs

#### Power:

9V Rechargeable NiCad battery pack supplied as standard which will run the Book for up to 10 hours depending on frequency of hard disk access. Complete with auto voltage-sensing powerpack which will fully recharge the batteries during two hours of use

#### **Built-In Programs:**

Scientific Calculator, Diary/Appointments, Address Book and ST Trans – a transfer utility for moving data via parallel ports between any of the ST family and even the Π.

#### Cost:

£1,299 including VAT

## TIZEN

#### ALWAYS A

Silica presents some great offers on the award winning range of high quality matrix printers from Citizen. Each Citizen printer is built in the UK to exacting standards, ensuring superb reliability and output. Our confidence in Citizen's quality is such that we are pleased to include a 2 year guarantee with every printer. Plus, if you buy a Citizen printer (not inkjet) from us, we will give you the Silica Systems Printer Starter Kit (worth £29.38), FREE OF CHARGE!

#### GOOD IDEA

FREE DELIVERY Next Oay - Anywhere in the UK mainland

REE STARTER KIT
Worth £29.38 - With every Citizen printer
(excluding inkjet) from Silica.

**2 YEAR WARRANTY** 

Silica offer a 2 year warranty (including the printer head) with every Citizen printer from

WINDOWS 3.0
Free Windows 3.0 driver.
Included with the Silica Starter Kit.

FREE COLOUR KIT FREE HELPLINE

MADE IN THE UK

### INK JET AND NOTEBOOK

#### LOW PRICE 9 PIN PRINTER



144 CPS

80 COLUMN

- Citizen 120D+ 9 pin 80 column
  144cps Draft, 30cps NLQ
  4K Printer Buffer + 2 Fonts

- Parallel or Serial Interface Graphics Resolution: 240 x 240dpi Epson and IBM Emulation
- Pull tractor & bottom feed FREE Silica Printer Starter Kit

+VAT= £135.13 ref: PRI 2120

RRP SILICA STARTER KIT £25 TOTAL VALUE: \$224 SAVING: \$109 SILICA PRICE: £115

The Citizen 120D printer comes supplied with a para interface as standard. If you require a serial interface instead please state ref: PRI 2125 when placing your order with Silica

#### 9 PIN PRINTERS



300 CPS

80 COLUMN

- CO CITZEN Prodot 9 9 pin 80 column 300cps Draft, 60cps NLQ 8K Printer Buffer + 3 Fonts Parallel Interface Graphics Resolution: 240 x 240dpi Epson and IBM Emulation FREE Colour Kit FREE Silica Printer Starter Kit

RRP C189
COLOUR KIT £41
SILICA STARTER KIT £25
TOTAL VALUE: £25
SAVING £66 SILICA PRICE: E189



192 CPS

- 80 COLUMN Citizen Swift 9-9 pin -80 COLUM

  Citizen Swift 9-9 pin -80 column

  192cps Draft, 48cps NLO

  8K Printer Buffer + 3 Fonts

  Parallel Interface

  Graphics Resolution: 240 x 240dpi

  Epson and IBM Emulation

  Colour Option available

  FREE Silica Printer Starter Kit

SILICA STARTER KIT 525
TOTAL VALUE: 5264
SAVING: 575 SAVING: £75 SILICA PRICE: £189



192 CPS 136 COLUMN

- Clizzer Swift 9x 9 pin 136 colur 192cps Draft, 48cps NLO 8 K Printer Buffer + 3 Fonts Parallel Interface Graphics Resolution: 240 x 240dpi Epson and IBM Emulation Colour Option Available FREE Silica Printer Starter Kit

SAVING: £105 SILICA PRICE: £249

#### 24 PIN PRINTER



#### PRINTER + SOFTWARE

- Citizen Swift 24e 24 pin 80 column
  216cps Draft, 72cps LQ
  8K Printer Buffer + 6 Fonts

- 8 R Printer Buffer + 6 Fonts
  Parallel Interface
  Graphics Resolution: 360 x 360dpi
  Epson, IBM & NEC P6 Emulation
  FREE Colour Kit
  FREE Silica Printer Starter Kit
  FREE Lotus AMI 1.2 Word
  Processor and DTP package
  FREE Adobe Type Manager V1.15

TOTAL VALUE:

#### 24 PIN PRINTERS



80 COLUMN 192 CPS

- Citizen 224 24 pin 80 column 192cps Draft, 64cps LQ
- 192cps Draft, 64cps LO 8K Printer Buffer + 4 Fonts Parallel Interface Graphics Resolution: 360 x 360dpi Epson and IBM Emulation Colour Option Available FREE Silica Printer Starter Kit

SILICA PRICE: E199





192 CPS 136 COLUMN
Citizen Swift 24x - 24 pin - 136 column
192cps Draft, 64cps NLO
8K Printer Buffer + 4 Fonts
Parallel Interface
Graphics Resolution: 360 x 360dpi
Epson, IBM and NEC F6 Emulation
Colour Option Available
FREE Silica Printer Starter Kit

RRP E489
SILICA STARTER KIT 525
TOTAL VALUE: 5514 SILICA PRICE: £349

#### INKJET PRINTER



360 CPS 80 COLUMN

- Citizen Projet inkjet 80 column 360cps Draft, 120cps NLO 50 Nozzie Head Whisper Ouiet 47cB(A) 8K Printer Buffer + 3 Fonts Optional HP Compatible Font cards Parallel Interface Graphics Resolution: 300x300dpi HP Deskjet plus emulation

- TOTAL VALUE: 6496 SAVING: £137 SILICA PRICE: C359

#### NOTEBOOK PRINTER



**64** CPS 80 COLUMN

SILICA STARTER NIT E25
TOTAL VALUE: E350
CAVANG: C101 SILICA PRICE: £249

#### FREE STARTER KIT WORTH £25 +VAT



This starter kit will help you to get you up and running with your new dot matrix of

- buy it from Silica Syste
- 3½"Disk Amiga & ST Drivers 3½" Disk Driver for Windows 3 2 Metre Parallel Printer Cable
- 200 Sheets of Continuous Paper 100 Continuous Address Labels
- 5 Continuous Envelopes

#### **ACCESSORIES**

SERIAL INTERFACES
PRA 1189 1200+ £56.45
PRA 1209 Swift 9/92/1240/224 £32.25
PRA 1709 Swift 24/24z/24e £26.33

SHEET FEEDERS
ORIGINAL RIBBONS
PRA 1730 1780 — 07.13 R6 250 1780% will blist ... 12.8 PRA 1751 1780/2746 will blist ... 12.8 PRA 1751 1780 ...

COLOUR KITS
PRA 1236 224/Swift 9/24/24e ... £35.25
PRA 1240 Swift 9x/24x .......... £35.25 32K MEMORY EXPN PRA 1753 1240/224/Swift 24 ... £13.10 PRA 1753 1240/224/5wift 24 ... 13.16
PRA 1753 1240/224/5wift 24 ... 13.16
PRA 1742 1240/224/5wift 24 224 32 PRA 1755 PRAS CAPE CAP (5.17.7)
PRA 1747 5wift 5X/24X ... 130.86 PRA 1152 PRAS Car Adaptor ... 175C

#### SYSTEMS OFFER SILICA

- FREE OVERNIGHT DELIVERY: On all hardware orders shipped in the UK mainland.

  TECHNICAL SUPPORT HELPLINE: Team of technical experts at your service.

  PRICE MATCH: We normally match competitors on a "Same product Same price" basis.

  ESTABLISHED 12 YEARS: Proven track record in professional computer sales.

  BUSINESS + EDUCATION + GOVERNMENT: Volume discounts available for large orders.

  SHOWROOMS: Demonstration and training facilities at our London & Sidoup branches.

  THE FULL STOCK RANGE: All of your requirements from one supplier.

  FREE CATALOGUES: Will be mailed to you with offers and software/peripheral details.

  PAYMENT: By cash, cheque and all major credit cards.

Before you decide when to buy your new printer, we suggest you think very carefully about WHERE you buy it. Consider what it will be like a few months after you have made your purchase, when you may require additional peripherals or software, or help and advice. And, will the company you buy from contact you with details of new developments and products? At Silica Systems, we ensure that you will have nothing to worry about. We have been established for over 12 years and, with our unrivalled experience and expertise, we can now claim to meet our customers' requirements with understanding which is second to none. But don't just take our word for it. Complete and return the coupon now for our latest Free literature and begin to experience the "Silica Systems Service".





#### 1-4 The Mews, Hatherley Rd, Sidcup, Kent, DA14 4DX Tel: 081-309 1111 Mon-Sat 9.00am-6.00pm No late Night Opening Fax No: 081-308 0608 52 Tottenham Court Road, London, W1P 0BA Tel: 081-580 4000 No late Night Opening Fax No: 071-323 4737 Mon-Sat 9.30am-6.00pm Late Night Thursday until 8pm Extension: 3914 1-4 The Mews, Hatherley Rd, Sidcup, Kent, DA14 4DX Tel: 081-309 8017 MAIL ORDER LONDON SHOP LONDON SHOP SIDCUP SHOP:

To: Silica Systems, Dept STREV-0592-55, 1-4 The Mews, Hatherley Rd, Sidcup, Kent, DA14 4DX

#### SEND A CITIZEN COLOUR CATALOGUE

Mr/Mrs/Miss/Ms: Address:

Tel (Home): Tel (Work): Company Name (if applicable): Which computer(s), if any, do you own?.

E&OE - Advertised prices and specifications may change - Please return the coupon for the latest information.

Looking for a bubblejet printer, but don't know which Mallinson tests out a range of printers for all pockets. . .

#### **HOW WE SELECTED THE PRINTERS**

Buying a printer these days can be a pretty confusing affair: there are so many types to choose from from dot matrix to bubblejet, one to buy? John daisy wheel to thermal transfer and when you add to that the huge variety of features on offer and the vast differences in prices, it's not surprising that many consumers don't even know where to begin.

> Our comparison test is designed to bring you practical, objective

information on bubblejet printers, which are increasingly popular because of their high print quality, lack of noise and general value for money.

printers we've selected are divided into three price bands. These are based on the manufacturers' Recommended Retail Prices and are intended as a rough comparative guide. If you shop around, you can expect to pay at least a third less.

Each printer was tested with several programs to gauge how well it worked with standard ST software, its ease of use, speed and print quality. For normal text output we used the popular First Word Plus and Protext word processors; suitability for desktop publishing was assessed with a test page from Calamus

v1.09; Marian's picture was

scanned and printed with the

ReproStudio graphics program.

#### **BUDGET PRINTERS – UNDER £400**



Inexpensive portable bubblejets can handle good quality word processing and home-based DTP. We check out the four most popular models



#### **CANON BJ10EX**

#### The "original" inkjet is still great value for money

hen it was released in 1990, the BJ10e was the first really high-quality portable printer, and it hasn't been beaten yet. The 10ex (with Epson LQ compatibility) went on sale this year. A modified version of the original, it uses a 64-nozzle print head which produces 360 dots per inch (dpi).

sleek, and cleverly designed, it is just over A4 size and two inches thick, so it fits easily into a briefcase. Its normal working position is sitting flat on the desk; the top opens to reveal the paper-feed slot for single sheets and to provide a rest for the paper as it emerges. It can also stand vertically, supported by a flip-out foot, so that you can attach the optional sheet feeder or print envelopes through their own direct feeding slot. Envelope printing works very well: although the feeder only takes 30 sheets, it really is essential for any but the most occasional user.

You can run the machine from the external transformer which comes with the printer, or from the (optional) rechargeable battery pack which fits internally. Battery life is good for about 40 sheets after a 10-hour charge.

#### **PUSH BUTTON**

There are five push-buttons on the front to control paper positioning, print quality and size. Some have two sets of functions, so it can be confusing finding out which set is operative - a few more indicator lamps would help here.

The printer has two basic emulation modes: Canon Bubblejet (BJ) and Epson LQ, and with the former you can select either

# HE BUBBLE

Canon or IBM compatibility. The printer works well in either mode, but there are significant differences – especially when you come to print graphics.

You make print mode changes and various other settings with DIP switches inside the machine. Unfortunately, the manual, like most, fails to explain the use of these properly.

The two print qualities, High Quality and Economy, are produced at the same rate, but the second uses less ink. Both produce good-looking and legible print. There are four built-in type-faces, but you can't use all of these at the same time. If the machine is set to BJ mode, you get Courier and Prestige, while in Epson mode you get the more attractive Roman and sanserif faces (the latter are functional faces, like the one used on these pages).

Canon BJ10ex
Roman charac
Sans serif
Draft mode
Italics, bol
Outlined
Shadowed

The Canon BJ10ex produces good quality Courier and sanserif typefaces and undistinguished proportional Roman. Adequate for letters, there's probably not enough variety for longer reports.



Excellent quality graphics mode printing from the BJ10ex. While it's good enough for small-scale DTP work, it's too slow for major productions. BJ mode allows two unusual features: printing in reverse (white characters on black), and printing onto a shaded background; but for reasons best known to Canon you can't print in italics. In Epson mode you can print outlined or shadowed characters and italics, something that most printers allow.

To the naked eye the print quality looks almost professional, and it's only with a magnifying glass that you can see that character outlines are a little irregular.

Graphics printing and DTP output in Epson mode are disappointing; here, BJ mode is distinctly superior in speed and quality.

This is an amazing little machine, especially when you remember that a couple of years ago a dot matrix printer with much inferior print would have cost about the same.

PRICE (RRP ex VAT): £345.00
INK CARTRIDGE (700,000
CHARS): £17.99
RECHARGEABLE BATTERY
PACK: £39.99
SHEET FEEDER (30 SHEETS):
£54.00

"The first of its kind, and still not surpassed"

NAME: CANON BJ10 EX COMPANY: CANON (UK) LTD CONTACT: 081 773 3173

DESIGN	00000
CONSTRUCTION	00000
EASE OF USE	00000
PRINT QUALITY	00000
SPEED	00000
FLEXIBILITY	00000
INSTRUCTIONS	00000
VALUE FOR MONEY	00000

**75**%

#### **BROTHER HJ100I**

Brother's compact printer rivals the BJ10ex for quality and performance



his is near identical to the BJ10ex. Whether you buy this or the Canon really depends on your taste in colour: the Brother comes in a cream casing, while the Canon is battle-ship grey. The switches on the control panel are also slightly different.

Its printer emulations are the same, although the Bubblejet mode on the Brother is called HJ100i mode. The internal type-faces have been changed, and the Brother's Roman typeface is more pleasant than the rather blocky Canon version.

The Brother also allows a small print size which gives a maximum of 160 characters across an A4 page as against the Canon's 136 – a feature which is useful for spreadsheets).

As you might expect, overall print quality and speed are exactly the same as the BJ10's. The manual is obviously based on Canon's but is differently arranged and easier to read. ■

PRICE (RRP ex VAT): £345.00
INK CARTRIDGE (700,000 CHARS):
£17.99
RECHARGEABLE BATTERY
PACK: £39.99
SHEET FEEDER (30 SHEETS): £54

CARRYING CASE: £39.95

Brother HJ10
Roman charac
Sans serif
Draft mode
Italics, bol
Outlined
Shadowed

The Brother HJ100i's Courier and sanserif faces are identical to the BJ10ex; the Roman is better formed, though still rather cramped.



The HJ100i's graphics are excellent and are indistinguishable from the BJ10ex.

"Get this or the Canon, its a matter of taste"

NAME: BROTHER HJ 100i COMPANY: BROTHER (UK) LTD

CONTACT: 071 387 5060

AND RESIDENCE OF THE PARTY OF T	
DESIGN	00000
CONSTRUCTION	00000
EASE OF US	00000
PRINT QUALITY	00000
SPEED	00000
FLEXIBILITY	00000
INSTRUCTIONS	00000
VALUE FOR MONEY	00000



#### STAR SJ48

Star, the dot matrix printer experts, enter the bubblejet market. . .



Il printers may well have been created equal: the SJ48 is yet another reworking of the BJ10 theme, although Star has given the SJ48 a slightly different control panel and a paler shade of grey.

This was the only machine that was actually supplied with a sheet feeder, which also worked well on the Canon and Brother. It's easy to fit and has a slot in the back so that you can still print envelopes while it's in place – this is well worth the £54 optional extra tag.

Something that will ruffle your hair though, is the odd decision on Star's part to not give the SJ48

Star SJ48
Roman character the livetica Go
Draft mode
Italics, bo
Outlined
Shadowad

The Star SJ48 offers only two typefaces. The roman and sanserif are very similar to the BJ100i's.



The SJ48's graphics and DTP print-outs are disappointing compared to the other two Canon-type machines, they were slow, with clogged-up grey tones.

a Canon Bubblejet mode: instead it just uses Epson LQ or IBM emulations. This is fine when printing text, but the Epson 24-pin graphics printing is slow and the results aren't as good as the BJ mode on the other machines.

The Star's manual is comprehensible though – which will come as a relief to anyone buying a printer for the first time and who wants to plug it in and go. ■

PRICE (RRP ex VAT): £345.00
INK CARTRIDGE (700,000 CHARS):
£17.95
RECHARGEABLE BATTERY PACK: £39
SHEET FEEDER (30 SHEETS):
£54.00

"Let down by graphics printing, otherwise excellent"

NAME: STAR SJ48
COMPANY: STAR MICRONICS UK LTD
CONTACT: 0494 471111

DESIGN	00000
CONSTRUCTION	00000
EASE OF USE	00000
PRINT QUALITY	00000
SPEED	00000
FLEXIBILITY	00000
INSTRUCTIONS	00000
VALUE FOR MONEY	00000

**OVERALL** 

**70**%

#### **OLIVETTI JP150**

It does seem rather dull - but looks can be deceptive. . .



uite a different machine from the others in this group. If you sawed the print trays and control panel off an HP DeskJet you would end up with the JP150 – a slightly oversized grey shoe box based on the Hewlett Packard print engine.

The top of the box opens up and extends to form a paper rest. The front flips down to make a rather inadequate shelf for loading single sheets, which you poke in through a slot. As with the Canon BJ300 there's only a single paper guide here, so it's fairly easy to put the paper in crooked.

The machine seems very underpowered in terms of flashing lights with only a power switch and three control buttons. But just wait until you look inside. There, in a row across the machine, are 33 (count 'em) selectors - all much bigger and easier to use than other printers' DIP switches which they replace. My initial reaction was one of horror, but on second thoughts this arrangement actually makes the printer simpler to use than most. There is a fashion to have lots of buttons and flashing lights on printers nowadays (as on hi-fi systems), but many of them are unnecessary and just confuse the user.

The JP150 has three typefaces, Courier, Times Nordic, and Letter Gothic (sanserif) which are handsome examples of their kind. The Courier can be used in either portrait or landscape orientation, but only at one size (12 point), the other two can be printed at six or 12 points.

#### **ESSENTIAL EXTRA**

There is one slot which accepts cards for extra fonts, memory, or added emulations. Another more essential extra is a cut sheet feeder which holds 70 sheets and fits under the machine – unfortunately several urgent calls to Italy didn't get one for us to test.

The Olivetti's HP emulation

makes it work with any ST application that has a DeskJet or LaserJet printer driver. In best quality printing mode it's slightly slower than the other three in our budget group, but has a useful draft mode which is much faster.

PRICE (RRP ex VAT): £339.00
INK CARTRIDGE (700,000
CHARS): £14.50
RECHARGEABLE BATTERY
PACK: £69.00
SHEET FEEDER (30 SHEETS)
£90.00
FONT CARDS: £61-90
128/256k RAM CARD: £TBA

"Strong competition, although less neat. Needs its optional sheet feeder"

NAME: OLIVETTI JP 150 COMPANY: OLIVETTI CONTACT: 081 785 6666

DESIGN	
CONSTRUCTION	00000
<b>EASE OF USE</b>	00000
PRINT QUALITY	00000
SPEED	00000
FLEXIBILITY	00000
INSTRUCTIONS	00000
<b>VALUE FOR MONEY</b>	00000

BO<sup>%</sup>

When printing from *First Word* there was a 30-second delay before anything happened. However, this did not occur with *Protext*, so it must be a problem with *First Word*'s printer driver,

Olivetti JP: Courier Times Roman Letter Gothic Draft mode Italic, bol

The Olivetti JP150 offers the best typefaces in this price range. A large range of extra font cards makes it pretty versatile, but at over a minute a page it's still slow. rather than with the machine.

Easy to use, despite the clumsy single sheet feeding arrangements, this printer is very compact and quiet. Don't be put off by its rather dull external appearance.



The graphics from the Olivetti printer are of very good quality, generally outperforming most of the competition, but it's too slow for serious DTP work.

#### **GROUP SUMMARY**

None of these four are heavy-duty printers, nor are they fast: they're excellent for letters and so on, but not designed for long print runs or lengthy documents. Print quality is good enough for small amounts of DTP work.

Canon recommends a work rate of 100 pages a month, and the ominous sounding MTBF (mean time before mechanical failure) is reckoned to be 6,000 pages. This would apply to the Brother and Star too. Olivetti gives an MTBF of 10,000 pages. By comparison, a laser printer at five times the price is designed to cope with 16,000 pages a month!

All three Canon-type machines are very compact and portable, cheap and good value for money. The differences between the Canon and Brother are very minor: the former looks more handsome, the latter has a better Roman font. The Star is disappointing, slower and not-so-good at graphics printing; even having a manual that I could understand doesn't make up for those deficiencies.

The Olivetti shoebox is small enough to be moved around easily but isn't a truly portable printer. Single sheet feeding isn't as easy as with the others. It has the best internal typefaces, a landscape printing option, and lets you expand its internal memory and add more fonts. Although graphics printing is at 300, rather than 360, dpi the quality is as good as from the others, although output is slower.

#### MID-RANGE MODELS – £400-£500

For this sort of money you'll get a bubblejet that's suitable for small office work. Unsurprisingly, all of these printers, bar the Canon, are based around the Deskjet. . .



# ESSENTIAL BUY

#### **HP DESKJET 500**

Hewlett-Packard's mid-priced bubblejet offers excellent value-for-money. . .

first bought a DeskJet in 1989.
Along with the Canon BJ10, it has been responsible for popularising bubblejet printers. The 500 model is faster than its predecessors, has better fonts and improved graphics printing.

The DeskJet is inexpensive for what it offers, and the price has fallen to half what it was when I bought one. Another good thing about it is that you can use all the major programs on the ST with it. In fact, if you can't find a DeskJet

printer driver, you can use one for the LaserJet (a very different machine, but it understands the same commands).

'Architectural' is the word that springs to mind with this printer. The bottom storey is the cut-sheet feeder, the first floor is the tray for collecting paper, and the attic houses the print mechanism. Power and printer cables plug in underneath – awkward to do, but nothing sticks out at the back. Conveniently placed on the front

are the on/off and DIP switches. The control panel has eight buttons and lights to show you what is happening.

The print quality is superb, both from the internal fonts (Courier, Letter Gothic, Times) and when printing in graphics mode. Rasters (areas of even tone) often turn out stripey on inkjets and dot matrix printers: the DeskJet was the best in this respect, although Marian came out better on the Fujitsu and Citizen.

PRICE (RRP ex VAT) : £449.00

INK CARTRIDGE (500,000

CHARS): £13.00

INK CARTRIDGE (1,000,000

CHARS): £21.00

**EPSON/IBM EMULATION CAR-**

TRIDGE : £60.00

FONT CARTRIDGES: £60-

£106.00

128K RAM CARD: £134.00

"Fast, good value printer with excellent results"

NAME: HP DESKJET 500 COMPANY: HEWLETT-

PACKARD CONTACT: 0344 360000

DESIGN
CONSTRUCTION
EASE OF US
PRINT QUALITY
SPEED
FLEXIBILITY
INSTRUCTIONS

OVERALL

**VALUE FOR MONEY** 

90%

Hewlett-Pac Courier Times Roman Letter Gothic Draft mode Italic, bol

The Deskjet 500's Courier, Times and Letter Gothic are the same as with the other four Deskjet-based machines. The DJ500's Times looks better than the others, but there's very little in it. The print is fast enough for most work, and it has a superb range of font cartridges.



The Deskjet 500's graphics printing is excellent overall, although it is slightly more striped than the Projet and B200. If you need better quality than this, you have to pay three times as much and get a laser printer.

itizen has a good reputation for its cheap but excellent dot matrix printers and so it's clear that the company can't go far wrong by choosing to model their first bubblejet on the DeskJet.

The sharp lines of the DeskJet have been rounded and squashed to give a less angular appearance. Its clean look is broken up by a paper-loading cassette sticking out of the roof. This is ungainly but practical: the paper exits into a tray at the front (as with the DeskJet).

As optional extras you can fit a tractor feed mechanism or a second, cut-sheet bin underneath the printer – neither were available for testing on this or the Fujitsu which has the same arrangement. There are two slots for plug-in memory, emulation or font cards.

The control panel has four buttons and a four-position selector switch, giving four sets of functions to each button - not a DIP switch in sight.

When you move the selector, the labels against the buttons are changed so that their new functions are obvious. I like this simple way of doing things.

Simplicity even permeates the three printing qualities and speeds: letter quality, draft and high-speed draft.

All of these are fastest when used with the Projet's internal typefaces – Courier, Times Nordic, Letter Gothic, and a special font for the high-speed draft mode – these are all clean and good-looking.

Font selection is from software or from the control panel, and you should have no difficulties with software incompatibility.

The Citizen gives good quality print and is adequately fast. In addition, the sensible and versatile paper feed arrangements and a well thought-out control panel make this an easy and enjoyable mid-priced printer to use.

In appearances the Citizen Projet is a rounded version of the Hewlett Packard DeskJet 500. Its simplicity makes it a treat to use.

PRICE (RRP ex VAT): £446.00

**INK CARTRIDGE (500,000** 

CHARS) : £14.50

SECOND SHEET FEEDER:

£125.00

TRACTOR FEED: £80.00

**EPSON/IBM EMULATION CARDS:** 

**STRA** 

FONT CARDS : £60-£106.00

128/256K RAM CARD:

£134.00

Citizen Pro Courier Times Roman Letter Gothic Draft mode Italic, bol

The Citizen Projet has very good internal fonts and a useful high-speed draft mode. Its host of extra font cards makes it an incredibly flexible tool, suitable for most types of work that you'd expect a printer of this price to do.



Graphics printing on the Projet is significantly slower than on the DeskJet, making it reasonable for everyday use, but areas of even tone are less stripy. Nevertheless, the overall quality of output from this machine is superb, making it one of the best buys of all in this month's consumer tests. . .

"Fast, good value printer with excellent results"

NAME: CITIZEN PROJET
COMPANY: CITIZEN EUROPE
LTD

CONTACT: 0895 272621

DESIGN
CONSTRUCTION
EASE OF US
PRINT QUALITY
SPEED
FLEXIBILITY
INSTRUCTIONS
VALUE FOR MONEY

OVERALL

86%

#### **CITIZEN PROJET**

This Citizen printer aims to be versatile...



#### **FUJITSU B200**

#### Fujitsu has produced a Projet clone. . .



B 200 - could that stand for Bubblejet 200 perhaps? No. 'B' here stands for 'Breeze' and whilst it may be poetic in Japanese, in English it sounds more like a cleaning spray than an excellent printer.

This machine is very similar to the Citizen – essentially looking like a DeskJet with its corners rounded off.

The paper feed arrangements are the same, in fact all the optional extras seem identical. The only significant difference is in the design of the control panel: the B200 uses a layout like the DeskJet's but with odd little rubber pimples for switches. The B200 boasts four slots, two of which are obviously for font cards, but the other two of which remain a mystery. The Fujitsu and Citizen are identical in fonts, per-

Fujitsu B200 Courier Times Roman Letter Gothic Draft mode Italic, bold

The Fujitsu B200 produces the same fonts as the Projet and the Olivetti JP150.



The B200's graphics are of exactly the same quality as the Projet.

formance and print quality.

This is an excellent machine, with good-quality output and reasonably priced accessories, but there's little more to say – I've said it all before when describing the DeskJet and Citizen! ■

PRICE (RRP ex VAT): £499.00
INK CARTRIDGE (500,000
CHARS): £13.00
SECOND SHEET FEEDER:
£115.00
TRACTOR FEED: £70.00
SERIAL INTERFACE: £70.00
EPSON/IBM EMULATION CARDS:
£90
FONT CARDS: £61.00
128/256K RAM CARD: £180-

"Near-identical to the Projet — look at them both"

£125.00

NAME: FUJITSU B200 COMPANY: FUJITSU EUROPE LTD


CONTACT: 081 759 0005

DESIGN	00000
CONSTRUCTION	00000
EASE OF USE	00000
PRINT QUALITY	00000
SPEED	00000
FLEXIBILITY	00000
INSTRUCTIONS	00000
VALUE FOR MONEY	00000

85%

#### **CANON BJ300**

#### A very happy mix of speed and quality. . .



fter the DeskJet this machine looks distinctly conventional, but it is nicely styled and well-made, featuring emulation modes for the IBM Proprinter and Epson LQ series.

The control panel sits along the front; below it is a slot for loading single sheets, and you also get a tractor feed device for continuous stationery.

A cut sheet feeder (which we haven't tested) is an optional extra: it sits on top of the machine and you can add a second bin so that you can swap between different types of paper at the press of a button.

The ink reservoir is not part of the print head as you would usually expect, but instead it fits in a chamber in the body of the printer. This allows a larger ink volume and cheaper cartridges, which should in theory make printing costs cheaper than on the HP-type machines.

Paper position, typeface and size can all be adjusted with the control buttons, whilst an extra button (which is only effective in Proprinter mode), entitled "Lock out" locks any font or size settings that you make on the panel. This prevents your word processor from over-riding them – a particularly useful feature.

This printer has three built-in typefaces (Courier, Prestige and Gothic) which can be printed in a variety of styles, including outlined and shadowed, reversed and shaded - all these extra styles are very useful, but you need to make sure that your word processor will let you use them.

Normal text printing is fast and there is a high-speed mode which gives excellent quality at the rate of three pages a minute.

Graphics printing and output from *Calamus* are disappointing, though - the results don't match the standards of the baby Canon, and it has the added disadvantage of taking longer to print. I discussed this at length with Canon who blamed the printer drivers

that I was using. They were probably right.

The BJ300 is an excellent, wellmade machine which prints text fast and well, but I was disappointed that I couldn't get better DTP and graphics performance.

Nevertheless, it's useful for both home and office work, and if the delays we encountered were caused by the printer drivers, performance would be improved.

PRICE (RRP ex VAT): £499.00
INK CARTRIDGE (1,000,000

CHARS) : £13.00

SHEET FEEDER: £135.00 SERIAL PORT: £100.00

FONT CARDS: £95.00

128K RAM CARD: £170

"Fastest text printing at its price but with questionable graphics printing"

NAME: CANON BJ300 COMPANY: CANON (UK) LTD CONTACT: 081 773 3173

DESIGN	00000
CONSTRUCTION	00000
EASE OF USE	00000
PRINT QUALITY	00000
SPEED	00000
<b>FLEXIBILITY</b>	00000
INSTRUCTIONS	00000
<b>VALUE FOR MONEY</b>	00000

88<sup>%</sup>



Canon BJ300
Courier
Prestige
Gothic (sand Draft mode Italic, bold Outlined

The Canon BJ300 produces high-quality fonts which print with satisfying speed. It's good for both home and office use, with many styles to choose from.



Canon suggests that the disappointing quality and speed on the BJ300 are due to incorrect printer drivers: the jury is out on this, what do you think?

#### **GROUP SUMMARY**

The BJ300 is the fastest of the group when it's just a question of churning out text, but it's let down as a general-purpose machine by its poor graphics printing.

Hewlett-Packard really makes life difficult for its competitors. The DeskJet is the fastest machine for complex DTP output, second fastest in the group for text. Moreover, although our prices don't show this, you'll probably find that it's the cheapest to buy in the shops as good discounts are to be had. HP's ink is cheaper too, but you can fit the HP cartridges to the other machines.

Choosing between the Citizen and Fujitsu is largely a matter of visual taste. I liked the look of the Fujitsu better, but preferred the Citizen's control panel arrangements. Their only advantage over the DeskJet is that you can fit a second cut sheet feeder or tractor feed, a vital feature if you're planning to use it for really long printing jobs.

## HIGH END PRINTERS -£600 AND OVER

When the going gets tough, you need to spend more money on a more robust printer. . .

# Constitution of the Property o

#### **BROTHER HJ770**

The only large printer on test



esting this machine was not a pleasure. It took an hour of staring at the manual before I could understand how to change the DIP switch configurations and the innumerable settings that can be made from the control panel. A poorly written manual did not help: in fact I was surprised to help: in fact I was surprised to find that the machine is quite straightforward to use once everything is set up.

This printer has a whole host of options: four different emulations (HP DeskJet, Brother, Epson LQ and IBM), six internal typefaces (Roman 1 & 2, sanserif 1 & 2, Brougham, Letter Gothic) and numerous print enhancements (shadowed, reversed, outlined, shaded). Unfortunately, you're unlikely to find printer drivers that can really make the most of these fonts.

The HJ770 is a wide carriage (A3) printer, the only one tested – this explains its high price. It comes with tractor feed and single sheet arrangements, and there is a cut sheet feeder available. There are two slots for memory or font cards.

360 into 300 doesn't go – at least that is my conclusion after using this machine in its DeskJet mode. The HJ770 is a 360dpi printer, while the DeskJet produces 300dpi: for the one to emulate the other takes some mathematical jiggery-pokery in dot positioning which doesn't really seem to work.

All my DeskJet mode graphics printouts had what looked like tartan patterns on what should have been even areas of tone. The Epson mode graphics were better, and the text was fine.

#### Top Ten Bubblejet Printers Tested

Brother HJ7 Courier Letter Gothic Brougham Draft mode Italic, bold,

The Brother HJ770's text printing is very high quality and fast. It has nice internal fonts, but you won't find the printer drivers to use many of them.



Graphics printing on the HJ770 is fast, but even experimenting with the various emulation modes didn't produce the expected good results. This actually highlights a problem with STs. When buying a printer you must make sure that the software that you will be running has printer drivers that are compatible with either your printer of the various emulation modes available.

PRICE (RRP ex VAT): £749.00 INK CARTRIDGE (1,000,000 CHARS): £13.00 SHEET FEEDER: £145.00 SERIAL PORT: £100.00 1MEMORY CARD: £170 FONT CARDS: £95.00

"Fast and good value, but not a pleasure to use"

NAME: BROTHER HJ770 **COMPANY: BROTHER (UK)** LTD

CONTACT: 071 387 5060

DESIGN	00000
CONSTRUCTION	00000
EASE OF USE	00000
PRINT QUALITY	00000
SPEED	00000
FLEXIBILITY	00000
INSTRUCTIONS	00000
VALUE FOR MONEY	00000

70%

enjoy groping round the back of their machines to get at the main switch?

The control panel is clearly laid out with ample indicator lamps to show what is happening: typefaces and print pitch can be selected from here.

manufacturers think that we

The printer has an impressive range of internal typefaces -Courier, Prestige, Orator, Roman, sanserif, and two scripts (italic fonts). Most of these are only available in one size, but the Roman and sanserif can be used at any size between eight and 32 points.

Scalable fonts have been available for laser printers for some time, but not, until now, for inkjets. The printer fonts on the other machines are in one or two fixed sizes only; a scalable font should print perfectly at any size within the specified range.

What this means is that the

Epson SQ870 Roman Sans serif Courier Prestige Script URATOR

The Epson SQ870 produces a superb range of internal fonts, including two scalable faces. It's very fast, but at present it's inadequately supported by printer drivers.



The SQ870's graphics printing is quick, but not of the highest calibre.

Epson SQ870 provides a very flexible and versatile system. There is only one real drawback, at least as far as ST owners are concerned, and that is that there is no word processor at present which can access the SQ's scalable fonts - the printer drivers are not

This printer is fast, both for text and in graphics mode. Its large print buffer also means that when printing text the computer is free sooner than any of the other machines. This is an important consideration, particuarly in an office where there may be other people queuing to use it.

Although the text quality is very good, the graphics output doesn't really measure up. As it stands at present you can't realise anything like the full potential of this printer with an ST, which is a shame.

PRICE (RRP ex VAT): £659.00 INK CARTRIDGE (: £29.00 SHEET FEEDER: £189.00 SERIAL INTERFACE: £36.00

"Fast, simple-touse, very well engineered, and with excellent fonts"

NAME: EPSON SQ870 COMPANY: EPSON (UK) LTD CONTACT: 0442 61144

DESIGN	00000
CONSTRUCTION	00000
EASE OF USE	00000
PRINT QUALITY	00000
SPEED	00000
FLEXIBILITY	00000
INSTRUCTIONS	00000
<b>VALUE FOR MONEY</b>	00000

#### **EPSON SQ870**

This one comes with scalable fonts and is simple to use



his is a monumental beast: big, heavy and impressive and is certainly the noisiest machine tested. It is plainly designed as an all-purpose office machine, with tractor and single sheet feed, optional second tractor and cut sheet feeder.

I had no problems in setting up and using it: the small collection of DIP switches is conveniently placed on the front, as is the on/off switch - by the way, why do so many computer and printer

#### **GROUP SUMMARY**

Impressively fast and full of functions, these machines are designed for the office. Although the Brother performs well and is cheap for what it offers, the SQ870 is better designed and much easier to use. It is also relatively more expensive - the wide carriage version of the Epson (the SQ2250) costs nearly £200 more than the Brother. (The cheapest wide carriage bubblejet is the Canon BJ330 - a stretched

Consider one of them if you need to produce page after page of invoices with little fuss. If you want to do DTP work, a laser printer won't cost much more and will achieve better results.

#### BUYERS GUIDE

At the end of t Printer	he day how do the ter Canon BJ10ex			Olivery ID4E0	UD D 1-7 - 1 500
Size in cm)	5000 CONTRACTOR	Brother HJ100i	Star SJ48	Olivetti JP150	HP DeskJet 500
(h,w,d)	4.75, 31, 21.6	4.75, 31, 21.6	4.75, 31, 21.6	11.5, 34.2, 14.7	20.2, 44, 37.7
Weight (kg)	1.8	1.8	1.8	2.9	6.5
Resolution	360dpi	360dpi	360dpi	300dpi	300dpi
Memory	37K	37K	37K	8K	16K
Emulation 1	EP, I, C	EP, I, C	EP, I	HP, EPX*, I*	HP, EPX*, I*
Typefaces	4	4	4	3	To 23 in real of expense set
Paper feed <sup>2</sup>	SS, SF*	SS, SF*	SS, SF*	SS, SF*	SF
Interface <sup>3</sup>	P	P	P	P	P, S
Memory cards	north-error part -	o real of the		128/256K	128/256K
Font cards	the Resident the sale	and the last of th	• 0002 1KE 1	15	13
Speed (cps) <sup>4</sup>	83	83	83	80/160	120/240
A4 text page	1'23"	1'21"	1'22"	1'06" /44"	49"/34"
DTP page	3'35"	3'15"	7'47"	4'09"	1'40"
Graphic	1'04"	1'05"	1'14"	1'03"	58"
Printer	Citizen Projet	Fujitsu B200	Canon BJ300	Epson SQ870	Brother HJ770
Size in cm (h,w,d)	14.7, 42.5, 45	14.7, 42.5, 45	13.7, 45.8, 34.7	20.5, 49.2, 32.5	13.7, 59.2, 34.7
Weight (kg)	9	9	6.9	9.5	9
Resolution	300dpi	300dpi	360dpi	360dpi	360dpi
Memory	8K	8K	30K	128K	64K
Emulation 1	HP, EPX*, I*	HP, EPX*, I*	EP, I	EP	EP, HP, I
Typefaces	4	4	3	9	6
Paper feed <sup>2</sup>	SF, TR*	SF, TR*	SS, TR, SF*	SS, TR, SF*	SS, TR, SF*
Interface <sup>3</sup>	P, S*	P, S*	P, S*	P, S*, L*	P, S*
Memory cards	128/256K	128/256K	128K	ajgejoba gijla.	128K
Font cards	14	15	4		simple to pur
Speed (cps)4	120/240/360	120/240/360	150/300	200/550	150/300
A4 text page	1'01/44"/36"	55"/43"/35"	31"/18"	34"/18"	46"/36"
OTP page	2'40"	2'32"	5'8"	1'43"	1'20"
Graphic  * optional e	1'15" extra	1'04"	1'01"	56"	58"
1 HP=Hewl 2 SS=single 3 P(arallel)	lett-Packard DeskJet/LaserJet, e sheets, SF=sheet feeder, TR , S(erial), L(ocaltalk) urers' rating		X, I=IBM Proprinter, C=C	anon Bubblejet	

#### WHICH ONE IS THE ESSENTIAL BUY?

There are no duds here, and the quality of printed text is very good across all of them

- · Cheapest baby Canon/Brother/Star. (The Olivetti has the lowest RRP but isn't discounted quite as much.)
- Best budget printer baby Canon/Brother, Olivetti JP150
- Fastest Epson SQ870
- Best built Epson SQ870
- Most portable baby Canon/Brother/Star
- · Most convenient (without buying optional extras) HP DeskJet 500/Citizen Projet/Fujitsu B200
- Best for word processing HP DeskJet 500/Canon BJ300
- · Best for DTP HP DeskJet 500
- · Best all round HP DeskJet 500

#### **SOFTWARE**

The software mentioned in this article is available as follows. .

First Word Plus from GST on 0480 496666 Protext from Arnor on 0733 68909

Calamus from Halco on 0734 441525

ReproStudio from System Solutions on 0753 832212

Fontswitch from the ST Club on 0602

410241

Bubblejet and dot matrix printers (DMPs) both produce copy as a series of very small dots on the page. A DMP does this by firing needles from the printer head at the paper through a ribbon, the bubblejet by spitting out minute ink droplets. . .

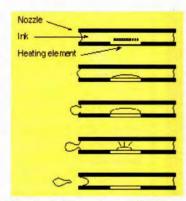
The story goes that a scientist in Canon's labs in the early '70s touched a hypodermic needle with a soldering iron and noticed that ink splattered out of the needle. 15 years later, this led to the first thermal bubblejet printers.

The print head has a vertical row of up to 64 nozzles, each finer than a human hair, fed from an ink reservoir. In the wall of each nozzle is a resistor which heats up to 300-400°C when a pulse of electricity is sent to it. The ink vaporises (1) to form small bubbles, which merge into a larger one (2, 3), and set up a pressure wave that forces a blob

of ink out of the end of the nozzle (3, 4, 5). The vapour bubble contracts as it cools and more ink is sucked from the reservoir into the nozzle. This cycle can repeat itself about 4,000 times a second with no moving parts to slow things up. Compared to older bubblejet printers, this 'thermal bubblejet' technique (called 'Bubblejet' by Canon) is faster and much more precise. Most machines have a single unit which contains both the ink reservoir and print head, so both get replaced at the same time.

Bubblejet manufacturers used to make claims such as "Laser printer quality at dot matrix price". I haven't seen that written for a while, which is probably because it's not true. The print quality of these machines is very good indeed, but not as fine or sharp as on a decent laser. The print resolution (number of dots per inch) may be the same or higher than on most laser printers, but the dot size is larger and the edges of characters or lines are slightly rougher.

Inkjets used to need special paper. They don't these days, although it's still worth experimenting with different weights and surfaces.



Blowing bubbles. . . how a bubblejet works. . .

# ARE BUBBLEJET PRINTERS BETTER – OR JUST DIFFERENT?

Compared to the older and more widely used dot matrix printers there are advantages and disadvantages with bubblejets. . .

- Because it is firing pins at the paper the DMP is noisy. Bubblejets are 'non-impact printers' and much quieter, although they're not silent, as some ads would have you believe.
- The dots produced by an bubblejet are smaller than those of a DMP so that, on the whole, they produce finer print.
- Several bubblejets have a built-in cut sheet paper feeder, which is very convenient.
- Bubblejets have fewer moving parts so may be more reliable.
- Bubblejets cost more to run (typically about 3p per page), as

their ink cartridges are more expensive than a DMP's ribbon.

- DMPs can be used with multi-part stationery, or to make carbon copies - bubblejets can't.
- Most inkjets use water-soluble ink which may smear if it gets wet. (Hewlett-Packard produces a waterproof ink).
- There are many different arguments both for and against bubblejets – they have a mixed use. Yet manufacturers see bubblejet sales increasing at the rate of half a million machines a year in Europe, and this will be largely at the expense of dot matrix printers.

#### **PLUG IN AND GO**

We all want a printer that we can bring home from the shop, take out of its box, and connect to the ST with the minimum of fuss. There are a couple of considerations...

#### WIRING IT UP

You can make the actual computer-to-printer connection in two ways. On the back of your ST are two sockets marked 'Printer' and 'Modem'. These are also known as the parallel (or Centronics) and serial ports; either can be used to hook up a printer, although many

printers these days only have a parallel socket. The internal connections of these ports are different, they work in different fashions, and they need different cables.

In a parallel cable there are eight wires for transferring data -. eight 'bits' of data can be sent to


the printer at the same time (in parallel). Only one wire is used for data in the serial connection, so the transfer is limited to one bit at a time and is correspondingly slower. This difference is especially significant where large amounts of information have to be sent – for example when printing graphics.

The disadvantage of parallel connections is that if the cable is longer than one and a half to two metres the signals may become weak or corrupted. Serial cables can be much longer (up to 30-40 metres), and they're a little cheaper.

Apart from slower data flow, the problem that people have with serial connections is in trying to

get the computer and printer to talk to each other properly. You have to make a variety of settings with your ST's Control Panel accessory and the printer's DIP switches to adjust the rate of data transfer and how it is controlled ('handshaking') - they can be troublesome to get right.

It's best to avoid serial printer links. The parallel route is much simpler to use, and cables don't need to be specially made up for the ST.



The parallel (or Centronics) port: 25 pins for sending and controlling the flow of data, although many are not needed.



Visit our Showrooms. See before you buy.

# High quality products. Full technical support. See before you buy.

#### 252102 of Hampshire Established 7 years

#### New 24pin Colour\* Citizen 224

Enhanced 24pin printer, \*optional colour with easy to use control panel 2 year warranty. Price with cable & paper

Optional Colour kit £26.00 with printer ST printer driver £5.00

f225

#### NEW

#### Atari Workstation /Expansion System

Monitor stand with shelf for drives etc. Strong metal construction made from 14SWG steel epoxy coated ST colour.

Special price £27.50

All Citizen printers have 2 year warranty

#### Swift 24E

Enhanced 24pin. Colour printer with cable & paper

Citizen Swift 9

with cable & paper

£175

Citizen 120D +

with cable & paper

**Panasonic** 

KXP1123

printer available. With cable & paper

£179

Probably the best 24pin mono

£119

£275

#### New HP

#### Deskjet Colour

300dpi colour inkiet printer. Colour laser quality at 1/10 of the cost.

year warranty. Price with cable & paper

£579

#### **Printer Drivers**

Citizen Swift Colour ..... 5.00 Various others available please phone for details

**Printer Dust Covers** most types in stock

from £4.70 inc VAT

### Deskjet 500

HP 300dpi Inkjet printer. Laser quality at dot matrix price. 3 year warranty. With cable & paper

£359

#### Canon BJ-10ex

360dpi Inkjet printer with cable & paper £235

#### Star SJ-48

360dpi Inkjet printer with cable & paper

£229

LC10 Mono 9pin ...... 135 LC200 Colour 9pin ...... 189 LC2410 Mono 24pin ..... 182 LC24200 Mono 24pin .... 219 LC24200 Colour 24pin .. 275

#### Panasonic/Epson

KXP1170 9pin	134
KXP1124i 24pin	227
KXP4420 Laser	728
Epson LX400 9pin	135
Epson LQ450 24pin	239
Epson LQ570 24pin	281
Epson 4100 Laser	839
Prices include VAT cable & p	aper

#### Naksha Mouse

for Atari ST & Amiga with house & mat

£21.50

#### Squik Mouse

for Atari ST & Amiga £13.90

#### Prices include VAT cable & paper Naksha Scanner

200 to 400dpi. 105mm width with express-IT software

£109

#### True Mouse

for Atari ST & Amiga £15.90

#### 1/2M Simm £18.00

0.5M Simm ram upgrade	18.00
2M Simm ram upgrade	65.00
4M Simm ram upgrade	125.00
0.5M Xtra ram Deluxe	
2M Xtra ram Deluxe	104.00
4M Xtra ram Deluxe	

VIDI-ST Real time mono frame grabber VIDICHROME-ST Colour Software & filters G-BASE 16 Colour image database SPECTRUN 512 Art and design package

£109

#### MegaFile 30

Atari Corp. 30Mb Hard Disk fully compatible with all ST's

£319

#### **Protar Progate 50DC**

50M Hard Disk 1yr. exchange £409

#### Protar Visto 14CM

14" Colour Monitor with cable £209

#### **Philips** CM8833 MK1

Refurbished Colour Monitor 1 full years warranty with cable

£169

#### Philips CM8833 MK2

Colour monitor with cable £219

> Cumana CSA354 External 1M Drive £69.90

Internal 1M Drive £49.00

#### Special Offers

TimeWorks Pub. 2	£73.95
NeoDesk 3	£28.70
Protext V4.3	£49.00
Turbo pack Software.	£9.95

#### Accessories

Joystick/Mouse twin extension	4.70
4 Player adaptor lead	
Atari ST Printer cable	
Atari ST to ST serial lead	10.95
Atari ST Dust Cover	4.70
Mouse Mat (thick soft type)	4.95
Mouse House	2.9

#### The Complete

Colour Solution As Vidi-ST but includes ... VIDI-RGB Electronic colour splitter

£159

#### Atari STE's

with discovery xtra software

520STE 512k ram £269
520STE 1M ram £289
520STE 2M ram£339
520STE 4M ram£399

#### Atari SC1435

14" Colour Monitor with cable

£219

#### Atari SM124

Hi Res. 12" Mono monitor & cable

£129

#### Atari SM144

Hi Res. 14" Mono monitor & cable

£139

DISKETTES SONY branded

(lifetime warranty) (100% certified error free)

10x	3.5"	DS/DE	135tp	i	7.50
50x	3.5"	DS/DE	135tp	i	32.30
100×	3.5"	DS/DD	135tpi		59.93
250x	3.5"	DS/DD	135tpi		141.00
1kx	3.5	DS/DD	135tp	i	540.50
100000					

#### DISKETTES SONY bulk (lifetime warranty)

(100% certified error free)

10x 3.5" DS/DD 135tpi 5.95
50x 3.5" DS/DD 135tpi 21.86
100x3.5" DS/DD 135tpi 39.60
250x3.5" DS/DD 135tpi 94.88
1kx 3.5" DS/DD 135tpi 353.68
40 x 3.5" Disk box with lock 5.49
100 x 3.5" Disk box with lock 7.50
Carriage on 50+ disks £3.53
The state of the s

Phone for our 60 page catalogue
EDUCATIONAL AND GOVERNMENT ORDERS WELCOME
All products have a 30 day money back & 12 month warranty.
Prices are subject to variation without prior notification.
Established 7 years. 3 minutes from M27 Junction 11.
Free parking. Open 9 to 5.30 Monday to Friday & 9 to 5 Saturda Postage 94p or £3.53 Securicor £6.46 (£5.50 +VAT)



by Securico



ST/Review Dept. 40-42 West Street **Portchester Hants** PO16 9UW Tel: 0705 325354

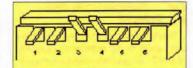
#### Top Ten Bubblejet Printers Tested

#### **DIPPING YOUR TOE IN**

I've always harboured a deep hatred for DIP switches. They are the little switches that are sent from hell to ruin your day. They're invariably hidden in the most inaccessible part of your printer which is devilishly annoying as they are used to set up your printer's operations. They are more properly known as 'dual in-line package switch assemblies', hence DIP. If you ever have to spend half a day trying to find

them you may have your own little 'pet' word for them.

Usually there is a bank of about a dozen, sometimes more and this is what they look like in their earthly guise.



A set of DIP switches, known optimistically as a bank.

Printer manuals are generally very bad at explaining in clear English what they do. Typical gobbledygook is: 'DIP switch 1 has eight data switches and eight bits are assigned to these switches (bit 1 through bit 8)'. This is a serious problem: your printer may have lots of clever functions that you can never discover because you simply can't understand the manual.

Typically, DIP switches control the printer emulation, use of the

parallel or serial port, character set, paper length, sheet feeder on/off, the codes sent to signal the end of a line of text, and more. My advice is 'don't fiddle'. Try out the printer and, if it doesn't do what you think it should, then refer to the manual (or your dealer, or the printer manufacturer's help line) to fathom out the necessary changes. Several of the printers reviewed here have done away with DIP switches – I regard that as a great step forward.

### EMULATION IS THE SINCEREST FORM OF FLATTERY

#### Your printer can transform itself into another make. . .

The major printer manufacturers (Canon, HP, IBM, Epson) have set standards that others follow. If you read that a printer has 'Epson emulation' it doesn't mean that its physical design is based on an Epson model; it is able to receive and understand the language that is sent to an Epson printer.

When a word processor is sending a file to your printer it has to send not only the characters of the text, but also other special sequences of characters which tell the printer how it

should be printed. By sending these sequences you can switch bold or italics on and off or change to a different type size . You sometimes see these codes referred to as 'Escape' codes - 'Escape' being one special character which often comes first to tell the printer that what follows is a command rather than something to be printed.

It would be too simple if there were one standard set of codes. An Epson printer (or one that uses Epson emulation) will use different codes from an HP print-

er to do the same thing .For example: to change letters to italics, the Epson control code is Esc 4, while the HP control code is Esc ( s 1 S.

Fortunately, not every manufacturer has invented its own code system: most use or modify standards set by the big four. But it can still be difficult to match your software to your printer.

Your word processor, graphics or DTP program will come with a selection of printer drivers. The driver is an additional piece of software that translates what the program wants the printer to do into codes that it can act on. Word processor printer drivers are usually text files which you can modify yourself; the necessary codes will be found in the reference or programming section of the printer manual.

#### **EXPANDING YOUR PRINTER**

#### Here's how to get into some really advanced printing

All of these printers, as the various tables show, have a variety of optional extras – a sheet feeder being one of the most useful of these. I certainly prefer a sheet feeder, and if you're using the printer for business then it is an absolute must.

There are several things you can do if you don't like the internal fonts on your printer, or want a special typeface. The simplest, but not the cheapest, option is to buy a plug-in font card or cartridge. Most cards have several additional typefaces which you can use either by changing settings on the printer or by sending commands from your word processor. The two problems here are that your word processor may cancel font changes you make on the printer's control panel, and it may not have the special printer drivers to let you change fonts from within the program. Make sure that you will be able to use them fully before buying what could be a fairly expensive white elephant.

A cheaper way is to 'download'

fonts to your printer. Fontswitch is the best known program for doing this on the ST. The additional fonts are stored on disk and the program lets you send one from there to be stored in the printer's memory and used instead of the usual printer font. The advantage of this system is that Fontswitch is an inexpensive utility and the range of public domain fonts that you can use is large, cheap and constantly growing.

You'll have noticed that many printers have optional memory expansion cards. There are two reasons why you might want to get one: to increase the available room for downloading fonts and to enlarge the print buffer size. When data is sent to the printer it fills up the printer's memory area (known as the buffer); as printing proceeds the memory gradually clears, leaving room for more data to come from the computer. With a large memory buffer in your printer, your computer will be able to finish sending the data long before the printer has had

time to print it. You will be able to get on with something else and the printer will go on happily churning out the contents of the buffer till the job is done.

Although a big buffer will free up your computer more quickly when printing text, it will have no effect when printing graphics or DTP work because the volume of data to be sent is so enormous. You would need a buffer of several megabytes to make a difference here.

Don't rush to buy more printer memory just because it's there. Many word processors are able to use an area of the computer's memory as a buffer, and there are accessories which will let you do this if your WP doesn't.



## CHECK

#### SEVEN POINTS TO GET YOU GOING

- Read the 'Getting Started' section of the printer manual.
- Unpack the machine, carefully removing all the sticky tape and polystyrene bits.
- ☐ Fit the ink cartridge.☐ Release the print head (if it has a lock).
- Plug into the mains; hook up to your ST, preferably using the parallel connection.
- ☐ Turn on the printer, then turn on your computer. The DeskJet and Canon BJ300 need to be switched on before the ST: if not the computer may not recognise them.
- ☐ Take a test drive. You could print a text file by double-clicking it on the Desktop, or load your word processor, select the correct printer driver and print out a file.

All's well? Good. If not, I'm afraid you'll have to read the manual. The most common problems are with incorrect DIP switch settings or with printer drivers.

If you keep having difficulties, get advice from the shop where you bought your printer—one reason for buying from a dealer who knows the ST and the printer, rather than a box-shifting mail-order outfit.

It's all very well
having the power of
the ST at your fingertips but with
increasingly
sophisticated programs utilising
more and more
memory, isn't it
about time that you
finally took the
plunge and brought
yourself up to the
magic Megabyte
minimum?

o you've always meant to upgrade your machine, haven't you? But you've never got round to flexing your ST's muscles because you've never felt the inclination to wing your way around the motherboard with a red-hot soldering iron, i case something goes horribly

Well, the good new is that these days it's much easier to upgrade your ST, without having to worry about ruining your whole computer.

The latest memory upgrades are just about the cheapest they've ever been. While 520STFM half megabyte upgrade kits still cost around £60 – because they have to include pieces that enable them to be fitted to a range of models – the news for STE owners is much better.

Thanks to a general fall in the price of RAM chips, plug-in

upgrades for the STE are much cheaper than for the STFM and start at around £20 for the first 520K upgrade supplied on two 256K boards.

#### TURNING ON THE POWER

There was a time when there was little or no reason to upgrade the ST; all games were written in 520K and word processors all ran comfortably within that space, with some room to spare for even the biggest of dictionaries.

Times have changed though, and with the speed, sophistication and power of contemporary software, most programs are now asking for one megabyte of memory - the best games now seem to demand more memory, and all reasonable DTP programs either run only on 1024s or have a reduced amount of font sizes and/or facilities in order to run on 512s.

#### THE MEMORY MAN

There are many manufacturers of memory boards, so prices can vary enormously across a range of sizes and specifications. If anyone tells you that all memory upgrades are the same, don't take their word for it.

Some boards may be cheaper than others, but if you're fitting the extra memory yourself, you will need to be sure that there will be useful technical back-up and no-nonsense money-back guarantees.

In our short-term project, we've used a Frontier Xtra-RAM board, which is one of the best boards available for the ST, and more importantly one of the easiest to fit with all the necessary bits and pieces supplied along with technical back-up.

So if you're really serious about using your machine to its full capacity, follow our simple step-by-step guide and upgrade now!


# BOOST YOUR PERFORMANCE


#### **CHECK**

#### LIST

Before you start opening up your machine, here's a list of things that'll make your job just a little easier. . . .

- a crosshead screwdriver we used one that holds the screws to the head; useful when putting screws back into awkward places. A magnetic one would be okay too but be careful not to touch any chips with it. . .
- a pair of fine-nosed pliers
- some wire cutters or strong scissors
- a container to keep removed screws in
- a well-lit, flat surface to work
  on
- a little bravery. It's really not that hard a job to do – a bit of confidence and good instructions are all you need






To start with, just turn over your ST. On the back of the machine are 10 screws, three of which are larger than the rest in the top left-hand corner of our photograph. Remove the seven smaller screws and then carefully turn the computer over again. You should be able to remove the lid now by lifting up the left-hand side and then carefully wiggling it over the disk drive button. Make sure that there's no disk in the drive when you do this as the button sticks out further, making removal more tricky. Lifting the lid away from the base leaves the keyboard loose on top of the metal casing.

Remove the keyboard by carefully unplugging the connecting lead. When you remove the connecter, hold it by the plastic base and pull evenly - don't twist. Next, remove the small metal panel to the left of the disk drive, to uncover the power lead and ribbon connector. Carefully turn the computer over and remove the last three screws - they're the biggest ones and hold the floppy drive. Support the disk drive from the other side and turn the computer over again. Unless you have a single-sided drive, it should be a simple case of removing the small power clip and ribbon cable from the end. You can now remove the disk drive

#### **Upgrading Memory**




The Motherboard. This is basically the whole of the Printed Circuit Board board (PCB) into which all of the various chips plug in. As all the circuits are surface mounted, scratching the board with a screwdriver is always a bit of a no-no.

And here are the guts of an STFM 520. You can see the memory chips in the top-left of the board in two banks of eight. The space to the right would be filled too on a 1040.

The interesting place for us, though, is the bright, shiny box with UR5 written on it. This houses the video shifter which takes the information from the Random Access Memory chips and converts the information into something that you can understand on screen.

This is the MMU chip (memory management unit) upon which you will have to attach a 'piggy back' new chip.


## A STEP-BY-STEP GUIDE TO ADDING EXTRA MEMORY




Now we move to the power transformer or power unit — which is found at the topleft of the computer, housed within a metal casing. Take this off by removing the
two screws and then bending the metal lugs. Now take out the power unit by
removing the two screws bottom-left and right. DO NOT REMOVE the other two crosshead
screws on the board. The powerboard is now only held in place by two L-shaped
feet, located top-left and right of the board. The best way to remove these is by using a normal screwdriver. Put the flat edge of the screwdriver under the board and lever it upwards,
pulling out the L-shaped feet from the board in which it is located. Now the whole transformer needs to be wiggled out of its hole. Special attention should be paid to the power
lead port which has to be pushed back into the case before the powerboard will come out.
Now straighten all the metal lugs that hold the metal cover on and then lift the metal cover

# If you want to upgrade your STFM beyond that magic Megabyte, you'll probably have to cut a couple of wires...

Once you break open your ST, it's worth remembering that if you have an STFM, and if you want to populate the machine memory beyond one Mb, it will require a little wire cutting. The ST's memory controller looks for two banks of Random Access Memory chips labelled 0 and 1. Depending upon which MMU you have, the two banks either have to be balanced (ie have the same amount of memory in them) or not.






Because our Frontier board had a full four Mb board we had to put the 512K bank of chip "to sleep". This is done by using leads (as supplied with our board) which attach easily to correct bits. These are the imaginatively named R60 and R61.


In the mandatory close-up (left) you can see where the cutting is done. If you have any doubts when it comes to snipping, get in touch with the supplier of your upgrade — a phone call now could save you a heavy repair bill later.

#### **EASY UPGRADES FOR THE STE...**


There are two types of chips used in ST memory upgrades depending upon what version of the computer you have. All STFM machines involve a certain amount of headache as seen in the 'Step-by-Step' for STFMs. But, for the lucky owners of STEs, upgrading is not only cheaper, but also very straightforward. Memory is supplied on easily plugged-in boards – all you have to do is to specify the amount of memory you want, buy the chips and then slot them in. Nothing could be easier.



An STE with its clothes off looks very similar to its baby brother the STFM. But the differences become apparent once you remove the strange, L-shaped power unit cover...



This is the most obvious difference. Memory sits not on the board but in SIMMs chips that come on slot-in boards that simply plug into the existing board. In our photo, we've fitted two extra 256K chips into the spare slots to make our STE 520 a one Mb machine.




Two empty slots and two 256K SIMMs cards to fit in. We removed the disk drive cover to give us more room when slotting the new cards in. If you have a 520 STE, we can supply these two cards for only £15.50. See page 59 for details...




Open the lid of the box to reveal the video shifter chip. This has to be removed and re-fitted onto the board supplied (picture seven). Some video chips are soldered in and require de-soldering by a competent technician.



Note the video shifter chip's orientation before gently levering it out of the board. Bew very careful not to bend any of the legs. Once attached to the new board (picture seven), it must be re-located back here as it was.




#### **Upgrading Memory**



...the new unit in place. The video shifter chip should have exactly the same orientation as it had before. The only difference is that the new circuit board is in place between the motherboard and the original video shifter.


This is the piggyback chip—you simply plug this chip in over the old one. In this case, you just align the number '1' on the new chip with the '1' on the ST's motherboard.

With everything plugged in the right way around it should end up looking like this.



This is the best way to route the cables. The narrower lead from the video shifter chip has been folded back on itself and over the metal box that houses it. Route the cable so that it passes to the right of the two screw holes, then fold it through 90° without turning the ribbon over. The wider lead from the MMU chip should be folded twice to run underneath the narrower, video shifter lead so that both of the ribbons will plug easily into the memory board.

#### **SUPPLIERS** Here are the suppliers for extra memory and their prices TEL **UPGRADED TO...** PRICE: Softmachine: 091 510 2666 Deluxe (upgradable SIMMS boards) STFM 1.0 Mb £ 59.99 2.0 Mb £ 99.99 4.0 Mb £159.99 Standard (non-upgradable) STFM 1.0 Mb £ 44.99 STE 1.0 Mb £ 29.99 2.0 Mb £ 69.99 4.0 Mb £134.99 FRONTIER 0423 567140 STFM 1.0 Mb € 64.99 2.0 Mb £ 99.99 4.0 Mb £169.99 STE 1.0 Mb £ 44.99 2.0 Mb £89.99 SOFTWARE SOLUTIONS 071 252 7775 STFM 1.0 Mb £89.95 2 0 Mb £129.95 4.0 Mb £199.95 (Software Solutions prices include fitting, VAT and Frontier boards).



And here is the memory board. The Frontier board that we use has four lovely SIMMs slots and the board that we had supplied was populated with two Megs.




And here we are, with everything back in place. The SIMMs module nestles rather neatly between the disk drive and the power unit. It's a good idea to fix it here permanently with some handy adhesive pads.


Thanks to Frontier who supplied the X-Tra RAM board for the STFM and the SIMMS chips for the STE. Special thanks also to Karl Brandt of Software Solutions for fitting the extra memory.



## Some reasons to be cheerful



The BASIC of the 90s



The most accurate flight sim yet ...

**HiSoft** 

The Claterpreter for your Atari ST

Learn C the easy way



The premier C compiler

HiSoft is renowned for its range of language systems, utilities and entertainment programs on the Atari ST/STE/TT. We have been writing for the Atari 680x0 computers since they were first introduced into the UK and thus we know both the hardware and software intimately. Our company policy is always to offer the highest quality software at an affordable price with a complete range of backup support options - in these uncertain, difficult times, we'd like to put a smile on your face.

for more information on any of our products, please call HiSoft on 0525 718181, or fax us on 0525 713716 or write to us at: The Old School, Greenfield, Bedford MK45 5DE UK.

**High Quality Software** 



The complete hard disk backup program ...

... the fastest editor ...


beat all the others

Free

Please send me the software/books that I have selected, together with my with Fax book (worth £12.95) and disk wallet (worth £2). I wish to pay by:

Cheque/Postal Order
Credit card
Debit card

Expiry Date





On the previous pages you've seen how easy it is to fit extra memory to the ST. To prove that ST Review has a real commitment to our readers, we're giving you the chance to upgrade your ST's memory to one megabyte now for the lowest price available in the UK!

Don't believe us eh? Well, just listen to this - we will supply you with memory extension to fit either the STFM or the STE which you will be able to fit in exactly the same way as we've just described.

Each half megabyte upgrade is supplied complete with full fitting instructions for all 520STs - all you have to do is send a cheque for the correct amount and then start buying some programs that'll take advantage of your extra memory!

#### ST REVIEW HALF-MEG UPGRADE

I've looked around and ST Review really has the cheapest half megabyte memory upgrades (and they're further upgradable to two megs). So please send me a half megabyte upgrade for the following machines:

520 ST

520 STF

£40.99

520 STE

 520 STFM £40.99 £15.50

All prices include postage and packing.

I enclose a cheque made payable to: EMAP IMAGES

Please debit my Access / Visa / Diners Club / American Ex

Card Number:

**Expiry Date:** 

Signature:

Send all orders to: Atari ST Review Memory Offer, Priory Court, 30-32 Farringdon Lane, London EC12R 3AU.

# SUBSCRIBE TO ATARI STAR

ATARI ST Review is the biggest and best ST magazine available. With sharp, incisive writing by dedicated ST journalists, ATARI ST Review carries massive, Whichstyle comparison tests, step-by-step hardware and software tutorials, and exclusive reviews of hardware, games and productivity software.

We'll tell our readers which ST products give value-formoney — and we'll be taking the lead among ST magazines by offering massive VFM ourselves. The products that do well in our tests will carry our seal of approval — and our Essential Buy badge. . . .

- Subscribing to Atari ST Review for only £50.00 guarantees delivery to your door of the next 12 issues of Europe's essential ST magazine.
- of priority access to the essential reviews, previews, features and news stories each month.
- Over your next 12 issues we'll be working hard to deliver you the very best in playable demos and shareware.
- Subscribe to Atari ST Review and be confident of receiving the ONLY authoritative guide to ST entertainment and much more.

Choose from one of the following classic Gremlin Graphics games, the Degas graphics program or the IMPrint guide.

- O Pegasus O Suspicious Cargo O Hero Quest
- OVideo Kid OLotus Esprit Turbo Challenge 2
- O Degas Elite O Imprint






Battle Satan on your winged companion, Pegasus, as the Dark Lord of the underworld wealds ultimate rule over the entire mortal world.

#### SUSPICIOUS CARGO


An interactive adventure game, where our hero Jonah Hayes and his dodgy tramp freighter,



travel through space with a valuable cargo - but one that's alive!

#### HERO QUEST

Take up the challenge to become a hero and enter the under-ground realm of the evil



# AND GET FREE SOFTWARE!!

wizard Morcar. 'But beware, the unlit tunnels hold many dangers!

#### VIDEO KID



Travel through 5 time spheres and 20 battleplanes via your video. Confront evil wizards in far off worlds.


#### LOTUS ESPRIT TURBO CHALLENGE 2

Acclaimed as one of the the best driving games ever. Experience hair raising hazards - rain, lightning, fog, snow etc! There's



a chance to race acros the USA - with 8 death defying stages and over 60 check points!

#### **DEGAS ELITE**



The first and greatest graphics program for the ST manipulates several graphic file formats and lets you create your own works of art thanks to its comprehensive list of professional design functions.

#### **IMP**RINT

IMPrint for the Atari Mega and ST series is a gem of a program that let's you edit and print out high quality pictures in black and white or colour - plus it can convert, view, edit and print high resolution monochrome pictures so they run on a colour monitor.



User Guide

NB: The free software is ONLY available to UK residents.

Place your order by completing the coupon (photo-copies acceptable), or send your details on a post card, or ring our special 24 hour orderline service on 0858 410 888 and quote your credit card number.

Address

#### SUBS GURARANTEE

If you aren't completely satisfied with your subscription, you may cancel at any time and receive a prompt refund for all unmailed copies.

Your software choice is mailed seperately to your first magazine. Please allow 28 days for delivery.

#### SUBS SUMMARY

12 issues UK £50.00

12 issues Europe - Air Mail £65.50

12 issues Rest Of World Air Mail £94.99

12 issues Rest Of World Surface £60.00

Please send to Atari ST Review Subscriptions department, PO Box 500, Leicester, LE99 0AA (please make all cheques payable to EMAP Images Ltd)

..... issue of Atari ST Review (please enter month).

I would like a subscription for 12 issues to Atari ST Review.

Please start my subscription from the .....

I would like the following FREE game:

source code: 13Q Pegasus Suspicious Cargo source code: IOC

source code: I4U Hero Quest Video Kid source code: 12L

source code: IIG Lotus Esprit II source code: 22P Degas Elite **IMPrint** Source code: 23P

I enclose a cheque/postal order (payable to EMAP Images Ltd)

Please charge £..... to my Access/VISA/Diners Club/AMEX

Card Number..... Expiry Date.....

Fulfilment : Alan Wells International, Memberline House, Farndon Road, Market Harborough, Leicester LEI 6 9NR


We suggest that overseas readers pay by International Money Order.

# SIMON PHIPPS

Simon Phipps:
the Derbybased
coder/artist
has been
involved with
computer
graphics for
five years.



Creating the perfect arcade blaster is one thing, but what goes into making one arcade game better than the rest? Monsters, that's what. Steve Merrett spoke to Core Design's Simon Phipps to pinpoint what makes the perfect creature



simon Phipps is one of the better monster makers. Responsible for the creatures which inhabit Monty Python, Wolfchild and both Rick Dangerous games, his range of nasties make an invaluable addition to his games. And, let's face it, all games need baddies.

Just as any low-budget horror film needs the obligatory
man in a rubber suit to get
things going, a computer
game isn't complete without
its alien equivalent. With the
exception of sports and flight
sims, virtually every game
ever to grace a monitor has
had more than its fair share
of bad guys. Starting back in

#### "By keeping your sprites large and tenacious you're halfway there"

the days of Space Invaders, when those evil monochromatic Martians made their first appearance, the bad guy's role has expanded out into all forms of gamestyle, ranging from Pacman's spooky pursuers to Mario's debut against the can-slinging Donkey Kong. The computer game monster can take virtually any form, and whilst the likes of Rainbow Islands and New Zealand Story don't exactly feature the most horrendous-looking nasties, their potency is, without a doubt, up to the standard of anything R-Type or Ghouls 'n' Ghosts can throw at you.

#### CREATE A BETTER MONSTER

But what makes one game's creatures better than another's? "It's hard to say as it's a number of things. It's a combination of look and action, but no matter how they look, they have to

# MONSTER MAKER

appear menacing," offers Simon. "First of all, they have to be tidy and well-defined, as there's nothing worse than loose pixels in what is supposed to be, say, an arcade-quality game. In general, though, animation is equally essential. If your amazing sprite moves badly it's going to be wasted. However, style and originality also make a massive difference. In terms of style, don't rush it as it shows, and as far as originality goes - stay well away from another Arnie sprite!

#### **FLOPPY FRINGE**

Programmers and graphic artists often suffer from a public misconception that they are all acne-ridden members of the local train-spotters society, or that they are the binary equivalent of long-haired, know-all art students. However, Simon is one of the rare breed who both program and design

graphics, and the floppy fringe or fur-hooded coat are conspicuous by their absence. Simon has been with Core for four years: he started his career with Gremlin, producing code and

"Your sprites should fit in with the gamestyle or you'll have huge jellies or something which don't respond properly if you hit or shoot them"

graphics for the likes of **Skate Crazy** and **Masters Of The Universe** – real classic stuff! It
was here that he met Core
supremo, Jeremy Smith, who
left his position in marketing
to set up the company. With

the arrival of Core, and with the advent of the 16-bit machines, Simon made the transition to a larger palette quickly and easily, and Rick Dangerous was his first ST and Amiga release. "Rick was basically the platform game I'd always wanted to do,' Simon starts, "there's nothing particularly original or taxing about it, but it all seemed to hang together well. Graphically, it's certainly nothing special as the colours are muted and hardly stretch the palette. They do, I think, add to the game's atmosphere and offer a nice 50s feel which is integral to the game."

One of the major assets of *Rick Dangerous* are its devious level designs and the baddies which patrol its five stages. However, when compared to *Wolfchild*, *Rick'* s nasties come across as rather primitive. "It's not really fair to compare the two," says Simon, "as Wolfchild is a far

more blast-orientated game, whereas Rick was more platform-based." Yes, but Wolfchild was far more demonstrative of Simon's prowess, wasn't it?. "Yeah," he admits, "we (Simon and John Kirkland, his partner on



In all, Simon had roughly 80K per level for his Wolf sprites, the equivalent of two pages of graphics. Luckily, with each load he could attempt a change of palette, and this is where the game's much-needed variety came into play. The metallic airboat gives way to forests and cave systems, bringing with it completely new aliens.

#### **CLASSIC MONSTERS OF OUR TIME**

In the ST's relatively short history, it has produced more than its fair share of decent baddies, whether they're sickeningly cute or made up of enough mechanical components to keep Zanussi going for another few years. Here for your delectation are a selection of the more memorable baddies

#### WALLY THE WALRUS -NEW ZEALAND STORY



This guy got off to a bad start as soon as the scenario had been trotted out. Wally, it transpires, has a bit of a thing about kiwis and has stolen a bundle for his tea. As the game progresses, little Tiki, an escapee from the walrus's tuck-bag, has to endure being eaten by a whale, avoiding airborne cats and freezing his little wings off in Ice-Land, before the walrus finally gets his comeuppance.

#### BORF -SPACE ACE



Borf, from the Don Bluth games, is the software version of the pantomime villain. This unjolly blue giant has made two appearances to date, although he gets his just deserts in the second game. Not only does he try to feed Ace and Kimberly to man-eating plants and monsters, he treats the player equally badly by forcing him to endure one of the most restrictive control systems to date.

#### DOCTOR MAYBE – JAMES POND/ROBOCOD



To be a good baddy (if that's not a contradiction in terms), you have to be persistent, and Maybe is soon to embark on his third outing in Millennium's **Splash Gordon**. Rarely seen, Maybe is an evil genius who is to Pond what Ernst Stavro Blofeld is to 007. There's no limit to how low he will stoop, from contaminating water to kidnapping Santa. For his next feat, Maybe will steal the moon's cheese.

#### MR BIG – YOU NAME IT, HE'S IN IT



Such is the limited imagination of some game designers that no matter what shape or form their end-of-level guardian appears in, they all share the same monicker. Whether they're related is open to debate, or perhaps it was just a family of bad pennies. This particular end-of-level thug actually comesfrom *Double Dragon*, although bruisers of this type are staple fodder in beat-'em-ups.



Wolfchild) had a good idea of how we envisaged the game looking. Basically, we felt that large sprites were the order of the day: we also wanted a series of looks and Wolf's five levels made this easier to implement. However, the real problem is coming up with anything original. We came up with an idea for a metallic ship in the sky for the first stage, with all the baddies also airborne and metallic, but after that we kept coming back to the same old Mudmines of Rick, or a jungle similar to that of Impossamole."



#### **NASTY LOOKS**

So where does he begin when creating a nasty? "At Core we always get everything we want in a game on paper first. This makes it easier to both plan out where the memory will go, and how far we can feasibly go with a particularly memory-intensive idea. It also allows you to determine the look of the game early. It's all very well having a really meaty sprite, but it has to be workable within a game environment where you may only have 60-80K for your entire army, let alone end-of-level guardian."

Wolfchild's sprites went through several transitions. Simon's original sketch of the main sprite is far removed from the final hero. For Wolf, Simon was keen to use as many metallic and spiky objects as possible, but was limited by the ST's 16 colours. If he was to create a metal-clad sprite, he would need both flesh tones and metallic hues, so eventually he had to use eight for each. Rather than repeat the sprite, Simon simply broke it into limbs which he then replaced onto the main torso and saved out as individual frames.

In terms of look and behaviour, what makes a really mean nasty? "It depends," he says, "if it's a shoot-'em-up and it has, say, metallic levels, then it's normally guite nice to make the aliens tie in with it. Using real-life 'nasties' works quite well, too, especially if they are tied in with the theme." A perfect example of this is Storm's Saint Dragon and The Bitmap's Xenon II. With the respective metallic and organic looks the games sport, the aliens aren't limited to large robots or primitive blobs. Midway through Saint

Dragon, the action slows down and gives way to a large bio-mechanical bull, while Xenon II boasts what appear to be tadpoles and crustaceans.

Once the look has been decided, a successful sprite needs to be intelligent. If you look at classics such as Rainbow Islands and even Pacman. the reason they are so addictive is that the enemies offer a genuine challenge and are semi-intelligent. "A good variety helps, too," adds Simon. "Whilst it's all very well having a well-drawn main character, as far as bustling gameplay is concerned, it's a case of the more the merrier - and making sure they're bright." So it isn't just getting the sprite to look menacing then? "No, it's very difficult to pinpoint what makes a sprite evil or bad," he admits. "We all have our own ideas, whether it's snatching an idea from Giger or knocking up the best mechanoid since Robocop It's all down to personal taste - I personally like spikes and try to avoid using gore - and no amount of advice can really determine a style. However, by keeping them large and tenacious, you're halfway there."

# THE COIN-OP CONNECTION

#### The origins of the end-of-level guardian

Believe it or not, end-oflevel quardians have been around for nearly 10 years and started life on arcade machines. Moving on from the swarming Galaxians, coin-op producer Bally decided that the next logical step was a 'Super Alien', and their Gorf machine was one of the first to boast one. A rather unimpressive start, Gorf's creature simply dropped bundles of lasers at you until you struck lucky and hit the alien pilot.

Phoenix came next, with the larger 'Boss' creature necessitating several hits before he met his end: and from then on a shoot-'em-up wasn't complete without one of these larger bugs.

They aren't just limited to blasters, though: numerous platform games, from New Zealand Story to Mario now sport a larger 'Boss' and their influence is now so great that they're starting to grab larger starring roles in game. Not content with adorning the end of each stage, they're now appearing midway through a game - as seen in Xenon. All this leads us to believe that soon the little guys won't get a look-in.



# THE SPRITE STUFF

How to create a nasty

Simon has great difficulty defining what makes a good creature, but admits that preparation is everything. "It's vital to have a basis for your idea," he explains. "In Wolfchild, I opted for animals as this gave me a massive base to work from. I could then link the basic animal ideas with human bodies to create original mutants. As Wolfchild was a beat- 'em-up, it was essential that they were humanoid: your sprites should fit in with the gamestyle or you'll have huge jellies or something which don't respond properly if you hit or shoot them - destroying the mood completely. With this in mind, you can then expand on your idea and give them key specifications - one who can do certain moves because of, say, a third

arm, or one who can move faster because it has tenta-

Reference books are always useful," Simon continues. "On starting a project I always get loads of related books with pictures of my proposed subject. This allows for greater accuracy and means that smaller thing you may not normally notice can be added." For all his development, Simon uses his trusty Mega ST running OCP's Art Studio. "It's the only true programmer's graphic utility," he enthuses. "Other packages are great if you're drawing a pretty picture, but Art Studio allows you to scale, cut and paste sprites with ease, and gives you useful grids to work from. Basically, if you're interested in graphics, this is an essential package.

#### MT Software

PUBLIC DOMAIN, LICENCEWARE, **SHAREWARE FOR** ATARI ST/STE

MT SOFTWARE (STR) Greensward House. The Broadway. Totland, LO.W PO39 OBX

UO UO UO WI WI WI

☎ 0983 - 756056 ☎ NSA





THE CATALOGUE

CLIP ART
COOKERY
DATABASES
DEMONSTRATION DISKS
DESK ACCESSORIES
DATA PROCTECTION
DISK + VIRUS UTILITIES
EDUCATION
ELECTRONICS
FILM INFORMATION
FOOTBALL
GAMES
GENEALOGY
MUSIC + MIDI
OPERATING SYSTEM
PICTURE DISKS
PROGRAMMING
SPEECH SYNTHESIS
SPREADSHEETS
SATELITES
TYPING TUTORS
WORD PROCESSORS
and much, much more

order your free COPY

**BUDGIE UK** 

Our catalogue details hundredds of disks....

FAX 0983 - 755800 RING OR WRITE FOR OUR FREE CATALOGUE

#### FOR EVERY 3 DISKS YOU BUY, YOU MAY CHOOSE ANOTHER DISK ABSOLUTELY FREE

#### COLOUR GAMES

	JEOUR OAME.
1	
G228	Temon
G227	Battlescape
G226	Haris Went Skiing
G225	Centurian
G220	Puzzle Generator
G217	Mutant Wipcout
G216	Colourspace (SH)
G215	Drop It On'em
G214	Rescue
G213	Mystics
G212	Number Guesser
G211	Pool, Roulette, Craps
G209	Bellum, Bubbles
	Maggee, Blockade,
	Boggler
G207	Zog
G202	Zedonoid
G201	Pop Music Challenge
G198	Boing
G196	Liamatron
G195	Corewars
G151	Daniels Dungeon
G153	Froggy
District the last	

Caverns of Nerak

Boxing Champ Overlander

Escape From Ra Mutant

Key to Atlantis Grand Prix **Battle Command** Wheel of Fortune Hedgehog

Company Fruit Machine (not STE)

Bermuda Race 2 STumped

**MONO GAMES** 

Bounce, Pacman.

Reversi Naval, Columbus, Arkanoid Napoleon

Pentimo
El Bozo City, Sherlock,
Squixx, Happy 4
Around the World in
80 days
Space Invaders, Chess,
Arkanoid
Bossia December

Puzzle, Pacman Anduril, Runners

Bumper Jack Tennis ST Vegas Chunnel - French Tutor

Chance

G121

G110

G072

G113 G076 G064

C068

#### Haunted Monastery Jitterbug **EDUCATION** Bonk the Gonk

0 1	G224	Franglais 3, Solar
	System	Geography 2
	G223	Learn to Read, Learn
		to Count, Trains,
		Flashcards
	G222	Franglais I
	G157	Noah
	G199	GCSE Maths
	G204	Franglais 2, World at Risk
	G142	Dot 2 Dot, Kidcolour, Kidshape
	G139	Mix 'n' Match
	G138	
		The Body Shop, Perfect Match
	G137	Solar System
		Geography
1	G135	Geography Tutor
1	G134	The Search
	G133	Zoo Maker
	G098	Shipwreck
	G094	Cofouring Book

**ADVENTURES** 

Creation Underground

Sir Ramic Hobbs and the High Level Gorilla Quest For The Holy Grail

Grain
Dragon Slayer
Son Og Stagefright
Fast Lane
Crusade Adventure
Adventures of Alice
Paranoia

Adventures of An Paranoia Souvnchia Ells Adventure Star Portal Pork Easter Egg Hunt Ghost Town A Fable Operation Blue Sunrise

Sunrise The Mystic Well Dudley Dilemma Elven Crystals

#### Top of the Pops

DISKS ONLY £16.39 Lots of educational programs for the young sTer. Includes Kidpotatoe KidsABC, Kidsketch Kidstory, Kidsong, Sumeric Go Round, Kidpublisher, tumberMaze, Kidmusic, Kidpanio, Kidgraph, Kidgrid 2, Colouring Book, Shipwrecked, Hangman

EDUCATIONAL PACK 1 5 DISKS ONLY £10.99

#### **EDUCATIONAL PACK 2**

A bumper education pack that includes G9,G16, G22, G23, G41, G36, G94, G98

#### EDUCATIONAL PACK 3 2 DISKS ONLY E9.99 7 Great games for 3-7

year olds - Gone Fishing Playtime, Sum Spinner Kid Grid, Find the word

#### BUSINESS

_			
009 112 113 136 139 179 190 191 191 191 191 191 191 191 191 19	Ist Base - Database DB Master - Batabase Data Handler - Database Card ST - Database UG Data - Database UG Data - Database TCOS Graphical Database ST Writer Elite First Word Spell Check, Mailmerge Word Count Home Accounts Double Dentry Accounts (DS) Gemcaic - Spreadsheet Opus 2000 Spreadsheet ST Sheet Sheet V2 Typing Tutor Inventory Pro Address Book Filofact How to Make Money With Your Micro	P55 P54 P58 P59 P51 P46 P48 P48 P49 P48 P55 P56 P51 P56 P57 P56 P57 P57 P57 P57 P57 P57 P57 P57 P57 P57	Gem Classes Turbo Assemble STOS Speak Te TABS C Information STOS Frograms STOS Shoot-em Builder Kit (DS, STOS Soundtra MODPAS Pasca Database Program Hitchikers Guid Gemdos Users C GFA Basic Prog GFA Basic Tuto XLisp Too Prolog STOS Tutorial Small Talk Fast Basic Programs C Tutorial STOS STE Upgr C Programs GEM Informatic
	EASY TEXT PLUS	P11 P107	ST Basic Forth

publishing package that produces stunning results on 9 pin, 24 pin and laser

ONLY £19.99 RING FOR DETAILS

Mono Emulator - run

#### ART + GRAPHICS

Colourburst II

402	VIMAM (IDODO)
A57	Alt Help Disk
A58	Fractal Chaos (DS)
A59	Mandelbrot Adventure
A61	Electric Image (not STE)
A44	Sprite Studio + Sprite ST
A43	Low Cost Cad (SH)
A41	IMG Utilities
A34	Animate
A24	Ani-ST
A22	Eplan (mono)
A20	Fractal Zoom
A36	Picture Convertors
A19	Easy Text Plus Demo
AIR	Printmaster Library

#### Pearle 3D Raytracing langoch, Studio 2 A08 Degas Extras Graphic Artist Pallette Master

A01 Calamus, Pagestream + Signum fonts also

#### PROGRAMMING

1	C PROGRAMMERS PACK
P10'	7 Forth
P11	ST Basic
P14	GEM Information
P17	C Programs
P22	STOS STE Upgrade
P23	C Tutorial
P25	Pascal Programs
P26	Modulo 2 (2 disks) Pascal Information
P29 P27	Fast Basic Programs
P31	Small Talk
P34	STOS Tutorial
P36	Toy Prolog
P37	XLisp
P38	GFA Basic Tutorial
P39	GFA Basic, Programs
P40	Gemdos Users Guide
P43	Hitchhikers Guide to BIOS
P49	Database Programmer
P47 P48	STOS Soundtracker MODPAS Pascal
10.45	Builder Kit (DS)
P46	STOS Shoot-em-up
P45	STOS Programs (DS)
P51	C Information
P59	TADS
P53	STOS Speak Text
P54	Turbo Assembler
P55	Gem Classes
THE REAL PROPERTY.	

#### 6 DISKS ONLY £16.99

Complete package for anybody learning C. Comprises Sozobon C (fully configured and ready to use)+ 4 disk tutorial.

#### MUSIC + MIDI

MT32 Voice Ed Casio C2101 Progr

**CLIP ART** 

We have many disks of Clip Art for use with all DTP packages.

6 DISKS FOR ONLY £16.99

5 Double Sided Disks full of Clip Art+1 disk full of forma

Caip Art+Idisk full of format converters. Ideal for all DTP packages. Animals, Office, Sport, Flags, Maps, Fonts, Christmas, Trademarks, lots, lots, more.

	And the second s	E Milliannia	
7023218984	Accompany Emulator - run Noisetracker ST Kawai K1 Editor TBS Tracker (DS) Midi Music Maker Yamaha DX/TX Voices Make Music Yamaha 4 on op Editor Roland Juno Editor Quartet Samples	B82 B81 B80 B78 B77 B76 B75 B74 B73	s new from Budgio Dead Or Alive Travel Game Dennis & Deniss Clunk Clacker Shark Dizzy Lizzy 2 Firegaine Sevent Heaven
1899918918	Make Music Yamaha 4 on op Editor Roland Juno Editor	B76 B75 B74	Shark Dizzy Lizzy 2 Firegame
3	Roland D50 Librarian and DX Patches Yamaha P55 Editor FB01 Voice Ed TXB12 Voice Ed	B65 Sec	of Doom Space Weller our catalogue for range

#### \* MTS SPECIAL \*

25 Blank Disks	£12.99
25 Blank Disks Mouse/Joystick Ext Lead Atari ST/STE Dust Cove Deluxe Mouse Mat	d£5.99
Atari ST/STE Dust Cove	r£4.99
Deluxe Mouse Mat	£3.99

NORMALLY	£27.96			
NLY	£24.00			
AVE	£3.96			

#### INTRODUCING ATARI ST MACHINE CODE

A complete assembly lanuage programming environment for the beginner and intermediate ST programmer. Learn assembler the easy way, Step-by - step!

BOOK COMPLETE WITH DISK (Over 400 pages) only £19.99

The comprehensive book introduces the reader via many assembly lanuage examples how to program the ST. No knowledge of assembler is assumed, all examples in the book are held on disk and can be assembled using the supplied text editor and assembler. The disk also contains a complete resource construction kit for producing dialog boxes, drop down menus, etc. Learn to program like the professionals. Registers, GEMDOS, XBIOS, GRAPHICS, DROP DOWN MENUS, DIALOG BOXES, WINDOWS and much, much more.

#### MT SOFTWARE

PRICES - £3 each + 1 free with every 3 CODES - DS = Double Sided.

SH= Shareware 1 Meg - 1 Meg memory required Mono - High Resoloution Not STE - Not STE Compatible

OVERSEAS - Europe add 10% to total. World add 25% to total.

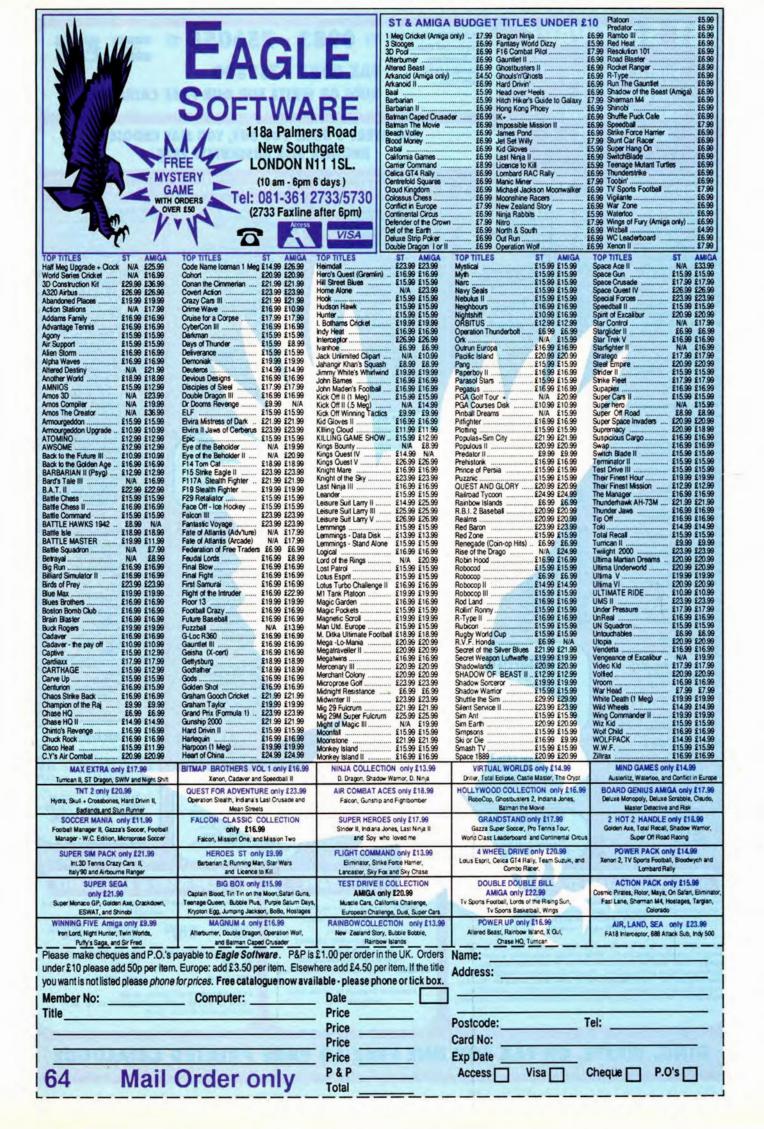
Immediate despatch by 1st class post. Mail order only.

#### **BLANK DISKS & ACCESSORIES**

Highest quality blank disks supplied with protective wallets and labels.

COLOURED DISK LABELS TRACTOR DISK LABELS

ATARI ST/STE DUST COVER - £4.99 ATARI ST/STE MOUSE/JOYSTICK EXT LEAD - \$5.99 DELUXE MOUSE MAT - £3.99



## SCREEN SCENE

## KNIGHTS OF THE SKY 79 Microprose's epic World War I air battle simulation takes to the skies.

#### PACIFIC ISLANDS

Ultimate action with Empire's sequel to their tank hit, *Team Yankee*.

#### RACE DRIVIN'

The race gets harder. Domark's sequel to **Hard Drivin'** gets taken out for a spin.

#### SPACE CRUSADE 72

The biggest selling board game of last year makes it onto computer. And what a game!

#### UNREAL 76

Fantastic graphics, but Ubisoft's game is a pale shadow of its counterparts on other formats.

#### WONDERLAND 85

It's late, it's late, it's late. But Wonderland keeps an appointment with excellence.

#### WORLD CLASS RUGBY

Audiogenic does for rugby what *Kick Off II* did for football.

#### YNX 9


All the latest and greatest in the palm of your hand, including *Dirty Larry, Krazy Ace, Bikini Beach Volleyball, Crystal Mines 2* and *Toki*.

#### ALL-TIME TOP FIFTY GAMES (PART ONE) 92

Six whole pages devoted to what we at ST Review consider to be the very best in ST software to date.



Tally Ho! Take off with Knights of the Sky.



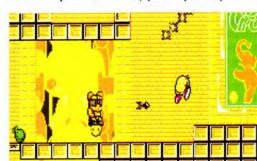
Out of the Window adventures - Wonderland.



On the grid. Race Drivin' roars onto the track.



VFM - Populous/Sim City packs quite a punch.



Kiwi cartoon capers with New Zealand Story.



Before you pay out for that game you've had your eye on, why not check out what's currently the best Value For Money?

#### AWARD WINNERS 89

Space Ace, Kick Off II, Populous and Pipemania.

#### HITCHHIKER'S GUIDE TO THE GALAXY 90

The price of space travel just fell.

#### POPULOUS/SIM CITY PACK 88

Just the thing for the budget intelligentsia.

#### RAINBOW COLLECTION

Bubble Bobble, New Zealand Story and Rainbow Islands – all together.

#### SILKWORM

Who says you get slow when you get old?

Welcome to Screen
Scene, where each
month we'll be looking at the very best
in entertainment on
the ST. The hottest
games in each issue
will get the full ST
Review treatment –
up to four pages of
lively and informed
comment from some
of the most respected
games reviewers in
the business.


We also reckon that we've got one of the best ratings systems, with all the information that you need in one at-a-glance box. And the Step-By-

Step guides will run you through game sequences, giving you a real feel for the action. Add to this the easily digested Pros and Cons box and the coveted ST Review Essential Buy award and you're left with all the ingredients to

make the right game

purchase, first time,

every time.



Stealth bombers and jet fighters might be all right for some, but real wars are settled by the men on the ground. Paul Presley gets behind the wheel of a 63ton tank

ixteen 63-ton tanks, actually. Or eight 63-ton tanks, a couple of smaller M3 Bradleys, four M113 personnel carriers and two armoured anti-tank missile launchers. Or eight M113s and six M3s. You can have almost any combination of American military tracked vehicles in Empire's sequel to Team Yankee.

That's not the only thing you get. You can take part in an entire military campaign, set over a series of islands (in the Pacific, no less), each containing a number of battles to be won or lost by you and your hi-tec hardware driving team. The scene is set nicely by the animated intro sequence which shows a couple of stealth bombers bombing an island stealthily, and paving the way for ground troops to come in and start the battle in earnest. This is all topped off by one of the finest pieces of anima-

tion I've ever seen on an ST - a huge M1 Abrams tank moving over a sandy beach, its turret rotating in graphical splendour. It may be a short sequence, but it's certainly an excellent

introduction to some great graphics.

Still, the oft-quoted saying 'Good graphics don't make a good game' springs to mind, so it's with a rather sceptical eye that I sit down and prepare to tackle the complexities of running four separate tank units at once. Having already played Team Yankee and remembering the problems I had with that, the prospect of facing over 40 more missions with much the same control method leaves me with a slight sense of trepidation. Not that Team Yankee was a bad game. No, it was just that when the going gets tough, the tough get very confused and end up catching the first train to Brighton. Or, like me, they

find they can't remember exactly which unit was supposed to be doing what and where.

#### PRELUDE TO WAR

The setup screens start with a map of the current island with each island split into a number of coloured segments, blue indicating liberated areas and red ones showing where the enemy is. Apart from each battle, this is where you get the most control over the outcome of the war. You decide where to travel to: each area has a different effect on the enemy's strength. For example, if you go for a communications setup, the bad guys will be less alert in the other areas. If you choose a supply post, they won't be so heavily armed. The ability to influence the 'big picture' in this way is one of the improvements over the original game although Team Yankee was far more inflexible in play.

From the island screen it's

on to the equipment screen where you get to outfit your platoons with tanks and ammo. As well as the fighting, you're also in control of financing the war. To be honest, I've never liked red tape

Long-lasting and very challenging Good control system, once you're used to it Generates bags of atmosphere and can become very involving

#### PROS AND CONS

Control over four units at once does become extremely difficult Difficulty level may put beginners off

# ISLANDS



The map screen allows you to take a strategic look at what's going on. Enemy troops are only indicated if one of your units is able to see them, and of course, if you can see them.



The heart of the game is the simultaneous control of four platoons at the same time. This is achieved by the four-way split screen. Most of the controls are available to you from here.

and this is one area I could have done without. But as it is, you have to make sure you don't blow all the cash on the early stages of your campaign, leaving you short of equipment towards the end. The best bet is to go with the default setup and add ammo when you need it.

Next comes the briefing screen, comprising a map of the battle area and a list of the objectives. This is nicely done: the text is displayed on the pages of a notebook, with references to the map clearly marked by a flashing square. You also get to set your artillery support from here, a factor that can play a strong part in each battle. You could, for example, set a smoke screen for a specific time when you'll need to cross a particularly dangerous stretch of open land. Make sure your tanks are in position when the smoke grenades hit and - hey presto - instant cover. You could also set artillery to act as a

diversion, pulling enemy forces in one direction while you sneak troops in from another. Planning the use of artillery is one of the best aspects of the setup screens, and allows you to develop some cunning plans even before things get underway.

#### **READY TO ROLL**

With the preliminaries out of the way, it's down to the grim realities of war: before you throw yourself into the melée of battle, you might want to try out the tutorial scenario to familiarise yourself with the mass of icons which are used to control the mass of armour. The tutorial works hand-in-hand with the manual, giving you clear instructions for each step. It's a fairly simple affair, but it does a remarkably good job of getting you used to how everything works, each step introducing a few more titbits to your tank of knowledge. Basically, you're told to take your tracks (the army nickname for tracked vehicles – tanks) around a circular road circuit, undergoing a series of encounters along the way. At various points you're ordered to leave one unit where it is and carry on with what's left, until finally, at a specified time, enemy forces make a four-pronged attack, allowing you to master the four-way control method.

Unfortunately, the manual makes it sound a lot easier than it is. The trouble is that there is usually so much going on at once that the average Joe will have great difficulty handling it all, especially when the four-way display makes each unit's screen pretty small. Quite a bit of time and effort is required to begin to master it, and unless you're really prepared to work at it, you're just not going to get all that much out of the game. The tutorial does help you start to come to terms with it, but you can't help wishing that Empire had included the


# NSIDE INFO

Harold Coyle's best-selling novel provided the basis for *Team Yankee*, *Pacific Islands*' prequel. This novel told the story of World War III through the eyes of Sean Bannon, Commander of a tank company based in Germany.

The game centres around the five major battles that Bannon's team was involved in: it takes the player from the initial defence of a small village to the final push on enemy lines at the

River Saale.

Coyle's two other novels, Sword Point and Bright Star, also deal with tank warfare in both Afghanistan and the Middle East. All three books, praised not only by newspaper and magazine critics, but by other techno-thriller authors such as Larry Bond and Tom Clancy, are published by Penguin Books and are available at most good bookshops.



For a more 'hands-on' feeling, you can expand any one of the views to a 'full-screen mode'. From here a couple of extra controls (such as smoke screen, infra-red views and your laser range finder) are on offer, as well as an expanded view of your surroundings.

option to put units under some degree of computerised control, thereby allowing players a more gentle introduction to the game.

Once you've mastered the tutorial, you're ready to hit the islands. This is the game in earnest and it works quite well. The first mission involves destroying a radar installation, a fuel dump and a runway, all of which areclearly marked on your briefing map. Your troops start to the north of a small village, on a road that leads down through a forest and across a small river. On the other side of the river lie the enemy, just waiting to turn your multi-million dollar tracks into pieces of multimillion dollar scrap. And what a good destruction job they do! They were ready for almost all of my cunning plovs and stratagems and wasted no time in wiping out every last one of my men.

I'll leave the details of my battle to the step-by-step panel, but it's fair to say that the computer is an enemy that commands real respect. With the prospect of 40 more of these missions in front of

me, I can see this particular game lasting for a long time.

Presentation-wise, Pacific Islands has few faults. The mixture of bitmapped and polygon graphics works very well and it's nice to see that Empire has tidied up the graphics: close-up, they no longer resemble patchwork guilts viewed through a magnifying glass. Identification of tanks is pretty easy for someone who knows their military hardware (or has the manual close to hand). The night vision works effectively too, removing most of the background objects (trees, buildings and so on) and turning the enemy into green blobs, ready for your laserrange finder to lock on to them.

This technology is one of the nicer aspects of modern military warfare: each tank is equipped with a laser rangefinder, which makes aiming and firing much easier than doing it manually. Move the aiming cursor over a recognised target and it'll lock on. All you do then is fire and, as long as a strong enough weapon is selected, a column of fire will erupt from the tar-



Each mission begins with your briefing by HQ. Your positions, the mission objectives and enemy troop movements are noted, along with times and types of artillery support. You can ask for high-explosive, DPICM or smoke shells to be fired by the 'big guns' off-shore.

get. You'll then be given a quick congratulations from the rest of your crew and you carry on. Be warned, though: US tanks and vehicles are also recognised targets, so always make sure you identify each target by sight before you let rip with the cannon.

Ironically, moving your tanks from A to B isn't nearly as easy as firing your guns. To move you have to select the map screen and plot a couple of waypoints. The map screen, while perfectly functional for seeing what's going on, could have been a whole lot easier to control. For a start, as a tank commander you'd expect to be able to command all four units from the one map. Instead you have to call up a separate map for each unit, which makes quick movement and rapid deployment practically impossible.

It would also have been wonderfully simple to include some sort of movement controls on the 3D screen, other than the dead stop icon. Instead you have to control speed, direction, destinations, formations, distances and enemy observations from

the map screen. It's not too bad once you're used to it (again) but quite a few of the commands could have been included on the 3D screen for ease-of-use.

Pacific Islands does, on the whole, deliver the goods and is a marked improvement over Team Yankee, if only for the increased number of missions. Hardened strategists might just welcome the slight arcadey-feel to the actual combats and will probably treat this as a relaxing break from the real hard-core wargames.

Those of us who just want to try something a little different from the usual shoot-'em-ups and platform games, or who want to get a foot into the world of strategy games, could do far worse than get involved with the boys of the 1st or the 4th Armour Battalion.

"Long-lasting strategy fare with just the right amount of action"

NAME: PACIFIC ISLANDS COMPANY: EMPIRE

CONTACT: 0268 541126

PRICE: £29.99
RELEASE DATE: APRIL
MIN MEMORY: 520K

GRAPHICS COMMONEY COM

**OVERALL** 

**85**<sup>%</sup>

#### BUYERS GUIDE

So how does Pacific Islands compare with other games of its kind? Our at-a-glance chart shows how we feel it stands up to the competition in the most significant elements.

	Gra	Sou	Cha	Rea	Eas	Mis	Overall
1 M1 Tank Platoon	9	7	8	5	9	n/a	90%
2 Pacific Islands	7	6	8	5	6	40	85%
3 Battle Command	8	8	7	8	3	n/a	83%
4 Sherman M4	8	6	6	7	6	n/a	82%
5 Team Yankee	7	6	8	5	6	5/25*	82%

\*Team Yankee only contains five missions, each of which is played five times over, each time at a higher difficulty level.

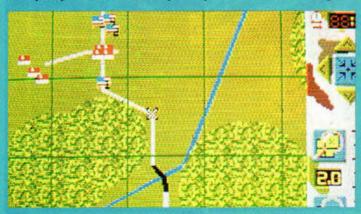
Key: Gra = Graphics, Sou = Sound, Cha = Challenge, Mis = No. of missions, Rea = Realism, Eas = Ease of use

#### STEP BY STEP

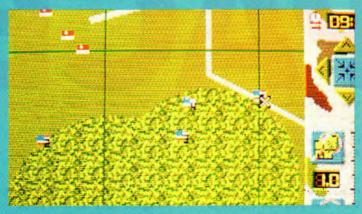


My four platoons start out above a small town to the north.

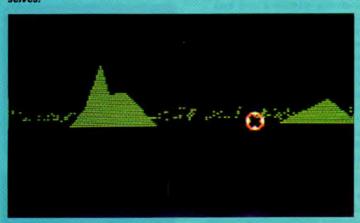
Intelligence reports that the enemy is situated in and around the runway towards the centre. My plan involves drawing the enemy's forces towards the clump of trees on the right of the stream: my main attack comes from the trees on the left. I start by sending unit one south along the road to the north edge of the trees. From there I can try to spot some of the enemy's troops and evaluate his strength.



My next step is to send unit two (comprising four M1s - the most powerful tank in my arsenal) around the edge of the western forest, to take up position right at the southern tip, just out of sight. Meanwhile, units three and four proceed directly through the trees towards the runway. Unit one has now identified several enemy units in the valley between the forests.




With unit two in place and units three and four almost at the edge of the treeline, I wait for my pre-planned artillery to start hitting. High explosive rounds start falling around the eastern forest while smoke starts impacting in the valley and around the runway. Unit one turns on his infra-red sights: he then manoeuvres into the valley and starts firing. Unit two heads out to the trees on the southern side of the runway, firing at the parked helicopters as he goes. Units three and four just wait patiently in place, not revealing themselves.




Unfortunately for unit one, the enemy were thinking ahead this time. They'd moved a unit around the edge of the eastern forest and as my tanks moved out into the open, this unit started attacking. Unit one takes a hammering, but he goes down fighting and manages to take out the enemy tanks before he falls victim to the tanks which are now emerging from the smoke-filled valley.



Meanwhile, unit two has safely made it into the trees and is well hidden, ready for phase two of the attack. Moving up to the edge of the treeline facing northeast, towards the runway, and with units three and four facing southeast towards the runway, they wait for the enemy to show themselves. This is achieved by DPICM artillery rounds impacting in the valley, driving them back.



As the enemy tanks start to pour back in the direction of the runway, my units start firing from their positions in the trees. Unit three is firing into their flank, whilst unit four is hitting them from the side and unit two is attacking them from the front. They are soon defeated and all that now remains to be done is to destroy the objectives and watch for any more enemy units which might still be hidden away waiting to avenge their fallen comrades. The radar is situated just to the north of the runway and the fuel dump is over to the east



HISSILE LAUNCHER JAHHED!...

Two marines come face to face with a Dreadnought.
Oh no, the rocket launcher has jammed. This isn't a very even match – the Dreadnought has three powerful weapons.

# SPACE

Once again Gremlin makes a grand job of translating a tabletop board game to the ST. Alan 'chairman of the board' Dykes does the play test

haos, the wild force that has threatened mankind throughout its history, has been released from warp space, and is now set to wreak havoc. In **Space**Crusade you play the commander of one of four Space Marine units, clearing devastated space hulks of the agents of Chaos, who appear as androids and evil alien life forms.

Up to three people can play, each taking control of four rank-and-file marines and one marine commander. Choose a sufficiently blood-curdling name from the following selection of beauties: Blood Angels, Imperial Fists or Ultra Marines – these represent the three marine 'Chapters' or regiments, each of which have slightly different characteristics. Then you're ready to go.

#### **LOCK AND LOAD**

First choose your weapons and equipment from the setup menu. To begin with, you can choose four from a total of eight equipment 'cards'. These include items such as photon grenades,

scanners and targeters.
Then choose two order cards - these enable you to order your team to move on the double and so on. They can only be used once during a game. When you've completed some missions and gone up in rank, more cards will be available.

Now the fun really starts. Marines are equipped with a variety of powerful weapons, from standard bolters (singleshot, light weapons) to rocket launchers, plasma guns and rapid-fire cannons. The heavier weapons have special characteristics which make

them devastating, but unless you choose a mobility equipment card when setting up the game they will slow your Marines down.

As **Space Crusade** is based on a board game, everything is decided by the roll of a dice. But you don't have to physically rattle the ivory, as your ST naturally takes care of all the more mundane aspects.

There are two different types of dice. Light weapons use a six-sided dice, four sides of which are marked with zeros and the others with the numbers one and two respectively. The die for the heavy weapons, in keeping with their increased power, are also six-sided but only have three zeros plus a one, a two and a three. But, because there are so many zeros, you have a higherthan- average chance of scoring nothing. This means that your weapon has missed and you could be in trouble.

Two die are rolled every time you or an opponent use a weapon. If the sum of this roll adds up to more than the armour points of the opposing Marine or Alien, you take a life point from them. A score of two will take a life point from a rank and file marine or alien which, since they only have one, means that they're dead. Marine commanders and alien Dreadnoughts have six and three life points respectively, making them much more difficult to kill

#### **LURKING EVIL**

There are six different types of enemy alien: Chaos Marines, Orks, Genestealers, Androids, Gretchin and

Plenty of lastability

Very detailed 3D or 2D

graphics

Up to 60 enemies at any one time

#### **PROS AND CONS**

Three players can play

Takes time to set up



Time to run. This Space Marine has bitten off more than he can chew. There are three aliens in the area.



Chaos can suddenly come up with some very nasty surprises during its move. It can simultaneously control over 40 aliens, all of which can converge on one spot.



Surrounded again, but in control of a Plasma gun, one of the heavy weapons available.



The combat screen. The marine with the cannon has just scored a 'dice' roll of three and one. This means death for the alien in auestion.

Dreadnoughts. They carry a wide variety of weapons, including those normally used by the Space Marines. Gretchin are usually the least dangerous foes, but by far the most dangerous are the Dreadnoughts. Massive droids, styled along Robocop 2 lines, they have the highest armour rating of all the minions of Chaos. They are also equipped with three guns, a bolter, a rocket launcher and a cannon, all of which can be used in a single turn. However, if a Dreadnought loses

one of its life points it will also lose one of its weapons.

Each game has one main objective and several secondary ones. A basic scenario has four Space Marines and their commander entering an abandoned space ship and fighting their way through swathes of aliens to destroy a command centre or disable a force shield. A nice touch to the game is that under certain circumstances you may well end up fighting against another player's Space Marines because a "there can

ing strategy. Space Crusade is very faith-

> The 2D screen gives a much clearer overall view of the tactical situation. But it's not half as pretty!

only be one victor" order has been received from high command. Chaos is controlled by the computer, and I never realised just how mischievous an ST can be. It does an above-average-job for the forces of evil!

#### **LOOKING GOOD**

Colourful and well-defined graphics can be switched between 2D and 3D modes: although 3D is prettier, 2D provides a much better overall view of each character's position, which is essential for planning moves and fight-

ful to the board game original. It has all the characters and all the excitement, since many of the slow, complicated rules and procedures which can be a problem in this sort of game have been taken over by the computer. It's a real pleasure to play, and you won't find a better board-based, role-playing

"A well-executed, strategy board game conversion..."

NAME: SPACE CRUSADE COMPANY: GREMLIN CONTACT: 0742 753423

PRICE: £25.99 RELEASE DATE: MARCH MIN MEMORY: 512K

GRAPHICS 00000 SOUND 00000 **VALUE FOR MONEY** 00000 **PLAYABILITY** 00000

**OVERALL** 





This Blood Angel has the option to use his rocket launcher or a Photon grenade. Both are lethal.



The imperial fists encounter a Dreadnought. This time their weapon hasn't jammed, so the chances of winning are good.



The highlighted icon at the bottom of the screen indicates that the marine is engaging in ranged combat. The icon just to the right is for hand-to-hand combat. When a Marine Commander is equipped with close-quarter weapons he may use this icon.



Time to use the Photon grenade again. These weapons release a stunning burst of light energy.



Open that door and step into a whole world of trouble! Six aliens and a Dreadnought are waiting outside!

#### REALLY HEAVY WEAPONS SYSTEMS

PACK UP YOUR TROUBLES IN YOUR OLD KIT BAG, PLUS A PLASMA GUN OR TWO TO DEAL WITH THE ENEMY



Assault Cannon. This is a multi-shot weapon. If you score a high dice roll you can kill up to three aliens, provided that they're all within range.



Missile Launcher. This weapon directs fire at a set of squares. The central one receives the full brunt of the dice score but characters in adjacent squares will also incur damage.



Plasma Gun. A devastating weapon.
Plasma beams shoot in straight lines
and can only be stopped by walls or
doors. In theory, if the whole alien army stood in
a straight line you could knock them all off with
one plasma gun!



Heavy Bolter. A special version of the bolter carried exclusively by marine commanders. Unlike standard weapons it uses the heavy weapons dice system, enabling a higher and more damaging score.

There are two equipment cards which are almost essential for use with heavy weapons: SUSPENSORS: Marines carrying heavy weapons are restricted to moving a maximum of four squares per turn instead of the standard six. Suspensors can be attached to heavy weapons to increase their mobility, allowing their operators to move six squares per turn once again. TARGETERS: These are advanced weapons sights. In practice they allow you the option of rolling one combat dice a second time. If one of your die rolls as zero then you have nothing to lose by rolling it again. Conversely, if you get a half-decent score, rolling again can be a bit of a gamble as you may end up with a lower one!

#### THE PLOT

Time, space and the human race's long history of warfare form the basis of the **Space Crusade** saga. Many millennia ago, in a world far, far away (where have I heard that before?), during a period known as the Age of Strife a mighty diplomat and soldier, the Emperor of Human Space, fought to end the centuries of warfare which had threatened the very existence of humankind in the stars. To do this he assembled the greatest fighting force that ever existed, the Space Marines. Their mission: to boldly combat the hordes of Chaos, corrupt creatures and robots driven wild by centuries of isolation and imprisonment in warp space.

#### BUYERS GUIDE


So how does Space Crusade compare with other games of this type? Our table below gives you an idea of how well we feel it stands up to the competition.


	Gra	Sou	Cha	Eas	Atm	Mis	Overall
Space Crusade	9	7	8	7	8	12	90%
Heroquest	7	6	8	8	7	14	89%
Shadow Sorcerer	7	6	5	7	6	N/A	72%
MB Space Crusade*	10	N/A	9	8	9	N/A	95%
MB Adv.Heroquest*	10	N/A	8	8	9	N/A	95%

Note: \*As both Space Crusade and Heroquest are based on board games the best way to capture the atmosphere of the game and literally make it last for years is to actually get the originals. Graphic scores for the board games are based on how well the game looks and are only provisional.

Key: Gra = Graphics, Sou = Sound, Cha = Challenge, Mis = Number of Missions, Eas = Ease of use, Atm = Atmosphere

## When sport gets serious...





At MicroProse we're serious about sport. Because we know you are.

But it's only a game.

Try to remember that when you're playing our simulations



Ubisoft's Shadow of the Beast-style game wowed the critics on other formats, but how does it fare on the ST? Mark "careful with that axe, Ed" Patterson explores...

he plot of **Unreal**certainly won't
win Ubisoft any
prizes in the originality stakes: featuring a
Barbarian in a loin
cloth, a damsel in distress and the obligatory
dark lord, it seems to be little
short of an amalgamation of
the oldest story-lines in exis-

#### ANNOYING GAMEPLAY

As the Barbarian, you have to journey through several different lands, fighting dragons and wizards and avoiding the hazards inherent in each specific terrain. All this is depicted by some really smart graphics, but there's a problem.

This has to be one of the most severely difficult and frustrating games ever. It drove me to the point of belting the ST and snapping the disks in sheer frustration. The problem is that joystick skill is of next to no use to you: it's almost entirely a question of luck, and the only approach is to hit the fire button as quickly as you can and keep your fingers crossed. You also seem to take variable amounts of damage from the same object, so you never know whether you're going to survive the next hit or not.

Attractive graphics and nice effects

#### **PROS AND CONS**

It's frustrating
The controls are
unresponsive
Extremely difficult to
advance
Too much disk swapping
Offers no incentive to play

## UNREAL

On top of that, the game is played out on single screens with the Barbarian having to journey from left to right, rather than remaining central with the screen scrolling around

him. Because of this you're blind to ensuing hazards and it's all too easy to leave one screen and plummet down a hole on the next because you couldn't see it coming.

#### **ENERGY SAPPING**

For the most part you're simply required to hack apart every living thing you come across, but there are occasional trials to be overcome. There are platforms and rope swings which aren't too difficult to pass, but these usually come with an added hazard of some sort which resides on the far side of the screen and chucks energy-sapping objects at you.

There's a 3D sub-game between levels which has you careering across the world on the back of a dragon. The object behind these levels is to stay alive and collect bonus lives. Instructions flash up on the screen telling you when something worth collecting appears, or when to bank left or right, but everything happens so fast that you've missed the bonus, or collided with a hazard before you can read the message.

This game would look very appealing if you saw it as a rolling demo, but it really is almost unplayable. Leave it well alone.

Barbarians can't swim in this game, so a series of well-timed leaps is called for to avoid ending up in the drink.





This snowman comes at you fists flying: even your fire sword offers little resistance to this icy Titan.



Swing across the crevasse on the rope, avoiding the snowballs being hurled at you from the far side of the screen.

"Great graphics, spoilt by awful gameplay"

NAME: UNREAL COMPANY: UBISOFT CONTACT: 0252 860299

PRICE: £30.99
RELEASE DATE: APRIL
MIN MEMORY: 520K

GRAPHICS COCO
SOUND COCO
VALUE FOR MONEY COCO
PLAYABILITY COCOO

OVERALL 31%

#### STEP BY STEP



Power up your sword by striking the fire. Your combustible blade will burst into flame and it will do increased amounts of damage. This extra power only lasts for a limited time, though, so you need to use it sparingly.

Hit the snowballs with your sword to release crystals. These can be collected for bonus points: they can be jumped over if you want to save your sword power, but you usually end up hitting one of the flying lizards.

This wizard is easily dealt with, providing you time your jump right. Land just in front of him and chop his arm when he goes to cast a spell. If you touch him you bounce off and fall down the hole.





# PACFICISLANDS - THE SEQUEL TO TEAM YANKEE SELECTION OF THE SEQUEL TO TEAM YANKEE SELECTION OF THE SEQUEL TO TEAM YANKEE PACFICISLANDS - THE SEQUEL TO TEAM YANKEE SELECTION OF THE SECUEL TO TEAM YANKEE

#### The year is 1995 ...

Disaffected Renegade Soviet communists, backed by North Korea, have invaded the Pacific atoll of Yama Yama. Your tank platoon, returning from the Persian Gulf, is the closest American unit to the scene. The burden has fallen on you to liberate this vital secret communications out-post.

#### Pacific Islands is a hectic race against time. Unrivalled 3D

- Fast action, 3D real-time tank simulation using Empire's unique bit-mapped technology.
- Watch buildings explode as you make a direct strike.

#### **Battle Selection**

- All five islands on the Yama Yama atoll must be re-taken.
- You must decide how to attack each island.
- · Full mission briefings before each battle.

#### Tank Battles

- Test your steel in over thirty nerve-quenching battles.
- Liberate villages, destroy ammunitions dumps, disrupt jungle supply lines, defend bridges.

#### Military Hardware

- T72s, BMPs, Hughes 500 Helicopters and SA9 Gaskins.
- \$50,000,000 of equipment under your control.
- Infra-red imaging, laser range-finding. TOW missiles and DPICM artillery back-up.

#### Fund your Campaign

- Financial reward for destroying emeny installations.
- Fines imposed for collateral damage.

#### **Communications Facilities**

- · Satellite dishes, radar towers, radio aerials.
- Spot opposition 'scout' vehicles before they give your position away.

#### Unique Control

- Scrolling battle maps and updated status reports.
- Call up artillery and lay minefields.



THE SCREENINGTS ARE ONLY INTERNOT DID BE ALLUSTRATIVE OF THE GAME FALVAND NOT THE SCREEN GRAPHICS WHICH VARY CONSIDERABLY BETWEEN DIFFERENT FORMATS IN QUALITY AND APPEARANCE AND ARE SUBJECT TO THE COMMUTER SPECIFICATIONS SOME FEATURES MAY ALSO NOT BE AVAILABLE OFFENDING UPON THE COMMUTER SPECIFICATIONS.

4 THE STANNETTS. LAINDON NORTH TRADE CENTRE. BASILDON. ESSEX SS15 6DJ TEL No. (0268) 541212 FAX No. (0268) 541125

AVAILABLE FOR IBM PC &



 You must destroy all communications facilities as swiftly as possible. The longer you take, the more information the enemy have about your position and strength.

Simultaneous command of four tank units. View the battlefield from four perspectives.

Control 16 different vehicles at once through an elegant yet

 Cope with multipile objectives - can you destroy an airfield, support a convoy, and make a reconnaissance within 40 minutes?



- Purchase all your equipment.
- Is there enough time and money to repair your damaged tracks and give the crews some rest?





- Eight different types of fighting vehicles modelled so that you even see the rivets!
- MI Abrams, M2 Bradleys, M113 APCs, ITVs.
- © 1991 EMPIRE SOFTWARE, OXFORD DIGITAL ENTERPRISES. GAME DESIGN BY MYSTERY MACHINE. © 1987 PRESIDIO PRESS. ALL RIGHTS RESERVED.

### LAZER

#### SOFTWARE

#### FIRST FLOOR OFFICE, 16 LINDEN GARDENS, CHISWICK, LONDON W4 2EQ

Telephone: 081-747 9344

Fax: 081-995 1325





Hours of opening: Mon-Sat 10.00am - 6.00pm

3D Construction Kit       26.99         4D Sports Boxing       16.99         4D Sports Driving       16.99	Final Fight	NAM 1965 -	AL OFFER 1975 £6.99	RBI Baseball II	BUDGET TITLES 3D Pool
A320 A I R B U S23.99	Floor 1321.99			Robocop II15.99	Advanced Fruit Machine 6.9
Adams Family*15.99	Formula One Grand Prix * .23.99	COMBAT ACES	POWER UP	Robocop III	Afterburner
Advance Tennis16.99	Fuzzball15.99	Fighter Bomber, Gunship,	Altered Beast, Rainbow Island	Robozone	
Agony18.99	Gauntlet III*16.99	Falcon £19.99	X Out, Chase HQ, Turrican £17.99	Rocketeer	Arkanoid II
Air Support16.99	Geisha (18yrs only)16.99	L19.95	211.00	Rodland16.99	Axel Magic Hammer6.9
Alien Breed15.99	Godfather16.99			Rolling Ronny15.99	Barbarian II (Palace)6.9
Alien Storm16.99	Gods15.99	HOLLYWOOD	SOCCER MANIA		Batman Caped Crusader6.
Altered Destiny19.99	G LOC16.99	COLLECTIONS Roboson Charthusters II	Football Manager II, Gazza, Micro Soccer, Football	Rubicon16.99	Batman The Movie6.99
Amnios15.99	Gunship 2000*23.99	Robocop, Ghostbusters II, Indiana Jones, Batman,	Manager World Cup	Rugby World Cup16.99	Bubble Bobble6.99
Another World16.99	Heart of China27.99	£17.99	£9.99	Savage Empire19.99	Carrier Command7.99
ATAC*23.99	Heimdall 23.99			Search For The King19.99	Centerfold Squares 6.99
B-17 Flying Fortress23.99		RAINBOW COLLECTION	TNT 2	Shadow Sorceror17.99	
	Home Alone*16.99	Rainbow Island, Bubblr	Hydra, Skull and Crossbones,	Shadow Warrior15.99	Chase HQ6.99
Baby Jo	Hook*15.99	Bobble,	Hard Drivin 2, Badlands, Stun	Shuttle The Simulator 27.99	Chuckie Egg8.9
Barbarian II (Psynosis)16.99	Hudson Hawk*15.99	New Zealand Story	Runner	Siege Master*16.99	Chuckie Egg II8.99
Bards Tale III16.99	Hunter19.99	£12.99	19.99	Silent Service II23.99	Colossus Chess7.99
BAT II23.99	Indy Jones (Fate Atlantis) 18.99	2 HOT 2 HANDLE		Sim Ant*15.99	Continental Circus8.99
Battle Bound*16.99	James Pond 215.99	Shadow Warriors, Golden Axe,	QUSET FOR ADVENTURE		Crazy Cars6.99
Battle Command14.99	Jimmy White Snooker18.99	Super Off RD Racer, Total	Operation Stealth, Indy Jones	Sim Earth*16.99	Daily Double Racing6.99
Battle Isles19.99	Joe Montana Football*16.99	Recall	the Adventure, Mean Streets 21.99	Simpsons15.99	Daley ThompsonChall6.99
Battlechess14.99	John Madden Football*16.99	£17.99	21.00	Smash TV15.99	
Battlechess II	Kings Quest V26.99	THE SHIP A		Space 1889*16.99	Delux Strip Poker6.99
Big Run*15.99		MAGNUM 4 Afterburner, Double Dragon,	POWER PACK	SpaceAcell Borfs Revenge26.99	Double Dragon I or II8.99
	Kick Off II (Half Meg)12.99	Operation Wolf, Batman Caped	Xenon II, TV Sports Football,	Space Crusade15.99	Fast Food
BillElliotsNascarRac.*16.99	Kick Off II (One Meg)15.99	Crusader	Bloodwych, Lombard Rally	Space Gun15.99	Flood8.99
Birds of Prey (Hawk)23.99	Knightmare19.99	£16.99	14.99	Space Quest IV26.99	Forgotten Worlds6.99
Black Crypt16.99	Knight Of The Sky23.99				Gauntlet II6.99
Boston Bomb Club16.99	Last Ninja III15.99	AIRSEA SUPREMACY		Special Forces23.99	
Bonanza Bros16.99	Leander18.99	Silent Service, F15 Strike	MIND GAMES	Star Flight II16.99	Ghouls and Ghosts6.99
Cardiaxx16.99	Leisure Suit Larry V26.99	Eagle, Gunship, Carrier	Austerlitz, Waterloo, Conflict In Europe	Steve McQueen16.99	Hitchhikers Guide8.99
Cardinal of the Kremlin*16.99	Lemmings	Command, P47	£14.99	Strike Fleet16.99	IK+6.99
Celtic Legend21.99	Lemmings Data Disk16.99	£19.99	2.7.00	Super Space Invaders16.99	Jet Set Willie8.99
				Suspicious Cargo16.99	Last Ninja II6.99
Centurion	Lemmings Stand Alone16.99	MAX	FLIGHT COMMAND	Swap16.99	Leather Goddess8.99
Challenge Golf16.99	Lord Of The Rings16.99	Turrican II, Swiv, Nightshift, ST Dragon	Eliminator, Strike Eagle	Switch Blade II15.99	Lotus Esprit6.99
Chaos Engine16.99	Lotus Esprit II15.99	£19.99	Harrier, Lancaster, Sky Fox, Sky Chase	Terminator II	
Charge of the Light Brigade17.99	Lure Of The Temptress* 16.99	215.00	£12.99		Manic Minor8.99
Chintos Revenge*15.99	Maddog Williams21.99			Test Drive III	Moonwalker6.99
Conan the Cimmerian19.99	Magic Pockets16.99	CHART ATTACK	COMPUTER HITS VOLUME 2	The Adven.Of Robin Hood.16.99	New Zealand Story6.99
Covert Action*23.99	Manchester United Europe 15.99	Lotus Esprit, Venus, James	Tetris, Joe Blade, Golden Path.	The Godfather20.99	Ninja Warrior8.99
Cruise For The Corpse16.99	Maupiti Island*16.99	Pond, Ghouls & Ghosts	Black Shadow	Their Finest Hour19.99	North And South6.99
Cyber Fight15.99	Mega Lo Mania*19.99	£18.99	98.32	TheirFinestHrMissionDisk* 12.99	Operation Thunderbolt .6.99
Daemonsgate16.99	Mega Twins16.99			The Manager16.99	Operation Wolf6.99
		NINJA COLLECTION	TOP LEAGUE	Thunderhawk17.99	
Death Bringer16.99	Microprose Golf23.99	Shadow Warriors, Dragon	Speedball II, Rick Dangerous	Tip Off15.99	Outrun6.99
Deuterous19.99	Midwinter II23.99	Ninja	II, TV Sports Football,		Phantasy World Dizzy 6.99
Disciples of Steel23.99	Might and Magic III*21.99	Double Dragon	Midwinter, Falcon	Toki15.99	Predator6.99
D. Dragon 3 The Rosetta16.99	Monkey Island16.99	£14.99	£19.99	Turbo Charge*16.99	RAC Lombard Rally6.99
Dragons Lair26.99	Monkey Island II*17.99			Turtles Arcade*18.99	Rambo 36.99
Dragons Lair II Time Warp.26.99	Moonbase*22.99	4 WHEEL DRIVE	BOARD GENIUS Scrabble, Cluedo Master	TV Sports Boxing18.99	Red Heat6.99
Dune*16.99	Moonstone*21.99	Lotus Esprit, Celica GT Rally,	Scrabble, Cluedo Master Detective, Risk - The World	Twilight 200023.99	
Eco Quest	Myth*15.99	Combo Racer, Team Suzuki	Conquest Game	Ultima VI*20.99	Renegade6.99
		£18.99	£16.99	Utopia19.99	Robocop6.99
Elf	Navy Seals15.99				R Type6.99
Elvira Mistress Of Dark.II23.99	Outrun Europa16.99	QUEST AND GLORY	FOOTBALL CRAZY	Vengence of Excalibur18.99	Shinobi8.99
Epic*15.99	Pang15.99	Cadaver, Midwinter, Ironlord.	Kick Off 2, Final Whistle,	Video Kid15.99	Stunt Car Racer7.99
Eye Of The Beholder 18.99	Paper Boy II16.99	Bloodwych	Player Manager, Also includes	Volfied*21.99	
Eye Of The Beholder II*20.99	Pegasus16.99	19.99	Italy 1990 FREE.	Vroom16.99	Silkworm6.99
Eye Of The Storm*19.99	Pitfighter15.99		£15.99	Wild Wheels15.99	Switchblade6.99
Exile16.99	Pools Of Darkness21.99			Wiz Kid14.99	Thunderblade6.99
F15 Strike Eagle II23.99	Populous II20.99		COLLECTION uel, Forgotten Worlds, Ghouls &	Wolf Child	Treasure Island Dizzy 4.99
F19 Stealth Fighter19.99	Powermonger	Ghosts Dynasty War	irs, Led Storm, Strider	World Class Cricket 19.99	TV Sports Football (US)7.99
			8.99	World Class Ruby16.99	Untouchables6.99
F29 Retaliator15.99	Powermonger Data Disk11.99			Wrath Of The Demon19.99	Vigilante6.99
F117A*21.99	Railroad Tycoon23.99	BIG	BOX	WWF15.99	
Fantastic Voyage16.99			nage Queen, Bubble Plus, Tin Tin,	WWF15.99	Worldclass Leaderboard6.9
			Egg, Jumping Jackson, Bo Bo,		Wizball6.99
*At the time of printing these gam	es were not available, but will be		tages		Zenon8.99
*At the time of printing these gam despatched to you	on release date.	Ele	6.99		
Order Form					
				Expiry Date:	EW MAY 92
Please charge my Access/Visa Car	d no.:				LIT MAT SE
		D.I	Customers Signature :		
Computer Titles		Price			
			Name	Date	
			Address		
			***************************************		
				Tel	
	Total amount enclose	d			

## KNIGHTS OF THE SKY

After all the falcons, stealth fighters and gunships, MicroProse is this time turning its attention to the oldest of planes. Paul Presley straps on his goggles

s far as planes are concerned, if it doesn't have an afterburner switch I'm not interested. If you were to make me

choose between a plane with an engine capable of roasting a pigeon in mid-flight or a rickety wooden propeller, I'd take the portable barbecue any time. At least I would have done before *Knights Of The Sky* came along.

Giving you the option to fly in almost any of the World War I bi-planes, MicroProse's latest flight sim combines all of the best aspects of its previous titles and adapts them perfectly to the era.

As far as flying goes, the WWI bi-planes are pretty

"A refreshing change from the usual jet-burnt flight sims"

NAME: KNIGHTS OF THE SKY COMPANY: MICROPROSE CONTACT: 0666 504326

PRICE: £34.99
RELEASE DATE: NOW
MIN MEMORY: 520K

OVERALL

89%

tricky to control. This is by no means MicroProse's fault and it doesn't take anything

away from the game: it's just an accurate representation of the planes themselves. Indeed, half the challenge is trying to keep the tricky

blighters up in the air, while defending yourself against the hail of bullets coming in from the enemy.

The graphics, on the other hand, could be improved on. There's nothing really wrong with the overall look of the game, it's just that there's no real scenery to speak of (every good WWI film that I've ever seen always has a shot of a fighter swooping in on the enemy at a ridiculously low height – oh to do that in a flight sim) and the external viewpoints could do with a bit of an overhaul.

However, Knights Of The Sky is one of the best 'alternative' simulators around, from the jam-packed manual to the superb 3D graphics. You could do far worse than freeing yourself from the usual

dangers of missiles up the exhaust pipe to try the all-new dangers on offer in the skies above the trenches. Let's face it, if you're going to be shot out of the sky, who would you rather did the shooting? The famous Red Baron, sneering at you as you go, or just some average fighter jock wearing a mask, talking about bogeys?

Excellent graphics

Very authentic to the era

Long-term appeal

#### PROS AND CONS

Bi-planes are very tricky to fly External views could be better positioned Lack of scenery All cockpits look the same in Knights Of The Sky, no matter what plane you fly. The good news is that the actual instruments are authentic for the time.



There are a limited number of planes on offer. One thing you can't do is fly German planes, so there's always the chance you'll run into the Red Baron.



Because of the lack of decent sight from inside the plane, you can switch to one of the fixed external viewpoints.

#### BUYERS GUIDE

How does Knights Of The Sky compare with other flight sims? Our at-a-glance chart shows you how well we think it does.

	Gra	Sou	Rea	Eas	Exc	Overall
1 Falcon	9	8	8	7	9	92%
2 F15 Strike Eagle II	7	7	9	9	7	90%
3 F19 Stealth Fighter	7	7	9	9	7	89%
4 Knights Of The Sky	7	7	9	8	8	89%
5 Flight Of The Intruder	5	5	8	4	4	79%

Key: Gra = Graphics, Sou = Sound, Rea = Realism, Eas = Ease of use, Exc = Excitement




NAME: RACE DRIVIN'
COMPANY: DOMARK
CONTACT: 081 780 2222

PRICE: £29.99
RELEASE DATE: NOW
MIN MEMORY: 520K

GRAPHICS
SOUND
VALUE FOR MONEY
PLAYABILITY
GRAPHICS
GRAPH

OVERALL 80%



The most fearsome of the new stunts has to be the corkscrew. A razor-thin strip of road leaves the ground and twists through 720°. Keep your speed up on this one or even the seatbelt won't save you.



There are three courses to choose from, all of which are shown at the start of the game.



There are also three cars on offer, the roadster, the speedster and the stunt car.

## RACE DRIVIN'

What better way to relax after a hard day's work than to take the car out for a spin – or a roll, or a corkscrew? Paul Presley gets behind the driver's seat of Domark's latest

uestion: What goes 'Screech, screech, boom. Screech, screech, boom'? Answer: An average game of Race Drivin', Domark's 'official' sequel to the arcade hit of the late 80s. When you consider that this is a driving 'simulator' as opposed to a driving 'game' (such as Outrun and Lotus II), you'd expect it to be difficult, but the problem is that the controls don't make any allowances for those of us

who don't drive. It's hard to describe how best to handle it: suffice to say, treat this is a simulator instead of an arcade game and you should be okay (in other words, try not to take corners at 200mph and don't sling the wheel from one side to the other).

#### **VALUE FOR MONEY**

Controls aside, though, *Race Drivin'* does offer some genuine thrills and spills, and it certainly offers good value for

money. Thanks to the inclusion of the original tracks from *Hard Drivin'*, you're essentially getting two games for the price of one. Add to that the inclusion of two new cars (both of which really do handle differently, rather than just being different paint jobs), the relatively unimpressive Autocross track and the mind-boggling Super Stunt Track and you're getting a game that's going to last for quite a while.

This is very much a 'specialist' product. It's not going to appeal to everyone – and people who are happiest racing from San Francisco to Miami in a gleaming red Ferrari with a beautiful blonde in the passenger seat, are probably going to shun it. Still, the arcade version does have a rather large following: if

Faithful to the arcade version

Surprisingly good graphics Inclusion of the Hard Drivin' courses

#### **PROS AND CONS**

Very difficult controls

The Autocross course is a

waste of time

you're a fan who's after an accurate conversion you won't be overly disappointed, even if it does lack a steering wheel, gearbox and ignition key.



One of the stunts from Hard Drivin' is the raised bridge. Hit it at around 60-90mph and you should make a safe landing.

#### BUYERS GUIDE

How does Race Drivin' compare with other games of its kind? Our table below gives you an idea of how we feel it stands up to the competition.

Gra	Sou	Rea	Eas	Exc	Overall
8	8	3	9	9	90%
9	5	8	7	7	87%
7	6	7	7	7	82%
7	7	8	4	6	80%
7	6	8	4	5	78%
	8	8 8 9 5 7 6 7 7	8 8 3 9 5 8 7 6 7 7 7 8	8 8 3 9 9 5 8 7 7 6 7 7 7 7 8 4	8 8 3 9 9 9 5 8 7 7 7 6 7 7 7 7 7 8 4 6

Key: Gra = Graphics, Sou = Sound, Rea = Realism, Eas = Ease of use, Exc = Excitement

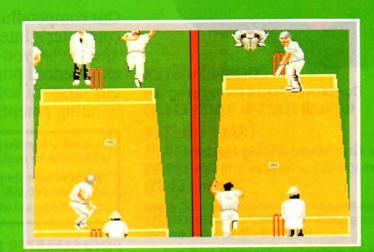
## Ian Botham's CRICKET


AVAILABLE FOR ATARI ST AMIGA & PC

Test your skills in this superb, action-packed cricket simulation designed by cricket enthusiasts, for cricket enthusiasts.

- Play a one-day Test Match. Choose the length of game.
- Two player mode or challenge the computer.
- Television camera views with action replay.
- Superb graphics and sound.
- Contend with the effects of wind direction and temperature.
- Features all the current international teams

  No two matches ever the same!







COURSEMASTER









#### Tel 0257 276800 AMERICA

Main office & 24 hour order line

Fax 0257 274753 Help desk 0490 3284

Weekdays 3-4pm

Overseas orders please add £5.00. All prices include P+P and VAT.

#### WITH Intraset Ltd

Our compendium of gaming software uses your computer's intelligence and logic to predict winners and advise you on strategy. Whether you're an experienced punter or a novice, with a little time and our range of software, you can maximise your winning potential.

'A licence to print money' Mr FC Hammond of Essex who won nearly £10,000 in 16 weeks

'We have won many thousands' Mr PE Roberts of Dorset who so far has won more than £46,000

\*Copies of these and other endorsements from actual customers are available on request.

#### for both FLATS or JUMPS £24.95 TRACKMASTER

Our proven horse racing program

TRACKMASTER
The Greyhound Racing Tipster £19.95
Coursemaster & Trackmaster Twin Pack £39.95
(Saving £4.95)

Using simple information from the racing card in daily papers or the racing papers, COURSEMASTER and TRACKMASTER will predict with consistent accuracy.

The winner is predicted as well as second and third places for tricasts. The programs also mention attractive long shots, recommend types of bets and most importantly warn when not to bet

Successful betting extends beyond merely picking the winners and COURSEMASTER and TRACKMASTER will assist in managing your bets. They work out your winnings on the most popular types of bet including SINGLES, DOUBLES, PATENT, YANKEE, CANADIAN, print out your betting slips, and even maintain your betting bank account. SYSTEM BETS will regularly provide a system for MAJOR WINS with small stakes – try it and surprise yourself.

#### COMPETITION Details and rules

Our company likes to see people winning, which is why we're running our fabulous 'Win a pc competition'. With every purchase you make, you will automatically be entered into the draw. You can also enter for free by sending a postcard to INTRASET.

1st prize – PC NT286 Colour
2nd prize – Complete set of Intraset Business and Gaming
Software 3rd prize – Complete set of Intraset Gaming
Software 5 runners up will each win their choice of one

Intraset's decision will be final on all matters.
Send an SAE for list of winners.
Draw dates 28/2/92 and 28/9/92

#### SPECIAL OFFER

POOLSMASTER and COURSEMASTER together for £44.95 (Saving £4.95.)

Our complete gaming suite: £110.00
POOLSMASTER (British & Australian),
PERM-MASTER, SPOT-THE-BALL,
COURSEMASTER, TRACKMASTER

Intraset Ltd

Send an SAE for full catalogue

#### **POOLSMASTER** British or

Australian £24.95 each.
Poolsmaster British and Australian £44.95 (Saving £4.95)

#### The Football Pools Predictors

Developed after years of detailed study, POOLSMASTER uses a unique scientific formula to predict Home, Aways and Draws. The FORM PREDICTION option analyzes result possibilities with amazing accuracy. The unique indexing system allows for quick entry of fixtures and results, and updates itself season after season so there is no need to buy a new copy each year. Poolsmaster also contains a unique coupon number sequence predictor.

Together, both Poolsmaster editions cover all British league and cup matches and the Australian league.

#### PERM-MASTER £19.95 The perfect companion for Poolsmaster

Designed for users of PERM systems, PERM-MASTER ends the agony of checking by doing it for you. It comes complete with several of the top perms built in but you can also create your own with the unique PERM EDITOR and PERM CALCULATOR features. PERM-MASTER is fast and easy to use and can be used for most block and single line perms.

Additional discs of top perms are available at £14.95 each.

#### SPOT-THE-BALL £17.95

There is no more need for counting 'x's or using messy rubber stamps. Simply tell your computer where you think the ball is using the screen template provided. It will give you a print-out of up to 540 micro-fine crosses in your chosen shape or it can chose at random for you. SPOT-THE-BALL learns week after week and builds up a database of results for the SEQUENCE PREDICTOR OPTION.

#### GUIDE TO POOLS AND PERMS £14.95

#### The definitive guide to Pools permutations and betting systems

Written by the experts responsible for our successful software range. Master the fine art of prediction by reading this fascinating in-depth explanation of betting systems and perms. Plan a campaign for that elusive big win and use this books' tips on selecting the best matches and races and how to use perms to maximum effect on Pools, Horses and Dogs.

#### INTEREST-FREE CREDIT

Spend over £80 and spread the cost at no extra charge! (Cheque purchases only.)
Simply divide your order by 4 and send us 4 cheques each with your name and address and cheque guarantee number: Date the first cheque with today's date and post-date each of the other cheques by one month ie. 1/5/91, 1/6/91 etc.
We will then hold each cheque until it is due.

All programs available for IBM/PC & compatibles, all Amstrad PC's, Amstrad PCWs, Atari, Amiga and CPC 6128. Coursemaster, Poolsmaster British and Trackmaster are also available for all Amstrad CPC's, all Spectrums and C64 & 128.

Send cheques or postal orders to INTRASET LTD Dept:STREV FREEPOST, 10 Woodside Avenue, Clayton-Le-Woods, Chorley, Lancs. PR6 7BR.

Phone or Fax for lightning service. All major credit cards accepted.

## WORLD CLASS RUGBY – FIVE NATIONS EDITION

After the World Cup, came the Five Nations Championship, and Audiogenic is making sure there are computer games to match: Tony Dillon tries out their latest

ith the possible exception of football, rugby must rate as the national sport, particularly with the television coverage it's received over the last few months. Until now, though, there have been very few decent rugby computer games. Audiogenic's World Class Rugby, and the new Five Nations Edi-

tion of that game, are

changing all that. World Class Rugby puts you in a player/manager situation, in charge of one of the international teams, or England by default. Once in place, you can take on any of the international teams in a friendly situation, or you can take your place in the Championships. This is where this version differs from the original: you can now choose between playing in the World Cup or the Five Nations Championships.

#### VITAL STATISTICS

Your managerial role is short but sweet. All your options are on a tree of menus that allow you to alter team details – from who's playing to how well they play, as well

> Fast, smooth scrolling Responsive controls Wide choice of options Two-player option

#### PROS AND CONS

Tackles are hard to control Scrums are a bit of a joystick wrecker Not enough teams for a lasting game as all the game features – such as the style of replay, weather details and strength of the computer player.

Team control is very simple. Your players are shown as a list, with their main statis-

tics - weight, speed, catching and kicking ability - displayed as slider bars. To change the statistics of any player, click on the bar for that player and drag

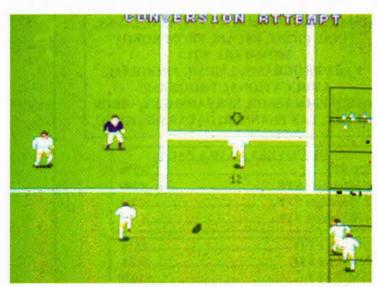
it to the power you want. While it is possible to make your entire team full strength, be warned that the computer does adjust its own players' strength accordingly.

#### IN PERSPECTIVE

You can view the screen from above, *Kick Off*-style: the camera hovers 100 metres or so above the pitch, so all the players are viewed from above, and the action scrolls around a pitch 12 times the size of the screen. The box scanner in the corner of the screen tells you where all your players are, and helps you pass the ball to areas you can't see on screen.

From here you can also view from blimp mode: you're still watching the action from above, only much higher so the players are smaller but you can see more of the pitch. There are also two 3D views, both normal and blimp, and these add a tilt to the playing area to give the impression you are looking along the pitch.

Rugby incorporates a huge variety of possible moves, and thankfully Audiogenic hasn't tried to emulate them all. What they have done is to take another leaf from Anco's book and come up with an intelligent control method. Pressing the fire button and choosing directions can have all sorts of effects, depending on what you are currently doing. For example, running



Attempting a conversion. It's never as hard as it looks, really. All you have to do is line up the crosshairs and away you go.

"Rugby gets the Kick Off Touch!"

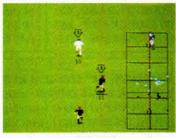
NAME: WORLD CLASS RUGBY COMPANY: AUDIOGENIC CONTACT: 081 424 2244

PRICE: £29.99
RELEASE DATE: MARCH
MIN MEMORY: N/A

GRAPHICS © © © © © © SOUND © © © © © © © © PLAYABILITY

0VERALL 82%

up the pitch and pressing fire will pass the ball in a direction of your choice, whereas running near the try zone and pressing fire results in your player taking a flying leap over the score line. When you first read through the instructions, this seems very confusing, but once you get playing, you'll find that it's a very comfortable system.



A solo run upfield. The marker above the players' heads denotes which player is currently under control.



Entering a scrum, it's all for one and one for all. Waggle your joystick furiously and you may gain possession of the ball.



A try, masterfully taken. The rugby equivalent of a goal, it counts if dropped or placed anywhere in the end zone.

#### CASTLESOFT

INCREDIBLE DEALS ON ATARI STE'S

FREEBIE PACK

(INCLUDED WITH EVERY ATARI STE) QUALITY:

40 CAPACITY LOCKABLE DISK BOX, MOUSE MAT, MOUSE HOLDER, DISK CLEANER AND JOYSTICK !! PLUS:

(WITH EVERY DISCOVERY PACK) GAMES (INCLUDES SIM CITY, NINE LIVES, FINAL FIGHT, ESCAPE FROM ROBOT MONSTERS, ETC)

3 ART PROGRAMS, 1 MUSIC PROGRAM, 5 EDUCATIONAL PROGRAMS WORD PROCESSOR, SPREADSHEET, VIRUS KILLER, TAX PLANNER, DATABASE, BASIC.

#### DISCOVERY EXTRA PACK

520 STE	£279
1 Megabyte STE	£299
2 Megabyte STE	£349
520 STE 1 Megabyte STE 2 Megabyte STE 4 Megabyte STE	£399

MEGA 1 STE	£575
MEGA 2 STE	£685
MEGA 2 STE	£1030

SIMMS UPGRADES 1/2 MEG UPGRADE £20 2 MEG. UPGRADE £69 4 MEG UPGRADE £129 40 cap.lock.3.5" disk box £5 80 cap.lock. 3.4" disk box £7 10 3.5" DS/DD 135tpi £6.50 3.5" disk cleaner.....£3.50

#### MONITORS

SAMSUNG 14" MEDIUM RESOLUTION COLOUR TV/MONITOR (with leads) £169 ATARI MONO SM144 (with leads) PHILLIPS 8833 MK11 (with leads) £239

CITIZEN SWIFT 224 COLOUR PRINTER £235 ATONCE 386sx EMULATOR £299 PRINTER STAND £8 MOUSE HOLDER £2 MOUSE MAT (HIGH QUALITY) £3 MONITOR PLINTH (WITH SHELF) £30 10 WATT POWER STEREO SPEAKERS £15 SCART MONITOR LEADS £9 PRINTER LEADS £6 **EXTENSION LEADS £4.70** 

ART TUTOR: LEARN TO DRAW WITH FULLY INTERACTIVE SUITE OF 11 TUTORIALS (ANIMALS, DESIGN, CARTOON, HUMANS, ETC), NOW WITH PAINT PROGRAM..ONLY £25

PLEASE ADD £6.50 FOR 48 HOUR CARRIAGE ON ITEMS OVER £130. PRICES INCLUDE VAT. MIN. ORDER £10 FRIENDLY, QUALIFIED STAFF: HELPLINE

#### CASTLESOFT.

LEVENMOUTH BUSINELL CENTRE, RIVERSIDE ROAD, LEVEN, FIFE KY8 4LT TEL.0333 421243



### Bare Necessities For Those Simple Things In Life

214 " × 40 0	05.05
3½ " x 40 Cap 3½ " x 80 Cap 3½ " x 100 Cap 3½ " x 80 Banx Box	\$5,95 \$6,95 \$7,95 \$9,95
Mouse Mats.  6mm Various Colours 4mm PVC Uner Mouse Holders	£3.95 £4.95 £3.95
Dust Covers  Amiga 500 Amiga 1500, 2000 Atari Universal PC 80 column Printer Monitor	\$3.95 \$4.95 \$3.95 \$5.95 \$4.95 \$5.95
Cleaning Kits 3½ "Disk 5¼ Disk Multi purpose	63.95 63.95 65.95
Printer Stand, Tray Printer Stand Paper Holder 12" x9.5" Paper Holder 19" x12" Sheet Holder Monitor Stands Parallel Cable Coloured Lables 100 per Coloured Lables 1000 per	\$8.95 \$5,95 \$12.95 \$14.95 \$4.95 \$11.65 \$4.95 r Pack \$1.00 er Roll \$7.95
Blank Disks Certified & Guaranteed (1 for 1)	£0.40

Selkosha SP1900 Plus £125.00

#### Printers

52 Mb Scsl, 9ms, 64k Cache £254.00 **Hard Drives** 80 Mb Scsl, 9ms, 64k Cache £215.00 105 Mb Scsl, 9ms, 64k Cache £372.00 120 Mb Scsl, 3.7ms, 256k Cache 240 Mb Scsl, 3.7ms, 256k Cache £430.00 £684.00

> All drives come with 2 years manufacturers warranty

All drives bought with Atarl Kits come pre formatted, fully assembled, ready to use

Hard Disk Kit (No Drive) Kit + 52 Mb Drive Kit + 80 Mb Drive £495.00 Kit + 105 Mb Drive Kit + 120 Mb Drive £925.00 Kit + 240 Mb Drive £1,069

#### Xtra-Ram Delive


Unpopulated 1/2 Megabyte 2 Megabytes 4 Megabytes

€64.99 £109.99 £179.99

For Further Information Please Phone

All Prices Are inclusive Of VAT.

The first puzzle occurs in the music room. There are two keys, one of which is in the piano. The only way to get it is to climb inside, but if you drink the shrinking potion you can't reach it. There are several chairs dancing around the room though maybe they'll come in handy.





### WONDERLAND

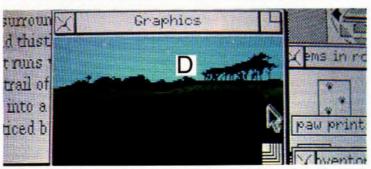
Alice in Wonderland is one of the classic English novels, and it's as popular today as ever. Now the book has undergone a major change. Mark Patterson embarks on a revolutionary adventure...

agnetic Scrolls has been at the forefront of adventure gaming for several years now. Following early successes such as *The Pawn* and *Fish*, they came under the wing of Virgin, where they've been beavering away on a system that they believe will change the face of adventure games.

The system is called Magnetic Windows. It works by breaking the game into separate parts for the text, graphics, compass, maps, inventory and room contents, to represent as much of the game's world as possible,

while making it manageable for the player. The text window contains the information rele-

vant to the plot, as well as location descriptions, dialogue and command cursors for typed commands. The inventory and room contents windows are icon-based and use a click-and-drag system. So if you want to pick something up you click on the object in the contents window, then drag it to the inventory. This also makes it easier to keep track of items.



Alice can talk to Emily, her sister, but if you waste too much time you'll miss the rabbit and that means game over.

#### **PULL-DOWN WINDOWS**

Exits are also easily located. All the routes that are open to you are highlighted in the compass window and all you have to do is click on the one that pertains to you. The map is another useful window: it's important to keep track of where you've been, and this is the way to do it. Each time you visit a location it maps your route and places an icon down that's relevant to the location you're in, so if you've found a particular object, the icon will represent that.

To make things even simpler there's a series of pull-down windows. When you activate the verbs window you get a list of available actions and the objects you can perform them on. The final window is graphics. In some ways this is both the most essential. and the worst part. The graphics throughout the game range from good to stunning and set the atmosphere for the game, but unfortunately they can also take quite a while to load in. If the graphics are too much, the window can always be closed.

As neat as it is, the control system is nowhere near as important as the plot, which is the element that's most likely to suffer in translation. Wonderland has most of the book's characters, such as

## SIDE INFO

Lewis Carroll was born Charles Lutwidge Dodgson in 1832. His chosen profession was mathematics, which led him to become a lecturer in mathematics at Christ Church, Oxford.

From there he was ordained as a deacon, although he didn't pursue this career. His writings were based on mathematical illogic and paradox, which created bizarre worlds such as the one Alice inhabits, and the Hunting Of The

Snark, which has recently been converted to a play in London's West End.

Good plot
Excellent command system
Smart graphics

#### PROS AND CONS

Slow loading of some graphics

the rabbit, Queen of Hearts, the caterpillar, the mad hatter and the March hare. For the most part the plot matches the book almost page for

#### STEP BY STEP



Alice starts her adventure as it began in the book, lazing by a river. The only difference in the game is that this is where you set up your windows. You can hang around and wait for the rabbit to appear, but you're best off going to...

...the wood.
Take the pear and, in a flash of light, it turns into a lantern. If you wait here the rabbit will appear. Follow it straight away or you'll never find its hole and your adventure will be over.





After plunging down the rabbit hole, Alice encounters a glass table, complete with potion on top.
There's also a very small door, which the rabbit went through. Wonder what's supposed to happen next?

page, although alterations have been made to incorporate the puzzles.

#### PROMPT AND CIRCUM-STANCE

The problems you're faced with all have logical solutions and can often be solved with a good knowledge of the

hopelessly lost, there's a rather nifty help system to bail you out. Select the topic you want and you're presented with several levels of help, starting with cryptic and ending with the answer.

Naturally you're asked whether or not you want more detailed assistance.



Usually a prompt is good enough. I rarely had to rely on the ST to give me an answer to a dilemma.

There are four double-sided disks in total, plus a voucher so you can send for a single disk set at an extra £3. Surprisingly, there isn't a large amount of disk swapping, apart from when you enter a new stage of the game. Wonderland will run on a half-meg machine, but the music and a few graphics have been cut to make it fit.

This is one of the most absorbing and playable adventures I've seen. The plot is true to the book, the puzzles are manageable and there's very little need for the keyboard. There's little to fault it, apart from the subject matter which some people may find a little off-putting. Apart from that, this is a must buy.

**NSIDE INFO** 

Wonderland boasts a neat text editing system. If you incorrectly enter a command you can scroll back through the text, highlight the offending spelling or instruction, type over it, and enter the correct command. All this, plus the windows system, is strongly reminiscent of the Apple Macintosh, which is designed to be almost idiot-proof. If that was Magnetic Scrolls' intention, then they've done a good job.

"A magnificent debut for this new adventure system"

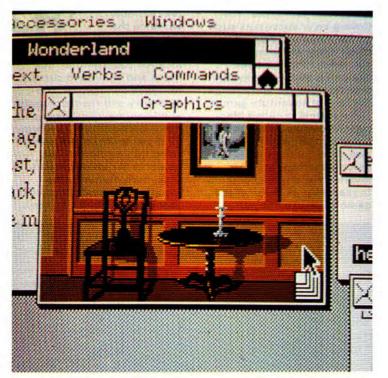
NAME: WONDERLAND COMPANY COMPANY: VIRGIN/ MAGNETIC SCROLLS CONTACT: 081 727 8070

PRICE: £29.99
RELEASE DATE: NOW
MIN MEMORY: 512K


94<sup>%</sup>



The layout of the windows can be saved to disk, so you don't have to reposition them everytime you load the game.



There's a long drop in the rabbit hole. Fortunately, there's a pile of leaves to break Alice's fall. Search them and you'll find a key.



#### **DAªTASCAN**

#### Pro Plus

#### THE scanner for your Atari ST

#### DaataScan Pro Plus

A superb high quality image capture package compatible with all Atari ST's. Scan images from magazines, books, photos, etc. for use with DTP and ART applications.

- 100-400 dpi resolutions.
- · 64 grey levels.
- B/W text mode.
- 3 halftone photo modes.

#### Scanner:

Supplied with a high speed interface cartridge, which plugs into the parallel port, and a dedicated, regulated power supply.

#### **AMIGA ACTION 90%**

Superb strategy product, the game has been very well thought out and is delivered with

... a superb game."

#### ST ACTION 92%

The screens are beautifully drawn, the presentation is excellent . . . you won't have more fun with a strategy/simulation game anywhere!"

#### **C.U. AMIGA 89%**

evil Morgoth, Lord of Chaos,

BOSTON BOMB CLUB

witty and ingenious.

dilmarils DAZE MARKETING LTD. DAGMAR HOUSE, 12 OLD STREET, LONDON EC2V OAB.

OUT: MID APRIL, ST-AMIGA-PC

Customise your own team of Heroes to find the four magic crystals of harmony and save the land of Arborea from the clutches of the

"Beautifully drawn, Arborea exists at once within your imagination you could play it for years and still enjoy the challer

Arcade, puzzling and strategy fun as you search for a long lost

glued to the screen trying to solve the brain-taxing problems

to create the ancestors of today's puzzle game . . . "Boston Bomb club is a treat . . . " ZERO 85%.

A Group of mad scientists meet in a nineteeenth century Boston bar

"A fiendishly difficult but thoroughly enjoyable bit of brainteasing

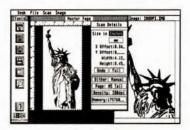
Stunning graphics, slick animation and sound effects, mesmerising and thoroughly enjoyable to play, this one is really special!" **AMIGA POWER 86%** 





#### DaataScan Professional 2.40

Image capture software package supplied with the DaataScan hand scanner.



Software screen shot

#### Features:

- 100% machine code STE compatible.
- · Saves in IMG, DEGAS & TIFF file formats.
- Runs in high and medium resolutions.
- · GDOS printer support with print scaling.

#### Scanning & Editing:

- · Real-time scanning display.
- · Variable scan page size.
- Rotate, flip, invert and crop.
- · Zoom with pixel editing.

FREE Colour modifier software included.

( Also available DaataScan Pro A4



Colour-In image

Line art scan

#### Calamus DTP 1.09N

design package available for

publishing solution



£139.95



All prices include VAT and postage.



C.II. AMIGA 84%



CREDIT CARD HOTLINE 0234 84 33 55





Pandaal Marketing Ltd 44 Singer Way, Kempston, Bedford MK42 7AF



ndian gold-mine . . . all with a wild west theme! Addictiveness and long-lasting appeal . . . will keep you completely AMIGA ACTION

> The most comprehensive page the Atari ST.

The ultimate

(Calamus SL phone )



## V F M

From playing God to playing football, ST Review gives you the lowdown on what's hot and what's not in this month's crop of Budget label releases

## POPULOUS/ SIM CITY PACK

#### Infogrames PRICE: £29.99

'God sims' have been pretty big news over the last two years, and this pack unites two of the biggest.

Sim City, originally released by Maxis, casts you as an urban God. The object is to create a city, complete with factories, power stations, stadia, ports, roadways, police force, fire department and a stable economy.

The game requires you to develop two skills: those of a civic planner and an accountant. Finance is the single most important element: the city's income comes from its people, and you have to budget carefully. The police and fire departments need regular funding, roads need repairing and buildings need, well, building. If you run low on cash, the only way to top up your funds is to tax the hell out of the people. Just like real life!


**Populous**, on the other hand, pits you head-to-head with another God, and your objective is simply to wipe out all of your rival's people in a series of spectacular natural disasters.

Both parties start the game with a small amount of uneven land and a handful of people. The first step is to command them to build. Once they have a roof over their heads they can reproduce: as your population grows, so does your power.

Your arsenal consists of floods, earthquakes, bottomless swamps, volcanoes, Armageddon (which instructs everyone to seek and attempt to destroy the enemy), and knight, which converts a mild-mannered human into a rampaging tin death machine.

You can use combinations of attack mechanisms: you could, for example, earthquake an area, then swamp the remaining land, a kind of heavenly low-blow.

Sim City is one of those games that's a must for all collections, and while Populous is heavily out of date compared to its sequel, this compilation is well worth picking up.



Sim City: a brilliant combination of gameplay and intellectual stimulus.

#### RATING 80%

Populous: the grand-daddy of the so-called God sims.



### AWARD WINNERS

#### Empire PRICE: £25.99

This new compilation from Empire is a real mixture, covering everything from volcanoes to football.

The first is Space Ace from Readysoft, and it comes on a whopping four disks. Like its predecessor, Dragon's Lair, it's a conversion of a Don Bluth laser disk coin-op. The object of the game is to defeat the villain Borf, who has kidnapped your girlfriend and seized control of the Infanto ray, which reduces people to children. Despite the impressive cartoon-style graphics, the gameplay is a real let-down. The joystick combinations before you leap into action take so long that, by the time you've got to grips with them, disaster has already struck. An attractive game, with little to offer in the gameplay stakes.

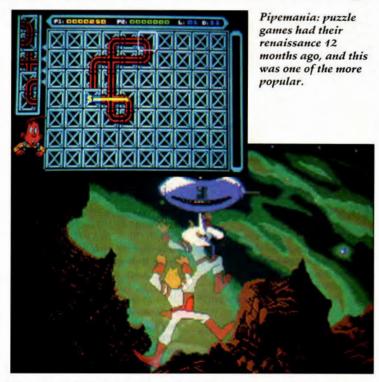
Next is *Kick Off 2*, Anco's follow-up to the highly successful *Kick Off*, the game that revolutionised computer football sims. Despite the small graphics, this is an extremely playable game, at its best in two-player mode.

**Populous** is the next offering: see the review of the **Sim City/Populous** Pack.

Last, but not least, is *Pipe-mania*, an addictive puzzle game. The idea is to build a pipeline from a number of random pieces. As you're laying it, it starts filling up with liquid from the far end. If you've laid enough connecting pieces of pipe by the time the liquid reaches the end you advance to the next level.

This compilation provides a good variety of games, but it's a pity that **Space Ace** has been included instead of something more worthwhile.

RATING 86%



Stunning to look at but ultimately shallow, Space Ace is a let-down gameplay-wise but has nonetheless sold in the tens of thousands.

### RAINBOW COLLECTION

#### Ocean PRICE: £19.99

The Japanese passion for 'cutsey' games caught on here in a big way, and this compilation from Ocean combines three of the best.

Bubble Bobble is the eldest of the trio, but it still manages to hold its own. The hundred levels are made up from single screens, each with the same objective – wipe out everything that moves. The heroes are two brontosauruses, Bub and Bob, who can defeat their enemies by trapping them in bubbles, then bursting them. There's also a great two-player option.

Next is the rather bizarre New Zealand Story: you control a kiwi who's out to rescue his family from the clutches of a ravenous walrus. Armed only with a bow and arrow, the intrepid antipodean has to negotiate platforms, teddy bears that make Hell's Angels look soft, and a host of other hazards. This game may look very dated, but it's still challenging and playable.

Rainbow Islands is the most colourful game in this collection, and it's also the most playable. Although it's the sequel to Bubble Bobble, the hero has metamorphosed from a 20-ton brontosaurus to a small kid in dungarees. The levels all scroll vertically, their heights being reached by leaping from platform to platform. The kid's only form of defence is his ability to create rainbows: these can either be used as bridges, which he can jump on, or to destroy nasties. Plenty of

colour and some excellent end-of-level guardians make this a winner.

This is a great compilation: the only drawback is that, featuring games of such qualSickly but superb: New Zealand Story's Kiwi hero is cute and conniving in turns.



ity, it's almost inevitable that most people will own one or more of them already.

RATING 87%



When Rainbow Islands finally made it onto the ST, the great games buying public were in awe.

## THE HITCHHIKER'S GUIDE TO THE CALAYY

#### Mastertronic £9.99

This adventure game was cowritten by Douglas Adams and based loosely on his best-selling books, the fifth of which should have just been released by the time you read this. The Hitchhiker's Guide To The Galaxy takes you on a journey through time, space and bad poetry with Arthur Dent and his friend of five years, Ford Prefect (who turns out not to have come from Guildford as he originally claimed, but from a planet close to Betelgeuse).

The adventure is, on the surface, a simple text affair with the traditional Infocom parser. The clever part is the plot. You begin the game lying in a darkened room with

a splitting hangover. From here you have to stop your house being demolished, get off planet Earth before it's demolished, get off a Vogon Constructor ship without being demolished yourself and...well, if you really want to know, read the book.

I've always been a fan of Douglas Adam's work, and regard the Hitchhiker's trilogy in four parts as one of the great classics. However, I have to admit to being mildly disappointed with this game. Obviously, the text is sharp and humorous, and the story is a delight to read. As an adventure, though, it has some serious faults. To complete the game with maximum points, you have to follow a very narrow plot through many ambiguous situations. Most of the success

Voson Hold
Vogon Hold
This is a squalid room filled with grubby mattresses, unwashed cups, and unidentifiable bits of smelly alien underwear. A door lies to port, and an airlock lies to starboard. Ford Prefect is here.
In the corner is a glass case with a switch and a keyboard. It looks like the glass case contains: an atomic vector plotter Along one wall is a tall dispensing machine.

> examine atomic vector plotter The atomic vector plotter dangly bit. It bears a small label which reads "Another fine product of the Sirius Cybernetics Corporation."

You begin to feel distinctly groggy.

Infocom's guide to life, universe, parser and a tidy little text adven-

you encounter in the game is more likely to come from trial and error than anything else. Luckily, Adams went on to better things with his next adventure, **Bureaucracy**. **Hitchhiker's** is worth the tenner just for the read, but if you're an adventure buff,

you'll probably want something a little more playable.

RATING 71%

## SILKWORM

16 Blitz £9.99

Silkworm caused quite a stir two years ago when The Sales Curve unleashed their hot new arcade licence. This wasn't just because it's fast, nor because it features smooth parallax scrolling with dozens of sprites racing left, right and centre, trailing destruction as they go.

What really caused the stir was the new disk loading system. This system was created especially for scrolling shoot-'em-ups and utilised in **Ninja Warriors** and, more recently, **St Dragon**. This new system allows sprites and backdrops to be loaded into

the game as you're playing it, with no loss of speed. This means that you can store huge amounts of graphic data directly on the disk, leaving all the machine RAM free for scrolling routines and sound effects The result is stunning: arcade quality backdrops and sprites moving smoothly about placed Silk-worm into a class of its own at that time.

Since then, of course, more than a few arcade shoot-'emups have reached this level, so these days the game comes across as nothing more than a good quality shoot-'em-up.

RATING 80%



An all-time favourite here at EMAP Towers, nothing is faster and more furious than the almighty Silkworm.



OPERATION STEALTH • ANOTHER WORLD • CRUISE FOR A CORPSE TEL: 0839 654 284

Service provided by U.S. GOLD LTD., UNITS 2/3, HOLFORD WAY, HOLFORD, BIRMINGHAM B6 7AX

## THE ALL-TIME TO

There's nothing worse than buying a bogus game, so a quick study of our A to Z of the best games ever to be released could save you time, money and disappointment. This isn't just another list of names, it's a guide to let you play and enjoy ...



#### ADVANTAGE TENNIS **INFOGRAMES** £25.99

Judging by the increasing number of tennis simulations produced on the continent, the French must certainly have a penchant for this everpopular sport. Until Infogrames joined the European tennis club frequented by publishers Loriciel and Ubisoft, the latter's Pro Tennis Tour II was considered to be the finest example. Nevertheless, most of the tennis



Game, set and match to this superb tennis simulation from France-based Infogrames.

titles have a superficially similar feel to them. Infogrames has long been a major supporter of the ST and has created such pioneering 16bit computer games as Captain Blood and Purple Satin Day. A beautifully simple control method sells Advantage Tennis. The slightly overhead view of the court scrolls frantically from one side to another, while there's a satisfyingly quick response to those matchpoint-winning calls for high lobs, net shots and, for the die-hard poseur, a crafty smash through the legs of your opponent. John McEnroe would be especially proud of the tantrums displayed by losing racketeers. These can, thankfully, be a

non-sexist male or female. As with many other sports games, Advantage Tennis is best enjoyed when two players compete

00000



#### DELPHINE (DIS-TRIBUTED BY US

£25.99

#### ATARIST Eric Chahi, artist on a

ESSENTIAL BUY previous Del-

phine blockbuster called Future Wars, toiled for more than two years on this unique arcade adventure-come-interactive cartoon. If only the conversions of Dragon's Lair and Space Ace from Sullivan Bluth and Readysoft were this good. Taking the role of Lester, an everyday wizkid scientist, you're hurled through time and space by a freak nuclear accident. Survival in this alternate dimension depends on cun-



State-of-the-art and immensely playable - yet another top-class slice of Gallic game.

ning, speed and sharp senses. It's like Indiana Jones in outer space. Another World has an incredible aura of something new and exciting. This is due, in the main, to the novel polygon graphics developed by Chahi and his clever chums. The cinematic


zooms, close-ups, pans and rotoscoped animation can't fail to impress. Keep at least one eye open for the stylised backdrops and dreamlike nasties which inhabit them. A compelling music score and some gripping sampled sound effects add to the smart presentation of this tarty little game. Don't be surprised to find yourself gasping for more when this futuristic fantasy finally grinds to a halt. Out of this world in every way, it should top your shopping list.

00000



#### ARMOUR-GEDDON **PSYGNOSIS** £25.99

With a powerful intro reminiscent of the cult Japanese cartoon Akira, Armour-Geddon was the first step into simulation software for publisher Psygnosis. Using equal amounts of brain and brawn, you must find and reassemble an ancient weapon to defeat the 'Sheltered Ones'. Authors Paul Hunter and Ed Scio previously chalked up a game for the Dragon 32 home computer, as well as Space



This powerful piece of simulation software should appeal to fantasy fans everywhere.

Harrier on the Amstrad CPC and some of the most popular Microdeal products. The option to climb inside six different types of vehicle is the feature that makes this game so special - despite its awful title pun. Where else could you drive two types of tank, fly stealth bombers and cruise the battlefield in a hovercraft? Each one of these craft can be equipped with lasers, missiles, extra fuel

tanks, teleporter pods and such like. There's no chance of sleeping on the job as the enemy is itching for action and will launch a strike within the first few minutes of play. However, this meltdown mix of simulation and shoot-'em-up is let down slightly by the plain 3D graphics. Armour-Geddon should appeal to fans of Carrier Command from Rainbird and Realtime Games. It's got a two-player option, too.

00000



#### £25.99 (BUNDLED WITH SPEEDBALL II AND XENON)

ATARIST Players who BUDGET BUY with the Sin-

clair Spectrum micro will always have a fondness for adventures with isometric 3D graphics such as Knight Lore (Ultimate) and Batman (Ocean). Paying homage to these classic games, Cadaver marked a radical departure for the Bitmap Brothers - the famous programming outfit was then known only for its ability to produce fast and slick arcade games.

A treasure-hunting dwarf, you wander through a multitude of flick screens filled with the usual assortment of obstacles and tasty rewards. With 450 locations spread over five levels to scrutinise, the auto-mapping facility certainly comes in handy. Each level has anything between 600 and 1,000 unique objects. As only a limited



Last year witnessed a renewed interest in isometric arcade/adventures - and Cadaver was in the thick of it.

## PART ONE — THE FIRST 25

number can be carried, which ones should be kept or thrown away? Renegade reckons that a good player takes around seven hours to steam right through the game. Interestingly, Cadaver started life as a map making utility called Adventure Level Editor. An expansion disk, Cadaver - The Pay Off, was released with four new levels to tackle and improvements in virtually every department. Head over Heels (Ocean), the definitive Spectrum game, has actually been converted over to the ST since the introduction of Cadaver.

00000



#### GAPTIVE MINDSCAPE £25.99

In the early 80s, programmer Tony Crowther shot to fame for a most unusual reason: he was the guy who could write a game in a couple of weeks. But *Captive*, one of the biggest games ever to have been produced, took him rather longer to code.

In this game you play the most evil guy in the galaxy. He's been cryogenically imprisoned for over 200 years, but now a computer malfunction allows him to escape from the huge fortress orbiting in outer space. With the help of a briefcase straight out of Mission Impossible, this makeshift prison can be explored using four droids. These techno-toys come in kit form and have interchangeable parts so that they can adapt to different challenges, and useful gadgets, such as extra armour, can also be bought. Be warned, though, that many of these can hindder your progress, including dragons, dwarfs and the vindictive ED-209 robot from Robocop.

Captive has been described



This multi-coloured, multi-level adventure has won the hearts of gamers — and numerous accolades to boot.

as a sci-fi version of *Dungeon Master*. Its most striking feature is its immense size — there are a staggering 6,000 missions to complete. Fast reflexes and a quick brain are essential credentials for success. The cover artwork was created by John Pierre Trevor who worked on *Star Wars*.

00000



### CRUISE FOR A CORPSE DELPHINE (DISTRIBUTED BY US GOLD) £25.99

Reminiscent of a great
Agatha Christie murder mystery, *Cruise for a Corpse* is the latest game to incorporate the celebrated Cinematique system. With it, Delphine produces graphic adventures that are of a standard comparable to *The Secret of Monkey Island* from Lucasfilm Games. The similarity doesn't end



Super sleuthing and super software — graphic adventures don't come much better than Cruise for a Corpse. there either: both of these companies are renowned for being frustratingly late with their releases.

Set aboard a luxury yacht during the roaring 20s, poor Inspector Raoul Dussentier doesn't have a hope in hell of enjoying a break from solving crimes. The millionaire host has been bumped off, and you have to question the suspects, search the boat for clues and, finally, confront the murderer. The nailbiting plot has plenty of twists and turns before the clues fall into place.

Cruise for a Corpse is blessed with exquisite scenery and characterisation. The combination of static bitmapped artwork and animated polygon graphics are a treat to behold, while close-ups and other cinematic techniques help to heighten the tension. This is first-class software sleuthing — few games come more highly recommended.

00000



#### DEUTEROS ACTIVISION £29.99

In Millennium 2.2, civilisation was rebuilt following a devastating planetary collision, and it's your job to do it all over again a thousand years later. Taking the shattered scraps of humanity and moulding a fighting force of space marines, backed by knowledgeable scientific researchers, isn't exactly a laugh per minute - and this overdose of strategy won't fulfil every player out there, although there will be many who adore it.

**Deuteros** is a resource management game. Your command process is activated via a selection of icons and screens pumping out the sort of information normally



Scoring higher than most in the IQ stakes, the basic aim is to balance the budgets and the environment, too.

reserved for the pages of the Wall Street Journal or New Scientist. Striving to balance factors such as technological advancement, the environment, production and energy is difficult.

Once the action has begun, orbiting factories can be constructed along with essential machines like space shuttles and cryogenic pods. This all leads, eventually, to interstellar travel and the first encounters with mysterious alien life. Expect to invest considerable time in this game before you get much out of it. If this sort of romp leaves you hungry for more, try *Supremacy* from Virgin Games.

00000

00000

Supreme. You'd be mad to miss out on this

00000

Excellent. Blag the cash and buy it

00000

Good. Purchase if you've cash to spare

00000

Fair. OK if you're a fan of this type of game

00000

Dodgy. Steer clear and save for something better.



**DUNGEON MASTER** FTL £25.99

#### ATARIST Widespread critical

ESSENTIAL BUY acclaim for Dungeon Master helped to establish the ST as a great games machine. Based in sunny San Diego, the coders at Faster Than Light nurtured business packages before



games such as Dungeon Mas-

Often copied but never surpassed, Dungeon Master helped establish the ST. Even now it's still a red-hot favourite. . . .



ter and Sundog were a twinkle in their assemblers. Dungeon Master took the world by storm and quickly established a new genre. Journeying into the unknown domain of worms and underground catacombs, you and a select party of brave adventurers go forth and search every nook and cranny for magic potions and other splendid objects of desire. The game-style and distinctive, first-person perspective has been much copied since, and although imitation may still be the sincerest form of flattery, players are still yearning for a proper Dungeon Master II sequel. Rumours (or should that be folklore?) hint at this being a space opera rather than another traditional RPG. Lest anticipation causes you a nervous breakdown, perhaps you should sample Chaos Strikes Back or Oids. All three FTL games may well be collecting dust in a friend's attic.

00000



Few computer games can stand the test of time but Elite is one of the exceptions. First appearing on the BBC micro in 1984, its near-perfect mix of space exploration, trading and combat made it a natural conversion choice



The grand daddy of the trading games.

when the ST was launched a year later. Arriving later than expected, and sporting only minor tweaks, some felt the ST conversion didn't go far enough. Elite is, nevertheless, a classic and deserves to be treated with respect.

Owning 100 credits and a Cobra Mk III spaceship armed with weak lasers and a paltry three missiles, the central idea is to amass a fortune, buy superior equipment, fend off the competition and reach the ultimate rank of Elite. Not that you're restricted to playing a goodie two-shoes Luke Skywalker-type. Anybody can trade in narcotics, slaves and guns. But the trouble is, the intergalactic version of Miami Vice quickly catches onto your illegal activities and takes severe counter-measures. Co-author David Braben recently signed Elite II over to Japanese video games giant, Konami. With the prerelease hype already starting to bubble and froth, press coverage on this long-awaited game will be in mouthwatering abundance.

00000



**OCEAN** £25.99

Rich in both anecdotes and delays, Epic began life as a

3D version of Microdeal's Goldrunner, one of the first shoot-'em-ups available for the ST.

Goldrunner's most notable feature was its fast, vertical screen scrolling routines, but Epic is different. . . Microdeal suddenly pulled out of the games industry, and lucky programming team, Digital Image Design, sold a revamped proposal to Ocean. Heavily inspired by science fiction extravaganzas such as Star Wars and Battlestar Galactica, Epic would be a spectacular shoot-'em-up on a grand scale. After finishing the award-winning action sim, F29 Retaliator, Digital Image Design finally started work on Epic, concurrently with Robocop 3.

Epic is the nearest you'll ever get to the best-selling Wing Commander saga from Origin. The game is brimming over with big space battles, suitably zippy 3D visuals, dramatic camera angles. snatches of atmospheric clas-



Probably one of the most original games to be released for the ST in the past year ....

sical music and carefully choreographed animation. Gamers will probably recognise a few of the starfighters in Epic from their favourite movies. In the first mission, you must fly through endless squads of enemy fighters, skim the surface of the planet, and blow away a giant dish like the one seen in Return of the Jedi. A sequel is reportedly underway.

00000



F15 STRIKE EAGLE II MICROPROSE £34.99

There's definitely no shortage of flight simulations available, so which one should you choose? Microprose's current ST showcase is aimed at those who lie between complete and utter rookie and top gun. Used with deadly



One of the best flight sims - F15 Strike Eagle II from Microprose. effect in the Gulf War, the original design for the real F15 air-superiority fighter

goes back 30 years. In the game of the plane, desktop pilots can concentrate on airborne action without worrying about the hassles of everyday flying. For example, there's a lazy option to go for autopilot landings. The four levels of difficulty are divided into numerous missions set around the world including central Europe, Vietnam and the Middle East. Polished and playable, this outing runs on full afterburner for 99 per cent of the time. F15 Strike Eagle II has oodles of fast flowing 3D graphics and firstrate sampled sound effects. Although accurate flight dynamics and tactics are put into play, serious enthusiasts should almost certainly opt for Falcon (Spectrum Holobyte) or F19 Stealth Fighter (Microprose) instead. For more unashamed action, try F29 Retaliator (Ocean). But the coveted accolade of supreme ST flight sim could soon be passed over to Birds of Prev (Argonaut Software/Electronic Arts).

00000



FIRST SAMURAI **IMAGEWORKS** £25.99

From the people that brought us The Last Ninia and Cybernoid, First Samurai is an inspired fusion of the best of beat-'em-up and arcade adventure.

Revenge is the name of the game - and very few are tougher or more agile than the hero. This willing student of the martial arts is ready, willing and able to dispatch the neo-Tokyo thugs and bloodsucking bats who inhabit the gorgeous landscapes of the game. Once enough energy has been collected, a magical sword flies

into your hands from nowhere, and this sharp slasher makes life easy, provided you've got enough mystical power. Other weapons include daggers and axes, plus a wise old Wizard who will provide hints if he thinks you're getting stuck.

First Samurai has plenty going for it: the game strikes



If you basically like beat 'em ups but want your brain to be challenged, too, why not buy First Samurai?

the right balance between challenge and playability, and orchestral sound effects bring a touch of originality to the proceedings (for example, shouts of 'Hallelujah' are heard when much-needed food is eaten). All of the effort and care that has gone into this production shines through like a beacon. It's not often that you find a slash-'em-up with some substance. Thankfully, you don't need to be a budding Einstein or Bruce Lee to crack it, either.

00000



#### FLAMES OF FREEDOM MICROPROSE

£34.99

Even the most famous secret agent in the world, James Bond, would be proud to star in this massive action varn from Mike Singleton of Maelstrom Games. Singleton cut his teeth on computer games before there was hardly any potential audience. The former teacher has a flair for ambitious projects. Midwinter was one of his most successful and respected releases, and Flames of Freedom takes the theme one step further. The specifications speak for themselves: Flames of Freedom has a playing area eight times bigger than the original, and it has over 4,000 individual characters with their own personalities and goals. The light-sourced three-dimensional graphics use fractal geometry to give a



Flames of Freedom an excellent sequel to the excellent Midwinter.

more realistic impression of natural phenomena such as mountains and coastlines.

The storyline is of epic proportions with players joining a suicidal mission to stop the mighty Saharan Empire expanding across the land, air and sea of over 40 islands. Flames of Freedom is so big, there's a choice of using three submarines or a zeppelin on your sabotage missions. Midwinter III seems inevitable.

00000



#### GODS RENEGADE £25.99

A far cry from the dismal Magic Pockets, Gods is an acclaimed platform puzzler with off-beat mythological and technological-looking aesthetics. Heavily influenced by the shakers and movers on Japanese console formats, Gods features a unique system that closely monitors the progress of the player and acts accordingly. A smart ass, for instance, can look forward to some troublesome obstacles or creatures to cut them back down to size. On the other hand, a trembling novice may find a few extra goodies to boost their confidence. The idea works remarkably well and is sure to make a return in future games from this respected development group. Of



Proving that puzzle games don't have to be cute to be fun, Gods provides atmosphere and challenge in equal measures.

course, being a Bitmap Brothers production, music plays an important part. John Foxx provided the thumping soundtrack. He used to front Ultravox before Midge Ure started to pose for music videos. If any criticism can be levelled at the game, it's that important objects frequently blend into the overly detailed backdrops. Even so, you'll keep coming back for more.

00000



#### HARLEQUIN GREMLIN £25.99

You wouldn't believe the twisty little bits in this one, ladies and gentlemen. Pitched somewhere between **Gods** and **Robocod**, **Harlequin** stars a hero more acrobatic than the great Sonic the Hedgehog himself.

After the pretty dubious offerings of **HeMan** and **Mask**, Gremlin has produced some absolute corkers in the past two years — and this is yet another cracker. It's bright and colourful with a dark and



Harlequin is cute, although it does have a couple of nasty twists. Buy it, if only to savour its surreal inventiveness.

moody underbelly. Moreover, *Harlequin* is like playing a nightmare with chocolate flavoured coverings. Over 20 levels are packed full of groovy objects like ropes, slides, trampolines, unicycles, giant cogs, bubbles, jack-in-the-boxes, clock faces and space hoppers, the great 70s bouncy toy seen on *Vic Reeves' Big Night Out*.

Harlequin is a smart trickster who can transform into a dreamy angel fish able to swim through the watery depths of the local sewer. And what's the link between a Buddha statue, lightning bolt, sand snake and scorpion? Yes, they're in here, too. By the way, does anybody remember the pop group Hohokam who had an underground hit in 1985 with Harlequin Tears? This song incorporated samples from the movie Marathon Man starring Dustin Hoffman, Rod Steiger and Sir Laurence Olivier. Trivia lesson over!

00000



#### HEIMDALL CORE DESIGN £30.99

Remember the rowdy drinking scene in the 1958 swashbuckling movie, *The Vikings*, staring Kirk Douglas and Ernest Borgnine? You know, the bit where one-eyed Kirk drunkenly frees a girl by throwing an axe at her tethered hair. *Heimdall* starts just like it. Yes, it's a bit sexist. Vikings were like that.

This Nordic isometric roleplaying game boldy raids ideas from other genres and includes a few arcade sequences to get you in the



Thor he's a jolly good fellow and Heimdall's not bad, either. This Nordic roleplaying romp features some stunning graphic effects and excellent gameplay: all-in-all you've got to have it...

mood. The graphics are superb. Animator Jerr O'Carroll worked for Sullivan Bluth in the past, the company responsible for the Land Before Time and Dragon's Lair. After a stunning introduction, three arcade-style trials of life help set the tone.

Once the girl has been rescued from the stocks, you're asked to chase a greasy warthog around the farmyard; after that, you're in for a spot of close-quarter fighting on a rocking long-boat. Finally, you're ready for the game proper, so pillage and get up to other such Viking pursuits on ye olde quest.

If this is your sort of thing, then *The Immortal* from Electronic Arts would probably make another welcome addition to your software collection.

00000



When Milton Bradley toned down this board game, a best seller was born. Gremlin, too, has managed to tap into its

potential.

Originally from the Games Workshop, kids loved the reworked cross between dungeons & dragons and a more conventional boardgame. It's a basic mishmash of fantasy fare with wizards, elves, dwarfs, barbarians, spells, magic potions, precious jewels and magical armour. One to four players can crowd around the computer for a good time and a few nerveracking moments - and people seem to appreciate the lack of tiresome paperwork in the ST adaptation. There's also the one-player mode for those sad souls who lack any friends. Oh, we nearly forgot to mention some solid graphics and a catchy soundtrack.

Following a brief flirtation with computer games 10 years ago, the Games Workshop has stayed curiously clear of the market despite its wealth of material, much of which would make great onscreen entertainment. This is all likely to change from now. Heroquest - the computer game - has been a runaway success. And that's why Gremlin is touting an expansion data disk - and the sci-fi follow-up called Space Crusade has just arrived. Computerised boardgames have never been better.

00000





#### BUDGET BUY the perfect

TARIST Where else could you find

game to accompany a season of Bruce Lee or Jackie Chan martial arts movies? Maverick programmer, Archer Maclean, unleashed this brilliant beat-'em-up in '88. There's no hold on the violence. Each 30-second bout between three karate-crazy chaps is filled with shin kicks, backflips and digitised yelps. Seventeen moves are at your disposal, including a rather lethal head-butt and double head-kick for simultaneously knocking down the opposition. Two bonus sub-games ease the tension where time bombs are killed out of the way or a shield used to protect yourself against bouncing balls. These get faster and the bomb fuses



The ST Review crew fondly remember the hullabaloo created by the release of this classic martial arts game.

grow shorter. There's also the Maclean hallmark... humour. Pressing the 'T' key will drop the trousers around their ankles. Sir Brian Rix could bring the house down with a top class gag like this in his heyday. Even the pause mode is full of lively dancing fighters doing their nut. IK+ is best experienced with another player, the computer taking control of the third man. Who can resist such a great bargain?

00000



#### JIMMY WHITE'S WHIRLWIND SNOOKER VIRGIN

GAMES £25.99



Archer Maclean ESSENTIAL BUY strikes again!

Trying to recreate the hushed atmosphere of the matchroom doesn't sound like the most exciting way to spend your limited playtime, right? You couldn't be more wrong. Whirlwind Snooker is an unrivalled sports simulation with the sexiest 3D on show anywhere for the ST.

Surprisingly, Maclean actually started his career on ITV's World of Sport show hosted by Dickie Davies. Snooker and computers haven't really mixed before, but Maclean's inspired version stands head-and-shoulders above



Jimmy White's Whirlwind Snooker just goes to prove that, on the ST, the sport is more stimulating than it is on TV.

the competition. The control system never intrudes on your game; it's just like picking up a cue in real life and getting on with the job. . .

Nothing holds up the action. It's possible to see what's happening from every conceivable angle. There's no way a snooker shark can hustle cash out of you in this game - and as with the other Maclean classics, there are a few neat jokes, for instance the balls stick their tongues out and blow raspberries at anybody who takes too much time lining up a shot. Whirlwind Snooker just goes to prove how boring normal televised snooker really is. The game deservedly stormed the charts, you'd be a fool to miss out.

00000



#### **ANCO** £19.99

#### ATARI ST

Available on a number of ESSENTIAL BUY compilations,

Kick Off 2 is still the only way to play an action game of footie on your ST. The seemingly endless range of features includes sliding tackles, aftertouch controls to bend or dip the ball, action replays, injury time, free kicks, throw ins, league and cup competitions with sudden death penalty shoot-outs. . . the list just goes on and on. In fact, a football hooligan is the only missing element! Kick Off 2 is played on a frantic overhead view of the pitch battles. The ST version plays a lot faster than its Amiga counterpart, but is slightly less polished in the graphics department. Kick Off 2 is fast, furious and tremendous fun. This sequel enjoys many improvements over its predecessor, the facility to load



If football games are what you're into, you'll never find a faster, more accurate and let's face it a better example than this.

Player Manager (Anco) teams and tactics being only one of them. Only Super Formation Soccer on the Super NES gives Kick Off 2 any serious competition in the soccer stakes. Furthermore, the excitement can be extended with a series of add-on datadisks: Final Whistle (£15.99), Return to Europe (£7.99) and Winning Tactics (£7.99). Kick Off 3 should be here in time for the European Championship in Sweden this year.

00000



#### LEANDER **PSYGNOSIS** £25.99

Just like most of the people in the flash, Japanese console video games that are so in vogue at the moment, the main character in Leander looks like another actor from an episode of the cult TV series, The Water Margin. And it's a case of rescuing the princess yet again (why doesn't she do something about it for once?).

Any would-be samurai warrior on a mission of mercy can expect to meet massive old monsters and beat them into submission. This playable hacking platform game incorporates big bold backdrops with wonderful waterfalls and other such items. On top of this, there's a whole bunch



Who needs a console when Psygnosis release Japanese-style software like this for the ST?

of interesting sprites lurking around. Leander is blessed with an oriental flavour from the word go. Even the animated title sequence would sit comfortably on a coin-op. Very high praise when you consider one of these Japanese wonder widgets is packed full of silicon wizardry to make life easy for games programmers. Feats of brilliance should always be commended and influences of Strider (Capcom) and Shadow of the Beast 2 (Psygnosis) shine through. You won't go far wrong if you decide to give Leander a spin.

00000





#### ATARI ST ESSENTIAL BUY ever from

Easily the best game

Psygnosis, Lemmings burst onto our screens last year. As far as the ST is concerned, this arcade puzzle game is superior even to the worldrenowned Tetris.

Lemmings are small and stupid creatures who rely on your quick thinking to save them from total extinction. The scene is thus set for a series of increasingly difficult screens where you must dig, climb and blast a safe pas-



Join the thousands of humans who've rushed, er, Lemming-like to buy this outstanding release.

sage and bypass all those ingenious traps. Some of the Lemmings must be sacrificed for the common good. although a set percentage must make their way through to the next stage.

Lemmings' most endearing feature is the overall cuteness of the concept, graphics and music. Oh No! More Lemmings brings 100 new levels of brain-teasing fun. This is available as a standalone game, or as a slightly cheaper data disk for owners of the original. Ocean has licensed a

handheld version of Lemmings on the Nintendo Gameboy console for those of you who like to play on the run - and there's also talk of a coin-op, animated TV series and movie?!? Lemmings is a game which the whole family can enjoy.

00000



#### LOTUS TURBO **CHALLENGE II** GREMLIN

£25.99

Improving on the original belter was a tough task which Gremlin has, on the whole, managed with quite some style. Lotus Turbo Challenge is a racing game which works on a stage basis instead of laps. It's therefore reminiscent of the C64 classic Pitstop II (Epyx) and Outrun coin-op from Sega. This sequel is technically far superior with faster graphics, more detailed levels, fullscreen view for single-player game and better control over



Setting a new standard for race games, Lotus Turbo Challenge II raced straight for the top-slot when it was released.

the car. Despite this, the twoplayer game in the original still has the edge. As both games are immensely playable chart-toppers with the fastest pace on the circuit, who really cares? The introduction of bad weather conditions, especially fog, is particularly impressive. For gameplay, there's the usual assortment of road hogs, mad truckers and the rest of your everyday burning rubber competition.

With a smart, four-player mode if two machines are linked together, Lotus Turbo Challenge II should keep you occupied for ages. Things have certainly come a long way since the release of Night Driving on the old Atari VCS video games system. The third game in the series, again courtesy of Magnetic

Fields, is scheduled for release later this year.

00000



#### **SOFTWARE PRO-**JECTS

£9.99

A crazy platform caper, Miner 2049, finally gave rise to Manic Miner on the Spectrum in the 80s. It was full of goofy sprites of Clive Sinclair and Eugene Evans, a whizkid game designer of the time, and it helped put the rubber key machine into many a home. Now those heady days are back for a bargain price.

An absolute nostalgia trip can be yours thanks to a thoughtful option to play Manic Miner with the original



If you want to know what ST games used to be like, take a trip down memory lane with this budget game from Software Proiects.

graphics and sound. They don't make them like they used to, do they? The sequel, Jet Set Willy, is also available from Software Projects for the same price.

And if you're after another wonderful classic, try Paradroid '90 from the nowdefunct Hewson. One of the greatest ever shoot-'em-ups, Andrew Braybrook's Paradroid was originally released on the C64. It's a near-perfect mixture of action and strategy, as you wipe out the rogue robots that have taken over your fleet of space ships.

These re-releases and remixes could open the floodgates for a steady stream of more of these raves from the graves - which is good news for those of us who hunger for ST adaptations of cherished eight-bit games such as 3D Ant Attack, Beach Head, Dropzone, Lords of Midnight, Pitstop II, Rescue on Fractalus, to name but a few.

00000



#### MEGALOMANIA **IMAGEWORKS** £30.99

Always looking for something different, Sensible Software (Wizball and the Shoot'em-Up Construction Kit) decided to make an action strategy game for those of us who simply can't handle the hefty demands of Powermonger. Megalomania was the result of this daring experiment. This skilful fusion of wargame and action strategy is typically crazy with lots of



Megalomania is a funny and absorbing product.

mixed-up events and characters, such as cavemen in World War Two Spitfire fighter planes and flying saucers versus ancient Roman Centurion soldiers armed with nuclear bombs. That sort of off-the-wall, totally bizarre humour abounds in Megalomania. Three computer-controlled opponents add yet another out-of-the-ordinary dimen-

Sound plays an unusually important role. Digitised voices were recorded in a music studio by talented computer sound specialist, Richard Joseph. Anybody who can't stand the complexity and detail of Powermonger should head straight for

sion to the game. .

Megalomania. These so-called 'God Sims' are all the rage at the moment, although in many ways, Sensible Software has poked fun at their pomposity. This is a masterpiece for the masses.

00000

#### WARNING!

Some games may refuse to work properly on updated models of the Atari ST. If in doubt, ask your dealer.

#### SOFTMACHINE





#### ATARI HARDWARE

520ST-E Discovery Xtra 2	£269.99
520ST-E Discovery Xtra 2 1Mb	£289.99
1040ST-E Family Curriculum	£334.99
Mega 1 ST-E	£624.99
Mega 2 ST-E + 48Mb HD	£899.99
Stacy 2Mb Ram 20Mb HD	£1344.99
TI 2options from	£1049.99
TT 4options from	£1309.99
TT 8options from	£1679.99
SM144 14" Mono Monitor	£124.99
SC1435 14" Colour Monitor	£209.99
PTC1426 Multisinc Monitor	£424.99
Portfolio	£119.99
Lynx II	£79.99

#### Frontier Xtra-RAM Deluxe

- · Internal SIMM RAM upgrade for Atari ST-F/ST-FM and Mega ST
- Easy Installation No soldering on most ST's
- Free RAM test. RAM disk & printer spooler software



- Detailed instruction manual
- 10 day money back
- 0.5Mb populated £59.00
- 2Mb populated £99.00
- 4Mb populated £159.00

#### Frontier Xtra-RAM ST-E

- Internal SIMM/SIPP RAM upgrade for Atari ST-E Computers
- Easy to Install No soldering required
- Free RAM test, RAM disk & printer spooler software
- Detailed instruction manua



- 0.5Mb populated
- 2Mb populated \$69.99
- 4Mb populated £134.99

#### **CUMANA 3.5" DISK DRIVE**



T-SPEED

PC - SPEED

AT.SPEED C 16

- Cumana CSA354 3.5' Drive
- High Speed Access
- Internal PSU
- On/Off Switch Capacity 720K Formatted

#### Forget-Me-Clock II

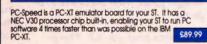
Clock cartridge with full pass through port Sets system & keyboard clocks every time you turn on or reset your ST



- Two year guarantee -including
- 10 day money back
- Only \$17.99

#### \$64.99

#### PC-SPEED/AT-SPEED C 16



AT-Speed is a PC-AT emulator board for your ST. It has an 80286 processor running at 8MHz. Ideally suited to running PC applications from a working environment in the

AT-Speed C 16 is a PC-AT emulator board for your ST. It has an 80286 processor running at 16MHz. Ideal for running Windows & CAD applications. Socket for optional 80C287 maths co-processor. Inc DR DOS v5.

\$219.99

#### That's A Mouse



Operates in a small desktop area - 70% less than Atari mouse equivalent. Offers 290 dpi resolution & genuine microswitched buttons, 12 month warranty.

€14.99

#### **Alphadata Trackball**

- Designed for easy one hand operation. Reliable Microswitched buttons.
- Supports autofire and incorporates click & lock button.



\$29.99

- · Rapid & smooth point-to-point movement.
- 2 year warranty Crystal option with 2 colour shining crystal ball

Crystal option £34.99

#### SOFTWARE

Word Processors	5
1st Word Plus	£59.95
Calligrapher Professional	£99.95
K-Word 2	£29.95
Protext v4.3	£49.95
Protext v5.5	£102.95
Protext V4.3	£49.95
That's Write	£89.95
Wordflair	£59.95
Word Perfect	£178.95
Word Writer	£Call
Write On	£44.95
Deerton Punisulation	

#### CompoScript £234.95 Pagestream v2.1 Pagestream Font Sets .each £44.95 Timeworks Publisher 2... 691.95

ASSEMBLERS/COMPILERS/LANGUAGES		
Devpac 2	£42.95	
FTL Modula 2	£48.95	
FTL Modula 2 Developer	£69.95	
GFA Basic Compiler	£23.95	
GFA Basic Interpreter		
Hisoft Basic 2	£52.95	
Hisoft C Interpreter		
Hisoft Forth	£28.95	
HighSpeed Pascal		
Lattice C v5		
Nevada Cobol	£34.95	
Prospero C	£79.95	
Prospero Fortran	£79.95	
Prospero Pascal	£79.95	
Prospero Dev Toolkit	£54.95	

Unumes		
Harlekin 2	£41.95	
Knife ST		
K-Graph 3		
K-Resource2	\$29.95	
Neodesk 3	£29.95	
Turbo ST	\$24.95	
WERCS		
Tempus 2		

COMMUNICATIONS

FaSTcomm 2

Hyperpaint 2 MasterCAD...

Spectrum 512

K-Comm 2

Mini Office Comms	£18.95
3D/Animation/CAD/Gras	PHICS
Cyber Control	£34.95
Cyber Paint	£36.95
Cyber Paint 2	£42.95
Cyber Studio	£42.95
Cyber Texture	£42.95
Deluxe Paint	£42.95
Degas Elite	£19.95
Easy Draw 2	£37.95
Easy Draw 2 Supercharged	£59.95

ATARI APPLICATIONS	
Word Processing	£21.95
Database Management	£21.95
Spreadsheet	£21.95
Home Productivity	£17.95
Personal Finance	£17.95
Basic Programming	£17.95
Programming Utilities	£21.95
Sound & Music	£17.95
Daranaere	

DATABASES	and the second second
Adimens Plus	£96.95
OG Base	£34.95
Data Manager Prof	£34.95
(-Data	£37.95
Prodata	£67.95
SPREADSHEETS	
A STATE OF THE PARTY OF THE PAR	

JPKEAUSHEEIS	
3D-Calc	£22.95
DG Calc	
V Core and	£21.95
K-Spread 2	£44.95
K-Spread 3	£67.95
K-Spread 4	£96.95
K-Spread 4T	£112.95
Acces	IA ITE

9763904004	
Cashboot Combo	£54.95
Cashbook Controller	£41.95
Home Accounts	£21.95
Home Accounts 2	£37.95
Personal Fin Man Plus	£29.95
System 3	£41.95
Audio/Music	
Band in a Box	£62.95

AUDIO/MUSIC		
Band in a Box	£62.95	
Dr T's Copyist App	£94.95	
Dr T's Copyist DTP	£234.95	
Dr T's Omega	£284.95	
Dr T's Tiger Cub	£94.95	
Dr T's X-OR	£209.95	
K-Minstrel 2	£24.95	
Quartet	£34.95	
FDUCATION	NAI	

Retter maths 12-16 vrs	619 95
Better maths 12-16 yrs Better Spelling Over 8	619 95
Fun School 2 Under 6	€14.95
Fun School 2 6-8	£14 95
Fun School 2 Over 8	614 95
Fun School 3 (or 4) Under 5	£17.95
Fun School 3 (or 4) 5-7	£17.95
Fun School 3 (or 4) Over 7	£17.95
Magic maths 4-8 yrs	
Maths Mania 8-12 yrs	£19.95
M Beacon Teaches Typing	
Micro French GCSE	£20.95
Micro Maths GCSE	£20.95
Primary Maths 3-12 yrs	
Spell Book 4-6	£14.95
Spell Book 4-6 Data	
Spell Book Over 7	£14.95
Spell Book Over 7 Data	£11.95
Spell Book Data Creator	£7.95
The Three Bears	£19.95
Things to do with Numbers	£14.95
Things to do with Words	£14.95
The French Mistress	
The German Master	
The Italian Tutor	
The Spanish Tutor	£14.95

#### HARDWARE/PI

£39.95

£29.95

Philips 8833/II	£239.9
Citizen 120D+	
Citizen Swift 9 Colour	£194.9
Citizen Swift 24e Colour	5284.9
Citizen 224 Colour	5249.9
Star LC-20	£144.9
Star LC24-10	
Star LC-200 Colour	£199.9
Star LC24-200	
Star LC24-200 Colour	
HP Deskjet 500	£379.9
HP Deskjet 500 Colour	
Supra 52 Mb Hard Drive	
Supra 105Mb Hard Drive	
0.5Mb Xtra-RAM Std	
2Mb Xtra-RAM Std	
Printer-Q Buffers	
AT Once Plus	
AT Once 386SX	
Daatascan Professional	
Supra 2400 Modem	
Supra 2400 Plus Modem	
Stereomaster	£29.9

Contract of the Contract of th	
Playback	£22.9
Replay Professional	969.9
Naksha Mouse	524.9
That's a Mouse	£14.9
Universal Monitor Stand	£11.9
Universal Printer Stand	£6.9
Centronics Printer Cable	£4.9
ST-FM to Scart Cable	£11.9
ST-E to Scart Cable	£14.9
Stereo Replay	£64.9
3.5" 40 Cap Disk Box	£4.9
3.5° 80 Cap Disk Box	56.9
3.5" 150 Cap Posso Box	£19.9
10 x Sony MFD2DD 3.5* DS/DD	
10 x Sony Bulk 3.5*	£5.9
50 x Sony Bulk 3.5"	£24.9
100 x Sony Bulk 3.5"	£44.9
10 x TDK MF2DD 3.5° DS/DD	£7.9

Please call us for a price on any hardware, software or peripherals you may require but can't see listed.

nake cheques/postal orders payable to SOFTMACHINE. All items subject to availability. All prices and manufacturers specifications subject to change without notice. All prices include VAT and UK delivery, E&OE All trademarks acknowledged



Dept STU5, 20 Bridge House, Bridge Street, Sunderland, SR1 1TE.
Sales Tel: (091) 510 2666 Enquiries Tel: (091) 510 2777 Fax: (091) 564 1960
Goods are not offered on a trial basis. Goods are offered for sale subject to our conditions of sale.


Callers welcome. Our hours of business are 9.30 till 5.30 Monday to Saturday.

### SMALL WONDERS

With the Lynx gaining a strong foothold in the market place, Frank O'Connor takes a look at what's in the pipeline for Atari's hand-held

he Lynx has seen a dramatic increase in sales over the last year and Atari has been hedging a lot of serious financial bets on it. It appears that all the investment in marketing has, however, paid off, and the company is now planning to double production of the machine.

This kind of announcement should often be taken with a pinch of salt, but there does seem to be a genuine shortage of Lynxes in the shops. If Atari's figures are to be believed, the Lynx is actually slightly ahead of Sega's Game Gear - but it has a long way to go, though, before it catches up with the unprecedented success of the Nintendo Game Boy. With rumours rife about the imminent launch of a colour Game Boy, Atari will have a fight on its hands to stay ahead in the colour market.



#### **DIRTY LARRY**



Dirty Larry is a classic scrolling beat-'em-up with more than a hint of shoot-'em-up thrown in for good measure.

One of last year's success stories in the arcades was Capcom's *Final Fight*. Atari's forthcoming release, *Dirty Larry - Renegade Cop*, has

kung fu classic. It's a horizontally scrolling beat-'em-up, complete with bombs, guns and knives. From what we've seen, the action is pretty intense, with enough violence for anyone. Dirty Larry is an ex-cop turned vigilante who's decided to take the law into his own hands. He heads for the subways and seedy back streets of downtown New York in a one-man crusade against the drug lords and gang bosses. Abandoning all he learned at police academy, Larry decides that extreme violence is the best course of action. He starts practising his considerable martial arts skills on the enemy, and when this fails to achieve any results, he resorts to the use of a gun. The game certainly looks promising and it'l be the first of its kind on the Lynx.

#### **KRAZY ACE**



Krazy Ace sees you pootling around the bizarre world of Crazy Golf. Knocking the ball into this clown's mouth should earn you points and save you shots.

Real golfing fans will probably be familiar with Awesome Golf, but if your idea of the game is restricted to a quick round of Crazy Golf on the promenade in Brighton, then watch out for Krazy Ace. Instead of hitting a ball around a

ards, here you play on a surreal mini-landscape, avoiding such hazards as ramps, chutes and chasms. You can use various features of the landscape to take shortcuts and save your valuable and limited shots. As a game, it's more like pool than golf, but the danger-infested world does provide some fun. The graphics are clever rather than spectacular, but sampled sound gives the presentation a lift.

#### BIKINI BEACH VOLLEYBALL



The prevailing image of volleyball is one of handsome, tanned young men cavorting gracefully around on a beach. This game takes that image to the extreme in a side-on view of America's latest craze. Volleyball, for the uninitiated, is a little like badminton, with-

out the rackets and with a big soft ball. The Atari implementation features all the best aspects of the game, including team-play, with the computer taking control of both the opposing team and your fellow player. You can

serve, volley and smash the ball, but above all else, you have to look really cool.



Got a tan! Got rippling muscles and a pair of Ray Bans! Only supercool "Station" beach bums need apply for Atari's implementation of the sport.



The Crystal Mines are packed with evil robot killers. These are the least of your problems as the whole mine could collapse around you at any moment.

#### **CRYSTAL MINES 2**

This sequel to the classic **Crystal Mines** is due for release later this month and features more of the same, with you in control of a mining robot in a subterranean world full of danger. This game bears more than a passing resemblance to First Star's classic, **Boulderdash**. As you creep

around the mines, collecting crystals, one false move could spell disaster: move the wrong rock and the mine will collapse. The baddies who inhabit the mine can also make life difficult for you, and clever use of explosives can be the key to success. This game has so much classic content and such brilliantly colourful presentation, that it can hardly fail to please: **Boulderdash** fans will love it.

#### LYNX BASEBALL

Baseball seems to be in vogue at the moment, with games available on all lost every type of console. Now it's the Lynx's turn. The content of this game offers no surprises: you simply hit the ball and run around a big diamond. Fielding, of course, has you bowling and catch-

ing in much the same way as any other game of this genre. Clever use of scaling makes the game look impressive, and the music and sound effects, featuring some very nice sampled speech, are stunning. This is definitely one for fans of the sport and so far it looks set to be the best hand-held version around.

Everybody knows that baseball is just the Yankee version of rounders. It's a lot more exciting though, with all the glitz and glamour that goes with American sport.



#### TOKI

One of the biggest hits in British arcades last year was the brilliant, if slightly odd, *Toki*. It tells the story of an unfortunate caveman

who, while on the way to visit his girlfriend, is turned into alarge monkey by an evil Stone Age magician. The magician kidnaps the girl and takes her off to his secret lair. Understandably upset by all this, our hero decides to take action. Having lost his natural cave man charisma and style, he has to resort to sheer animal strength and cunning to find his girl and overcome the multitude of hazards that await him.

Being a cave man, Toki hasn't really mastered the art of using weapons. He does, however, have one form of defence that should keep his enemies at bay. The monkey sprite spits out globules of sticky white fluid, which knock lumps out of any fiend unfortunate enough to get in the way. This

amazing phlegm can be upgraded by collecting special spit tokens dotted around the landscape. In addition, his jumping abilities can be enhanced by wearing special trainers and he can protect his delicate skull with a smart American Football helmet.

This is a platform game in the classic *Mario* mould, with more than just a hint of humour. The baddies all take the form





The prehistoric goon gets himself in more trouble than he can handle in this spot-on conversion of an arcade classic. Use your brain as well as your brawn!

of prehistoric creatures: you can kill almost all of these by spitting at them, but some need to be jumped on to end their reign of terror. Using the heads of hapless baddies is sometimes the only way to reach certain objects and this can really boost your score.

Every now and then, you'll come across a flock of, well, green things. Shooting these guys transforms them into coins and this is where the real points come from. The end-of-level baddies are imaginative and challenging and some of the platform problems are outrageously difficult.

Graphically, the Lynx version of *Toki* is almost identical to its arcade parent. The sprites are brilliant, the animation superb and the backgrounds amazing. The sound, too, is quite close to that of the original coin-op and succeeds in conveying the bizarre atmosphere. Considering how small the Lynx screen is, everything is remarkably clear and detailed, with none of the blurred vagueness that some Lynx titles unfortunately

Gameplay is where this game really comes out on top, though: it has exactly the right learning curve, with the player progressing a little further every time he plays. If this game is an indication of the future standard of Lynx titles, then things are certainly looking good for Atari owners. This is one of the few essential purchases currently available for the Lynx.



Simple Th	nings In Lite	
Disk Boxes	3½ " x 40 Cap 3½ " x 80 Cap 3½ " x 100 Cap 3½ " x 80 Banx Box	£5.95 £6.95 £7.95 £9.95
Mouse Mats. Etc	6mm Various Colours 4mm PVC Uner Mouse Holders	£3.95 £4.95 £3.95
Dust Covers	Amiga 500 Amiga 1500, 2000 Atari Universal PC 80 column Printer Monitor	\$3.95 \$4.95 \$3.95 \$5.95 \$4.95 \$5.95
Cleaning Kits	3½ '' Disk 5¼ '' Disk Multi purpose	£3.95 £3.95 £5.95
Misc.	Printer Stand, Tray Printer Stand, Tray Printer Stand Paper Holder 12" x9.5" Paper Holder 19" x12" Sheet Holder Monitor Stands Parallel Cable Coloured Lables 100 per Pack Coloured Lables 1000 per Roll	£8.95 £5.95 £12.95 £14.95 £4.95 £11.65 £4.95 £1.00 £7.95
Blank Disks	Certified & Guaranteed (1 for 1)	<del>2</del> 0.40
Printers	Selkosha SP1900 Plus	£125.00
Hard Drives	52 Mb Scsl, 9ms, 64k Cache 80 Mb Scsl, 9ms, 64k Cache 105 Mb Scsl, 9ms, 64k Cache 120 Mb Scsl, 3.7ms, 256k Cache 240 Mb Scsl, 3.7ms, 256k Cache	\$254.00 \$215.00 \$372.00 \$430.00 \$684.00
	All drives come with 2 years manufacture warranty	нз
	All drives bought with Atarl Kits come pre tormatted, fully assembled, ready to use	
	Hard Dlsk Kit (No Drive) Kit + 52 Mb Drive Kit + 80 Mb Drive Kit + 105 Mb Drive Kit + 120 Mb Drive Kit + 240 Mb Drive	£225.00 £399.00 £495.00 £525.00 £925.00 £1,069
Xtra-Ram	Unpopulated ½ Megabyte	£34.99 £64.99

Delive

2 Megabytes 4 Megabytes

For Further Information Please Phone

All Prices Are inclusive Of VAT.

Football Masters is the very latest Multi-Manager Football Simulator for 16 bit computers. After 4 years of development we are proud to announce the release of the most comprehensive football management game ever. It's waiting to test your skills right now! Features Include:-

Multi-Manager game for 1 to 4 Players. Three levels of difficulty.

Match highlights minute by minute, make substitutions or team changes at any time. Live injuries, yellow/red cards and named goalscorers. 1MB version has extra Graphics, animations and realistic digitised sounds. (An option can turn this feature off).

Full UK and European Cup itinerary. Includes FA, League, Zenith Data, Leyland Daf, European, Cup Winners and UEFA Cups. All cup match rules have been made as accurate as possible. Two Leg Ties, Extra Time, Away Goal Rule, Seeded Draws, Byes, etc.

All 4 league divisions with play-offs and league expulsion.

Real initial, surname, league career records, height and age entered for all players as at the start of the 91/92 Season. Five skill ratings per player, separate five for goalkeepers. Plus 15 other special attributes like Captain, Super Subs & Mobility.

A lively and real-time transfer market, with an approach facility, negotiate wages and contracts. Plus loans, free transfers and trainees. Unique and simple training system to improve player skills.

High quality printer facilities to list all the vital information. Masses of historical statistics on past games, players and manager. Quick game data load and save.

All screens updated quickly and displayed in a pleasant format, which is easy to use and comfortable to read. Fully mouse operated. Printed instruction booklet with plenty of diagrams. A separate Editor is available to change saved/initial details.



There are many, many other little things that make this game the most addictive and accurate interpretation of a Football Managers season. It would be impossible to list all the features in this advert but we assure you that this is the best. We have thousands of satisfied customers from our previous edition of this game, many are still playing it 18 months after purchase. See the order form below for details on how to order this incredible game. Available for all Atari ST's and Amiga's. PC

version coming soon.

#### 24 HOUR CREDIT CARD HOTLINE

600557 Answer Phone Outside Office Hours FAX (0702) 613747

MAIL ORDERS All the programs detailed in this advert are only available through direct mail from ESP Name ...... Address ..... Postcode ...... Tel . computer, please send me the following items: Quantity Description Unit Cost 19.95 Football Masters 512K Football Masters 1MB 24.95 12.00 Football Masters Editor POSTAGE (Non UK add £1.00, not BFPO)

enclose a Cheque/Postal Order made payable to ESP SOFTWARE. Cut out and post this form to:(photocopies or written orders are acceptable)

P Software (TO), 32a Southchurch Road, Southend-on-Sea, Essex SS1 2ND. UK.

If you're still trying to find your way around Delphine's alternative dimension, take some advice from Rik Haynes

## GAMES TIPS ANOTHER

#### SECTION ONE: 'EDJI'

First swim to the surface, then proceed right into the next screen, where you'll find some unpleasant creatures squirming around the floor and roof. These are very easy to kill: simply kick them and they will disappear. After destroying these creatures, walk through to the next room and finish off the rest of them. Stay in this room and practise running and jumping: the next room will require you to do both. When you're ready, walk into the next screen, where a large dark monster will appear in front of you. Quickly sprint left through the screens you just came through. At the end of the path, jump off the edge of the cliff and land on the hanging vine. The vine breaks, swinging you into the screen you started from. Run right back to where you first met the monster, but this time keep running. You're now con-

DIFFICULTY

fronted by two hunters who take you captive.

#### SECTION TWO: 'HICI' Using a slow and long

left and right motion, rock the cage until it falls onto the guard below. Grab the gun from the floor and run to the right. Wait in the next screen for a guard to appear and shoot him as soon as possible. If you're not quick enough to do this, hold the fire button until a small, white pulsating globe appears, then release the button and a shield will be constructed in front of your gun. Holding the button too long will produce a larger globe that shoots a large energy beam across the screen when your trigger finger is released. Try not to use this function yet or you will soon drain the gun of all its power. When you shoot the guard you'll release a prisoner, who from now on becomes a useful friend. Continue right to find him trying

to open some electronic doors. Stand just left of him and keep building shields until he runs through the doors: you should now turn and run too. Walk onto the lift and pull down, go all the way to the bottom of the shaft and walk into the next room: here you can see a thin energy line running up the wall. Shoot left and this will cut the power running to some more electronic doors. Proceed back up the lift shaft to the floor above and walk left. Blast through the doors by using large energy shots, stand above the hole and pull down, then walk left, stand under the next hold and push up, walk through the next door and wait for your friend to catch up. Now fall down the trap door he's just lifted.

#### SECTION THREE: 'FLLD'

Simply rolling in a few directions will get you past this part, first left until you drop, then right, right, left and right.

#### SECTION FOUR: 'LIBC'

Enter the energy chamber to your left. After a short burst you'll find yourself completely refreshed and the gun will work perfectly. Destroy the three doors to your right, walk past the next screen to your right and shoot the guard standing in front of you. Walk into the next screen and you'll see a large gap - you must land on the lower platform on the other side. You'll need a good run up and a long jump. Now, standing on the platform, destroy the solid wall of rock on your right and pass through.

#### SECTION FIVE: 'CCAL'

Fall down the first hole and then the next, run right into the next room and jump the spikes just after the bones. The next room has falling boulders: to get past these you'll have to run and jump all the way across. The next is pretty tricky: walk two paces forward, wait for a rock

#### HERE'S HOW TO DO IT...



DO crouch beside the small creatures and perform a leg swipe for a good long kick: if you're too close stand back and try again.




DO shoot the chain that holds the light in the room beneath your trapped friend. If he isn't rescued, you'll never complete the game.



DO shoot the power supply to the doors: this will save you and your friend from certain death



DO shoot the powerline and swim back to the surface.



DO take a long jump from the bridge. You should land safely, ready to blast through a solid wall into a labyrinth of caves.



DO pull the lever when the guard walks into the middle of the room – this will incinerate him and you can make a slow getaway.

## WORLD

in front of you to enter the screen, then run straight into the next screen. Run and jump across the first creature. Stand about a creature's length away from the next one and then push up on the joystick to jump across and continue into the next room. Kill the three hanging tentacles by using a large energy shot. You should see a tiny light blue dot just in front of the first creature: stand on it and then push up to jump. Push up again and you'll clear the other two. In the next room, stand on the edge of the hole, jump across the creature and run right until you hit a brick wall. Now destroy the wall which is on your right.

#### SECTION SIX: 'EDIL'

Walk left back to the last creature, stand behind the third spike from it and jump across both it and the hole. Walk into the next room and stand as close as possible to the first creature, jump across and

jump again. In the next room stand about a length away from the creature and jump both, and then run and jump the last one. Run straight past the next screen and you'll see a red bird - shoot it and continue left. Stand at the edge of the cliff and jump towards the hanging rock. Push up so that you're at the top of the rock, then make your way across from one to the other. When you jump towards the edge of the screen you should land on the big rock.

#### SECTION SEVEN: 'FADK'

Jump down the left side so that you're trapped and shoot the base of the rock. Run up the rock to escape. Proceed right, jumping the holes as you go, until you reach the end of the tunnel. Shoot the wall at the end and make a dash left to escape the rushing water. This is a bit tricky, but you'll make it in the end. The water pressure will build up and push you to safety. Run right, shoot the wall and

continue running.

#### SECTION EIGHT: 'KCIJ'

Your friend is trapped underneath. Run right into the next

room and shoot the guard who appears. Follow the next guard who is running into the next room and stand just in front of the three doors. Make a shield and take one step forward. The guard

will roll something at you: quickly step back and it will rebound and kill him. Continue right and use the next energy chamber. Walk right and crouch down: when the reflection in the globes stops in the middle shoot the large globe. Go back left and down the first set of stairs: when you're on the ground face left and make a shield. Kill the guard who enters, then run left and stand at the top of the stairs. Turn and shoot the hanging light - this will release your friend. Run right and you'll collide with another guard: when he grabs out, press the button to kick him, then run and dive for your gun and quickly shoot him. Walk right and crouch in the first full archway. Make a shield on the left then on the right, turn left and kill the first guard. Now turn and kill the other one.

#### SECTION NINE: 'LDCI'

Swim to the bottom of the water and left along the pas-

sage. First go up the second tunnel to receive some air, then down into the tunnel below. Shoot the power line and swim back to the start of the stage. Proceed right past the dead body.

#### SECTION TEN: 'LALD'

Jump down the hole and run right: quickly destroy the wall and keep running until you reach a dead end. On the roof of the passage there is a trap door. Keep using shields and killing the guards until your friend comes to save you. Run into the large black machine.

#### SECTION ELEVEN: 'KJIA'

You can now take you new wheels for a test drive. Press the bottom button to activate the rest of the controls. Press the lowest green button to your left and then the top green button which is also on your left.

#### SECTION TWELVE: 'LFEK'

Run right into the next room and kill four guards, then continue right to catch up with your friend again. Keep running and then the ground will be shot from beneath you. Crawl right and wait by the levers until the guard starts to walk in your direction. When he is standing in the middle of the room, pull the first lever to kill him. Pull the next lever and start moving into the middle of the room. Don't stop if you get shot at - just keep moving.

#### AND HERE'S HOW NOT TO DO IT ...



DON'T waste all the energy in your gun by taking random potshots. If you can't shoot the guard, give up and try again.



DON'T miss the air pockets. This section is impossible without the help of these lifesaving oxygen cocktails.




DON'T jump onto the bridge, aim for the ledge below.



DON'T waste time hanging around or the guards will eventually appear.



DON'T leave this guard until last, you can see his reflection earlier in the game and kill him.



DON'T ogle at the naked females or you'll get your come-uppance for being a Peeping Thomas.

#### TEBACK



#### FAST **DELIVERY SERVICE**

....and the keenest prices

Ring us now! 0636 - 79097 we're programmed to help

#### OF THE AMIGA PUBLIC DOMAIN

DISK PRICES		UTILITIES	3	DUCATIONAL		
1 to 9 disks	BU.07	ST Writer ELITE; High Quality Word	BE.01	Things to do with numbers; full	DA.01	Adventure S
10 disks12.99		Processor. Fully documented	DE 00	working demo! Plus: Kid Publisher		Including: Fu Indiana Jone
11 and over1.25		Faster than most commercial WP's.	BE.02	Kidprogs; Kids Graph, Kids Grid, Kids Music, Kids Piano, Kids		Adventure S
Postage and packing50p	BU.29 BU.34	B-Boot; Boot from drive B. Plus other		Notes		Including; Le
Catalogue disk	BU.34	utilities.	BE.03	Kidprogs; Kid Potato, Kids ABC, Kid Sketch, Kid Story		Utimas 1 to
* =Not STE	BU.36	Assistant Chef; Recipe database.	BE.05	Colourbook; Fun for the younger		Dungeon Mallows editing
e = STE Only	BU.37	Pools; Expert results predictor.		child, an on screen colouring book!		Bards Tale
Minimum order 3 disks!	BU.39	Fractal Zoom; Comprehensive	BE.07	Word Exact; Word puzzle help Plus: Starchart; astronomy program.		files and may
All disks guaranteed virus free!	BU.42	fractal generation program.  GEM fonts: 60+ Hi-res, Epson	BE.08*	Geography Quiz: good educational		DE
Gamos	BU.44	IMG utilities; Convert Degas, Neo.		game, plus Maths made easy		
Games	77.00	Tny etc, to IMG format!	BE.09* BE.10	Spelling made easy; with speech.  Jigsaw; uses any Degas picture!	BD.26	Snowman;
BG.01 Monopoly; Classic property game	BU.45	Planetarium; Astronomy program.	BE.11	KShapes and KShapes Plus; great	BD.33	STE demo;
Plus: Chess, Backgammon, USA Football.	BU.46	Mose Pointer; design your own pointer! 50 shapes included! etc	BE.12	Fuzzy felt style fun for youngsters. Shipwrek; answer sums in this fun	BD.34	capable of a What the B
BG.02 Haunted House; Platform game, Plus	BU.47	Eplan; CAD program for circut		game! + Guillotine Man; Hangman.	55.51	style fun. S
Daleks, Aggravation, Warzone.	0.000	design. Includes print program.	BE.13	Wolf nd 7 Kids; Multi-choice graphic	BD.38	ANI ST Ani
BG.14 Invasion; Graphic adventure.	BU.49	Typing Tutor; Includes lessons on	BE.14	Noahs Ark; Simple anagrams	BD.39	and Trash ( Teenage M
Plus:Cludeo style detective game.	BU.50	Home keys, numbers, capitals etc.	BE.15	Body Shop: Learn Human Anatomy!	60.38	Turtles then
BG.17* Spooks; Super Pac-Man version. Plus: Pipe panic; arcade favourite.	80.50	GEM Font Master; super font editing program, use 3 resolutions!		Build a skeleton and assemble organs. Dot to Dot; Join the dots to	BD.40	Space Stat
BG.18 Megadroids; Asteroids version. Plus:	BU.53	Opus Spreadsheet + charting		discover hidden picture, or design	DD 46	produced a
Hangman, Explode, Virus Killer.		program - Quality shareware! (D/S)	DE 46	your own!	BD,41	Monarch; le excellent gr
BG.19 Cards; Cribbage, Poker Squares, Solitaire, Kiondike, Blackjack	BU.54	Amateur Radio; Utilities Morse	BE.16	Chunnel; English/French Vocabulary text game.	BD.43	Prisoner; T
BG.20 Dungeon Master: Maps of levels	BU.56	tutor, Grayline calculator etc.  Your second manual to the Atari	BE.17	Spanish Verb Tutor; Very good.	2000	classic Patr
Plus: 40 + pages of hints, tips	20.00	ST, invaluable reference book on	BE.18	Plus English verb conjugation.  GCSE Maths; Tutorial/Revision.	BD.44	Acid Boss- freaks, good
BG.27 Strip Breakout; Knock out bricks to	1207 100	disk.	ME.02	EZGrade; Teachers grading prog.	BD.45	Life's A Bit
reveal a naughty picture.  BG.34 Assassin; Graphic adventure.	BU.57	ANI-ST (formerly Aegis Animator	ME CA	Molgraph demo; 3D molecular display.		Snowman;
BG.43 Wizards Tower; Superb Text and		costing £79.90!) + GFA Raytrace demo!		Search ; Good historical study program created with STAC.	MESS	music. Brill
graphics adventure written with STAC.	BU.58	FSelect; Good alternative file	ME.05	Play Spell; 2 levels from this	MD.21	The Brillian colour moni
BG.45* Orbit II; Great Arkaniod copy.		selector. Plus: Desk Manager.		educational platform game. B.Spell; Spelling Game with digitised sounds.	MD.22	UNION Der
BG.47 Vegas Gambler; Roulette, Poker, Blackjack and Slot Machine!	BU.59	ZX81 Emulator, +38 programs uses	ME.06	Kid Publisher Professional! Desktop		lots of amaz
BG.55* Froggy; Get the frog over the road	BU.60	original keyword entry system!  BBC Emulator, + Apple Emulator,		publishing for youngsters! Plus: Super Kidgrid, Kid Painter	MD.28	Whataheck Carebears
game. Plus: Caves of Rigel; Maze	50.00	disk toolbox; useful disk utilities!	_		MD.30	Cyber DEN
game. BG.56 Cribbage, Checkers; Yahtzee	BU.61	ZX81 Programs; 100+ files, use with		CLIP ART		Moring Wor
BG.57 Dungeon Master - NEW Dungeon.	DUICE	BU.59, 3D Defender, Pacman	DC.01	Small Symbols; Seasonal, Flags,	MD.32	
BG.58 Soko; 50 level puzzle game.	BU.64	Fractal Landscape Explorer, Mandlebrot Show, Spriograph.		School, cars, Disney, creatures	MD.35	Amiga BOII Aliens; digi
BG.59 Bubble Trouble; smooth Pacman	BU.67	Cardfile; Good name and address	DC.02	Titles: Headings, Christmas, Easter,		from this So
variation. Jumpster; Q-Bert style  BG.62* Millipede; old arcade classic.	Value of the	database with search facility.	DC.03	Halloween, Golf, Sports Logos; Trade marks, symbols,	MD.38	
BG.64* STumped; Cricket simulation.	BU.68	Magniwriter; ST Writer but with large		people, food, magazine titles	MD.42	space prob When Harr
BG.66 Mystic Well; D.Master Style.		text! Ideal for small children or people with reduced eyesight.	DC.04	Alphabets; Christmas Symbols, lots of eyes, happy, sad, wierd	MD.42	from film wh
BG.67 Temon; SEUCK arcade action. BG.68 Die Alien Blob; SEUCK shoot-up.	BU.72	STE Boot disk; Enables STE to boot	BC.08	Garfield, Beano Dandy pictures,	MD.43	
BG.69 Trax Quiz; Pub Trivia Style.	-	up in medium resolution! etc	DC.09	Picwitch enables easy view and print!  Viz Magazine; comic pictures, plus	MD 49	opening sec Jungle den
BG.70 Hac-Man; Great Pac-Man version!	BU.73	Noisetracker; Version of Amiga PD		culinery; utensils, food	MD.40	sample mus
BG.71 Pac-Man; Just like the orginal.	BU.75	music program + Sound modules.  Geneaology; Trace family tree.	MC.01	Boys and Girls; Pictures of small	MD.47	Police Squ
BG.72 Llamatron; Jeff Minter classic. BG.73 Make a Break; Pub Triva game.	BU.77	Art ST; Simple Art program.	MC.04	children in various poses.  Illuminated letters; Fancy A to Z,	MD 50	sequence o
BG.74 League Soccer; Management.	BU.78	Easy Text; Desktop Publisher!	0000000	Plus; Funny pictures	MD.50 MD.51	So Watt; Con Dark Side
BG.75 Bombed Out; Original STOS game.	BU.79	Business Letters; 100+ letters to		MUSIC	.mo.51	collection of
BG.76 Infiltration; 3D adventure game.	BU.80	we in your own word processor  Mono Emulator; Use mono progs.			MD.52	
BG.77 Alien Blockade; Arcade puzzle. BG.78 Pop Eyed; Pop quiz for over 18!	20.00	on your colour monitor!	SO.01	Midi Special; Steinberg switch, 32	MD.53	sampled sp Chad Jack
BG.79 Through the Looking Glass; Text	BU.81	Colour Emulator; use colour		track sequencer, midi channel scope, hi-tech trivia	mD.33	get wicked;
adventure featuring Alice. Excellent!	DUIDO	programs on your mono monitor.	SO.02		MD.54	Full Metal
BG.80 Skuldiggery; Boulderdash copy. Plus: Blaster, Defender version!	BU.82	Colour Space; Jeff Minter light show generator. Formerly commercial!		keyboards or computer; copy,	MD.55	drill instruct The Run; S
BG.81 Penquin; Original puzzle game.	BU.83*	Typing Tutor; STOS produced.		transpose or output. Plus: Soundcomputer.	MD.35	sequence p
BG.82 Operation Crisslefridge; Puzzle	BU.84	Mouse Tricks; Accelerator etc. Plus	\$0.03	16 Voice Synthesiser; multi voice	MD.56	Valley Girl
game! Plus: Sleuth, Cludeo style.	DUOS	disk manager. (accessories)		record, filter of controllers, variable	440.55	amusing Fr
BG.83 Hunt the Wumpus: Classic Game. BG.84 Drop It on Em; Bomber version.	BU.85	Shoot-Em-Up Builder Kit; Create your own games with this STOS	0000	resolution metronome	MD.57	Walker; Cla
MG.01 BOLO; Arkanoid variation, bat can		utility.	50.04	Chord Dictionary; Features 2500 chords, 156 scales, 84 modes	mD.30	featuring St
move all over screen! (col/mono)	MU.05	Sheet v2.0; Spreadsheet with tutorial		excellent aid for guitar and piano.		computer.
MG.04 Bumper Jack; STOS platform game.		Lotus Comp. 1280 X 280!	S0.05	Alchimie Jr; Powerful Midi	MD.59	Walker 2; A Walker batt
MG.05 Mars Maze; STOS platform game. MG.08* Star Trek; Next Generation.	MU.07	Gemini; NeoDesk style deaktop.  Hard Disk utilities; Invaluable.		Sequencer many features! (mono) (D/S).	MD.60	Skid Row b
mo.co Star Fren, Next Generation,	MO.12	TIDIO DISK UTITUOS, ITVAIDADIE.		(U/S).		STATE OF THE STATE

Solutions; (66) uture Wars, Bards Tale, es, Zork 1,2 and 3.... Solutions, (62) Leather Goddesses, Kult, 55, Space Quests..... Master Editor: Demo

ng of first 2 levels.
Solution; Includes text

aps of levels

#### EMOS

n; digitised animation! o; see what your STE is and be amazed. Butler Saw: End of the pier

Slightly naughty.
nimations; Juggling Lamps
Can demo. Needs BU.57.

Mutant Hero Turtles; Good ation; Cyber Studio animation. Excellent

Impressive animation with graphics and music.
Theme music from the

trick McGoohan series s-Burn 2; for all you acid od sounds and graphics.

Sitch by Lost Boys. n; digitised animation and liant! (MB)

iant (MB)
iant UNION multi demo
onitor and joystick required.
emo 2; The Cuddly demol
azing animations.

ck demo collection.. by the s again, stunning! (MOS; Buzy Bee, Saturday

orkout, Chasers....
o; 400 colour version of DING! Movie ST; Animation

gitised sound and pictures Sci-Fi classic! imation of voyager style

bbe spinning in space.

Irry Met Sally; Funny bit where Sally demonstrates

Good sample of the equence from the TV series. emo; Cartoon style film with nusic and sound effects!

uad: Sampled opening of this great series! (MB) Care Bears do it again!

of the Spoon; Superb of stunning demos!

Demo; Digitised film slips

speech, sound effects. ckson; Hear the drummer d; sampled sound demol

d, sampled sound defining a land and a land a land

Frank Zappa song. no; Need you tonight! Classic Amiga animation Star Wars Walker &

ttles with a helicopter

MD.60 Skid Row by Alliance; Superb

GUARANTEED RETURN OF POST DELIVERY

DEPT STR 6 MUMBY CLOSE, NEWARK, NOTTS, NG241JEZ

Cheques, Postal orders or credit card facilities are available





## DAMOCLES

The scale and time limit of Damocles pose a few problems for most people. Try Rik Haynes' handy tips for size

## DIFFICULTY RATING

#### **IMPENDING DOOM**

The oceanic world of Eris is populated by nine islands with the inhabitants living in single city states. Almost all of its surface is water — making it glow like a giant sapphire as it resides in the fifth position in the Gamma Galaxy. But a catastrophe is about to befall Eris. The giant comet Damocles is hurtling towards it and will collide in a few short hours unless you can prevent it from doing so. But how?

#### WELL-TIMED STRATEGY

Intelligent life is found on all of the planets in the Gamma solar system - and you will have to visit them all, and explore all of the cities, searching buildings for useful objects if you are to save Eris. Needless to say, while you're doing this the hour of doom is drawing near. However, timesavers are at hand in the form of transporters, which can can be picked up, relocated, and flown through. And it goes without saying that the faster the vehicle you have, the quicker you can nip around and pick up clues

#### FINDING THE MIDAS PYRAMID

Read the alien inscription in the secret room at the base of the sphinx door on Acheron (co-ordinates 00:03 or 06:03). Go on foot while holding either 'reading glasses or red herring'. The pyramid number given is 68 09 20 33. Find this pyramid, among the 16 million plus other ancient tombs on Midas. A knowledge of hexadecimal is useful when trying to recognise the number logic as you fly over. It can take 10 minutes to work out which pairs of numbers in this group are the most significant. If you give up, fly to planet co-ordinates 577, 341. Use the magic crystal in conjunction with the Book of Wishes found in Eris' capital city at13:15 - but do



Many of the buildings in this game have roof-top security cameras — so make sure that you approach them carefully.



The vehicles in Damocles offer excellent vision. Remember to look out of the windows and check for signs of hostility before you disembark.

save the game before you use the book. The Magic Crystal Wish can save Eris by either blowing up or diverting Damocles.

#### PROGRAMMING THE AUTHOR'S COMPUTER

If you want to 'switch off'
Damocles or Icarus, go to the
author's house on Birmingham Island (13:14). The
author's chair has to be taken
outside before it can be used,
and you can also take a ride
in it. Be warned, though, that
the author's computer can
create absolute chaos!

#### **EXPLOSIVES**

It's going to take a hefty amount of TNT to destroy Damocles: these are the locations where you can grab some:

LOCATION	COORDINATES
Hantzen Lab, Bare Island	06:05
Hathaways (Lift!), Snow Island	06:04
Ind Co-op A, Ur City	01:02
Ind Co-op B, Ur City	05:02
Windmill, Dion North	00:05
Radar Station, Theon	02:03
Vulcan Island, Gaea	80:80
	Hantzen Lab, Bare Island Hathaways (Lift!), Snow Island Ind Co-op A, Ur City Ind Co-op B, Ur City Windmill, Dion North Radar Station, Theon

#### CLUES

These will offer a trail that leads straight to solving the game. Don't forget there's more to this game than just stopping the imminent impact of Damocles...

ITEM	LOCATION	COORDINATES
Photocopier	Logos	04:02
Filofax	Metis	00:06
Answerphone	Dion, Bare Island	02:11
Wallphone	Metis	05:06
Wallclock	Ch'dea	04:01
Blown Safe	Dion Bare Island	02:11

#### **HIGH VALUE OBJECTS**

Use these at the Trading Posts, which are scattered liberally around the Dialis star system, to get yourself something really useful:

ITEM	LOCATION	COORDINATES
G'house effect	Dion North	00:03
Gold	Solon	01:01
Gold	Chaldea	06:06
Gold x 4	Tolosa	02:01
Piano	Ur City	09:02
25,000,000 ECU	Capital	15:12

#### PROTECTIVE GEAR

Life in outer space can be tough, but these pieces of equipment will give you the edge:

ITEM	LOCATION	COORDINATES
Acme Universal Suit	Trading Post, Dion B'ham Island	09:14
Pressure Suit	Trading Post, Capital City	15:03
Heat Resistant Suit	Power Station, Capital City	14:05
Parasol	Outside Location, Capital City	12:04
Thermal Undies	Gun Store (1st Floor), Bare Island	06:06
Electric Fire	Flying School, Capital City	09:09

## GAMES TIPS

Having problems getting through to the next level? In need of a cheat for unlimited lives and energy? Hold tight, for help is at hand in the form of the ST Review guide to game hints and tips



Getting spiked by the darts in the Strong room? You RATING should go to the Cask room and pull

ANOTHER WORLD (DELPHINE/US GOLD)

officulty If the big, bad, ugly

these hassle-saving pass-

words for each and every

stage of the game: EDJI,

GABK, LALD, KJIA, LFEK.

HICI, FLLD, EDIL, LIBC, CCAL,

KCIJ, FIEI, ICAH, LDIJ, LDCI,

hindering the RATING escape back to your

own world, try

looking fellows are

the lever twice. Then go back to the Strong room and pull the lever there. This should stop the darts. To unlock the door in the Ekbers room, press the button four times, push down the button that is revealed, then hit the original button three more times.



Another World: Delphine's new adventure is a tough nut to crack.

Elite: This classic trading game can still hold a surprise or two. . .



F-15 Strike Eagle II: Watch out for SAM sites and other nasties.



Gods: The Bitmaps made this one of their most difficult games.

#### CAPTIVE (MINDSCAPE)

DIFFICULTY Lure the bad guys into a doorway and close the door RATING before they can follow you. This is the

easiest way to stop them. If these aliens are closing in from both directions, stand in the middle of them and click on sleep.

The aliens will kill each other after a short period of

#### **DUNGEON MASTER** (FASTER THAN LIGHT)

DIFFICULTY Looking around for extra weapons is a time-consuming RATING task, but this is where you find

some of the tastier ones: Speedbow (level 10), Bolt Blade (level 11), Sceptre of Life (level 7), Sling (level 3).

#### (FIREBIRD)

DIFFICULTY When asked to enter the password, type 'SARA' fol-RATING lowed by the correct code. This

sneaky cheatcode will enable you to install extras on your ship. Press '\*', then use these codes: '3F 01'(cloaking device), '38 01' (military laser), '32 01' (docking computer), '2F 01' (energy bomb), '24 01' (ECM system), '18 FF' (extra cash). Pressing 'ESC' returns you to the normal game.

#### **F15 STRIKE EAGLE II** (MICROPROSE)

DIFFICULTY Blowing up all the SAM radars means the enemy can't RATING pinpoint your F15 in the skies above and,

consequently, they will be unable to accurately launch missiles at you. Leave any hostile air bases until last because these are the most heavily defended locations in the game.

#### GODS (RENEGADE)

The Bitmap Brothers programming team made this one RATING of the hardest games to complete.

Crafty cheaters can nudge the odds in their favour by typing 'SORCERY' on the password screen. This will give you infinite lives.

#### HEIMDALL (CORE DESIGN)

RATING

To keep your party of Vikings alive, collect food wherever possible.

Then, back at the ship, share this bounty with the rest of the group. Before leaving the ship, give all the gold to one person and the keys to another. Remember, you can always store extra items on the ship for safekeeping.

#### (SYSTEM THREE)

DIFFICULTY

For some very unusual background graphics, RATING try these special codes while play-

ing the game: 'PAC' 'WORM' 'SPID' 'BIRD'. To become totally invulnerable, and bet-

ter than the mighty Bruce Lee himself, simply press the space bar when your weak character is knocked down on the floor.

#### JIMMY WHITE'S WHIRL-WIND SNOOKER (VIRGIN GAMES)

RATING

Watching an amazing 147 break on TV only happens once every 10 years. Now you can

watch this monumental feat on demand, by simply entering the Trickshot menu, pushing the 'F7, F4, F1' keys, then going for a Demo.

#### LEANDER (PSYGNOSIS)

RATING

DIFFICULTY Completing each level without a little bit of help can be frustrating and very tedious. So,

why bother? Quickly progress to the next level with the passcodes 'ZXSP' for level 2 and 'LVFT' for level 3. To activate the cheat mode use 'ESPR'.

#### **LEMMINGS** (PSYGNOSIS)

RATING

DIFFICULTY Having problems getting those dopey little blue guys through each level? Try these

passwords for the end stages of each section: 'GLCO-JLMODU' (level 30 on fun); 'JMGMCKNMFT' (level 30 on tricky); 'IJHMFHFKHY' (level 30 on taxing) and 'FINLLFI-IJQ' (on mayhem).

#### **LOTUS TURBO CHALLENGE 2** (GREMLIN)

DIFFICULTY A game of Duck Shoot will appear if you type 'DUX' RATING before the start of play. 'DEESIDE'

allows you to always qualify and 'TURPENTINE' stops the clock. You can start on any level with the following codes: 'TWILIGHT' (level 2), 'PEA SOUP' (level 3), 'THE SKIDS' (level 4), 'PEACHES' (level 5), 'LIVERPOOL' (level 6), 'BAGLEY' (level 7) and 'E BOW' (level 8).

#### THERE'S 30 IN ALL, COUNT 'EM...

#### MANIC MINER (SOFTWARE PROJECTS)

Л

Playing the original eight-bit adaption of Manic Miner RATING helps you get started as the entire

screen can be seen at once. After collecting all the items on any stage, try to quickly reach the exit - even if you have to let Willy fall down the total length of the screen.

#### MICROPROSE GOLF

DIFFICULTY Instead of hitting your golf ball straight at the hole, RATING move the cursor to the left of the

screen, attempt the hardest hit possible and let the snap fall all the way to the right.

#### POPULOUS 2 (BULLFROG/ELECTRONIC ARTS)

DIFFICULTY Trying to become the ultimate God will require hun-RATING dreds of experience points. This code

will turn you into the most powerful guy around - 'ADKI-WBKDCJZLTUWZ'

#### POWERMONGER (BULL-FROG/ELECTRONIC ARTS)

When starting a new game always watch your oppo-RATING nents first to establish what

route they will take. Also, try to make an alliance with the strongest side.

#### **PRINCE OF PERSIA** (BRODERBUND/DOMARK)

Possibly one of the best animated arcade adventures RATING ever, the confrontation of your own

reflection is simple. Just walk into your "other self" to become "one" once more.

#### RAILROAD TYCOON (MICROPROSE)

DIFFICULTY Sid Meier's classic railway building simulation is an RATING exercise in money management. But you can avoid an overdraft by

pressing 'SHIFT and 4'. Your cash will be instantly increased.

#### RAINBOW COLLECTION (OCEAN)

Л

Obtain bonuses by using the following passwords: 'SSS-RATING LLRRS' for fast rainbows, 'RJSB-

JSBR' for double rainbows and 'BLRBJSBJ' for the speed up, fast feet.

#### ROBOCOD (MILLENNIUM)

DIFFICULTY Even someone as tough as Robocod could use a little RATING spot of invincibility from time to time.

Just collect the bonus objects in this order: 'CAKE, HAM-MER, EARTH, APPLE, TAP'. The initial letters of the words spell "cheat", of course!

#### **ROBOCOP 3** (OCEAN)

DIFFICULTY If you're still having problems with the van at the begin-RATING ning of the game, then just drive

along the left-hand side and keep crashing into the side of the vehicle.

#### RODLAND (STORM)

Are those big blue whales and dumb elephants becom-RATING ing a pain? For fast relief just quickly

pause the game and press 'HELP' five times. A small blue heart will appear when you return to the game; this indicates that an endless amounts of lives are available to vou.

#### SECRET OF MONKEY ISLAND (LUCASFILM **GAMES/US GOLD)**

The governor's dogs stand guard over the house, so RATING use some stewed meat and yellow

flowers from the forest to make them sleepy. As swimming in these Caribbean

waters isn't such a good idea, you should try using the cannon to shoot you across the water for a bit of shore leave.

#### SILKWORM (VIRGIN GAMES)

DIFFICULTY As controlling a jeep and a helicopter at the same RATING time can't be the easiest thing in the

world, then it follows that Silkworm shouldn't be one of the easiest shoot 'em ups ever created, so type 'NCC-1701C' to even the score.

#### SPEEDBALL II (RENEGADE)

DIFFICULTY For a sure win (almost), invest in some intelligence in RATING addition to armour and strength. Diag-

onal shots will make it harder for the goalie to save. By the way, more points are awarded for longer shots.

#### THUNDERHAWK (CORE DESIGN)

DIFFICULTY Flying below 250 feet will hide your craft from the RATING radars and undue attention from

enemy fighters and helicopters. But some weapons require you to be above a certain height - for instance, the MK81 and MK82 bombs should be dropped from a height of 250 feet and 500 feet respectively.

#### WOLFCHILD (CORE DESIGN)

This howling success from Core is lycanthropy at its RATING best. Try jumping into any solid wall,

as most of them have hidden passages behind them.

#### XENON II (RENEGADE)

Want to see a few levels ahead? Pause the action and type 'RUSSIAN AIR'. You RATING can skip levels by

pressing 'N' when the game is restarted.

IK+: Try 'PAC', 'WORM', 'SPID' and 'BIRD' for results.



Captive: Derring-dos and androids in another galaxy.



Lotus II: some of the later stages will test you to destruction. . .



Manic Miner: An early ST game with its own eight-bit section. .



Powermonger: Establish what route your opponents will take.



Prince of Persia: sharpening your fencing skills will pay dividends.

#### DIAL - A - TIP

Cheats, Tips, and Game Solutions

CHEATS GALORE 0891 101 234 MEGATIP GAMESLINE 0891 445 987 ST GAMESTIPS 0891 445 787 SHADOW OF THE BEAST I AND II BARBARIAN II SOLUTION 0891 442 022 FIRST SAMURAI HELPLINE 0891 445 926 MAGIC POCKETS/RODLAND SOLUTION 0891 445 928 COMPUTER FUNLINE 0891 445 799 FOR INFORMATION ON ALL OUR HELPLINES 0891 445 904

ALL LINES UPDATED WEEKLY

PROPRIETOR:- Jacquline Wright, P.O. Box 54, Southwest, Manchester M15 4LS Calls cost 36p per min at 'cheap rate' and 48p per min at other times

#### MUSIC MUSIC

We are THE specialists in Public Domain for the Atari ST/STE.

#### And that's not all.....

- \* Books on every aspect of making music on your computer.
  - \* Competitively priced commercial software
    - \* Books full of sheet music
  - \* PD Library dedicated to music software

#### "STUDIO" CASSETTES

These C40 chrome cassettes have been specially commissioned by us with low noise and high quality in mind and are ideal for the musician who wants to record his work. Only £6.50 for 5.

#### MUSIC SEQUENCES

Following the unprecedented demand for our recently advertised "Sequence Sampler" we are now repeating this unbeatable offer.

#### Look!!!!!

SEQUENCE SAMPLER VOL 1 £14.95 SEQUENCE SAMPLER 2 £10.95

> Or the set of two for only £19.95 Sample cassette £2.25

Please make cheques and postal orders payable to MELVILLE MARRIOTT.

#### MELVILLE MARRIOTT

Music Media Dept (STREV) 46 Market Square, WITNEY, Oxon OX8 6AL - Tel: (0993) 779500



#### IST SOME OF THE FEATURES FROM OUR SERVICE

PRICES - While there are exceptions we believe that in general we offer the best value for money with prices from 50p (see catalogue for details).

TOP QUALITY - Only the best of PD gets into out catalogue. Out of nearly 3000 PD disks eviewed y have only been able to compile 900 disks and we

delete old and superceded

FULL - All disks are well filled with up to 40 programs on a double sides disk, unlike some PDL one program per disk

art package, the for simple DAP. 23 ART 07 Super

ENCHA

Matt + Dust Cover ONLY £5.00 OFFER ENDS

DUTL 23 ZX81, BBC BASIC CPM emulators plus ther goodies like the ZX81 comes with 35 listings to load and run, and more.

DAST 01 PLANETARIUM simply the best PD Astronomy program. SKYMAP another great Astronomy program plus aSTronomer.

DARC 13 FUZZBALL TENNIS PICK POCKET ROLL n NUDGE, KILLER CHESS a superb collection of ARCADE GAMES.

FAST SERVICE - All PD orders dispatched

CUSTOMER HELPLINE - Stuck with a program? Then please ring as we run/test all software before living and can living get you going.

RELIABLE - We have been trading as a full time PD Library Sice May 89 and part time before that. We are not the of those "Pop up & disappear libraties"

DBRD 01 MONOPOLY, LAZERCHESS, OTHELLO, CHECKERS, WHEEL OF FORTUNE, SUPERSIMON, MASTER VIND and more a superb collection of BOARD GAMES.

DARY 05 ANIST

Open animation package formerly sold at £0.00 now D. VAN COUGH Paint package with animated spaces. 4 LANDSCAPE Generators including OPNASIS and a CAD Package.

DMOS 03 The ACCOMPANIST SEQUECER From H. COSH, WADDINGTON, 32 TRACK SEQUECER DLX PIANO Turn your ST into a synth. TakeBOX and POP MINIS DESKTOP MUSIC

DWPR of ST WRITHAY 2 and FIRSTWORD, The 2 best word propossors for the ST(E) plus a spell checker, print spooler and a selection of ready to use

ODD 07 THE WORLD OF STARTREK Over 300K of text interviews and biographies from the orginal STARTREK and NEXT GENERATION plus loads of pictures from both series. A must for all TREKKIES!!!.

WIZARD P.D WS. 178, Waverley Rd, Reading , Berks, RG3 2PZ Tel: 0734 574685

For disk catalogue send blank + S.A.E. OR 70p Paper or disk catalogue free with order on request P.D Disks 1,2,3.....£2.25 4+....£2.00 We also stock Budgie, POV and KME disks

#### ST ADVENTURE

ST DISK MAG CREATOR (A great new 'zine creator!)


UTIL 102 ALMANX (Superb new almanac and calender prog.)
UTIL.111 THE PACKER EXPERT (Ice v2.4, Jam V4.0 + 3 others) (1.95)(1.95)(1.95)FRANGLAIS 1-4 (ALL FOUR parts of this French tutor) WORDS & IMAGES (Great new set of IMG clip art) CLIP.13 ALCHIMIE Jr (The best sequencer in public domain) (1.95) EVERYDAY ADVENTURE (Latest from Tony "CAT" Stiles!) (1.95) KNIGHTMARE MAPS! (Fully detailed set of maps) (1.95) MIDI.22 ADV.60 MAP.15 SW.16 DARKWARS HELP (Maps & Solution from the author!!)
SLD.30 WWF SLIDESJOW (STF trashed it now it's a MUST!!)
SPECIAL 7 GREATEST CHEAT DISK IN THE WORLD (Over 350 of "em) (2.50)(1.95)SLD.30 MGDEM.80 GNOOGUNGUMBAR DEMO (Brilliant new STOS multi-dem) (1.95) Over 1100 disks including FULL Budgie & ZENOBI LICENCEWARE RANGE! Send blank disk & stamp (or 50p) for D/S fully detailed catalogue [FREE FIRST CLASS RETURN SERVICE- ALWAYS!!]

STA PD LIBRARY

32 MERRIVALE ROAD, RISING BROOK, STAFFORD, STAFFS. ST17 9EB

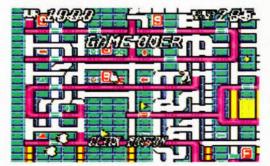


# PRODUCT KNOWLEDGE





PD games - fun for free!



P-p-p-pick up a PD penguin.



Education is the order of the day.

# PD ZONE

Our monthly look at home-grown software, including this month's six best games, six programs to boost or enhance the use of your ST and the top five utilities for artists.

### STEP LIGHTLY 122

It's funky, it's futuristic - it's Fractal Music Composer.

### HIS MASTER'S VOICE 124

**MIDI Studio Master** - reviewed, rated and compared with its competitors.

# NEW DIMENSIONS 128

**STOS 3D** makes the dream of programming in more than two dimensions a reality.

# FULL THROTTLE 136

Two of the latest screen accelerators fight for pole position: NVDI and Quick ST 3.0

### TOP 30 EDUCATION PACKAGES 138

Part one of a series...

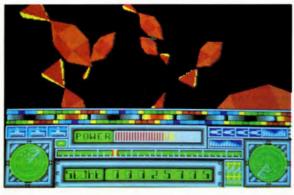
### REPAIRS MAP 145

Need an ST technician? Then look no further...

When people make the right purchase, they buy items that they need, will last them for a long time and therefore save any costly mistakes...

That's why when we review new products in ST Review, we compare them with similar, existing items whenever possible - to make it much easier for you to make the right buying decision.

Clear, concise, information boxes with all the information that you require and, wherever needed, comparison tables take all the hard work out of finding the products you need.



It's time to write your materpiece with STOS 3D.

# PACAMES SIX GREAT GAMES

# WHAT IS PD?

Public domain, shareware, licenceware and - yes - even beerware exist. But what precisely are they?

he software that's sold by PD houses is divided into four distinctive categories: Public Domain proper, Shareware, Licenceware and Bulletin Board distribution.

The most readily available type of software is PD. Quite simply, the rights for any software that falls under this head-

ing has been waived. For reasons best known to the individual authors, whether it be public recognition of their works or the hope that their disk catches the eye of an employer, programmers relinquish all rights they have to their programs so that they may be copied and freely distributed without charge.

Licenceware means more or less the same as Public Domain to users – the differences lie with the stockists. In the case of Licenceware, the author places his program in specific PD libraries and only they are licensed to sell it. The library must then pay a royalty to the programmers' company for every disk it sells, which works out at around 50p per copy.

Shareware is a shadier area altogether. It is freely distributed in the same way as PD, but if you use the program regularly you are expected to register the copy you have with the author and pay him a small fee (usually about £5.00). This is not as strange as it sounds, as the user is often rewarded for his honesty by the author, who may hold back an updated version of his program to be sent only to registered users. Some programmers even include little bugs on the disk to encourage registration.

Bulletin Boards break away from the traditional form of mail order libraries and are operated by computers linked to modems. By connecting a modem to the telephone system anyone can set up their own Bulletin Board.

Most combine their ST and modem with a hard drive on which the PD and Shareware is stored. The system only allows users to swap programs with each other – hence the absence of Licenceware products – but some less scrupulous operators have been known to include full-price commercial games on their inventory, as was the case with *Robocop* 3 two weeks after its commercial release.

Although the systems are quite wide-spread, the amount of programs they can hold is limited by the size of the hard drive being used. The long phone calls required are also expensive, and it's not unusual for a library just starting out to receive a £3,000 bill for the first quarter. However, if you do have a modem, contact numbers are regularly published in the computer press – **ST Review**'s list of modem numbers is printed on page 168.

# REVENGE OF THE MUTANT CAMELS



Daft but delightful, Revenge of the Mutant Camels is one of the most deeply dippy games on the circuit – it's also one of the best. . . .

• WIZARD PD, 178 WAVERLY ROAD, READING, BERKS, RG3 2PZ • DISK NO: ARC44 • MEM-ORY 512K • SHAREWARE

IN BRIEF: A strange and wild horizontally scrolling shoot-'em-up game that takes a camel and, in two-player mode, a goat as its main sprites. There are loads of weapons and power-ups to be found, as you run, trot, gander and gallop across the plush multicoloured backdrops of varying weirdness. The pick-ups fall by the bucketful and serve to make your ship of the desert more like a Chieftain Tank of the dunes as the world you travel through screens of increasingly hostile enemies.

These can be anything from bomb-dropping vultures to manic Gameboy and Lynx users. The surprises and weird little touches, such as the occasional cigarettes which the camel picks up and smokes, never cease to amaze. In two-player mode the goat can jump on your back and double the fire power. For sheer originality this is a winner, but the action is often less controllable than you might be used to. However, the usual great samples found in Llamasoft games give it a boost, and there's no denying that this will go down as an all-time great PD game.

ST REVIEW COMMENT:
"Great game for PD. Don't
expect a fantastically presented arcade monster, but
do expect some entertaining
surprises."

000

You are about to enter the PD Zone, an area beyond belief where games and all manner of useful utilities can cost you next to nothing...

# FOR YOUR ST VIOLENCE SUGGESTION

• COMPUTE "IN" STYLE', 64 CASTLE HILL ROAD, HINDLEY, WIGAN, LANCS WN2 4BJ • DISK NO: M626 • M: 512K • SHARE-WARE

Violence is one of the best shoot-'em-up games I've seen anywhere. The screens are excellently drawn and are bursting with colour and frenetic action. All the sprites are detailed and, instead of changing every now and again, they constantly throw up new designs and types of craft to come at you. Scrolling is exceptionally smooth and there are even a couple of lev-

els of parallax to contend with. The whole thing is reminiscent of **Xenon 2**, which is a great achievement. Although it's not as slick as the Bitmaps' version, it's a fairly accurate clone.

Extra weapons can be bought by holding down the fire button for a certain amount of time. This does prove a bit annoying, as you keep accidentally entering the shop when the action gets really hectic.

There are over 20 weapons to select from and the longer you survive in the game zone, the more credits you earn to put towards your armament. How many levels there are is anyone's guess as the speed and the density with which the aliens wreak their relentless attacks can be too much for your reflexes. Brilliant stuff, rarely seen on PD.

ST REVIEW COMMENT: "One of the best games you can buy on the PD circuit. You won't believe that it's Shareware, it's so good. Buy! Buy! Buy!"

00000

# PENGUIN

• WIZARD PD, 178 WAVERLY ROAD, READING, BERKS, NG3 2PZ • DISK NO: ARC46 • MEMORY

In scenes reminiscent of *Pipemania* and *Lemmings*, *Penguin* succeeds in being totally enthralling. Your task is to safely guide the Lemming-like birds along a series of platforms, bridging the gaps in between by using a series of arrows, plugs and covers to reach an escape pit that awaits them at the bottom of the screen. Avoid the four out of five chasms that are filled with bubbling goo, otherwise it's instant death and game over.

Psygnosis doesn't have anything to worry about as far as quality goes. The game has a



limited number of screens, and the basic formula of bridging gaps in between platforms, plugging holes and escaping to the exit doesn't change their appear-

ance that much. The personalities of the little creatures and the appeal of simple, but addictive, puzzle games are enough to see you through many a night. The ability to change the rate at which the penguins tumble adds a new dimension. The sound effects and presentation are great and these sprites have a character all of their own.

ST REVIEW COMMENT: "Fast paced and frantic. Owing much to Lemmings and Pipemania this is not a clone but an absorbing combination of the two."

0000



The tumbling animals are having a hard time of it. So many platforms, so little time.

# PD ZONE TOP TEN

0

ST WRITER £2.00

Used by many libraries to compile their catalogues. As easy to use as an editor or word processor.

2

FIRST WORD £2.00
A superb printer driver that supports nearly everything from the Taxan 810 and Epson printers to Panasonic and Corona models.

3

DOUBLE ART 5 £2.00

An excellent compilation of some of the most widely-used art programs around.

4

VAN GOGH £2.00

A colour painting package that even incorporates a sprite designer. It also makes use of a good animation feature.

ø

LLAMATRON £2.00
A game that's as old as the hills
but still sells by the bucket-load.
Sheer brilliance.

0

TETRIS £2.00
The best version you're ever likely to encounter outside an arcade. A great conversion that maintains the addiction factor.

7

STAR WARS £2.00
Play the whole of level nine from
the official version of the game
with this demo. Great sound and
graphics with infinite lives.

8

PUBLIC PAINTER £2.00
The fantastic mono drawing package that lets you play with almost any picture format.

0

NOISE TRACKER £2.00
Create and play your own music on the ST. Quite easy to use and compatible with most sample modules found on the PD circuit.

10

UTILITY 100 VIRUS KILLERS £2.00
Never be plagued by unwanted
viruses again. Over 100 virus
killing programs with which to
furnish your arsenal.



### OVER 3.000 DISKS OF PUBLIC DOMAIN. SHAREWARE AND LICENSEWARE

After many years supporting the Atari ST, Floppyshop are now the largest stockist of high quality, low cost software in Britain. Our nearest rivals are several hundred disks behind us! Our full catalogue is disk based and uses a customised version of the popular Hitchhiker's Document Displayer. It received a highly favourable review in the January 1992 issue of Shareware Shopper. For a free copy, send us a blank disk with a note of your name and address. Alernatively you can send a Cheque or PO for 80p and we'll supply the disk. We can guarantee you will not be disappointed. No-one beats us for service. All orders received by 2pm are despatched the same day. We also accept payment by VISA or Mastercard, either by post or telephone.

### BUDGIE UK AND SHOESTRING LICENSEWARE STOCKED

Floppyshop were one of the first distributors for the Budgie UK and Shoestring Licenseware ranges. Budgie produce games, demos, disk magazines and utility software. Shoestring specialise in educational software for young children. Both organisations produce programs which are comparable to full price software but at a fraction of the cost. With utility software at £3.95 and everything else at £2.95, you're really getting a bargain! Only approved distributors like ourselves are allowed to sell these titles.

### MORE NEW TITLES THAN OUR COMPETITORS

With numerous top contacts throughout the world and a good working relationship with software With numerous top contacts throughout the world and a good working relationship with software authors, we add more new titles to our catalogue than any of our competitors. The catalogue is updated every two months and during 1991 the lowest number of new disks added was 150, we actually added 184 on one occasion! This is even more surprising considering that we accept only the best titles and typically reject about 20%-30% of all submissions. If you have written a top quality program and would like us to include it in our collection, send it in for evaluation. If we accept your work, we will swap between 2 and 4 disks of ours for each one of yours. Please don't split your programs over more disks than necessary. We will be fair with you and expect the same in return! If we don't accept your programs, they will be returned to you.

### PROTECTION AGAINST THE GROWING MENACE OF COMPUTER VIRUSES

If you've tried the demo version on the July 1991 cover disk of Atari ST User, you will no doubt have found at least one Virus in your collection. It is more than likely that you found several. For a mere £6.95 you can have the full version of this invaluable program and check every new disk you receive BEFORE you risk infecting the rest of your collection. Low cost updates will be made available to all registered users. Remember, prevention is better than cure! At £6.95 it's simply not worth taking the chance. Buy PVK now, before Viruses destroy your valuable data!

Please make Cheque or PO (UK currency only) payable to Floppyshop. Major Credit Cards welcome. UK Postage FREE, Overseas Postage to: Europe £1.00 per order, Rest of World 10% of order value.







PO Box 273, Dept:STREV Aberdeen, Tel: (O224) 312756 AB9 8SJ.



COMPUTE 'In style Dept (STR) 64 Castle Hill Road. Hindly, Wigan, Lancs, WN2 4BJ Tel: (0942) 522970





## FOR THE BEST IN P.D LICENCEWARE & COMMERCIAL SOFTWARE

### PD GAMES & ADVENTURES

PD GAMES & ADVENTURES		BU	DGIE SINGLES 2.95 EACH
M625	The Mystic Well	NEW	Match -It
M305	Panic + Spooks	M036	Dog Fight + Cycles
M601	Nova	M023	Space Blob
M604	Skate Tribe	NEW	Football Magic
M308	Wizards Tower	M065	Douglas Rockmoor
M359	The Holy Grail	M041	Exodus
M566	Sherlock Holmes	M037	Mr Dig + Tank
M410	Blaster + More	M081	Dead Or Alive
M361	Battle / Throne	NEW	Horse Racing Sim
M621	Ammotrak + More	M070	Pac Man ST

### BLANK DISKS

10 x 3;5 DS/DD = 5.49 20 x 3;5 DS/DD = 9.99

### **UTILITY DISKS 1.99 EACH**

### PRODUCTIVITY 3.95 EACH

STE Boot / Address Book + 16 other M167 utility programs.

Splash Art Package for Children 3

Classroom Maths 2 Inc printed

This is an example of our utility disks. We have over 700 utilities on 50+ utility disks.

**BUDGIE DEMO'S 2.95 EACH** 

BUD3 Wot a scorcher ,very very impressive.

### SPECIAL OFFERS

ThunderHawkone fine helicopter simulation = 14.9	9
Leisure Suit Larry 3 = 18.9	9
Captivebrilliant spave age dungeon master = 17.9	9
Mysticalvery good and amusing shoot-em-up = 6.9	9
We have hundreds of special offers just for you.	
Also shock out our new and exciting analysis of the	

R A FULL DETAILED 'FREE' CATALOGUE ON ALL OUR PRODUCTS PLEASE PHONE OR WRITE STATING YOUR NAME & ADDRESS.

ALL ORDERS ARE GENERALLY DESPATCHED WITHIN 24 HOURS.

PLEASE ADD 50P TOWARDS P&P AND PLEASE MAKE ALL CHEQUES & POSTAL ORDERS PAYABLE TO 'COMPUTE IN STYLE'.

250 Oldtown Road, Hilton, Inverness IV2 4PT

(0463) 225736 Dept:STREV

Hundreds of titles for the ST / STE incl. 120 demo compilation disks by "Ripped-Off" (£2.00 each). 1-9 disks - £2.50 each, 10 or more - £1.90 each

# SOFTWARE

### Latest titles:

GM-74 Hacillan II - Brilliant Pacman (1mb)

GM-75 Revenge of the Mutant Carnels GM-78 Coune — Excilent plattform Garne GM-81 Red Alert / Blockade / Plax Attack Penguins - Save the penguins!

D-131 nius deme by Oxygene Transbeauce II disk 2

The Pixel Twins Xmas Demo D-142 Massive attack! by Mad Vision

D-150 uce II disk 1 The Supreme Deme by U-TOS D-151

### sic / MIDI

MU-47 Accompanist 2.4 by Henry Cosh MU-48 Soundmachine ST The PD 'Quartet'

MU-49 Sound Merlin sample-sequencer MU-50 Samples, Sequences etc. for above MU-51 Pixel Twins MOO's 2 plus player MU-52 Pixel Twins MOO's 3 plus player

MU-53 Pixel Twins MOO's 4 plus player

### STE aniv

STE-32 Kulturmelk deme by Imagina STE-33 Songs of the unexpected by OUCH STE-34 Backtrack (MOD-music while you

STE-35 Asteroid Attack (smooth mono game) STE-36 Lebeton Lebetomy Invaders (Best game yet for the STE, 50 frames per sect) 1mb.

This is just a small selection of the hundreds of titles available from our constantly expanding

We also stock the full range of Budgie & Shoestring Licenceware

## HARDWARE:

Hard Drives Progate 20 mb Hard drive Progate 30 mb Hard drive \$277.99 £325.99 Progate 40 mb Hard drive £339.99 Progate 50 mb (64k Disk Cache) £421.99 Progate 80 mb Hard drive £435.99 Progate 100 mb (64k Disk Cache) £563.99

Xtra—RAM (Unpopulated) Xtra—RAM Populated to Half Mb £29.99 £49.99

Progate 160 mb (64k Disk Cache)

Xtra-RAM Populated to 2 Mb 299.99 Unpopulated & Half Mb can both be upgraded to 2 Mb boards without soldering on most FM's

Xtra—RAM Deluxe (Unpopulated) Xtra—RAM Deluxe Half Mb F34.99 £64.99 Xtra-RAM Deluxe 2 Mb Xtra-RAM Deluxe 4 Mb

£928.29

£184.99 £179.99

Xtra-RAM STE Half Mb £29.99 Xtra-RAM STE 2 M Xtra-RAM STE 4 Mb £149.99 Works as either SIMM or SIP boards

Please add £2.50 for hardware orders under £50.00. (Only UK mainland hardware orders

accepted!) Free Catalogue with every £10.00 spent or send

£1.00 or a blank disk Checques & Postal Orders payable to Caledonia PDL at the above adress.

Guaranteed despatch within 24 hrs on all PD/ Shareware/Licencew





You don't have to be Einstein to get the most out of your Amiga with...

CU Amiga offers you easy access to all the possibilities that your Amiga holds. Packed with a breadth of coverage beyond games, CU Amiga delivers -

•The ultimate peripheral coverage .

Extensive, clear guidelines on what's available, how you can use it and what's best to buy

•Unsurpassed hardware coverage.

CU Amiga was the first magazine to regularly feature CDTV.

- •The best buyers guide.

  At least 33 pages
  packed each month
  with all the information about what's best
- •60 non entertainment products put under the microscope each month
- •100+ games reviewed every month.

Beyond games with...

**AMIGA** 

# **MATCH IT**

• FLOPPYSHOP, 45 PROVOST GRAHAM AVENUE, HAZELHEAD, ABERDEEN • DISK NO: BUD 91C

• MEMORY: 512K • SHAREWARE

This game is very similar to **Shanghai**. The task is to

remove all the tiles from a table of 70, one pair at a time. "It couldn't be easier," we hear you cry, but the snag is that you only have a certain amount of time to complete the task. The tiles can only be taken if a direct path can be seen to each, and they can't be taken from opposite sides unless there is a clear way through the middle of the board. To make things even harder, the pictures on the tiles are made up of Chinese characters and, unless you've been going to the Won Ton night school recently, you'll find these very hard to match up at any reasonable speed.

Some tiles - those that represent the seasons for example - can be coupled off even if they look different, whilst matched flowers not only further your cause, but slow the clock down into the bargain. The game is

incredibly addictive and you won't want to give up until

you've completed at least five levels. If you get stuck, a quick punch of the help key will remove two tiles for

you. You can do this twice during a game, but if you resist the temptation you'll get extra points and a free help key next game.

ST REVIEW COMMENT: "Brilliantly and beautifully presented, top-quality PD, and the results do total justice to the hard work that's gone into this game. More please!"

00000



A mine of confusion is provided by the Chinese characters, but you'll keep coming back for more

# CHESS

• WIZARD PD, 178 WAVERLY ROAD, READING, BERKS RG3 2PZ • DISK NO: BRD04 • MEMORY: 512K • SHAREWARE

Simple but sweet, this is one of the best chess sims you can get for next to nothing. If you've ever watched a chess championship you'll already realise why they barely managed to top three-and-a-half people in the ratings tables. Just as it is with most terminally boring spectator sports, there's no substitute for the real thing. Whether you're World Chess Champion Kasparov or Kevin Turvy, you'll instantly appreciate this simplistic computer version. One or two-player options exist, just in case you've an equally

intellectual friend, but you'll find that the computer opponent is a more than adequate adversary.


You'll be amazed at the speed with which the computer checks your mate! The

game is almost identical to the computer version used on television to show you how the professionals do it, but here the traditional black and white has been forsaken for a rather garish red and cream version. Chess only ever appealed to a small minority and that number is probably even less today, but if you feel that your brain cells have reached meltdown there's no better way of kicking them back into shape.

ST REVIEW COMMENT:

"What else can you say about a game that's been around longer than Bruce Forsyth? A good, fast computer adaptation of the board game."

0000



One of the best chess sims available on PD.

# **TOP FIVE UTILITIES FOR THE ARTIST**

At these bargain prices, no selfrespecting artist should be without one of these...

PROGRAM: ART ST 2.31

Price: £2.50 Disk No: ART 18 Supplier: Wizard PD

Details: A superb art package that could easily brush shoulders with

most commercial ones. Up to five screens can be worked on at once with 512k.

# PROGRAM: COLOUR BURST

Price: £2.50 Disk No: ART 18 Supplier: Wizard PD

Details: Colour Burst 1 and Colourburst 2 were both originally shareware products but have now come onto PD. This has everything you could want from a cheap art utility, including brushes and tool panels.

# PROGRAM: VIEW GIFF

Price: £2.50 Disk No: GD1143 Supplier: Goodmans PD

Details: A GEM-based program that operates in all three resolutions. All images can be cropped and shrunk to size enabling you to fit them into ST screens for scrolling in windows. Once loaded they can be saved in NEO, DEGAS, Macpaint or FL format.

# PROGRAM: FRACTAL ZOOM

Price: £2.50
Disk No: GD466
Supplier: Goodmans PD
Details: The most comprehensive

fractal program on the circuit. It's very fast and has more options than half its competitors put together. A complete package with full instructions on disk. Entertaining stuff that'll keep you busy for ages.

# PROGRAM: PALLET MASTER

Price: £2.50 Disk No: ART 05 Supplier: Goodmans PD Details: Brilliant colour of

Details: Brilliant colour drawing aid that allows 50 colours on screen at once. Also includes sample programs and loads of information on how to use the disk.

DECEM	XLE:E
ATO1-K	X: CATE
-1-F	TENT
I'd IIF	. INEL
±_U"Y	#-tolk
2-11	Y-LEE
= (1 =	JE FTF
277.2	1 760
- R	3-IT
_	
2.	4 4
- 3CR	- C9 J.
	C 269 1.
	-
-	
-	-
- 10	ا الحالم



	300					-	
i i		ı	1	ı	1		
R:G:B							
0 8		I					ı
1, 8 1°	202				П		
(c)		П			П		П
		Н	Н				

# TETRIS

• WIZARD PD, 178 WAVERLY ROAD, READ-ING, BERKS, RG3 2PZ • DISK NO: ARC37 • MEMORY: 512K • SHAREWARE

This version of the Russian professor's masterpiece isn't close to the original, it's as identical a copy to the arcade original as you can get. Just in case there's someone out there who's been living on Pluto for the last three years, here's a run-down of the award winning game-play. A series of multicoloured bricks of different shapes tumble down from the top of the screen towards the bottom of a narrow well. You must line the bottom of the well

with the randomly-falling bricks to form

as many lines as possible. Once the computer catches on to the fact that you're getting more proficient at the game, it makes the job even harder by speeding up the rate at which the blocks cascade toward the bottom.

form a line, the level of the bricks drops one notch down. If the shapes are allowed to reach the

top of the well it's all over. You won't find a better example of this genre, even at full price. The inclusion of the simultaneous two-player option just adds to the fun and makes it a must.

This is superb – a truly great version of a truly great game.

ST REVIEW COMMENT: "An almost identical copy of the award winning original with a two-player facility."

00000



# UNLEASH THE POWER SIX GREAT UTILITIES TO TUNE UP YOUR ST

They'll speed it up, make your disk drives last longer, they'll even fool it into thinking it's got a high-res monitor. . .

# **PINHEAD**

• WIZARD PD, 178 WAVERLY ROAD, READING, BERKS, RG3 2PZ • MEMORY: 512K • PD

A tiny program that uses less than 1K when installed. Its purpose is to drastically reduce the amount of time it takes to boot up your computer, especially if you have several Auto programs and desk accessories installed. Every program that runs after **Pinhead** will load into the computer faster than you ever dreamed possible. This drastic increase in speed is not just evident at boot-up times. Programs will load much faster even when they are run from the GEM desktop or a shell, such as Codehead Software's **Hotwire**.

The program works with all ROM versions of TOS 1.0, 1.2, 1.4 and 1.6. Even though TOS 1.4 and 1.6 contain a built-in "fast load" feature, the utility supports these as well. Some programs, such as ARC.TTP and GFA Basic 2.x Interpreter don't actually

GFA Basic 2.x Interpreter don't actually work with the new ST's "fast load", so you'll be pleased to reispool as freezes. However the response to Project on the major actions has been as presented that I feel found appeal specifies more than asserting assertions, looking for polations, according to the contentation, but

Therefore, scarning piet findbod ( ). Piritand and the property of expendence are the fitting from the classification of the control of the piet of the control of the cont

Hi per racico te continuo using ?: eland piosas sord a thack or narray order for \$15 fd to:

Charles Fee 2 mear Pacitic Fallisates, On 20272

eat please indicate an your third what this is a registration paper for Principal Third of Anna Bird for solar pairs hard prince , in by thereof pairs bers of the part of the

Every program that runs after Pinhead will load into the computer faster than you'd

hear that **Pinhead** will snap them into shape with no problems at all. For best results, place the program as close to the beginning of your Auto Folder as possible. If a compatibility problem does occur, the program even includes a handy on/off feature, allowing you to disengage **Pinhead** without removing it.

ST REVIEW COMMENT: "No-one should be without this dynamic utility. It's totally compatible, with a 99.99% success rate."

# **MONSTER**

• WIZARD PD, 178 WAVERLY ROAD, READING, BERKS, RG3 2PZ • MEMORY: 512K • PD

**Monster** is a high-resolution monitor emulator. It successfully fools the GEM into thinking that it is using a larger screen than it actually is. In mono mode, the screen resolution is 1280 x 480, and in all resolutions the screen is almost five times larger than the real screen. The window created can then be moved around with the mouse to sit in the required position. Not all software is compatible with the utility, and programs such as **Tempus** and **Flash** do not

run on the .
Moniterm monitor and therefore don't work when using Monster.
On the other hand.

Pagestream is ideally suited to it, and by creating a large screen the program is capable of displaying an entire page on th screen at once. This feature

Honitern noniter, and similarly to not rur using MerSTEr.

Other greenman, such a Pégestreim, mack great with Teaflis, E. Inesting a large comment, largestreim de vitable of cisplaging an estime cospi as the screen at onch more polities and necessary to constantly thick on the siliar bars to more proving the sage.

There is one pectifering of and that is not play, brown that will then test in disk directory violate using a coren. EM i smleys the test in disk directory violate using a columns instead of the usual a column. This is NCL a ply and also happens or the functions

Happiller was inspired by the built dampin program Bissersam, Possisadds a few acts featings though, such as sufficing resulting femiliated, instead of ball after the FITM filder boots, and making use of the ITE's hardware schooling.

hope for turning warstone of the title soon. But fortunes will include the applies to ampline other accept titles, but as 500 3 500 thempersoners, its 150 5 1004, 1504 5 100 technic width, or but a 500 1 600 technic. These peaks then for 1500 peaks the first peaks than the 500 0 400 technic.

End of fite-

entire page on the A brief explanation of how the utility works screen at once. is provided in the Monster Docs on the disk.

means you don't need to constantly click on the sliding bars at the bottom to move the page up and down.

Monster owes a great deal to another PD program, Big Screen, but the newer version has even more features. For example, with Monster you can switch resolutions immediately instead of only being able to do so after the Art Folder boots. It also makes better use of the STE's hardware scrolling. This is by no means the only version expected, and future releases will emulate other screen sizes.

ST REVIEW COMMENT: "Very useful utility that's ideal for word processing, DTP and artists alike."

000

# Impressive

The first version of Rédacteur became the standard word processor for the ST in France. For journalists working for the newspapers Libération, Ouest-France and La Voix du Nord it has become an indispensable tool. Its speed and features have attracted thousands of users. The latest version of Rédacteur, version 3, has retained the speed of the original version and added a greater degree of flexibility, and many more functions and facilities: Multiple rulers, paragraph styles and page layouts; □Choice of character height/width and line spacing; □Footnotes and endnotes; □Automatic creation of tables; ☐Graphics handling (16 formats recognized); □ Programmable macros ☐Built in switcher for toggling between programs; ☐ Font Editor and Editor for mathematical formulae: English and French spell checking plus Verb conjugation; DEditor for user-defined dictionaries; □ Automatic Hyphenation; Option to save text files in compressed format; Saves in ASCII with or without end of line carriage returns, First Word (Plus), Word Perfect and Microsoft Word formats; □ Full configurability of most functions; Database and Mail Merge; □Runs on any Atari ST(E) Mega ST(E) or TT with at least one megabyte of memory. Colour or monochrome display.

Our customers think so. Here is just a small selection of the feedback from Redacteur 3 users: "An excellent product", "Formidable value!", "Very good, clean and concise manuals. Very pleased", "Wow!", "Beats anything I've got here", "Excellent!", "The best word processor available on the Atari", "One of the most useable WP's I have encountered including PC and Mac", "A most comprehensive program", "Excellent text handling", "A great product!".

And the press agree. In ST User, Andrew Wright summed up Redacteur 3 as: "looks set to make a considerable impact as a high-end, high-speed wordprocessor." In ST Applications, Dr Steve Henderson had this to say about Redacteur 3: "The combined value of AZtheque (Redacteurs database) and Sigma (Redacteurs formulae editor) exceeds the price tag for the whole Redacteur 3 package. The combination of its text and graphics power is going to make this a very hard program to beat."

Formed in 1986, we have established an enviable reputation for supplying quality products to the ST market. Our collection of PD and Shareware disks runs to over 2,000 disks and we guarantee same day despatch on all orders. Our Free Catalogue (60-pages A4) details these disks and all of our products and services: PD disks, ST Club Software, These send he i free day and the strate leading for the strategy of the stra Accessories, Books, Budgie UK Licenseware and Laser Printing. We publish the following commercial software titles: Redacteur, Fontkit Plus, Universal Item Selector, Quick ST, FastCopy PRO', Page Assistant and Calamus (SL) Assistant, Imagecopy, Fontpac Plus Signum and GEM fonts, Clip Art Packs, Guides to Timeworks DTP and 1st Word, Trimfont, Molgraph, Astronomy Lab, Oxford Chess and Key Master. We also publish a highly acclaimed magazine, ST Applications. Each issue is packed full of news on software, programming articles and projects for your ST. Port Code of the Street For further information on all of our products please complete the coupon opposite.

The ST Club - 2 Broadway - Nottingham - NG1 1PS Telephone 0602-410241 Fax 0602-241515

No credit cards: order + cheque for same-day despatch.

Export and trade enquiries welcome.

# QUICK VIEW 1.4

WIZARD PD, 178 WAVERLY

ROAD, READING, BERKS RG3 2PZ · MEMORY: 512K · PD Quick View is a program that's been developed for viewing text files easily and at leisure. Although it may usually be sufficient to "show" a file from the ST's desktop, this does not allow the file to be viewed randomly. Quick View allows a file to be loaded into memory and viewed; once there, it can be loaded into the printer and printed. The handy Fliptopic feature allows you to quickly scroll over the type to reach the sections you wish to read, and pressing the Tab key whilst viewing an ST Report generates a comprehensive Table of Contents.

Quick View can also be configured as a desktop application for really easy access. This means that you can load the program automatically by simply double-clicking on the text file you wish to examine – a very useful feature.

ST REVIEW COMMENT:

"Fast and efficient examination of your text files, without the hassle of menu changing."

0000



View at your leisure. Quick View 1.4 lets you view text files with the minimum of inconvenience...

# **COLD HARD CACHE 3.5**

• GOODMANS PD, 16 CONRAD CLOSE, MEIR HAY ESTATE, LONGTON, STOKE-ON-TRENT, ST3 1SW • MEMORY 512K • SHAREWARE

It may sound daunting but it's actually a reasonably easy-to-use utility for those with slight computing knowledge. As a disk caching program, it works well with both hard drives and floppies alike. A disk cache is a memory storage facility and disk caching improves disk speed by designating the sectors that are used most frequently to RAM. The I/O speed of a cache drive will be somewhere between that of a RAM disk (very fast) and the uncached drive (much slower).

The benefits of the program are numerous: faster disk operation, longer life span for disk drives, as well as your media, and less waiting time on programs that grind your disks.

However, with these advantages there comes just one drawback, which is caused by the amount of memory taken up by the cache program and sector buffers (a minimum of 20k in

RAM). Anything that is written goes directly to the disk, unless the sector's already in the code and the data has



not changed. This ensures that the disk's contents are always current in case of a crash, power failure or accidental interruption.

There is also the option of choosing the size of the cache and the drives you want to use. It's advisable to experiment with different sizes, but it's necessary to use at least 32 buffers, although 256 is the recommended amount.

ST REVIEW COMMENT: "A small, reliable and fast program that enhances all disk use regardless of type."

0000



This is the main menu for the utility. Every conceivable setting for a disk caching system is here.

# **KEPCO EDITOR AND RWPRINT**

• WIZARD PD, 178 WAVERLY ROAD, READING, BERKS, RG3 2PZ • MEMORY: 512K •

Kepco International has produced a shareware programmers' editor, complete with an extensive users' guide. Other features include multiple file editing, Unix regular parsing for a search-and-replace, keyboard macros, Reverse Video cut and paste between files and many other useful tools.

The disk also includes a source file printer, SFPrint, which is a major update on RWPrint that was put out a while back. This allows the printer listings of the source code files to have "reserved words" and comments printed in bold type, italics or other specified fonts. The output can be to Epson-compatible printers or a First Word file. The last inclusion on the compilation, also by

Paul Brown, is called *Invtext*. This is an improvement on an earlier version of a program that allows you to create text files and reverse video highlights.

ST REVIEW COMMENT:
"None of these programs
really stand out on their
own, but put together they
represent an admirable compilation."

000

# SPLASH

• COMPUTE 'IN STYLE', 64 CAS-TLE HILL ROAD, HINDLEY, WIGAN, LANCS, WN2 4BJ • MEMORY 512K • LICENCEWARE

Splash has been specially designed with the very young in mind. The package only contains about 18 functions and features and sets out to be as simple as possible. There are eight colours, excluding black and white, but all can be adjusted by a

sub-menu, once the child has got the hang of things, to make many more.

Computer drawing can be a mind-bending experience with scores of menus and effects that puzzle the initiated – let alone a child.

Splash only includes the basics. At the bottom of the screen are the tools, held in big squares that come to life with an animation depicting their function when the cursor moves onto them. There are three types of brush: thin, thick and one that

cycles
through the
colours, and
various
other alternative, but
fun, features. All
pictures can
be saved
and additional ones
loaded in.

ST REVIEW COMMENT: "A well-presented child's utility that's ideal for youngsters of



This children's utility gives an excellent introduction to the worls of colour mixing and colour cycling.

all ages, and a lot of adults, too, no doubt. Splash would make a very welcome addition to anyone's collection."

0000



Expand your horizons!

The Ultimate peripheral for

Mega ST & 520, 1040STe

Imagine this page displayed on your monitor!

### REFLEX GRAPHIC CARD

The most flexible approach to high resolution graphic output for Atari STe & Mega ST. Truly cost effective when used with SM124, SM125 & SM144 monitors to resolutions of 1024x960.

### PRO-MONITORS

SAMSUNG 15" A4 Portrait	- 1399
QUME 15" M/Sync A4 Portrait	- £499
EIZO 17" Flexscan (1024x870)	- £699
HITACHI 21" FST (1024x870)	- £895
EIZO 21" Flexscan (1024x1024)	- £1095

### V2.1 UTILITY (£10.00)

Includes the new REFLEX VIDEO PROGRAM to allow customisation of screen resolutions.

## STE ADAPTOR (£25.50)

Now your Atari STe can be upgraded to allow unbelievable performance for minimal investment. This adaptor allows the Reflex Graphic Card to plug directly into a 520 or 1040STe.

# IMAGINE NO FURTHER ...



# / ATARI ST & TT \* NEW PRICES \*

**520STE** MEGA STE ATARI TT from from from £254! £499! £995!

520STE (512KB) £254 520STE (1MB) £279 Mega STE1 £499 TT2 £995 Mega STE2 £599 TT4 £1245

Mega STE2 (4MB) £675 STE 50MB HDD £195

TT8 £1595 TT 50MB HDD £195

See Take Control advert in this issue

# THE MUSIC SOLUTION

# FEATURING DUAL-SCREEN, MULTI-TASKING

An exciting new concept from TITAN DESIGNS, designed around the following packages;

# REFLEX GRAPHIC CARD

Provides high resolution graphics on a wide range of monitors from SM124 to 21" A3, up to 1024x1024 resolution. Fast and very compatible.

# CUBASE/CUBEAT Sequencers

Allows GEM programs like Music DTP to operate simultaneously (MULTI-TASKING). Also fully compatible with the REFLEX CARD

# VIRTUOSO Sequencer

Provides Multi-Tasking capability on a standard Atari monitor. But with a REFLEX CARD and another monitor installed (ideally A4 for MUSIC DTP), GEM programs can operate totally independantly (DUAL-SCREEN), allowing the mouse pointer to be flipped between applications!

# MUSIC DTP by Take Control

The perfect complement to ANY sequencing program. The only true Professional score writing package for the Atari ST.



Section of score exported from Music DTP as a 300 dpi IMG file and imported into DTP program

# THE MUSIC SOLUTION

Only available from TITAN DESIGNS

# SOFTWARE from TITAN

# **SEQUENCERS**

Rave, Prodigy & Virtuoso from TDM Cubeat & Cubase from Steinberg

# VECTOR ART/DTP

Didot range, Calamus, Avant Vector, Music DTP

# **IMAGE PROCESSING**

Retouche range, ReproStudio

# UTILITIES

GUCK File Viewer, all CodeHead Utilities

# PERIPHERALS from TITAN

PROTAR Hard Drives from £278 FRONTIER memory upgrades from £25 Printers, Scanners, Monitors

ICD AdSpeed accelerators & AdSCSI interface boards Hi-Res Mice from £16.95 and Trackballs from £39.95



# PRICES (ex. VAT & carriage)

£260.00

Call for details on these peripherals & software

MUSIC DTP v2.1 NOTATION REFLEX GRAPHIC CARD GUCK v2.0 FILE VIEWER -ONLY-RAVE SEQUENCER PRODICY SEQUENCER VIRTUOSO SEQUENCER

CUBEAT SEQUENCER £260.00 £249.00 CUBASE SEQUENCER **AVR PRO-SERIES 12** £25,50 £34.00 **AVR PRO-SERIES 16** DIDOT from £114.90

£249.00 £489.00 £208.50 £297.00 £199.00

£150.00

For Full Details on any product please contact;



### TITAN Designs Ltd

RETOUCHE from

Institute of Research & Development University of Birmingham Research Park Vincent Drive, Birmingham B15 2SQ TEL: 021-415 4155 FAX: 021-415 4156

# CUT OUT 'N' KEEP PD ORDER COUPONS

# **ATARIST**

PLEASE SEND ME
QUICK VIEW 1.4
FROM
WIZARD PD, 178
WAVERLY ROAD,
READING, BERKS
RG3 2PZ
PRICE:
£2.50

**ADDRESS** 

NAME

# **ATARIST**

PLEASE SEND ME
PINHEAD
FROM
WIZARD PD, 178
WAVERLY ROAD,
READING, BERKS
RG3 2PZ
PRICE:
£2.50
NAME

**ADDRESS** 

# **ATARIST**

PLEASE SEND ME
MONSTER
FROM
WIZARD PD, 178
WAVERLY ROAD,
READING, BERKS
RG3 2PZ
PRICE:
£2.50
NAME

**ADDRESS** 

Just to make life a little more convenient, at the end of every PD Zone we'll be printing these handy order coupons. All you have to do is to fill in your name and address on the coupon(s) below and then send the relevant one(s) to the suppliers (not to us at ST Review, please)....

# **ATARIST**

PLEASE SEND ME
COLD HARD CACHE
3.5
FROM
WIZARD PD, 178
WAVERLY ROAD,
READING RG3 2PZ
PRICE:
£2.50
MY NAME IS

MY ADDRESS IS

# **ATARIST**

PLEASE SEND ME
SPLASH
FROM
COMPUTE 'IN STYLE',
64 CASTLE HILL ROAD,
HINDLEY, WIGAN,
LANCS WN2 4BJ
PRICE:
£2.50
NAME

**ADDRESS** 

# **ATARIST**

PLEASE SEND ME
KEPCO EDITOR
FROM
GOODMANS PD, 16
CONRAD CLOSE, MEIR
HAY ESTATE,
LONGTON ST3 1SW
PRICE:
£2.50
NAME

ADDRESS

# **ATARIST**

PLEASE SEND ME
REVENGE OF THE
MUTANT CAMELS
FROM
WIZARD PD, 178
WAVERLY RD,
READING RG3 2PZ
PRICE:
£2.50
NAME

ADDRESS

# VIDEO TITLER ST/STe V.2 £34.95

### PROFESSIONAL TITLES FOR ALL VIDEO FORMATS

SMOOTH TEXT/FONTS, FLIPS, COLOUR-CYCLE, VENETIAN, WIPES, FADES, DISSOLVES, INTERLOCK, SCROLLS, SPEED CONTROL. SUPPORTS G.DOS & FSMG. DOS. NEO, DEGAS, & PI1. THE MOST ADVANCED TITLER Complete with GDOS fonts system.

# ART MASTER ST/STe £29.95

Superb new art package for the ST

3D GRAPHICS ADVANCED BLOCK MANIPULATION, DISTORTION & MORE. NEO, DEGAS, AMIGA IFF COMPATIBLE, 9 WORKSCREENS, 4096 COLOURS, RAY, GRADIENT, 3D CONES, SPHERES, SHAPES & IT'S USER FRIENDLY.

Complete with colour print driver. VIDEO TITLER & ART MASTER Combined price £54.95

# PRINT MASTER ST/STe £19.95

# ULTIMATE COLOUR DRIVER

FOR COLOUR & MONO PRINTERS.

PRODUCE COLOUR ON A MONOCHROME PRINTER. FULL COLOUR SHADING SUPPORTS MOST PRINTERS, TRI-COLOUR AND PROFESSIONAL COLOUR SEPARATION, LABEL ROUTINES, SUPPORTS EPSON, CANON BUBBLEJET, STAR, CITIZEN, 9/24PIN, HP DESKJET IBM, NEC ETC

SUPERB FULL COLOUR SCREEN DUMPS MADE EASY.

# PRICE BUSTER DEALS ON HARDWARE

WE HAVE THE LOWEST EVER PRICES 520 STE 1/2MEG £329.99 NOW £274.99 Discovery pack 520 STE 1 MEG £359.99 NOW £294.99 Discovery pack

10 Star games pack £20 extra (only when ordered with STE). 1040STE FAMILY CURRICULM £399.99

RING FOR LATEST PRICES Prices include Carriage. £5 extra for next day delivery.



**ACCESS & VISA WELCOME** LASER DISTRIBUTION LTD, Dept. SR PO BOX 1, CALLINGTON PL17 7YZ ☎ 0579 82426 ☎



### Tel Mon-Sat 9am-7pm Analogic Computers (UK) Ltd ANALOG 152 Latchmere Road Telephone 081 546 9575 ANALOGIC Kingston-Upon-Thames Tel/Fax 081 541 4671 LOGIC Surrey KT2 5TU COMPUTERS 520 STE Discovery EXTRA PACK with 1 meg 1040 STE FAMILY CURRICULUM PACK ...... ATARI SM144 High Resolution Monochrome Monitor PROTAR Visto C14M Colour Monitor + Cable PHILIPS 15" TV/Monitor, Remote Control + Teletext + Scart Cable PHILIPS 15" TV/Monitor, Remote Control + Scart Cable. DISK DRIVES Meg 3.5" Internal Disk Drive Meg 3.5" External Disk Drive with its own Power Supply REPAIRS WITHOUT DIAGNOSTIC FEES 520/1040 (STFM/STE) • FIXED CHARGES • FAST TURNAROUND £59.95 STFM/STE POWER SUPPLIES (NEW WITH 1 YR GUARANTEE) £39.95 STFM / STE POWER SUPPLIES (SERVICE EXCHANGE) MEMORY UPGRADES 520 ST/STM/STF/STFM to 1 Meg ... 520 ST/STM/STF/STFM to 2.5 Meg 520 ST/STM/STF/STFM to 4 Meg ... £59.95 520 STE to 1 Meg £29.95 520 STE to 2 Meg 520 STE to 4 Meg \* We specialise in surface mount chips £79.95 **EMULATORS** PC Speed.... At speed C16 £99.95 £249.95 PROGATE HARD DRIVES Progate 40MB Progate 50 DC Progate 80 MB 6339 00 Progate 100 DC We provide pickup service All prices include VAT and for repair/memory upgrade for only £5.00 + VAT NEXT DAY DELIVERY

# GOODMANS

PUBLIC DOMAIN & SHAREWARE SERVICE

Incorporating The Official STOS Shareware Service

# WHO ELSE OFFERS ALL THIS

Selected Disks From The START Magazine Disk Collection

Specially Imported From America

**Exclusive titles** from top programmers

The Latest Public Domain & Shareware Titles

Including STWriter Ver 4.5 Superboot Ver 7.2

DosAcc Ver 2.9a STDCat Ver 5

Turtle Ver 3.2 Arcshell Ver 3.1

The New MicroMagic **Budget Software** Range

> Shoestring Educational Software

Budgie UK & Zenobi Software Licensed Distributor

Find out what you are missing and discover why we were voted ST Shareware Service of the Year

Further information on all the above, including the new START supplement, Zenobi Adventures, Shoestring software, can be found in our latest Public domain & Shareware Guide. Available for only £1.95 inclusive.



Goodman Enterprises (DEPT STR) 16 Conrad Close, Meir Hay Estate, Longton, Stoke-on-Trent. ST3 1SW.



TEL: 0782 335650 FAX: 0782 316132

# **NEED SAMPLES?....**

Try our Sample Library

- Get Professional 8-bit Samples for the price of PD
- Compatible with Quartet, Replay, Replay Pro, Stereo Replay, Sequencer One Plus, TCB Tracker
- 100's of sounds to choose from: Drum Kits, Instruments, Percussion, Sound Effects, Vocals
- **Expanding Sample Library**
- Still only £3.50 per disk

SEND £1.50 FOR CATALOGUE + SAMPLER DISK PLEASE SPECIFY SOFTWARE USED

# CUBASE A PROBLEM ?....

You need MIDI guru Geoffrey Ryle's

# OFFICIAL CUBASE HANDBOOK

- Helpful hints, tips and secrets
- Tutorials and step-by-step instructions
- Written in the USA

ONLY £19.95 + £2.50 p&p by Cheque or Postal Order

PREMIER MUSIC SERVICES LTD. Dept:STREV 18 Foyle Road, Chandlers Ford,

Eastleigh, Hants. SO5 3QP.

Tel: 0703 260485.



# ATARI ST

PLEASE SEND ME VIOLENCE SUPPLIER: **FLOPPYSHOP, 45 PROVOST GRAHAM** AVENUE, HAZELHEAD, **ABERDEEN** 

PRICE: £2.50 NAME

**ADDRESS** 

# ATARI ST

PLEASE SEND ME PENGUIN SUPPLIER: **WIZARD PD, 178** WAVERLY RD, **READING, BERKS** RG3 2PZ PRICE: £2.50

**ADDRESS** 

NAME

# **ATARI ST**

PLEASE SEND ME CHESS SUPPLIER: **WIZARD PD, 178** WAVERLY RD, **READING, BERKS** RG3 2PZ PRICE: £2.50 NAME

**ADDRESS** 

# ATARI ST

PLEASE SEND ME **MATCH IT** FROM **WIZARD PD, 178** WAVERLY RD, **READING, BERKS** RG3 2PZ PRICE: £2.50

**ADDRESS** 

NAME

PLEASE SEND ME

WAVERLY RD, READING, BERKS WIZARD PD, 178 3G3 2PZ

READING, BERKS WAVERLY RD, PLEASE SEND ME Art St 2.31

# ATARI ST

PLEASE SEND ME **COLOUR BURST 2** FROM **WIZARD PD, 178** WAVERLY RD, **READING, BERKS, RG3** 2PZ PRICE: £2.50 NAME

**ADDRESS** 

# ATARI ST

NAME OF PRODUCT: FRACTAL ZOOM FROM **GOODMANS PD, 16 CONRAD CLOSE, MEIR** HAY ESTATE, STOKE-ON-TRENT PRICE: £2.50 NAME

**ADDRESS** 

# ATARI ST

PLEASE SEND ME

**VIEW GIFF** FROM **GOODMANS PD, 16 CONRAD CLOSE, MEIR** HAY ESTATE, STOKE-ON-TRENT PRICE: £2.50

**ADDRESS** 

NAME

# ATARI ST

PLEASE SEND ME **PALLET MASTER** FROM WIZARD PD, 178 WAVERLY RD, **READING, BERKS** RG3 2PZ PRICE: £2.50

**ADDRESS** 

NAME

# STEP LIGHTLY

Fractal Music Composer allows you to convert 60s-style psychedelic screens into music. "Let's hope it doesn't sound like Hawkwind," cries Chris Jenkins, as he trips the light fantastic. . .

veryone doodles in one way or another, whether it be musically, on canvas or with pen and paper — and I daresay that everyone would like to think that somehow their doodles can be shaped into something better.

Now there is a MIDI music package on the ST which does precisely that, transforming multi-coloured fractal screens into dreamy, ambient, background music played on your MIDI-equipped synthesiser. Unfortunately, the ST's internal sound chip is not supported by the program.

Quite a few packages already exist which provide 'improvised' or 'doodled' music, although from a purist's point of view, both terms are misnomers: the sounds which are created are originated mathematically.

There are several 'algorithmic' composition packages such as **M** and **Jam Factory** which create music using complex mathematical formulae; variation generators, such as **Ludwig**, which produce

Innovative package
Saves files in standard
MIDI format
Easy to get quick results
Reasonably priced

# **PROS AND CONS**

Doesn't offer the recording or editing functions of a conventional sequencer Supports only four monophonic tracks at a time Needs better errortrapping

stylistic variations from your original music input; and performance controllers, such as *MIDIGrid*, which let you improvise music in real time. Of all these unusual approaches to MIDI composition, my favourite so far is still *Fractal Music Composer*, from Fractal Music Ltd.

First, let's make an important point: this package is not to be confused with the similarly titled *Fractal Music* by Datamusic Ltd. Although the two packages both use fractal mathematics to generate MIDI music, their approaches and results are quite different.

Fractal Music is quite a dry, academic program and it generates results which are intriguing but not necessarily great listening; Fractal Music Composer is a whole lot of fun and sounds great! The programmer, Hugh McDowell, certainly ought to know a thing or two about a good tune, since he plays with the Electric Light Orchestra.

# WHAT ARE FRACTALS?

Most readers will probably be familiar with fractal graphics. They're generated using mathematical algorithms developed by Benoit Mandelbrot, using recursive techniques; in other words, the algorithm produces a number, which is then fed back into the algorithm.

The resulting numbers are translated into colourful graphics strangely reminiscent of natural forms like clouds, snowflakes and landscapes – and the more you "zoom in" on the image, the more detail is revealed.

In **FMC** the same mathematical process is applied to generating MIDI note information, and by connecting your ST to a suitable sound source (preferably a multi-timbral MIDI synth module), the results can be astonishing.

**FMC** comes with a 40-page manual and two disks — a protected key-disk, and an unprotected backup disk which needs the key-disk inserted into the drive before it will run.



There are medium-res colour and hi-res mono versions of each program. The first is the *Mandelbrot Set Zoom* program which allows you to generate your own fractal graphics. The second, the *Mandelbrot Set Composer*, lets you compose music with these patterns, and the last, the *Julia Set* composer, uses a sub-set of the *Mandelbrot* data to compose in a slightly different way.

A fourth program, MIDI Player, lets you replay the music files created using either of the Composer programs; you can also save the files in MIDI standard form and load them into any other compatible sequencer for editing.

The program is written in compiled *Hisoft Basic*: the original was prone to crash if you messed it about by trying to load incompatible files or selecting impossible options, but the bugs are being worked out of later versions.

Although setting up **FMC** is fairly complex, the GEM-based system is fairly intuitive and you don't need to know a lot about fractals, MIDI or music theory to get a tune out of it.

### SETUP

The main screen of the *Mandel-brot Set Composer* lets you set the playing parameters for the four available MIDI channels.

For each channel you can set a channel number, lowest and highest octave and note, and the number of possible notes in a 'run' of repeated notes, from one to eight. Each track is monophonic – that is, it plays only one note at a time.

Although it would have been convenient to have eight or more channels to work with, this would inevitably have cluttered the screen and slowed things down. You can always run the same setup twice, and combine the two runs by merging them in a more conventional sequencer package.

The final section of the setup routine lets you choose the number of available note lengths for each channel, from one to six; and the actual lengths, expressed from one (triplet demi-semi-quaver) to 96 (brève).


The setup screen also lets you choose whether the MIDI clock output is on or off (if you want to














The Mandelbrot Set Composer's main screen, shown in medium res. Here the note range, note lengths and MIDI channels for the four tracks can be defined.



The Mandelbrot Set Composer's Tone Map screen. Here you define the key changes which give the output a more musical structure.



The Mandelbrot Set Composer's box screen, where you choose the area of graphic data which will define the composition's pitches and note lengths, and set the tempo.



The Rhythm Map screen of the Julia Set Composer, where you can impose a repetitive rhythmic structure on the fractal-generated MIDI data.

run a drum machine or other sequencer in time with the fractal music); up to six setups can be saved for re-use.

Having finished with the setup screen, you move to the Tonality Map screen. This lets you impose a sequence of key changes on the fractal music. Up to 36 tone Maps can be defined, each with a type (major, minor, dominant 7th, diminished, whole tone and chromatic), a transposition (+/-24 tones), and a duration in beats. This is the feature which allows **FMC** to play melodious music rather than a repetitive drone, so pay attention!

When playing, the music cycles endlessly around the selected tone maps, which can again be saved for later use.

The last step is to move to the Box Drawing screen, which displays either the default *Mandelbrot* graphic or one you have plotted yourself. Click and drag with the mouse to draw up to eight boxes on the screen and surround the areas which you want to translate into note lengths and pitches for the four separate MIDI channels.

For wide pitch variations, choose a complex area; for little variation, a plain one, and so on.

# **PLAYBACK**

Finally, type in the required tempo in beats per minute, and the program runs. While the music plays, the current tonality is displayed and you can change the tempo with the + and - keys. When playback finishes, you can listen to the music again, restart from a blank setup screen or quit.

The Julia Set Composer has a similar set-up screen to the Mandelbrot Set Composer, but it differs in that it plots points on the display as it composes. It also allows you to impose a rhythmic structure on each channel by defining a repeating series of note-lengths. It would have been nice to have this facility on the Mandelbrot Set Composer as well.

### THE FINAL VERDICT

So what do the results sound like? Obviously a lot depends on the parameters you have entered, the tempo you choose and the sounds you select on your synth.

What you'll hear is a strangely familiar analogue of the fractal graphics; repeating patterns with endless slight variations, snatches of melody, sudden changes of mood or style, simple tonalities or impossibly complex riffs.

The best feature of **FMC** is that by saving its output as a standard MIDI data file, you can load it into a conventional sequencer such as **C-Lab Creator** and edit the best bits together into a more satisfying musical whole.

If you want to hear the results yourself, a cassette album, *Fractal Visions*, containing almost an hour of music composed using FMC, is available by sending a cheque or postal order for £5.99 made out to F.A.M.E. to PO Box 387, London N22 6SF.

Whatever you choose to use **FMC** for - whether you see it as a composition tool for finished pieces, an ideas generator or just an academic exercise - you are definitely going to have more fun with it than you have ever had with any other piece of music software — and that's a guaranteel

"The most fun you'll ever have with a piece of music software!"

NAME: FRACTAL MUSIC COMPOSER

COMPANY: FRACTAL MUSIC

LTD

CONTACT: 081 340 1871

PRICE: £65.00 RELEASE DATE: NOW MIN MEMORY: 520K

EASE OF USE DOCUMENTATION EFFECTIVENESS 00000

VALUE FOR MONEY OVERALL

**90**%

# HIS MASTER'S

If you want a top-notch sequencer but you don't want to pay a fortune for it, MIDIStudio Master, from Ladbroke, could be the solution. Chris Jenkins tunes in

ritish-made MIDI sequencer programs, like British-made cars, TVs and HiFis are few and far between. There's Hollis' Trackman, Digital Muse's Virtuoso, and not much else except for one of the most impressive of the lot, Ladbroke's MIDIStudio.

Better known for disk drives and memory expansions than for music software, Ladbroke first ventured into MIDI music in 1988. The current version of MIDIStudio Master – there's also a cut-down Junior version at £30 – this has been completely re-written by programmer John Blackledge, and offers a level of sophistication which rivals C-Lab Creator or Steinberg Cubeat, which cost three times as much.

MIDIStudio Master is quite unlike any other sequencer on the market, so the learning curve is very steep. It doesn't help that so many revisions have been made that the manual supplied is completely out-of-date – it even gets the number of menus wrong, and fails to mention that they can now be represented by icons rather than text. But if you print out the extensive READ.ME files and add

Reasonably priced Very powerful and sophisticated

Expandable through forthcoming Pipeline modules

MIDI standard file format compatible

# **PROS AND CONS**

Steep learning curve Recording system has some limitations Manual insufficiently illustrated Dongled – ugh! them to the 188-page spiralbound manual, you'll soon be motoring. Although the manual is logically laid out, and written with a good deal of sense and humour, it could certainly do with more illustrations.

MSM requires a dongle to operate. This is immensely irritating if you normally multi-task using another program, such as a patch editor, which also needs a dongle. Apart from that, you need 1Mb of RAM, a doublesided disk drive, and a mono or colour monitor, or TV. The package contains a single disk which can be freely backed up or transferred to hard disk.

### STRUCTURE

**MSM** is vaguely GEM-based, but each of its displays is packed with so many numbers, buttons, virtual sliders and knobs that it's initially baffling. The most intimidating aspect, though, is that it's neither song-based, like **Cubase**, or pattern-based, like **Creator**.

**MSM** is actually phrase-based. Phrases can be anything from one beat to 68 bars long, and are recorded from the Master Desk.

This main display features the menu names (or icons) along the top, and 20 reassuringly familiar track indicators, each with a level slider, play status indicator button (showing whether the track is ON, Muted, or playing Solo), and a MIDI channel number indicator.

The 'tape-transport'-style cluster of control buttons is also reassuringly familiar; there's Play, Stop, Record, FFWD, REW, go-tostart, go-to-end and so on, and keyboard control alternatives are user-definable. To its left is a tempo control (there's an audio metronome and a MIDI one to give you a count-in); to the right are displays showing the resolution, which can be up to 240 parts-per-quarter-note, and other indicators such as the MIDI THRU status, looping status and so on.

### RECORDING

To record a phrase you click on Record, wait for the count-in and play. Unless you are in loop record mode, where the phrase repeats to allow you to build up a multi-part phrase, recording stops at the end of the preset phrase length.

This is the aspect of **MSM** I can't get to grips with; with **Cubase** or **Creator**, you start to record, and it continues recording until you run out of memory (not strictly true, but you get the idea). With **MSM**, the length of the phrase you are to record is set in advance. The default is four bars, and the maximum is 68 bars at four beats per bar; but if you're in the middle of a hot solo and **MSM** stops recording this isn't going to be much consolation.

You'll find that you can halve or double the tempo with a single mouse-click, which is handy for checking complex melodies or, let's be honest, for creating performances faster than you could possible play yourself!

Once you have recorded a phrase, select the Phrase List Window and the control panel slides down, revealing a window containing a little box labelled PHRASE 1. You will also see prerecorded two-, four- and eight-bar blanks which are used in the

Arrange Window. As you record more phrases, more little boxes appear. You can rename them, but you are limited to six characters.

Move to the Arrange window, and you can click-and-drag phrases from the Phrase List Window onto the track display. You can position them on any track, or chain them to create a repeating phrase, but if you want a track to start with silence you have to fill the space with blank phrases.

You can have up to 100 tracks in memory, although only 20 can be output simultaneously. Each track can have up to 100 phrases on it.

The Arrange window also allows you to scroll up and down through the 20 tracks, copy tracks from one to another and delete phrases or tracks. Up to 10 cue points can be placed, allowing you to find your way around your song with ease.


# **PLAYBACK**

As you add more phrases and build up a composition, you can watch the graphic song display scrolling past as you play. A scroll bar lets you search through the song, and using the zoom func-




# VOICE...







MIDIStudio Master's Arrange window. Here, the phrases that you have previously recorded are now assembled on the track bars to form a complete song.



A little bonus, the Guitar Tuner, which sounds notes at the correct pitches for you to tune your guitar to your MIDI keyboards.



MSM's Phrase Edit window: detailed editing of note positions and other MIDI data can be carried out on the phrases shown in the Phrase List Window at the bottom of the screen.



The transceiver, the first of the Pipeline extension modules, which records and transmits MIDI system exclusive data.

tion you can examine its structure in more detail.

Going back to the Desk page allows you to control the track mix by altering volume, panning, transposition, MIDI delay and so on, in real time.

The last major window, Edit, allows you to control the finer points of your composition. MIDI data is displayed in alphanumeric form (numbers and letters), and you can tweak the note positions, pitches, velocity, transposition, quantisation and practically any other parameter until you're happy. You can also insert music data in step time using the mouse or MIDI.

A filter section lets you define whether velocity, pitchbend, or other MIDI controller information is recorded (active sensing and spurious All Notes Off messages which are generated by some keyboards are filtered out automatically).

There are also velocity scaling, note transpose delimiter and other useful if obscure functions, and quantisation options including humanisation routines which put a degree of unpredictability back into your sequenced tunes.

MSM has very good MIDI synchronisation facilities, with a number of options including sync off, internal sync/send, internal sync/mute, and external. The program transmits MIDI Song Number and Song Position Pointer data, and it both transmits and MIDI Song recognises Start/Play/Continue/Stop messages, so you shouldn't have any difficulty synchronising it with other MIDI gear. As you might expect in a program of this price, there are no SMPTE timecode sync facilities, although apparently they're working on it.

### **EXPANDABILITY**

**MSM** supports the MIDI standard file system, so your sequences can be loaded into other compatible programs. A Performance function allows chains of songs to be loaded and played automatically.

One of the best features of **MSM** is that it's expandable. Although it currently lacks a graphic event editor, its unique Pipeline system means that when one is developed in the future, it can be called on as an extra window. In this way other features such as drum instrument mapping will be

included in future versions. One Pipeline-linked module supplied with the current version is a MIDI system exclusive routine which can record and transmit MIDI data such as the appropriate synth sound patches for each song.

There are a few bonus features which you might not expect at this price: a text notepad, alternative pointer designs and control button choices, a fit-time calculator which changes the tempo of a song so that it exactly fits a defined time in minutes and seconds, and an Extended Desk window which allows you to send All Notes Off commands, MIDI continuous controller data, MIDI mode messages, and synth program number-changes. There's a free telephone helpline for users, and the £30 Junior version is still available, adopting the same approach to recording, although it has few more advanced features.

MIDIStudio Master is challenging and may present difficulties if you are used to a more conventional program. In its favour, it isn't too hard to pick up if it's your first encounter with MIDI sequencing, it's extremely well specified and it's very reasonably priced.

"One of the most impressive sequencer programs ever produced in the UK" NAME: MIDIStudio Master COMPANY: LADBROKE COMPUTING INT. CONTACT: 0772 203166 PRICE: £99.99 **RELEASE DATE: NOW** MIN MEMORY: 1Mb **EASE OF USE** 00 **DOCUMENTATION** 000 **EFFECTIVENESS VALUE FOR MONEY OVERALL** 

# Cadbroke Computing International

33 Ormskirk Rd. Preston, Lancs, PR1 20P

# Special Offers

520STE Discovery Xtra plus £270

# 1Mb 520STE Disc Xtra plus

1Mb 520STE Disc Xtra plus with PC Speed emulator fitted£339

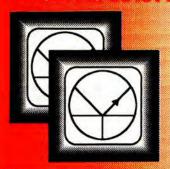
Phone for details of Mega STE's

Mega 1 STE with 2Mb RAM, 52Mb Quantum hard drive fitted£949

Mega 1 STE with 4Mb RAM, 105Mb Quantum hard drive fitted£1139

Phone for details of DTP packs 520 STE with 2Mb RAM, SJ48 Bubblejet, Calamus DTP software£739

# Tel:(0772) 203166 Fax:(0772) 561071



Ladbroke Computing are the longest customer service policy which means that we test all Hardware prior to despatch to ensure that goods arrive in working order. Although our prices are not always the cheapest we do avour to offer consistently good service and backup. This isn't just our opinion, we were voted 'Best Deale 1989 by the readers of ST World magazine, not for the number of boxes shifted, but for quality service.

All prices are correct at copy date 23/03/92 (while stocks last), and are subject to change without prior notice. Please phone for up to date prices. All prices include VAT & delivery(in mainland UK), there are no hidden extras (WYSIWYG). Next day nidden extras (WYSWYG), Next day courier delivery is available for an extra £7 (Mainland UK). All prices available on Mail Order Shop prices may differ. Shop & Mail order premises: 33 Ormskirk Road. Preston. Lancashire. PRI 20P. Open Monday to Saturday 9:30am to 5:00pm. Phones answered from 9:00am. Dealer enquiries welcome. Ladbroke Computing International is a trading name of Ladbroke Computing Ltd. All trade marks recognised...

# Midistudio Master

# Specifications Timing:

240 pulses per quarter note (ppon) timing resolution. Internal clock-synchronisation-to-hardware of 1/3200 sec (less than 1/3rd milisecond).

Structure

100 tracks storage – output any 20 simultaneously. Up to 100 phrases may be placed on each track. Mixdown (per output):

Mixdown (per output):
On/Solo/Mule, Volume, Program, Stereo Pan.
Transpose, culput Channel, Mid-Delay.
Controls:
Play, Pause/Continue, Record, Stop/CLear, Fast
Forward (with playback), Fast Rewind, Go To Start,
Go To End.

Go to End.

Loop Record (Off/New/Add). Multi Channel/One Channel Record. Multi Channel/One Channel Output Per Track. Tempo 40 to 240 bpm. Haif Mode, and Recordable. PSG Metronome. Midi Metronome (funable, two tones). Phrase Size firom 1 beat, to 68 bars of 4 beats per bar). Five Sync Modes.

240/24 ppg Mode Switch. Bar/Beat Position

Counter Realtime Stopwatch, Fit-Time Function Mid Thru (1 to 16, Off, Multi-Channel), Intro (1 to 16, Off, First Note Trigger), Playback Cue Points (8, nameable, displayed in Scroll).

**Edit Functions** 

Direct insert/change of any Midi event via Midi or mouse.

Local Phrase Playback - Play and Edit only the Current Phrase.

Step Time Input - via Mid or Mouse, user defined step-jumps, notepitches, notelengths.

Copy, Split Merge, Append Rename, Quantize - 11 levels, Auto, Humanise, Staccato, Legalo

Transpose - To + or - 24 semitones.

Velocity - Level-all, increment/Decrement All, Auto, Humanise, Rescale.

Filters - Immediate Filters, plus input Filters for Note On/Off, Program, Bend, After Touch, Controllers (individual and multi)

hisert Continuous Scaled Controller – add Pan. Volume, etc., across a phrase. Deimiters – Transpose/Velocity/Filter deimiters: –

All Notes/One Pitch, All Channels/One Channel Buffer - 'Undo' the last edit/record.

File Mid standard file compatible. Load Song, Save Song, Load Phrase, Save Phrase, Delete File, Change Drive, Disk Space.

And More.

GEM Interface/Menu/Accessories support Run 'slave' programs off disk from within Midistudio. TLA Data Systems Pipeline/Modules Facility. Memory-linked modules are called as extra System Exclusive module built in.

System Excusive Immediate/Auto Load+Send Mid Song Number Set, and Transmit, Mid Song Position Transmit

Remote Mid-Keys Control. Continuous Load+Play (Performance) Mode. Mouse Left/Right Button Exchange

Text Notes Window. Hardcopy Facilities, telephone Help-Line, and Customisation Service.



# 81% ST Format 27 ta / Pulse

### Quantum Mechanics

Auto-parking Quantum Mechanisms used in the Data-Pulse range of Hard Drives are made to very high American Military standard and are covered by a 2 year manufacturers warranty (from date of manufacture). They have a typical effective access time of 9ms utilising a 64K look ahead disk cache. The mechanisms used are also very low power which means they can operate without a fan, reducing noise.

# Data-Pulse Hard drives

All drives are formatted/partitioned and tested. DMA device selector & On/Off switch on front

DMA Out port for daisy chaining extra drives/ Laser printer.

Full metal case measuring 300mm x 285mm x 51mm (wdh), providing good shielding, and monitor stand.

Choice of controller boards (prices differ)(CD board with battery backed clock or GEsoft Both boards have a data transier rate in exces of 1Mb per second and are supplied with tormatting/partitioning software.

Al drives include backup software, MCP shell programme, Midistudio & Midistudio Master demo's.



**Data-Pulse Drives** 

Data-Pulse 52Mb GE £369.99 Data-Pulse 52Mb ICD £389.99

Data-Pulse 105Mb GE Special £449 Data-Pulse 105Mb ICD Offer

£474

# 84% ST Format 25

Ladbroke Computing have been active in the field of ST Memory upgrades for a number of years and can offer upgrade advice and solutions for the entire range of STs.

We have developed our own .5/2/4Mb upgrade We have developed our own 5/2/4Mb upgrade board using an in house designed, Multi layer circuit board which measures just 52mm x 62mm, smaller than a credit card. We have achieved this miniturisation by utilising 4 Megabit memory chip technology. The result of this reduction in size is a reduction in cost and more reliable operation, due to the fact that the board resides under the ST's shielding protecting it from interference and reducing Electromanetic emissions.

The board is manufactured in the U.K and hand assembled in our workshops by skilled technicians.

# Memory Upgrades

The boards are then thoroughly tested before

The board now comes in three configurations, 5Mb, 2Mb and 4Mb, It is possible to start with a .5Mb board and to upgrade it to 2Mb and then 4Mb at a

The boards require some soldering due to the The ocards require some soldering, due to the instability of some plug in devices, but are very easy to fit and come complete with full instructions to fit ANY ST including Mega's (except STEs which use SIMM boards). If your shifter chip is not socketed, you will have to desolder it and install a socket which is supplied.

A memory check program is supplied and skilled technicians are on hand to offer technical support.

# Aries Upgrades (Any ST(F)(M))

£ 39.99 512K Aries Board £ 99.99 2Mb Aries Board 169.99 4Mb Aries Board

Our skilled technicians can install the above upgrade boards for £20 including VAT and return

### Aries Upgrades STE

19.99 512K SIMM's upgrade £ 2Mb SIMM's upgrade £ 74.99 Please check configuration of your machine with our staff before ordering SIMM's upgrades.

16/4 chip upgd STFM £ 29.99

Please check the configuration of your machine before ordering. These chips are not surface mount.

### Secure Monitors

Atari SM144 Mono £ 139.99 £ 249.99 Atari SC1435 Colour The new colour Atari monitor comes with

Protar Visto Col Mon £ 219.99 The Visto includes cable & 12 months on site

cable and tilt monitor stand.

replacement warranty.
Philips 15" Cube TV £ 269.99 A 60 channel, FST, Fastext scart input TV which gives near monitor quality. Includes

scart cable.

ST Secure is a security device which uses a combination of hardware and software to prevent unauthorised use of your ST. The "Timelock hardware can be installed in your ST in approx 30 minutes with no soldering involved. Then when you switch on your ST you must enter the correct password using the "Key disk" or your ST will reset after 45 seconds. Only £25 inc WAT & Delivery St Internal drive A/B Boot switch

Our technicians can carry out repairs to all ST's. Phone for details.

# Printers

£239.99

£139.99

Star SJ48 Bubblejet Star LC-200 Star LC-200 colour

£199 99 Star LC24-20 £199.99 Star LC24-200 £229.99

Star LC24-200 colour £289.99 All Star printers include 12 months on site warranty

All printers include ST/Amiga/PC compatible Centronics cable.

Golden Image External 3.5" Drive £64.99 includes through port and LED track

counter Golden Image Hand Scanner £149.99

Includes Touch Up and Deluxe Paint

# Mice Brush

The Golden Image Brush Mouse is an opto/ Mechanical mouse in the form of a brush. It has a resolution of 1500pt is switchable between ST/ Amiga and costs £19.99. The Brush mouse also comes with the excellent Deluxe Paint software for just £24.99.

Golden Image Optical Mouse £34.99.

The Golden Image Optical mouse has a resolution of 2500pt, comes complete with mat and is switchable STI/Amiga.

In Tech Mouse £12.98.

Jin Tech Mouse
High quality replacement ST mouse.

£12.98

# Emulators

PC Speed,(XT) £ 90 Please state STFM or STE version.

AT Speed £ 150 s DR DOS

AT SPeed C16 £ 249.99 Includes DR DOS 5, Socket for 80C287 Co-Processor Norton factor of 8.2

AT Speed-STE Adaptor £24.99

AT Speed-Mega 24.99 £ Adaptor





# THE PRICE

The first type of music software package any ST owner will want to buy is probably a sequencer

The original 'sequencers' were hardware units using a series of potentiometers to determine the pitch of voltage-controlled synthesisers. They were often limited to 16 or even eight notes, giving short, repetitive musical 'sequences'. They were quickly superceded by digital sequencers

with much greater capacity, and eventually by software-based 'sequencers'.

The modern software sequencer is in fact a MIDI data recorder capable of storing long, complex performances played on a MIDI keyboard or other controller. The performance data, which includes pitches, note lengths, pitch bends and so on, can then be edited in many ways; truncated, looped, transposed, reversed, and so on. This makes it possible to experiment endlessly with a piece of music before committing yourself to the final recording, in much the same way that a word processor lets you edit documents before printing out a letter.

By building up songs using

many sequenced tracks, and by synchronising other instruments such as drum machines, the ST-based sequencer can become the centrepiece of your composing system. In this field the ST is second to none, since its built-in MIDI ports give it an advantage over computers which are in some other ways superior, such as the Commodore Amiga, Apple Macintosh or IBM PC-compati-

Most chart hits are now produced with the help of an ST-based sequencer somewhere along the line, so whether you're just in it for your own entertainment or you want to appear on Top of the Pops, your choice of sequencer package is crucial.

This table lists MIDI sequencer programs for the ST that are in a similar price category to Ladbroke's *MIDIStudio Master*, giving details for the latest version. For our purposes a sequencer is defined purely as a MIDI performance recorder, so variations such as algorithmic composers, variation generators, graphic-tomusic convertors and so on are excluded.

### Contacts:

Atlantic Audio, 071 272 8944
Gajits, 061 236 2515
Hollis Research, 0481 728286
Ladbroke Computing, 0772 203166
Zone Distribution, 081 766 6564

# BUYERS GUIDE

bles.

TITLE TIGER Cub	PRODUCER Dr T	DISTRIBUTOR Zone	PRICE £99	RAM 1Mb	MON C/M	TRX 12	EVN	GRP	SCR Y	ARR	SNG	SYN	COMMENT Entry level program; graphic editing and non- editable note display
Trackman	Hollis	Hollis	£100	.5Mb	C/M	32	N	Y	N	Y	N	Y	COMMENT Optional hardware port expander and footswitch
MIDIStu	Ladbroke	Ladbroke	£100	1МЬ	C/M	20	Y	N	N	Y	Y	N	COMMENT Rewrite of the 1988 pat- tern-based MIDIStudio program; dongled
EditTrack Gold	Hybrid Arts	Atlantic	£116	1МЬ	C/M	60	Y	Y	N	Y	N	Y	COMMENT SMPTETrack minus SMPTE hardware; operates under Multi Program Environment
Sequencer One	Gajits	Gajits	£90	.5Mb	C/M	32	N	Y	N	Y	Y	N	COMMENT Entry-level sequencer with good graphic editing

Ram — Minimum memory required to run (or in some cases, to load all modules).

Mon - Type of monitor supported, mono or colour

 ${\sf Trx} - {\sf Number}$  of individual MIDI tracks which can play simultaneously without hardware additions

Evn — Event editor. A feature which allows editing of recorded MIDI data, shown in alphanumeric form

Grp — Graphic editor. A feature which allows editing of recorded MIDI data, shown in graphic form

Scr – Score display. A feature which displays and prints out MIDI notes in conventional music notation

Arr — Arrange. Allows patterns or phrases to be chained to form a song Sng — Song display. Shows the position of patterns or phrases in a song in graphic form

Syn - Synchronisation. Dedicated hardware available for sync-to-tape or SMPTE sync

Y — Yes, the sequencer includes this facility

N — No, this option is not available



What brings
programming in 3D
within the grasp of
the average user?
Tony 'call me Dlightful' Dillon
loads up the latest
from Europress
software

Two items can be worked on at once if you like, but usually the left and right work spaces are used for pasting blocks. Place one in the right, one in the left, and bind them together with the glue tool.



# ADDING A NEW DIMENSION

he idea of creating 3D objects is something of a holy grail for thousands of ST owners, and now **STOS** — the package that, it's claimed, makes coding easy — has reached something of a landmark. The latest update, version 2.6, works in three dimensions.

# THREE DIMENSIONS AS EASY AS TWO?

**STOS 3D** has a very simple aim: to allow you to build three-dimensional objects and locations, then to move and manipulate them in a way that's as easy as playing a flight simulator. Take your pick whether you incorporate these objects into an adventure game or a business presentation: **STOS 3D** 

Easy to use
excellent quality results
Almost endless
possibilities

# **PROS AND CONS**

Can take a little time to understand Object Modeller Slows nastily with large numbers of polygons is the programmer's flexible friend.

The package comprises two disks, a 100-page manual and a quick-reference guide. One disk contains the installation programs necessary to upgrade your version of **STOS** with the 3D extension, as well as a 2.6 updater.

The second disk holds the Object Modeller program, which can be run through **\$70\$** or independently, depending on how much memory you have. Installation is easy, and involves making a back-up of your original **\$70\$** language disk. There's an autobooting installation program on the Install disk, which contains

two sub-programs - Update and Install. Updating brings your version of **STOS** up to version 2.6, with all its new commands.

Install adds the 3D extension to your now updated version of **\$70\$**, making it an even more powerful beast, now with the capacity to sling 3D objects about like there was no tomorrow.

Until now, the only 3D creation package available has been Incentive's 3D Construction Kit, in which whole areas rather than objects were created. Rooms were more like a single complicated 3D object than a collection of independent objects, although the kit did have a simple command

Although it's still in a very primitive stage at the moment, Scale Gunner certainly looks set to break no boundaries and cause no stirs whatsoever.

It's a simple romp. casting you as a nuclear powered fisherman, and the idea is to blast away any fish that are coming toward you with your laser gun. At the moment, the lasers are aimed with the mouse and the fish emit a loud bang and disappear when shot.

Eventually bonus items, such as treasure chests and boots will be included, as well as the ability to move your viewpoint around the submarine, allowing you to track fish as they pass. As the game expands, I aim to make use of the fact that object 0 is your own viewpoint, and allow you to move the submarine across a map, to deadlier clusters of cod. If it looks this good after only a few days' work, just think how it will be this time next month!

language that could manipulate blocks at a basic level. In fact, objects were part of the fabric of a room, and if you wanted to use the same object twice, you actually had to build it twice.

STOS 3D works slightly differently. Any object used has to be built separately and then manipulated using a set of BASIC commands. This is the job of the Object Modeller (OM) and is rather like creating a series of sprites with an art package.

Superficially, the Object Modeller in STOS 3D resembles 3D Construction Kit, with an icon window at the bottom of the screen and a workspace in the upper half to display your objects. This is, however, the only similarity between the two.

Along the top of the screen are your two basic building blocks - a cube and a pyramid, plus three flat shapes for decoration - a square, a hexagon and an octagon.

Almost all of the 50 plus icons are used for reshaping, rescaling and repositioning your basic building blocks. Every vertice and line can be pushed and pulled to create all manner of customised

blocks. This is the tricky part. Faces are stretched, pushed and rotated about the one that faces the screen rather than from a standard set of co-ordinates. It sounds confusing, and to begin with it is. When a block is first copied to a workspace, it is faceon to the screen. Pulling or stretching at this point pulls and stretches it at right angles to the screen. When the block is moved, pulling and stretching have a different effect, depending on the degree of movement. This can seem unpredictable and even uncontrollable at first, but with perseverance comes understanding. It's a logical way of handling it, it's just to start with, it's a little hard to get the hang of it.

You can place the building blocks anywhere you like in relation to as many blocks as you wish, then add decoration or insignia to the sides of the polygons. Here's a demonstration:

Suppose I wanted to make a model of a fish. Simply sticking a cube and a pyramid together isn't going to make much of an impression. So I begin with a cube, for the body of the fish. By stretching the cube, while squashing the

"STOS 3D is excellent. Friendly and simple, it makes 3D programming a relatively easy process" NAME:STOS 3D COMPANY: EUROPRESS SOFTWARE CONTACT: 0625 859333 PRICE: 34.99 RELEASE DATE: MARCH MIN MEMORY: N/A **EASE OF USE** DOCUMENTATION EFFECTIVENESS **VALUE FOR MONEY** 

# BUYERS GUID

AT-A-GLANCE, A POINT-BY-POINT COMPARISON OF STOS 3D AND ITS NEAREST RIVAL...

STOS 3D

**3D Construction Kit** 

update (cube):

15 frames

10 frames

number of

basic blocks:

design system:

Objects are created using a creation tool, saved as blocks and manipulated using BASIC commands, allowing for intricate ani-

mation and manipulation

rotate blocks:

Yes, to over 60,000 angles

type of game:

create a 'virtual' : Yes:

system:

combine sprites: Yes

Any

No

10 frames

**Locations** are built from an icon-based system with few moveable objects. No animation, and limited manipulation


Yes, through 90°

**Freescape Only** 

Yes



The obvious thing to design is a spaceship, but STOS 3D can be used in many other areas. Create graphics, such as these gallows, for horror games, or blocks for educational use.



# CALAMUS DTP - SIMPLY THE BEST

**CALAMUS 1.09N** 

£139.99

**CALAMUS S** 

£499.38

**CALAMUS SL** 

£587.50

**Outline Art** 

£176.25

all prices inclusive of VAT.

Upgrades from 1.09N to S & SL P.O.A.



Full font catalogues available on request

Unit 4, Headley Park 9 - Woodley - Reading - RG5 4SQ

Tel. (0734) 441 525

# Don't buy a High Res Monitor

which turns any TV or monitor into a monochrome monitor capable of displaying every single pixel of the ST's superb High Resolution screen.

Run the wealth of ST monochrome software, using your existing TV or monitor, with true 640 x 400 high res quality!

All ST professionals agree that a high resolution monitor is essential for serious use. The Monulator is a direct replacement for the Atari SM124 monitor in a complete, easy-to-use package. No special hardware is required. What's more, The Monulator has features the SM124 can only dream of (for example, a green screen mode!)

Compatible with: Calamus ...Cubase... Proflight... Pagestream... Calligrapher...Signum ...DynaCADD ...Hyperpaint ...WERCS ...Degas Eilte ...Steinberg Pro24 ...DevpacST ...QuickST ...BeckerCAD ...MegaPaint ... Notator...Printing Press...Protext...The list goes on ...!


The Monulator is also compatible with the entire Atari ST range, from the 520 STFM to a 4 Meg STE!

# ATTENTION USERS OF MICK WEST MONO EMULATOR

Do your programs run slower than a soporific snail? Are you fed up with having to decide everything at boot-up? Can your eyes take much more of the fuzzy icons and unreadable text? MORIARTY SOFTWARE has the answer: THE MONULATOR!

The price? Look through this magazine and you won't find an SM124 monitor for less than £120. A software monitor comes a little cheaper. The complete Monulator package, including documentation, postage and FREE Technical Support, costs just £20 (Overseas add £2).

Available direct from MORIARTY SOFTWARE, Dept RV • 1 CEDAR CLOSE • LANGLEY GREEN CRAWLEY • WEST SUSSEX • RH11 7SB



Credit card orders to Goodmans International on (0782) 335650. For an information pack please send a decent-sized SAE.

ST Format rated 87%

Latest release now Version 1.85

# **New Age PDL**

All PD disks are DOUBLE SIDED

Telephone: (0702) 232826 Only £1.50 each (UK) All PD disks are FULL

To order our extensive, easy to use disk catalogue, featuring over 800 jam-packed disks, and filled with 2 games, 4 soundtracker modules, a text editor and a brilliant demo, just send us either a £1 coin or a blank disk and a stamped SAE. Alternatively add 30p to any order.

Any disks with prices in brackets are either licenseware or multiple disk sets. All disks will only run on a COLOUR system except: 'H'=high resolution monitor only. 'A'=only monitor sultable

# ART AND GAMES

ART AND GAMES
BUT6 - Clunk - Puzznic clone
BUT7 - Clunk - Puzznic clone
BUT7 - Clunk - Puzznic clone
BUT7 - Puzznic clone
BUT7 - Fuzznic clone
BUT7 - Fuzznic

ART 40-48 - These disks contain pictures in Spectrum 512 extended format (SPX). They are full colour and span several screens. The best quality pictures available on your STI Buy all 9 disks for just £12! — ADULTS ONLY!!

GAME 6 - Sconner, Bridge-It. Darts, Mister Packy, Tunnel Vision, Air Warrior (fight simulator)
GAME 13 - Wizards Tower, Tomb of Death, Invasion (STAC adventures)
GAME 17 - Room (onilliant shoot 'em up), Snafath & Crunch, 1st Server Tennis, Video Poker, Labyrinth
GAME 21 - Hanol, Hero (Gauntiet clone), Senson, Pente, Millipede, Wormwar, Jigsow
GAME 44 - Skidpan (overhead car racing), Hounted House, Pop Music Challenge, Techmate Demo
GAME 63 - House of O's, Lottery, Mold 1, Underground (adventures)
GAME 63 - Treasure Search, CoreWars (a battle of the programmers) - This disk is not STEI

DEMO 16 - Things not to do DEMO 45 - Decade Demo (some bad carnage) DEMO 69 - Electra Resit DEMO 78+79 - Punish your machine (£3.00) DEMO 92 - Shamen Music Demo DEMO 2 - (£3.00)

BUSI 3 - Fastbase - incredibly powerful database 'A'
UTIL 4 - Pools v2.5, Norad., DC Utils and more 'A'
UTIL 11 - Pagestream Font Editor, Fastcard 2 (1Mb) 'A'
UTIL 11 - Full of printer drivers inc. Bubblejet 'A'
PRO 23 - Video Master Fonts Disk
(\$3.95)

DEMO 93 - Songs of the Unexpected

APPLCATIONS & UTILITIES

BUSI 2 - Sheet 2 - Home Accounts, Dibase One 'A'

UTIL 3 - Almanoc, Treesaver, Blomorph, Plotter 'A'

UTIL 13 - German to English, Dibackup, DC Utilis 'A'

UTIL 13 - German to English, Dibackup, DC Utilis 'A'

UTIL 13 - German to English, Dibackup, DC Utilis 'A'

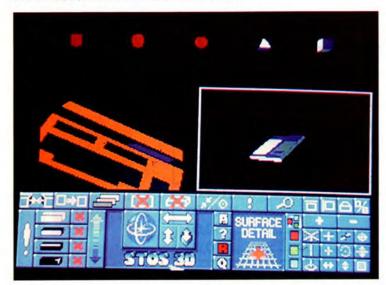
UTIL 15 - In the Carlo Song of Son

All Soundtracker disks come with the ESION player program for both the ST and the STE. Those marked E are STE only.


TRAC 6 - Tune One, Art of Noise, Chartmix, Deadlock, Dragnet, Rainbow, Popcorn, Wonder Chicken TRAC 11 - Clothes, Complica, Endtheme, Hi-energy, Hunters, Jackdance, Scratch, Magic, SLL9 TRAC 20 - Altiar, Biuemon, Clutch, Disco, Eitstein, Megamix 88, Shoripsh, Symphaze, Song, Flash 4 TRAC 40 - All, Celtic 2, Creative, Evolution, Frog, Kreuger, Lost, Trilogy TRAC 49 - Berry, Close, Depress, Doc. II, Eagles, Eg. Enemies, Esion, Gong, Goodlife, Hdance, L-around "E" TRAC 50 - Got-ya, Home, How-deep, Intuition, Jaw, Jumping, Killer, Link, Night, Ns-speed, Official "E" TRAC 74 - Brain, Didcop, Lamer Tune, Mast serve, Power Rockpebb

(STR1) 30 Anderson Estate, Lower Road, Hockley, Essex SS5 5NG Modern users call New Age BBS on (0702) 715025

Having two windows lets you edit two objects at once, as shown below where I've created an ST in the left-hand window and a floppy disk in the right-hand one.



This is how you add details to a surface. The box on the right is your drawing window, and once your design is finished, you can place it on a selected face.



sides in, I can make an elongated box. Then, by selecting an end-face and pulling the corners in a little, the box takes on the appearance of a squared-off cone. Next comes the head, a pyramid with the base rearranged to the same dimensions as the larger end of the body. Click on the glue icon to stick the two together, and there you have the main body of your fish.

# THE WEALTH OF CONTROL OPTIONS

**STOS 3D** is quite a treat if you felt restricted by **3D Construction Kit**'s 90° rule. In **STOS 3D**, objects can be placed at any angle to any other object and they don't even need to be touching.

Another term for object is "group", used exclusively when an object is made up of multiple blocks. Group manipulation is what distinguishes the Object Modeller from anything else. When an object is saved to disk, it is saved as the co-ordinates of all

the blocks, rather than the blocks themselves. This allows for spaces between blocks, blocks at any angle and blocks within blocks, seen through transparent windows.

Of course, you can't display huge amounts of polygons on screen without soaking up processor time. At best, **STOS 3D** runs at around 20 frames a second, but with a more detailed object, that can slow down to around six or less.

### YOUR FIRST STEPS

The 3D extension adds 30 new commands to your **\$70\$** vocabulary, giving you the power to display, manipulate and interact with the objects you've created.

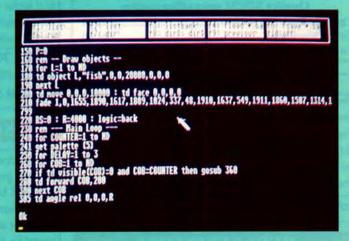
With my fish object I wanted to create a game called **Scale Gunner**, a simple shoot-'em-up that has you sitting at the rear of a submarine, blasting at some large and very angry robotic cod. For the sake of speed I decided to limit the area containing the 3D

# STEP BY STEP

The Object Modeller. The icons on the bottom-left control the Block and Face options, and the icons on the bottom-right move the blocks against each other. The large icons in the centre let you view the object from all angles.



Just some of the STOS 3D commands. Here, I'm generating a small attack pattern using the angle and forward commands.



A finished screenshot. Note the spiral effect generated by the program. At the moment this is running at around seven frames a second! The program is placing the fish at the centre of the screen and spiralling them outward, while bringing them to the foreground.





# ATARI MEMORY UPGRADE SPECIALISTS

# **MEMORY UPGRADE**

# **HCS STE and MEGA STE UPGRADES**

HCS STE memory upgrade kits come complete with full instructions designed for the amateur. The complete job should take no longer than 15 minutes. 2 and 4 megabyte kits come with free utilities disk and multitasking software.

Upgrade from 520 to 1040	£19.00
To 2 Megabytes	£65.00
To 4 Megabytes	£129.00

# STF (M) and Mega ST upgrade kits

Xtraroom Deluxe plug to upgrading system fits inside the computer. It can upgrade your computer in stages to 1Mb, 2.5Mb and 4Mb. The kit comes with comprehensive instructions designed for novices. The kit uses SIMMS, so is easily upgradeable.

# Frontier Xtraram Deluxe

Quality SIMM upgrad	ling system
Upgrade from 520 to 1040	£55.00
To 2.5 Megabytes	£94.00
Upgrade from 520 to 1040 To 2.5 Megabytes To 4 Megabytes	£155.00

### **SOLDER IN KIT**

The solder in kit is designed for people with more electronics experiece.

There are four types of chips used in the ST: 16 DIL chips, 4 DIL chips, 4 Surface mount chips and 16 surface mount chips. All types are normally stocked, check, check your configuration before ordering.

Solder in kit (all versions) .....£25.00

# REPLACEMENTS

The HCS power supply and disk drive upgrades come complete with fitting instructions and plug straight into the ST without soldering. The Power supply produces less heat than the original so is more reliable.

Replacement power sup	ply£39.95
	kit£47.00

# **ACCELERATORS**

The AD Speed made by the famous I;CD corporation fits in as the PC emulators. It is hardware and software switchable between 16 Megahertz and 8 Megahertz. The new SST 68030 accelerator is only available presently for the Mega ST. It gives a phenomenal speed increase by using the super fast 68030 processor running at 50 Megahertz and comes with TOS 2.51. The SST accelerator allows 8Mb or ram on board and has a position for a coprocessor.

AD Speed ST	£152.00
AD Speed STE	£175.00
68030 SST-50	

# PC EMULATORS

PC emulators allow the ST to use PC compatible programs without affecting the ST in normal operation. Pc Emulators for the ST/F/M computers require the user to solder a 68 pin socket on top of the microprocessor in the ST. Installaion in the STE simply plugs in on top of the microprocessor using an adapter board into the expansion slot of the Mega ST, at no extra cost.

AT Speed C16	£125.00
AT Speed 8	£140.00
PC Speed	290.00
AT Speed C16	£30.00

The Vortex 386 amulator allows a high degree of compatibility and speed for PC compatible programs on the ST. True multitasking through the advanced features of the 386 allows windows to be used in enchanced mode. The AT Once 386 can accept a 387 Co-processor, this will speed many programs up to a factor of 5 times! The 386 sx emulator also has the capability for Fastram cache on board to allow a norton factor (speed comparison) of 15.

VORTEX 386 SX-16	£350.00
387 CO-PROCESSOR	
FASTRAM CACHE	

# SPECTRE GCR MAC

The Spectre GCR cartridge allows the ST to emulate the Mac giving 20% more speed than the Mac plus with 30% bigger screen area! It is fully compatible with ST hard drives. When used in conjunction with the SST it can beat the fastest macs. The megatalk board fits the Mega St to allow connection to Mac specific peripherals, LAN network and Mac SCS!

SPECTRE GCR (Inc.	128K Roms)	£340.00
Megatalk Board		£250.00

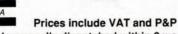
# **HOW TO ORDER**

Enquires and credit card orders please Fax/Call on (081) 777 0751.

Please phone for enquiries between 10.00am and 6.00pm Mon to Sat.

For mail order please send description of goods and cheque/PO to (sorry no postal enquiries);

HCS (STR)
35 Hartland Way, Shirley, Croydon CRO
8RJ



Goods normally dispatched within 2 working days.

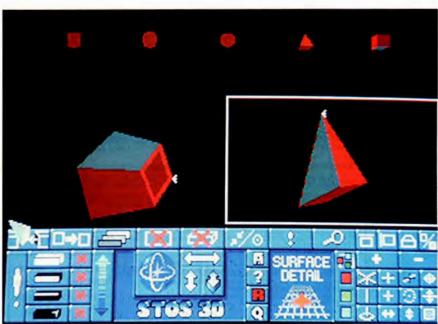












ATARI ST ENTER DATA RETRIEVE DATA

Selecting points and lines allows you to reshape your objects any way you want. Using a slider tool, move the points parallel to It's not an easy concept to grasp, but it does work

the selected face.

there are basically two types of object - stationary and moving. Stationary objects are easy, just place an object at a set co-ordinate and that is where it will stay until you tell it to do otherwise. Moving objects are a little more tricky. The easiest way to understand it is to think of how an aeroplane moves. When flying straight, the plane is moving forward, towards the direction it is facing. When it turns it banks first, changing its angle first across the wing and then the nose raises or dips, with the plane

moving forward all the time. So, by writing a small random pattern generain tor STOS BASIC, I can now invoke a fish to come on screen from any point and make a bee-line for you. It really is as easy as all that. Obviously you need a

basic understanding of geometry, but the introduction in the wellwritten manual gives ample explanation to the beginner.

### A WINNER, FROM ANY ANGLE

The beauty of STOS 3D is that, unlike a lot of utilities, you don't have to put a lot in to get something out. You can have an object on screen, flying about and performing all sorts of controlled stunts within an hour of loading. The simple command syntax and easy-to-understand format makes it ideal for beginners, and with practice and use of some of the more complex commands, the quality of the routines you produce can reach amazing standards.

STOS 3D is quite simply the most powerful utility to appear on the ST since, well, STOS. Accessible, yet powerful, it enables you to produce the sort of games you've always wanted to see, with none of the tedious maths. It's something no self-respecting STOS user should be without.

environment to the top of the screen, so I filled the bottom of the screen with an instrument panel, drawn rather well by graphic artist Paul Fleet.

Next I had to create the 3D world. As the entire game is to be played under water, all I needed for a backdrop was a blue wash. Then came the true test. Enter the

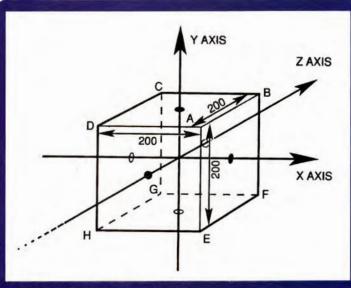
# **MAKING IT EASY**

Using the new commands and manipulating complex simulated three-dimensional objects isn't as difficult as it sounds. The commands are simple. very

deceptively so in fact. For example, after positioning an object with the TD OBJECT command, you can move it in any of three ways. TD MOVE places the object to new co-ordinates, TD MOVE REL moves it a specified distance in a specified direction and TD FORWARD moves it forward relative to the direction the object is facing. The TD ANGLES command gives you the power of rotation.

Combining these commands gives you simple control over some very smooth flight patterns.

For the purposes of getting to grips with STOS, imagine that



### **HOW OBJECTS ARE HANDLED**

Objects are handled much like sprites. First the object has to be loaded and then displayed. Once it has been labelled with a number between one and 20, you can send it zipping about wherever you like. 3D objects have an additional axis to plot (the z-axis, which is the distance between background and screen at 90° to the screen), but the most significant difference between these and 2D objects is that there is another set of co-ordinates. These calculate the angle the object is facing through the three axes. This combination of six stats gives almost complete freedom in your virtual world, giving some stunning results.

# It's time to meet the STOS family. . .

# 1) STOS

STOS was the first truly successful 16-bit programming language. Designed primarily as a games creation tool, its easy-to-understand syntax and immense flexibility made it enormously popular. The original system was quite basic, but since then Mandarin has released update disks with new commands and powerful accessories, such as sprite generators and animators, map editors and screen compactors.

### 2) STOS COMPILER

No matter how fast it may run, BASIC high-level programming can never run at the same speed as a machine code program, because your machine has to translate the BASIC instructions into machine code before it can execute them. The STOS Compiler allows users to compact and compile their STOS programs, increasing the speed by up to 60 per cent.

## 3) STOS MAESTRO

At the time, ST sound was a little weedy, and trying to get some decent music for your games was difficult if you didn't have a compatible music package. Europress came to the rescue with STOS Maestro, a sequencer, drum machine, accompanist and synthesiser all in one.

# 4) STOS MAESTRO PLUS

The time had come for STOS users to have a bit of sound grabbing for themselves. Maestro Plus is little more than Maestro with an added sampling cartridge containing a single phono socket and some sample editing software.

### 5) SPRITE 600

This is basically an expansion disk containing 600 sprites, all animated, from helicopters to dragons to spaceships. Even Mario makes an appearance at one point.



# SUBJECTS

French, Spanish German, İtalian Science, History Geography English Words Spelling **Arithmetic** Football, Sport First Aid General Knowledge England, Scotland Natural History

Kosmos are specialist producers of Educational Software designed to help you enjoy learning from your computer. Versions are available for most popular home & business computers. Many of our programs even allow you to add your own lesson material.

Write or telephone for our **NEW FREE 16-page** COLOUR BROCHURE of Educational & Leisure software

LET YOUR COMPUTER HELP WITH THE NATIONAL CURRICULUM

Kosmos Software Ltd, FREEPOST (no stamp needed in UK) Dept:STREV DUNSTABLE, Beds. LU5 6BR Telephone 0525 873942 or 875406







# BUILD YOUR OWN ROBOT

with the NEW ST INPUT/OUTPUT PORT £26.95

Have you ever wanted to design and construct your own

with the input/output port you can harness the power of your ST to control robots, electric motors, sensors, even the males.

Revolutionary design allows the Port to be plugged into the ST Parallel Port & Joystick Port hence low price.

\*\*Comprehensive instruction manual.\*\*
\*\*LATEST MODEL provides 8 outputs and 5 inputs or

13 inputs.
\* FREE Technical support to customers.

Custom programming service.

Current projects by Switchsoft IQ Port Owners: Burglar alarm, Control of a Telescope, Time-lapse Cine Camera, Robotic Arm. Your own imagination and creativity are the only bounds.

# Amazing Sensor & Control Experimenters Kits

Plug into the I/O Port above (No soldering required). Can be used in your own projects.

KIT ONE £27.95 (New Design) £1 OFF if purchased with I/O Port above.
6 Electronic projects including 1 Relay Module (5amp), Electric motor, Light Bulb, Tilt sensor, 4

LEDs. Reed switch, Push Switch, Soltware and FREE "Guide to ST Interfacing". Additional relay modules £11.95 each (plug into the Port and provide a "Software Controlled Switch") 
KIT TWO £19.95 Light Level Switch. Adjustable threshold. Ideal as optical sensor for robots. 
KIT THREE £19.95 Mains controller Module. Most mains appliances just plug in. Handles 10amps.

# GIANT COLOUR POSTERS Up to 100 metres wide!

Compatible with all dot matrix printers including STAR LC10, LC200, LC2410, Swift, citizen, Epson etc. Up to 6 passes of the print head!

Unlike other poster printing and colour dumping software, this is only the latest feature to be added to PAINTPOT v.2.3: A powerful ST graphics Package with a revolutionary user-friendly font end. Paintpot runs in mono & colour, loads & saves standard Pl\* & IMG graphics files, supports STE 4096 colours & GEM fonts. Price only £14.95 including manual. FREE UPDATES.

"Paintpot is very friendly......Good Value." ST Format

### DOUBLE LIMPET SWITCHBOX £23.95

The first ever mouse/joystick switch. Not the cheapest but still the best quality. Includes LED indicators+ velcro+ instructions. No need to ever touch those awkward Ports again. Elliminates eventual malfunction of Ports due to plugging/unplugging.

### LOBSTER COLOUR/MONO MONITOR SWITCHBOX 219.95 Same Atari grey case as the limpet. Auto ST reset or switching. Includes audio output.

### ST to HIFI CONNECTOR

(High quality). Plugs into the monitor socket. You can still use a monitor. 4 with hifi. £10.95 (ST) £7.95 (STE)

ST TO HEADPHONE CONNECTOR

### UNCONDITIONAL GUARANTEE

If not completely satisfied. you may return any product within 30 days for a full refund.



SWITCHSOFT, Dept. STR692, 26 Ridgeway,

Darlington, Co. Durham

Please send cheque payable to SWITCHSOFT or ring Switchsoft

on 0325 464423 Prices include P&P. Overseas add £3.



# MICROCHOICE

30 TOWNHEAD, KIRKINTILLOCH G66 1NL TEL: 041-777-6300

# PERSISTENCE OF VISION £1.50

POV75 Final Countdown/Cold Lampin Demo/Cocoon. POV77 Screamsound/ZX Spectrum Demo/ST Sprites.

POV79 Poison/Batdance/Dr Feelgood

POV80 Mr Benn Demo/ABC 1 Demo

POV81 Boing STE 1 meg/Movie STE/Yo STE POV82 Full Metal Jacket/Twist/Ballsprite Demo/Minidst Demo

POV83 Scanners 1 meg/Kraftwerk Demo

POV84 Thunderbirds Special edition (not STE 1 meg)/Copier/Inxs new sensation/ Overlanders Demo 1 meg.

POV85 Money for Nothing 1 meg/Stoned again (not STE)/ Copier. POV86 SWS demo (1 meg)/Miami Vice/ Overlanders 3616/Gen 4. Sit Com mag intro.

POV88 Angel Eyes (1 meg not STE) Gen 4 (not STE)

POV89 Wizard demo/Bon Jovi/7 up Flotsam

POV90 Kinky Boots.

POV91 Weekend Demo/Visualisers/Pesh/Tea Party Demo.

POV92 Thunderbirds/Inxs "Kick"/ST Force

POV93 Def Leppard/Genesis/Power Bass/ Ninia 3.

POV94 Wild Demo/Twin Peaks/Maggie 3 intro

POV95 Walker Demo 1/Pixel Twins 12/Toilet Demo. POV96 Blood Money/Slaytanic Cult 6/Ball Demo.

POV97 Walker Demo 2/Cover Girl/Crazy Demo.

POV98 Alf Mega Demo/Giga Stars/Flying Brains POC99 Life's a Bitch/Trolls New Year/Stuffy Demo /KGB Demo.

SPECIAL TWO DISK DEMO

Ultimate Mega Show

SPOV 1 The Invisible Man Demo - demo of Queen Track

# SLIDESHOWS £1.50

Snoopy Cartoons 5002 5003 The Planets 5005 J.M. Jarre Slides 5006 Disney/Turtle Slides 5008 Glens Mega Show

Cartoon Pictures 5004 Iron Maiden **Ghostbusters Slides** 

Revenge of the Mutant Kick Off 2 Team Editor Camels G045 Llamatron Advanced Dungeon and Block - X Froggy Rigel G044 Dragons Generator Spectral Sorcery Boxing Champ Bubble Trouble G040 C051 Hacman G033 Stumped G023 Air War Top of the Pops ST Vegas G049 Star Trek (1 meg) G014 Redwar/ The Mill A Dudley Dilemma. G012

### UTILITIES £1.50

Database Manager First Word ST Writer U005 Font Master Double Sentry ST Tour DIY Demo Creator Easy Text Plus Gemini Sheet 2 Planetarium Opus Spreadsheet Hitch Hikers Utilities E-Plan Cad U024 Hospital Utilities Albase Assistant Chef 11042 Stick 3E Quiz Construction Kit U078 Full Screen Kit

### ART £1.50

Ani ST A002 Art Utilities 1 Art Utilities 2 A003 A012 Artist - mono only Public Painter - mono A015 Colour Burst A017 Palette Master Master Paint A022 Mac Clip Art 1 Mac Clipart 2

# MUSIC UTILITES £1.50

X Bios disks Accompanist Noisetracker Composer Samples Disk 1 Samples Disk 2 M008 Samples Disk 3 M015 to M27 = OC modules M014 Trackers Disk

# **BUDGIE PRO RANGE £3.95**

PRO15 Electronic Bank Source Code ST- 68K - Reference PRO2 The Budgie UK PRO17 Splash Programmers Library PRO18 Funtime 1 and 2 Sprite Master PRO19 Music of the PRO4 Moving Bytes I Shapeshifters Vol 3 The Sprites Portfolio PRO5 Video Master The Music of the PRO21 Classroom Maths 2 Shapeshifters PRO22 Pro Bingo Caller PRO7 Musexx Maker PRO23 Videomaster Fonts Music Casette Printer Disk TLB Source Code PROG PRO24 The Supervisors PRO10 Classroom Maths Programmers Disk PRO11 The Music of the PRO25 Firstmaths/Spider Shapeshifters Vol 2 Spell/ Hide and Seek PRO12 Budgie Astrology Early Learning Maths PRO13 Source Code PRO27 Early Learning Maths 2 PRO14 Source Code

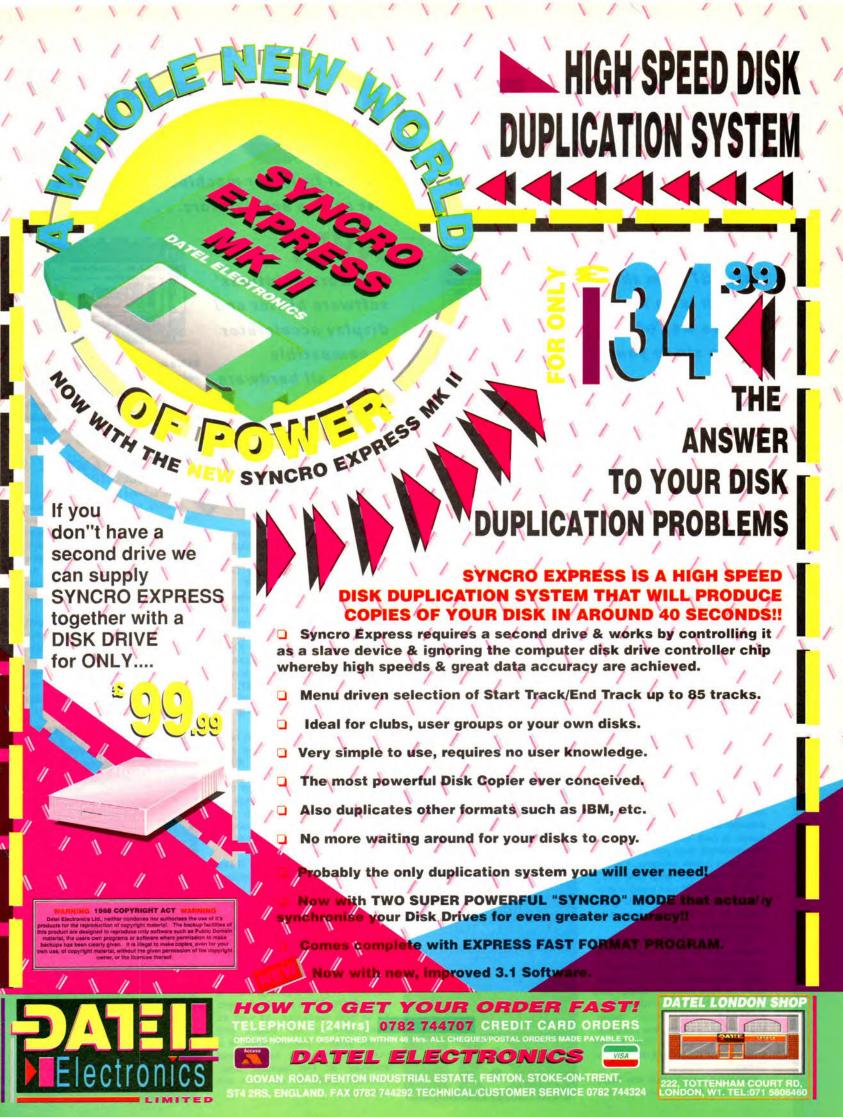
# WE NOW STOCK

BUDGIE

PRO 1-27.....£3.95 each 1-20....£1.50 each BU 1-96 ....£2.95 each 20+....£1.00 each P.O.V 1-99 ....£1.50 each

### EDUCATION £1.50

E001 Funny Face Comp E002 Shipwreck Worldmap Game E004 OCPD Comp 1 F005 Jigsaw E006 K- Shapes/Shapes Plus Wolf and the 7 Kids E008 E007 Noahs Ark Chunnel E012 Body Shop F013 Dot 2 Dot/Kid Colour E014 Mix 'n' Match Zoo Maker Spelling Made Easy E016 E015 Geography Tutor E017 E018 Solar System Geography



# FULL THROTTLE

Let's face it: there's one thing we all want more of from our machines - and that's speed. Tony Dillon checks out two of the latest screen accelerators. . .

# **QUICK ST**

Quick ST from the ST Club is an inexpensive way of adding zip to your ST. . .

More than just a desktop accessory, *Quick ST* allows you to completely overhaul the dated GEMDOS system.
Dated? Well, it is compared to this...

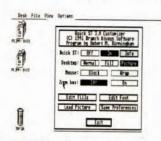
The Atari processor can sometimes take a while to redraw screens, especially on a crowded desktop or when running a word processor handling an especially long text file. The function of a package like *Quick ST* is to accelerate the part of the processor that deals with screen update, saving small, but sometimes irritating amounts of time. It does this by booting itself into the empty slot where you'd usually find the desktop DOS, providing a whole new desktop of sorts.

To use it, it has to be installed onto your boot disk: that is, placed into the auto-folder. Once in, it remains there until you reset the machine, just like your normal desktop. If you want to see it working straight away, however, just pop in the master disk and use it from there.

At first, the desktop doesn't look any different; you'll see the same desktop screen with all the same icons. In fact, you'll probably feel disappointed until you start using it to open a disk window. I won't say it's fast, but blink and you'll miss it. *Quick ST* can make a phenomenal difference, increasing the speed at which text is drawn by up to 2,200 per cent!

The beauty of this package is that its use isn't just restricted to the desktop. Place it on any program that uses a GEM interface, such as *First Word* or *ACopy*, and the difference is astounding. They really do run much faster. Remember, though, the accelerator only speeds up the screen display, not the whole of the processor.

Programs won't load any faster or run any faster - but you will



Quick ST can increase the speed of text drawing by up to 2,200 per cent.

find that the screen refreshes a little less like an ST and more like an STE.

The other program on the disk loads up as an accessory on the Disk menu, and lets you customise your desktop. There's a range of simple options, from changing the colours, designing and placing a pattern as a backdrop, loading the Degas picture of your choice to stand behind your icons, to redesigning the fonts and offering two different forms of mouse control. The Block option prevents the mouse from leaving the edges of the screen, and won't let it enter the menu bar unless the right button is held down, while Wrap lets you drag the mouse everywhere. Take it off one side of the screen and it miraculously appears on the other side

"An excellent accelerator for the beginner and the hobbyist"

NAME: QUICK ST 3.0 COMPANY: ST CLUB CONTACT: 0602 410241

PRICE: £12.99
RELEASE DATE: OUT NOW
MIN MEMORY: N/A

EASE OF USE DOCUMENTATION EFFECTIVENESS

00000

VALUE FOR MONEY

00000

**OVERALL** 

81%

# NVDI

Software Solutions' software blitter and display accelerator is compatible across all hardware and software

and software formats. . .

A no-frills utility, this isn't a million miles away from *Quick ST*, although its only function is to accelerate screens – and this it does rather well.

Install it in the same way as Quick ST, with the main program placed in the AUTO folder of the disk you usually boot your DOS from. But unlike Quick ST, the desktop takes on a different appearance straight away: sharper, cleaner fonts appear, and the windows have slightly different icons for Close and Zoom - if you don't often use the latter, it can be turned off, speeding up the screen even more. As with Quick ST, the package works best with products such as First Word, speeding up text-handling enormously.

If you want to know exactly how much faster the screen is displayed, there's a full BIOS program on the main program disk, and this interprets the display screen as a percentage of your current version of TOS: 100 per cent means that the speed is the same as TOS, and so anything more is an improvement.

But why buy NVDI when Quick ST costs so much less? The reason lies in the structure of the package. Rather than being a new GEMDOS, NVDI is actually 25 per cent of the internal operating system but written in Assembly Language rather than in C, which is the language favoured by Atari. This means it has complete compatibility with everything, from a basic 8MHz ST to a turbocharged TT in high resolution, as well as being able to run Matrix and Reflex graphic boards. NVDI is a true programmer's tool, aimed squarely at the serious user, whereas Quick ST will suit the



NVDI's across-the-range compatability makes it a tool for the serious user.

**NVDI** may not have as many bells and whistles as **Quick ST**, but for the professional it's a far better utility.

# WHAT A SCREEN ACCELATOR DOES

A screen accelerator simply speeds up the screen update, mostly on packages such as Desktop, but also on Desktop-based programs, such as word processors or desktop publishing. Some accelerators even increase the update on art packages, and can work with graphics cards and already accelerated machines.

They work by replacing the part of the operating system that controls output to the screen. Atari originally wrote the operating system in C language, which is fast but archaic when compared to the hyper speed assembly language routines of **NVDI**.

"A serious tool for serious users excellent at acceleration"

NAME: NVDI COMPANY: BELA

CONTACT: 071 252 7775

PRICE: £39.99

RELEASE DATE: OUT NOW MIN MEMORY: N/A

EASE OF USE DOCUMENTATION

00000

EFFECTIVENESS
VALUE FOR MONEY

00000

**OVERALL** 

88%

What do you call the most superb role-playing adventure of them all?

# EAEDD

Stunning realism.
Complex interaction.
A deeply absorbing
plot. Brilliant 3-D
arcade action.
Superlative magic
system.

Legend has them all.

From the team that brought you Bloodwyche, Legend takes role-playing to unimagined new heights in a richly drawn plot that will take even the most determined player 40 hours to unravel.

By combining all the best features of the best RPG's of old with a host of startling new features, Legend surges out of the pack to take pole position as the the finest role-playing adventure yet.

Available on PC, Amiga and Atari ST,



- ❖ Four independent characters controlled simultaneously.
- Character generation system.
- \*The most powerful spell-casting system yet devised.
- Strategic decisions made on world map.
- ❖ Film quality animation.
- Constant and absorbing interactivity.
- Isometric dungeon viewpoint.
- Quests within quests.
- ❖ Multi-tasking combat.







MINDSCAPE

For your local dealer, contact: Mindscape International Ltd, Priority House, Charles Avenue, Burgess Hill West Sussex RH15 9PQ. Tel: 0444 246333. Fax: 0444 248996

© Copyright 1992 Anthony Taglione & Peter James. Published under exclusive licence by Mindscape International Ltd.

# THE TOP EDUCATION

With such a wide range to choose from, buying the right education program can be a daunting prospect for any parent. Here, with the first of a three-part round-up, is parent and journalist Pat Winstanley ...

LET'S SPELL

· AGES 4-9 · £11.99 EACH PACK · SOFT STUFF . 19 QUARRY HILL ROAD, TONBRIDGE, KENT TN9 2RN.

IN BRIEF: Newly released at affordable prices, At the Shops, Out and About and At Home make



The top-right of the title screen shows coaches ready to go to various destinations. The child will uses a screen to spell chosen items.



Ah - we decided on the seaside. Use the mouse to make the hand point and click on the desired object for spelling.

up the Let's Spell series, where the child clicks on an item of scenery, then spells it using an on-screen alphabet. Limited to spelling and alphabet work, French language versions are also available, complete with accents.

Although the documentation is rather sparse and at times patronising for adults, it's nevertheless adequate for most people's use certainly the controls are welllaid-out and the screens are generally attractive. The package is a doddle for even the youngest child and there is a fair range of objects to spell. There's plenty to interest the younger child or beginner, but older children and better readers will get bored by the lack of challenge.

ST REVIEW COMMENT: "A useful series of programs for beginner readers using the look, cover and spell technique as practised in many schools. Even young children can cope with little parental intervention".

000

## SPELLBOUND!

• AGES 7-ADULT • £29.95 • LANDER SOFTWARE • 74 VICTORIA CRESCENT ROAD, GLASGOW G12 9JN.

IN BRIEF: Unashamedly arcade game in style, this spelling program is joystick-controlled and entails collecting scattered letters from a variety of settings, while avoiding baddies. Word lists can be added and modified, and the parent/teacher mode also allows for storage and analysis of scores.

The kids love this one and can't get enough of it. Each word needs to be remembered and the letters collected in order. Extensively tested in collaboration with schools, Spellbound! comes with an impeccable pedigree. As far as the presentation is concerned, however, it's fairly average, and although it's helped by the attractive packaging, it's let down by the manual protection.

ST REVIEW COMMENT: "An ideal program for children who prefer shoot-em-up style games. The



educational aspects slip past them almost unnoticed. This is one game where parents need to prepare for being beaten by their offspring".

000

## MAGIC STORY BOOK

ESSENTIAL BUY STUFF • 19

ATARIST + AGES 5-14 • **QUARRY HILL** 

ROAD, TONBRIDGE, KENT TN9 2RN.

IN BRIEF: As a change from straight spelling games, this program allows any child, whether a reader or not, to create their own on-screen picture book. The story elements can be used from those provided on disk, or words can be typed-in and animated sequences added using STOS.

This is an excellent platform to encourage children to use their imagination, and although it can take a while to get started due to the number of options available, the variety of ready-made stories gives a good base for creating more or modifying the ones provided.

Magic Story Book conforms to English and Technology Attainment Targets at Key Stages 1 and 2. The large, clear manual is wellillustrated and informative.

ST REVIEW COMMENT: "This is a well-designed, well-presented and thoroughly useful package and appeals to both children and adults. The graphic and animation side also acts as a first step in programming, and when used together with STOS becomes a powerful tool for creation. Rolf Harris raved over the program on television some months ago, and with justification".

# **LEARN TO READ WITH PROF**

· AGES 4-9 · £25.99 · PRISMA SOFTWARE . 29 ST JAMES AVENUE, UPTON HEATH, CHESTER, CHESHIRE, CH2 1NB.

IN BRIEF: This series of programs is designed to take non-readers through from beginning to recogwords to constructing sentences. Its well-designed route makes use of a common vocabu-



Our intrepid adventurer is about to land on a desert island. To find the treasure you must help him to piece together sentences.



Wearing flippers and face mask our hero waits for a keypress to tell him when to stop swimming. Choose the correct word to fit the blank space.

lary of 63 words across the range. Although colourful animations play a part, the emphasis is on simple controls and drilling of the basics. Four separate but interlinked packages are available: Prof Plays a New Game, Prof Looks at Words, Prof Makes Sentences and **Prof Hunts for Words.** 

Despite the fact that the controls are simple, the games are excruciatingly slow to play - and this is certain to frustrate some children.

Nevertheless, the Prof packages are very good for those who prefer a slower pace - and they follow the National Curriculum perfectly. Prof Plays a New Game comes complete with an audio cassette and a set of small reading books.

ST REVIEW COMMENT: "This series is good at what it sets out to do, which is to be a complete reading tutor. The extras in the first package are well-designed and simple-to-use and their integration with the program is complete. However, poor use of the ST's capabilities means there is little flexibility or control. Definitely one to try with the child before you buy.

000

### THINGS TO DO WITH WORDS

• AGES 5-12 • £11.99 • SOFT STUFF • 19 QUARRY HILL ROAD, TONBRIDGE, KENT TN9 2RN.

IN BRIEF: This is a collection of three word games which encourage spelling in quite a fun way. Anagrams, Jumbled Sentences and Word Hunt (make as many words as possible from the letters of another) are all simple to play, with little distraction - and the mouse control with on-screen

alphabets will make life easy for the child.

There's nothing particularly new about this package, either in terms of content or presentation nor is it particularly in-depth, despite the fact that four difficulty levels have been built-in.

ST REVIEW COMMENT: "The package makes no pretence at teaching, concentrating on the puzzle aspect instead to provide simple drilling in an absorbing way. The testers found difficulty



This friendly character is a bookworm, as you will see on various screens during the game where his progress leaves neat round tunnels



Here is one of the easier anagram screens, with a selection of possible answers above to help the child choose.

levels rather abstract and required a good deal of adult help at times, but nevertheless they found it extremely enjoyable. Rather a middle-of-the-road package which competently does what it sets out to do".

0000

# SPELL!

· AGES 5-15 · £8.95 · EUROPRESS SOFTWARE, EUROPA HOUSE, ADLING-TON ROAD, MACCLESFIELD, SK10 4NP.

IN BRIEF: Designed to cover a wide range of spelling problems encountered by both children and adults, this package offers plenty of flexibility in its five different games. A set of word lists (5,000 words in all) covers different types of difficulties such as vowel sounds, word families and irregular spellings. In addition to the words supplied, user lists can be created from virtually any text file and incorporated in the games. Words can also be grouped according to age/difficulty/type.

ST REVIEW COMMENT: "It's cheap, but it's also rather tacky and unappealing. If your budget is tight and you need a spelling package this is a reasonable

# An education in PD - just how good is Public Domain?

The educational software main sections by price

the £20-£30 packages with other are public domain titles which come as a bare disk for £2-£3. Now beginning to compete for the middle ground is a range of products around the £10 costs to the consumer?

- Full-price games are now being treated as serious product by large software houses and, given the glossy promotion we see in the likes of Magic Story Book and the Disney series. Both these titles justify their prices due to the depth and extent of programming in the games, not
- PD producers, however, are also improving their products, one factor here being the availability of STOS which allows grammed by almost anyone to an acceptable quality and depth.
- al products grows, educational

that many of the full-price products on the market are simply not worth what is being charged, and that increased sales at lower prices both satisfy same time satisfy the need for profits. This is the basis of the middle range.

- For now, though, PD is worthwhile in two ways as a taster to see what kind of program appeals to a particular child and to increase the range
- Many PD educational titles grammers using STOS. Teachers and parents programming in their spare time have excellent opportunities to involve children in the creative
- Don't expect great depth or and you won't be disappointed. What you will find is a wealth of educationally valuable games out there for a few pounds each. This is a highly recommended route to take either on its own or in conjunction with the pur-chase of one or two full-price

choice, but don't expect anything fancy. It does its job well but makes no use of the ST's facilities. By using a very similar



Yeuch! Whoever chose this colour scheme needs an optician. Just press a key to choose one of the six games.



If you can read past the psychadelics you'll see an anagram of when life is supposed to begin.

format across both 8 and 16-bit machines, the programmers have had to reduce graphics to the lowest common denominator and they are awful, and are also afflicted by terrible screen design. It's a shame that such a wellthought-out and flexible package should be marred by its 8-bit presentation".

000

### HENRIETTA'S BOOK OF SPELLS



74 VICTORIA

CRESCENT ROAD, GLASGOW G12 9JN.

IN BRIEF: Hopeless Henry has been turned into a frog by the nasty witch, so the child must help Henry's wife, Henrietta, to rescue him. This involves solving a variety of word and letter puzzles in the spooky castle.

Each level of the game offers a different type of problem with difficulty ratings which the user can set himself. Henrietta's Book of Spells helps children solve problems and deal with logic as well as straight spelling. Parents will definitely be needed for this game

# Parents often see games as being "anti-educational", but are they right?

- Should educational programs be like video games? Until recently, almost all educational programs for home use resembled those in schools simple drilling exercises with no frills and generally little in the way of graphics. The educational aspect was the be-all and end-all, and woe betide the programmer who tried to jazz things up a little for the kids. Now more and more programs are being released where the educational aspects are hidden away behind an ostensible arcade game.
- Does it matter? When you are considering programs aimed for home use, yes it does. Children have had enough of "boring school" when they come home. The last thing they want is to be plonked in front of a screen full of more work. If they want to use

the computer at all they would rather have the latest shoot-emup than a list of sums or spellings.

Designers and programmers are beginning to recognise this of educational games are nowadays starting to resemble the latest chart-toppers. This, in turn, is encouraging children to practise their basic skills without even realising it. At the same time, the power of machines like games are beginning to include a great deal of strategy instead of beat-em-ups of the past few years. Games such as Populous, Captive and Dungeon Master have become classics, partly because of their hidden educational value they teach calculation, strategy

and logic problems rather than sheer joystick reflex.

- Is academic software boring? Some of the older games are, but newer ones needn't be. Howeve,r some children suffer from distraction and those with short attention spans are often better off with a simple program than one which flashes fancy animation at them while waiting for an answer. In the long run, each child is different but none will persevere with a program that doesn't interest them. Choose wisely, perhaps with a taster from the PD market or one of the group packages, and you'll soon find what interests your child.
- The most academically sound program in the world is worse than useless if your child doesn't enjoy it!

lary of 63 words across the range. Although colourful animations play a part, the emphasis is on simple controls and drilling of the basics. Four separate but interlinked packages are available: *Prof Plays a New Game, Prof Looks at* 

**Prof Hunts for Words**.

Despite the fact that the controls are simple, the games are excruciatingly slow to play – and this is certain to frustrate some children.

Words, Prof Makes Sentences and

Nevertheless, the Prof packages are very good for those who prefer a slower pace – and they follow the National Curriculum perfectly. **Prof Plays a New Game** comes complete with an audio cassette and a set of small reading books.

ST REVIEW COMMENT: "This series is good at what it sets out to do, which is to be a complete reading tutor. The extras in the first package are well-designed and simple-to-use and their integration with the program is complete. However, poor use of the ST's capabilities means there

# JUST HOW EDUCATIONAL ARE THEY?




Sim City from Maxis involves weighing up the pros and cons of building up a town, maintaining it, creating power supplies and roads and taxing its citizens. It's been used on town planning courses, if only for some light relief.



The so-called God-sims, such as Powermonger, Populous (above) are perfect examples of mainstream games that have been applauded by educationalists in schools and universities alike.



Although many parents may disagree with their militarism, flight simulators such as F-15 are good for eye-hand co-ordination and strategic thinking. Older players like this genre of game too.



Puzzle games such as Loopz and (pictured here) Pipemania develop simple logistical skills and forward thinking. In a sense they are the digital age's equivalent of chess, backgammon and draughts.



Nice clear graphics make this activity a pleasure, but don't be fooled by the on-screen keyboard as you have to use the real one.



This is the spelling section where a word is flashed then blanked, leaving you to type it in.


is little flexibility or control. Definitely one to try with the child before you buy.

000


### THINGS TO DO WITH WORDS

 AGES 5-12 • £11.99 • SOFT STUFF • 19 QUARRY HILL ROAD, TONBRIDGE, KENT TN9 2RN.

IN BRIEF: This is a collection of three word games which encourage spelling in quite a fun way. Anagrams, Jumbled Sentences and Word Hunt (make as many words as possible from the letters of another) are all simple to play, with little distraction - and the mouse control with on-screen alphabets will make life easy for



Here's poor Henry sitting on the wicked witch's hat. Can we get enough spellings right to help Henrietta rescue him?



The witch might be trendy with her skateboard, but can you find the missing letter to keep her brakes on?

There's nothing particularly new about this package, either in terms of content or presentation nor is it particularly in-depth, despite the fact that four difficulty levels have been built-in.

ST REVIEW COMMENT: "The package makes no pretence at teaching, concentrating on the puzzle aspect instead to provide simple drilling in an absorbing way. The testers found difficulty levels rather abstract and required a good deal of adult help at times, but nevertheless they found it extremely enjoyable. Rather a middle-of-the-road package which competently does what it sets out to do".

0000

### SPELL!

· AGES 5-15 · £8.95 · EUROPRESS SOFTWARE, EUROPA HOUSE, ADLING-TON ROAD, MACCLESFIELD, SK10 4NP.

IN BRIEF: Designed to cover a wide range of spelling problems encountered by both children and adults, this package offers plenty of flexibility in its five different games. A set of word lists (5,000 words in all) covers different types of difficulties such as vowel sounds, word families and irregular spellings. In addition to the words supplied, user lists can be created from virtually any text file and incorporated in the games. Words can also be grouped according to age/difficulty/type.

ST REVIEW COMMENT: "It's cheap, but it's also rather tacky and unappealing. If your budget is tight and you need a spelling package this is a reasonable choice, but don't expect anything fancy. It does its job well but makes no use of the ST's facilities. By using a very similar format across both 8 and 16-bit machines, the programmers have had to reduce graphics to the lowest common denominator - and they are awful, and are also afflicted by terrible screen design. It's a shame that such a well-thoughtout and flexible package should be marred by its 8-bit presentation".

000

### HENRIETTA'S BOOK OF SPELLS



· AGES 7-14 · 74 VICTORIA

CRESCENT ROAD, GLASGOW G12 9JN.

IN BRIEF: Hopeless Henry has been turned into a frog by the nasty witch, so the child must help Henry's wife, Henrietta, to rescue him. This involves solving a variety of word and letter puzzles in the spooky castle.

Each level of the game offers a different type of problem with dif-



There are plenty of options to choose from here. But, alas, this is the extent of your introductory instructions.



And here we are with an anagram to solve. At the end of the game an animated board rubber wipes the screen - apple for teacher?

ficulty ratings which the user can set himself. Henrietta's Book of Spells helps children solve problems and deal with logic as well as straight spelling. Parents will definitely be needed for this game (and even they may have prob-

ST REVIEW COMMENT: "Taxing, frustrating, fun, editable - this is an excellent program. Probably the best spelling game around at the moment, with prettier graphics and animation it would have scored even more - although the colourful but primitive graphics and animation don't seem to detract too much from the children's enjoyment.



All the letters of the alphabet are hiding in disguise from Donald. Press the correct key to catch them. Note the sticky-out-tongue!



And here's an "F" trying to come clean. No use though, press a key and Donald will put paid to dirty

# **TEN DOS** AND DON'TS

Following our top ten golden rules means that you'll always spend wisely when purchasing for your child. . .

DO choose programs that children will enjoy as well as learn from. This is playtime, not homework.

DO try the program with your child in the shop if possible.

DO take recommended ages suggested by publishers can be wildly inaccurate.

DO look for programs which can be backed up. Disks and children are not a happy combination.

DO aim for a program the child can operate independently. This means that you will need children.

### DON'TS

DON'T worry if your child seems happiest with a program aimed at a younger age group. It will still be having useful practice.

DON'T ignore arcade games many have useful educational elements like mapping, buying objects and memory aspects and don't forget physical coordination formation.

DON'T assume that programs cover all of the National Cureducational programs cover at least some elements.

DON'T assume that any program will teach. Some will, but they are few and far between. Most offer only practice at the acquired.

DON't assume that your child can be left alone. Disk swapping instructions beyond the child's reading abilities are very com-

The first comprehensive guide to PC Entertainment and more!

# review

- Offering more than entertainment, **PC Review** tackles graphics, sound, hardware and productivity based software like <u>no</u> other magazine can.
- FREE discs for you to sample the best in entertainment software.
- FREE supplements covering the best games by genre.
- Comprehensive reviews and qualified information about past, present and future software.
- Huge Shareware section
- News section
- 🖊 Buyers guide
- Packed with editorial about the ultimate in entertainment software.

PC Review - available from all good newsagents <u>NOW!</u>





Tradewinds House 69/71A Ashbourne Road Derby DE3 3FS Telephone: (0332) 297797 Facsimile: (0332) 381511

# ST NEEDS HELP?

# ST FAULTS REPAIRED

QUALITY WORK DONE

From only £23.50

STM, STFM, STE, MEGA + HARD DISK ALSO PHILIPS CM8833 MONITORS

FOR PEACE OF MIND, SPEED + POSTAGE CHARGES PAID, CALL FOR OUR FIXED PRICE OFFER. ANYWHERE IN UK! ☆ INCLUDES FREE PIECE OF SOFTWARE!
☆

# STAR ASSOC. COMPUTERS

# RECOMMENDED UPGRADES FITTED OR SUPPLIED

☆ 1Mb-4Mb Mem upgrades ☆ Emulators ☆ Double sided drives A Hard disk drives & more

RING OUR ENGINEERS ON 081 961 5366 OR 081 961 4412

VISA

Shop 10, Bridge Park, Harrow Road, Brentfield, London NW10 0RG

# NOW OPEN IN RICHMOND

ATARI ST 'E' \* Computers \* Software \* Peripherals

LOTS of Game packs WP DTP Video etc

ALL software can be supplied installed and

ready to run Upgrades repairs

520 ST'E' Discovery Xtra pack with 14 Games and graphics and basic programs

WITH 1 Mb RAM £ 299 inc VAT

SPECIAL OFFER

NEWDATA SYSTEMS Ltd 9 Clarence Street Dept:STREV near RICHMOND THE ORANGE TREE Surrey

081 332 6840



# London's Professional Calamus DTP Bureau

- A4/A3 film/bromide output 600-2540 dpi
- Complete professionally-run bureau service
- Tupesetting/artwork/scanning also available
- Fast modem link for rush work
- Weekend turnround available

Sumner Tupe, Unit 19,80 Sumner Road, London SE156LA Phone: 071-703 4189 Fax: 071-708 5754

# **DIVISION ONE 92 REVISION ONE**



"(The Midnight Oil) treat soccer in the sophisticated way Americans treat their national games." -The Guardian

THE GAME Everyone has their own ideas on what makes a soccer team "tick". Here is the opportunity to put into practice your own ideas. Operating from the English 1st division you must build a squad to challenge for the league title, the FA and League Cups and the 3 European trophies. And as players age, rebuild the team while holding off

SQUADS/TRANSFER MARKET In a 3 squad system (1st team squad, reserve squad and youth squad), use the continuous intake of youth players and training program to create a squad whose skills reflect your ideas. Supplement these skills with carefully selected transfer market acquisitions. As they age, veterans fade and youngsters develop. keep an eye on the changing skills of your team

SKILLS All players have a balance of 5 skills (no "skill levels") which you must develop by experimenting with your team. Even more important will be your judgement about the effect of the particular team balance or skill combination on the outcome of the match, and subsequently a season of football. Suitable training can develop/enhance skills.

WHAT IS DIFFERENT ABOUT THIS GAME?

MATCH/STATS Your judgement will be put to the test in this unique 4 minute match/stats simulation against accurately simulated opposition. This is the measure of your team and your most reliable source of information. There are displays of: match flow, two teams, player-with-the-ball, injuries, discipline, substitutions, in-match tactics, goal scorers, possession breakdown and performance assessment.

The best just got better! All updates that have been made to Division One 92 over the last six months. In addition the match screen has improved, opposition team info expanded, a European transfer market added and a few more minor changes. An edit program and a customisation program have also been added. The manual has been expanded and the packaging improved. EDIT PROGRAM. Edit the team and players that make up Division One. Produce your own Division One, or Scottish League, British League, European League, German/Spanish/French/Italian...etc...etc. Or even make up a league of all the best teams you've ever seen. **CUSTOMISATION PROGRAM** Customise the 45

man starting squad. Use your own favourite players, or your local side. How about as squad with Pele, Beckenbauer, Best, Cruyff, Maradonna

Division One 92 transforms the soccer management game. You can concentrate on the football. Experiment with players, formations, team styles. Build your dream squad nd check it out in accurately simulated league/cup football. Match results are from a unique soccer match. Every pass, tackle, shot etc. is determined by the players involved. Your choice of skills thus influences match results. Mental arithmetic has been dumped. Football knowledge is the name of the game



# HEAD COACH

"When it comes to the 4th down Headcoach has it"."Headcoach", "TV Sports Football" head to head.

(Pop Comp.)

Headcoach V3 has been described as "the best game ever put onto a computer". It is the complete American Football game, a multi season epic with the very best strategic elements of the real thing. You will call the plays, devise the gameplans and develop the team.

Use the first season (2 pre-season games, 16 regular season games, and the play-offs) to discover your 45 man squad of players. Then exploit the college draft to improve the team and expand your game play to beat the very best the NFL can throw at you.

Players will age and teams will fade (a player will last about 6 seasons), but you will stay and rebuild ..

# THE MIDNIGHT

**Tel Sales:** 0438 721936



FOR NEXT DAY DELIVERY



# POSTAL SALES

The Midnight Oil Dept STREV 18, Hazelmere Road, Stevenage SG2 8RX


2/3 days delivery

# Please supply:

	HC	Direv
Amiga		
Amiga 1 Meg		
Atari ST		
	£19.95	£19.95

Current owners: replacement disk £1.50

# ST BUYER



Where can you find 32 pages postively crammed full of useful buyer's information, tutorials, comment, charts, and retrospectives? Right here in ST Buyer, that's where! And look at what we've got this month. . . Kicking off is our comprehensive buyer's guide to joysticks, page 148... Tutorials are a-plenty with our beginner's guide to Desktop and STOS games creation on pages 152 and 155, respectively... Onto page 157, and a look at the bargains to be had when you decide to buy second-hand? . . we show you how to create your own joystick convertor on page 158 - and then there's much, much more...

Such as our look at classic programs, page 160... How to kit out your ST, page 162... Beginners DTP, page 164.. Business programs, page 165... Public Domain, page 166... comms feature, page 168, your technical questions are answered on page 172 and we'll end up this section with book reviews, charts and a prifile on user groups, starting page 172

# STICKS OF DYNAMITE

What suffers more wear and tear than any other item that belongs to a computer gamer? The ST Review testers have been thrashing away at fifteen joysticks. How do they all compare. .?

uying a joystick is easy. Buying one that doesn't fall apart or stop working within a week is another matter entirely. Faced with an endless array of rubbernecked wonders, each with its own ergonomic design and outrageous claims of longevity, it's a thankless and costly task choosing which one to pit against the likes of Project X, Speedball II or Rainbow Islands.

If you're fed up forking out a small fortune each month to replace faulty joysticks, then fear no more! ST Review's

crack team of wagglers have been busy over the last two months putting some of the finest joysticks that money can buy through arduous routines and subjecting them to literally hours and hours of solid play. The result of all this waggling? Probably the most joystick comprehensive reviews ever! To make things easy, we've given each joystick an overall five star score which is a product of marks awarded for innovation, durability, ease-of-use, a comfort factor, and responsiveness.

#### CONTROLLER

BONDWELL £9.88

IN BRIEF: Quickshot proudly boast that they've sold more than 20,000,000 joysticks worldwide. Over the years, they've built up a reputation for sturdily-built sticks, each with its own 12 month guarantee, and they've an incredible range of models to suit most tastes and pockets.

Having said that, they've just tarnished their reputation by releasing a completely ridiculous stick. It's both clumsy to use and awkward to hold - the kiss of death in joystick terms. It's double handlebar grip is too small for an average-sized hand, especially when both thumbs are needed to operate the joypad and firebutton positioned towards the centre of the stick. There is a second firebutton, positioned on the underside of the stick and

operated by the index finger, but it's in such an awkward position that you'll soon tire of punching the pad.

Due to the lack of microswitches, you don't get such a tactile feedback while the stick's in use, and the fourfoot cable length is a bit on the short side. The joypad is also a pain – I've never got used to them, even though I own a Famicom, and much prefer the more traditional joystick control method.


#### 00

"It's solid construction is about the only nice thing that can be said about the Controller".

#### CRUISER

POWERPLAY £10.98

IN BRIEF: The Cruiser has long



The Navigator: a nice design but overall, less than impressive.



No microswitches and a shoddy feel sum up Quickshot's Controller.

been a favourite of mine. These days, the stick has metamorphosed from its sleek matt black beginnings into a multicoloured machine which boldly mixes pinks, blues and greens in a tasteful display of overstatement.

The basic stick is still very much intact, though, and offers an easy-to-grasp handle coupled with solid construction and a special twist lock at its base which offers three different resistances: loose, medium and stiff. This is probably the stick's best feature, allowing you to alter the resistance to suit the type of game you're playing. For instance, if you fancy a game of Speedball 2, a stiff setting will allow you to turn your players on the spot, while flight sims are best played with the joystick set to a loose setting, allowing for gradual movement rather then short, stacatto bursts.

The lead is an acceptable five footer and the base of the machine fits snugly in the palm of the hand. There are also four suction cups at the base of the stick to help affix it to your table-top if you should so require. Two microswitch fire-buttons and directional control provide the icing on the cake.

OOOO
"Overall, a brilliant
stick, which stands
up well to some serious waggling."

NAVIGATOR KONIX £12.25

IN BRIEF: Despite its weird design, The Navigator fits the shape of the hand almost perfectly and gives a pistol-like grip. With the firebutton positioned conveniently close to the user's trigger finger, rapid firepower is yours for the taking. Fully-functioning microswitches also mean you can hear and feel every click and movement you make.

My only real criticism, and it's a biggie, is the awful shaft. It's just too tiny and doesn't allow the user to get a good grasp of it during play. Consequently, precise movement isn't really on. Moreover, although the shaft is made of metal, the model under test broke down after only three hours of use. Not a very good recommendation, I'm sure you'll agree.

Cable length is a very good five-and-a-half foot and the autofire mechanism kicks in when the firebutton is held down, ensuring a constant stream of bullets during play.

000

"Despite being quite strong on design and ergonomics, it's just far too weak when it comes down to playability."

SURESHOT STANDARD SONMAX £10.98

IN BRIEF: The handle's microswitches give an excellent response and, coupled with the stick's self-centralising system, steel shaft and pistol grip, can't be faulted. It's double-eight figure fits the hand well and the thing even looks the business thanks to a transparent plastic casing.

On the down side, the leaf

spring firebutton gives little tactile feedback and is awkward to press for any length of time. Cord length, at just over five feet is a bit on the small side, and the lack of an autofire facility is a distinct drawback. It's essentially a hand-held device as there's a lack of suction cups underneath the base of the machine. Instead, the stick is graced with supposedly non-slip rubber pads which slip and slide about a tabletop like Torvill and Dean in their heyday.

0000

"It certainly looks the business, but utterly fails to live up to its promise."

SPEED KING KONIX £12.25

IN BRIEF: Superficially, this actually looks like a poor cousin of most of the sticks here. Cheap and shabby, even its markings are the result of transfers overlaid on to the moulded plastic of the main body. Aesthetically, it's a nonstarter, but once you've summoned the courage to remove the L-shaped contraption from its box, it fits rather nicely in the palm of the hand with the thumb occupying a special grove and the index and middle fingers centred around the firebutton.

During use, the stick gave a very good tactile response and the microswitches worked well. From initial misgiving, the Speed King quickly became one of our favourite sticks and proved adaptable to any type

of game, whether it be a platform jumper or an aircraft sim. At six-foot, the lead was one of the longest we had in for test. Models are available with or without the autofire feature.

0000

"Looks aren't everything. It may appear dull but it's worth testing with an open mind."

TORTOISE CHEETAH £9.98

IN BRIEF: This looks and plays like a joke. Obviously aimed at the pre-teen age-group, the Tortoise consists of two units: a heavy duty stabilising body with an "ergonomically" shaped control "shell". The hand is supposed to fit smoothly over the shell at the top of which are three fire buttons to stab at. Movement is engineered by rocking the shell from side-to-side and top to bottom, but after a while, even this proves a cumbersome and ineffective control system which soon becomes tiresome. Also, it's doubtful that small hands will get the most out of this device as they would probably fall short of the firebuttons due to the bulky nature of the shell.

6

"Clumsy and unresponsive, this particular joystick doesn't come recommended by anyone who tested it."



Switch Joystick: For anyone who take their gaming seriously.



The Sureshot Standard - smart, well-made but lack-lustre.

#### ATARI ST ESSENTIAL BUY

SWITCH JOYSTICK

**GRAVIS £39.99** 

IN BRIEF: A little too big to hold in the hand, this table-top joystick certainly offers a multitude of features. The first thing to notice is the foampadded pistol grip with built-in firebutton. As well as feeling incredibly comfortable, it also offers a firm grip and moulds itself to your hand.

The stick comes with a very sophisticated tension adjustment system. This allows the user to set the amount of tension or resistance provided by the joystick handle. Ten settings, which range from loose to stiff, ensure that there will be at least one setting which suits your playing style. In addition, the tension adjuster also reduces the travel distance or throw of the stick, making it ideal for flight sims and arcade games alike. Restricted movement allows for faster reactions such as those needed in arcade-orientated games, while the softer settings provide smoother movements suitable for flight simulators and driving games.

Trigger points are automatically set depending on the tension adjustment. When the stick is set at a loose setting, a greater amount of handle deflection is needed before a response is triggered in the game. It's also possible to manually adjust these trigger points for even more controllability. There are also three fire buttons, two located on the base of the unit and one perched on top of the handle.

Button selectors at the side of the machine allow the user to independently select each fire button's function, ranging from normal fire and auto fire capabilities to forward and backward movements.

All these features add up to one hell of a joystick. A six-foot lead, solid construction, and a pleasing design help add further to the stick's appeal. Although quite costly, this is worth the investment.

"If the Zip Stick is the Rolls then Switch Stick is at the very least a Bentley — a superlative stick."

00000



SUPERPRO ZIP STIK

SONMAX £13.99

IN BRIEF: Two firebuttons placed at either side of the unit mean that both right and left-handed players can use this, and the solid construction means the stick can put up with as much wiggling as you can possible throw at it. Even Ocean's aging Daley Thompson's Decathlon would prove no problem to a stick of this stature.

The stick's long shaft and knobbly top prove invaluable in overall control and helps afford a nice, comfortable grip. Micro-switched throughout, every tug translates in a nice, tight response and an auto-fire feature provides rapid bursts or a continuous stream of bullets. From Speedball to R-Type, from Project X to the

Addams Family, the Zip Stik handled all-comers.

About the only criticism that can be levied at the stick is its rathre less than adequate lead of just over five foot. But that could be seen as just nit-picking – play and enjoy.

"This truly is an essential buy if you only ever buy one joystick make sure that it's this one."

00000

STING-RAY

Logic 3 £34.95

IN BRIEF: When the Sting-Ray joystick was first released, it caused quite a stir, due in no small part to its absurd styling which makes it look like one of those rayguns that Flash Gordon used to bandy about in those crumbly black and white early-morning sci-fi serials. Despite such unfortunate comparisons, or perhaps because of them, the Sting-Ray has gone on to become quite a popular joystick.

It fits the hand in a similar fashion to a revolver with the handle nestling in the palm of the hand and the index-finger ideally placed over the firebutton. On top of the 'barrel' is the joystick's shaft, topped off with a knobbly piece of plastic for the grip. Overall, its design is akin to Konix's Navigator, but the knobbly end to the shaft makes it an altocontrollable gether more affair. An auto-fire button is also perched atop the machine together with two thruster buttons fixed to each fin.

When pressed, these are reputedly meant to make you speed up, but they're placed in such a ridiculous position that it's doubtful whether you'll ever call them into play. A sixfoot capable rounds of the package.

"Once you've become accustomed to the design, it really is a nice stick."

0000

THE BUG

Cheetah £14.99

IN BRIEF: The Bug certainly lives up to its namesake: it's incredibly tiny and would be an ideal starter stick for a young child. Suitable for either left or right-handed players, the device comes with a fivefoot cable and two firebuttons placed at the front of its compact body. These are activated by the player's thumb with the stick's shaft conveniently located towards the centre of the device. Again, the main failing with the stick is its abysmally short shaft which allows little or no grip and, therefore, a subsequent loss of control. If only manufacturers would realise that a knobbly end and long stick are essential ingredients in a successful joystick and not sacrifice such aspects for gimmickry such as this.

000


"It may look appealing, but it's very frustrating to use."



Sting Ray: a popular joystick with an unusual design.



The Sigma Ray looks nice, and it's rather good to handle, too.



The Ultimate joystick. This one has a whopping great lead.

#### THE ULTIMATE

Euromax £34.95

IN BRIEF: Obviously not a hand-held model, this table-top device is incredibly ugly and cumbersome. Admittedly, its spherical hand-grip proves to be a worthy feature when compared to some of the other sticks we've reviewed this month, but its unresponsive fire buttons give the machine a decidedly dull feel.

Perhaps its best feature is a variable-speed autofire button which can spew out a superfast hail of shots at its top speed. Unfortunately, the machine also has its fair share of minus points and the unresponsive helm makes arcade games a positive chore. Although it has a whopping six-and-a-half foot lead (mistakenly put at 10 foot on the packaging!), the rest of the machine doesn't live up to expectations. I found it slow to respond to tugs on the joystick shaft and rather too bulky for its own good.

000

If you've got your heart set on a table top joystick, buy something else."

#### SIGMA-RAY

Logic 3 £14.99

IN BRIEF: This one has the best grip of all the joysticks we tested. The pistol grip fits the contours of the hand beautifully, with both firebuttons within easy reach. There's also a couple more placed at the base of the stick, just for

good measure as well as an auto-fire switch and single-shot option button. Style-wise, this is the pick of the bunch, and in play the stick also excels, proving to have just the right amount of tension for flight sims although not quite so hot for arcade-orientated games.

In-built microswitches ensure a positive feedback and the suction cups allow for table-top play as well as handheld action. Cord length is a minuscule four foot, but the overall layout of the stick more than compensates for such shortcomings.

0000

"It looks good, plays well and, by golly, it plays like a dream."

THE ARCADE

Euromax £19.95

IN BRIEF: Another firm favourite in the CU offices, The Arcade has proved remarkably resilient to more than a year's worth of constant use. The fact that it has survived such duress is a testament to its sturdy construction and solid design.

What you get for your money is a pretty basic stick with one firebutton and a long shaft with ball-handle. It might not be much to look at, but it plays superbly well and, if it wasn't for the leaf spring firebutton, would be one of the best sticks available. The lack of options comes as a welcome relief as it seems to be the fashion these days to incorporate as many unessential gimmicks as possible merely to artificially

bump up the price.

The back-to-basics approach is to be widely applauded and the matt black appearance of the machine, together with its triangle design, gives it a certain style all its own.

0000

"An excellent workhorse. It's tough, resilient and very manoeuvrable."

ATARIST ESSENTIAL BUY

ZOOMER

Euromax £69.85

IN BRIEF: The Zoomer is a specialist stick aimed at flight sim and driving game enthusiasts. Its yoke resembles a steering wheel with both top and bottom bits cut away. It's not small, as its 30cm tall by about the same length width-wise. Fire buttons are located on top of each arm and there's an auto-fire knob on the base of the machine. Four suckers keep everything stable and the cable is a good six-foot long.

I found that the Zoomer greatly enhances the realism of flight simulators and driving games. The handle itself has reasonable sideways rotation but the vertical axis is considerably less mobile. Because the up/down and left/right movements are so different to each other, it overcomes the problem of sensitive joysticks which dive when they should be turning and turn when you want to climb.

It's not really suitable for the likes of R-Type and Speedball,

but load up Flight of the Intruder or F15 and you'll have a ball. It definitely adds a new dimension when playing these type of games.

00000

"It may cost an arm and a leg, but this one is a must-buy for all flight sims fans."

**PROF 9000 DE LUXE** 

Euromax £34.95


IN BRIEF: The first thing that's noticeable is the springy feel of the stick. It has just the right amount of travel for a good bash at virtually any fastpaced arcade game and the fire-button perched on top of the shaft is in easy reach of the thumb. Also, two buttons on the base of the machine, and the left one of these alters the rate of autofire by turning it clockwise or anticlockwise. Strangely, though, the base and stick buttons cannot operate at the same time.

The long thin shaft means you can easily wrap all four fingers around it, but the cord length is a poor four foot long. The shaft's microswitches give a positive feedback to movement, but the leaf spring fire buttons once again prove a disadvantage in measuring performance. It's especially noticeable on shoot 'em ups were you need to constantly monitor your firing rate – with a leaf spring this is almost impossible.

"This is a smart and stylish stick with plenty of manoeuvrability."



The Zoomer: it really is the bees knees for flight sim enthusiasts.



The Arcade: a competent, sturdy and altogether excellent choice.



The Superpro Zip Stik stands head and shoulders above the opposition.

# GETTING ON OF THE SITUATION

One of the best things about your ST is its easy-to-use desktop. Tony Dillon explains how it all works...

The Graphics Environment Manager (GEM) was created in 1986 as an easier alternative to the complex and often confusing command-based disk operating systems offered by older machines. Rather than wasting your time and your brain power typing in a whole string of instructions and

wading through screens of meaningless text, GEM allows you to see the contents of your disk in an easy-to-understand format.

As its name suggests the screen display resembles the top of a desk, with filing cabinets representing the drives and a waste bin for 'throwing away' files.

This use of simplistic graphics makes GEM easy to use, even for the complete beginner. But if you are stuck on desktop, our simple guide should get you started...

Pesk File View Options

A:\
238430 bytes used in 15 items.

FONTS PICTURES PRINTERS ASSIGN.SY

You can only print or sho this document.

Show Print Cancel

READ.ME SHOWPICZ.PRGSNAPSHOT.PRG

This is the standard prompt when opening a data file. Show displays the contents, but only makes sense if the file contains text.

THE MENU BAR
In the top row of the screen are all the functions you could possibly need to open, read, format and check your disks, along with full operating system instructions and desktop information.

DRIVE ICONS
These represent your floppy disk drives, and opening them displays the contents of the disk that is currently inserted. If you don't have a second drive, the 'B' icon will open drive A.

DRIVE WINDOW

Here you can view the contents of an inserted disk. The bar at the top of the window tells you which drive the disk is in, along with the amount of memory used. The shaded area tells you that this window is 'active' – ie in use. Only one window on screen can be active at once.

On the left of the shaded bar is the close button. Clicking on this closes the window and returns you to a previous one. If no other windows are open, you are returned to the desktop. The other button, on the right of the bar, re-sizes the window to fill the screen: this is useful for viewing the contents of a disk, as sometimes there are too many to display on an average-sized window.

The two slider bars, on the right and bottom of the window determine which part of the folder or disk you are looking at, letting you scroll the contents until you find the file you are looking for.

FILE ICONS

Every file on a disk is displayed on screen as one of three icons, either a folder, program or a data file.

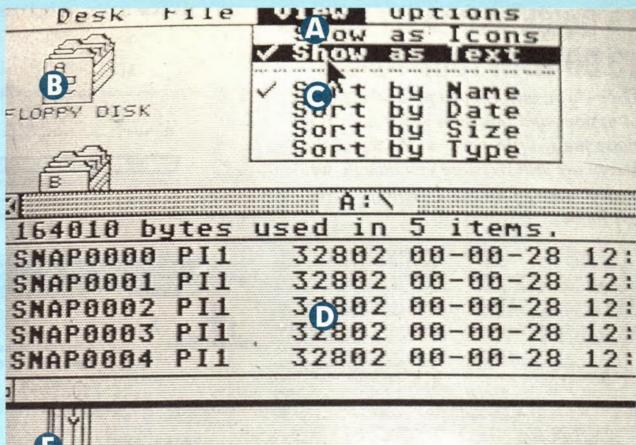
A folder is a container for a group of files, and opening a folder opens a new window displaying its contents. Folders are an excellent way of organising your disk. Opening a program file simply runs the program within it.

Data files can be anything from level code in a shoot-'emup, through fancy graphics saved from an art package, to word processing documents. The three-letter extender after the name under the icon should give you a good idea as to what the file is. .PIC, for example, is obviously a picture file whereas .TXT or .DOC is a word processing or text file. Opening a file brings up a prompt window which asks you whether you want to Show, Print or Cancel your request. Showing the file displays the contents as text on screen. In the case of a WP file, you will be shown the file in a legible form, with or without spaces, depending on the text format. If it's anything other than a text document, however, you may get nothing more than a screen full of junk letters and characters. This is nothing to worry about - it's just telling you that the file isn't suitable for reading. To exit this screen, press 'Q'. Printing the file does exactly the same thing, only to a connected printer. Cancel exits the prompt box and deselects the icon.

THE WASTE BIN

The bin is where you dump all unwanted files. By dragging a file from an open window and dumping it here, you can erase the file forever. Before the computer will erase it, it will put up a prompt box asking you to confirm your request.

A The Menu Bar B Drive Icons C Drive Window D File Icons E The Waste Bin



The Desktop screen in all its glory. The top line carries the menu bar with the icon on the left representing different drives whilst the large window is the window for disk A: and shows in text format (as selected) just what files are on the disk.

## STAYING IN CONTROL - WITH A MOUSE

## It all starts by pushing one around...

Looking through this guide, you may be a little confused by terms such as dragging or clicking. These are simple mouse controls that allow you to interact with desktop. In short, clicking means tapping the left mouse button when the on-screen arrow is over an icon. Tapping once – single clicking – selects an icon, whereas tapping twice in quick succession – double clicking – opens an icon.

You can select multiple files in two ways. The first is to hold down the shift key before single clicking with the mouse. With the shift key held




down, as many icons as you like can be selected and high-lighted, and even all opened at the same time.

The other way is to draw a box. This is done by holding down the left mouse button while the pointer is not on an icon, and moving the mouse to the opposite corner of the group of files you wish to select. As you are doing this, the ST will draw a box showing you the current area highlighted. Releasing the mouse key places the box.

#### IT'S A DRAG

To drag means simply to pull an icon around the screen. To do this, position your cursor over an icon and hold down the left key. A vague outline of the icon selected appears around your pointer. Now by moving the pointer to another part of the screen and releasing the button you can position your icons anywhere. This has many uses.

You can use the dragging method for moving files
The three different disk identifiers are on the left. They are from top to bottom; Folder,
Program and Data File.



This window tells you where you are with GEM. If you have any other questions though, you may just have to ask Atari...

between disks: to do this, open a window for drive A and one for drive B and then move files between them. If you want to copy a whole disk, drag the Drive A icon to the Drive B icon, and a requester box will appear, asking you to insert the disks for drive A and B in turn.

To drag a window, place the pointer in the shaded bar at the top, and then drag as with an

icon. Moving windows to folders or other disks has the same effect as moving single icons. At the top of the screen are the words Desk, File, View and Options. By bringing the mouse pointer to any of these words, a drop-down menu appears, offering you all manner of options, selected with the left mouse button. They are detailed on the following page.

#### 14 QUICK AND TASTY THINGS TO DO WITH YOUR MENUS

Drop-down menus open up a whole range of options and functions to the user. If all those funny little words at the top of the screen are still puzzling you though, we outline some of the most useful features available

Desktop Info (find under 'DESK'). Selecting this brings up the GEM information screen, telling you who wrote it and when. If you have an STE, you get a lovely multi-coloured Atari logo too.

Open. (find under 'FILE'). This option is identical to double-clicking with the mouse on an icon. It simply opens a selected file or folder.

Show Info. This gives you general information on the currently selected icon, either a disk, folder or file. If a disk or folder has been chosen, a box will appear telling you how much space has been used, how many files there are, and how much memory is left. If a file has been chosen, it displays the name and size of the file and tells you whether the file is 'read only' or 'read/write enabled'. Read only is useful for programs and standard while graphic screens, read/write is handy for constantly updating files, such as WP documents.

New Folder. This option lets you place a new folder onto the disk. All you have to do is enter an eight-character name in the requester box and click on OK.

Close. Closes the current window and places you on an earlier one, if there is one open.

Close Window. Closes all windows from the current disk.

Format. This empties the currently inserted disk and sets it up, ready for use. It can do this to any 3.5" disk, so always check the disk you are going to format in case it has data you want to keep.

Selecting this option brings up a box asking you if you want to format a single or double-sided disk. As only original STs have single-sided drives, select double-sided, as it doubles the disk storage capacity from 360K to 720K.

Show as Icons/Text (file under 'TEXT'). This determines whether the contents of a window are icons or text. Only one can be active at a time.

Sort by. . . These four options decide in which order the files are displayed in each window. Again, only one can be active at any time.

Install Disk Drive (find under 'OPTIONS'). This option lets you select how many drive icons are displayed, and what type they are. You can take away as many as you like, as long as there is always one left.

Install Application.
Using this allows you to 'tag' a data file to an application, such as a WP or art package. By selecting a data file, then this option, entering the name of the application, and then clicking on OK, you can make the data file self-loading. Click on the data file to load the application, instead of the show and print options.

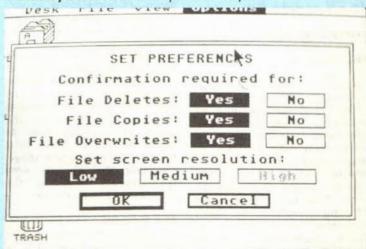
Set Preferences. This prompt box is self-explanatory. It allows you to tailor the desktop to suit you. 'Confirm Deletes' and 'Confirm Copies' denotes whether or not the machine will ask you to confirm deletion or copying of a file, and the resolution options let you choose the screen format to use. Low and medium resolution can be run on an ordinary TV or monitor, but you can't access high resolution unless



When opening a new folder, a name must be entered that is no longer than eight characters. The three letter extender is optional.



If you're not sure of how much space you have on your disk, then this is the place to look. You'll find it in the file.



Tailor Desktop to your heart's desire. It's probably worth leaving the confirmations on unless you're certain of what you're doing.

you have a high-res mono monitor connected.

Save Desktop. This lets you save your changes to the current disk, meaning that whenever you run desktop from it, it will appear as you saved it.

Print Screen. Dumps the current screen to a connected printer.

## BITS FOR SALE

The cost of hardware need not be a limiting factor to your system if you decide to buy and sell second-hand. ST Review takes a journey to the bargain basement...

hen you are improving your system, or even setting it up for the first time, the obvious thing to do is to go to your local computer outlet and hand over the money.

There is, however, another way. You can save a lot of money by looking at the 'For Sale' ads in your local paper. There are even magazines devoted to the buying and selling of used computer equipment, which you could try. *Micro Mart* is a weekly 160-page magazine published every Thursday that has thousands of entries.

There are a few pitfalls to be wary of when buying equipment this way: here's how to avoid them.

When you see the item you are interested in the first thing you do is make contact with the person that is selling, usually by phone. Before you commit yourself to anything you should make arrangements to see and test the equipment. If the vendor is not prepared to let you test it, then don't risk your money: if the equipment is as advertised there should be no objections to testing.

If you are buying long-distance, you probably won't be able to see the equipment. In this case you need to establish a few things before the deal is

- What is on offer?
- Are leads and peripherals included?
- What guarantees is the vendor prepared to make that it is as advertised?
- Who is going to be responsible for the cost of delivery?

It is also a good idea to ask why it is being sold, as this

can give you a good clue as to its usefulness. It may be that it has limited expansion capabilities or a small fault that the vendor forgot to mention in their advertisement.

Once you are satisfied with the sale, make your offer. The value is not what the vendor asks, but what it is worth to you. If your offer is less than asked for and the vendor rejects it, ask him to keep a note of your details in case he changes his mind. When you do part with your money, make sure you get a written receipt. If sending a cheque, make sure it is crossed and write on it 'Account Pavee Only'. This way if it should get lost in the post, only the person it is made out to can cash it.

#### SELLING

What you are selling may well be something you are very fond of, but remember that sentimental value cannot be bought, so try to set your prices realistically. Look through the ads for items similar to yours to see what price others are asking. If you are including software and peripherals, try to price them realistically as well. If you are

selling a complete system with external drives, printers etc, price them each separately as this will make your system seem more attractive, especially if the price for the complete system offers some sort of discount.

How your computer looks is very important. It may well be in full working order, but a grubby keyboard and casing tend to make it look bad. Remove stickers, vacuum the keyboard and give it a wipe with a damp cloth to spruce it up.

Potential customers will want to test your equipment, which they cannot do if it is boxed up. Make sure that you are able to set it all up for them. If you are selling a hard drive, remember to remove all personal files. It is possible to recover deleted files so it is advisable to format the drive but remember to back up anything that you want to keep first though.

Once a sale is agreed, don't part with your equipment until you're sure you will get your money. Buyers paying by cheque will not mind waiting for it to clear. When it is being sent by parcel post or courier make sure it is well packed and clearly marked 'FRAGILE' and 'HANDLE WITH CARE'.

## THE PRICE IS RIGHT

This is a brief guide to prices of second-hand equipment. Please remember that these are only a guide, and the value of goods varies. A lot depends on the age and condition of the item, and what is included with it

Atari 520 STFM/E	£150-250	MODEMS	
Atari 1040 STFM/E	£200-350	300 Baud	£10
PRINTERS		1200-12/75	£50
9 Pin Dot Matrix	£75-100	2400	£100
9 Pin Dot Matrix (Colour)	£100-200	9600	£150-300
Daisywheel	£50-100	SCANNERS	
24 pin Dot Matrix	£150-200	Hand	£75-100
24 pin Dot matrix (Colour)	£200-300	A4 Flatbed	£150+
Bubble/Inkjet	£250+	DIGITISERS	
Laser	£500+	Mono	£50-100.00
MONITORS		Colour	£100-150.00
Mono (SM124)	£90	SAMPLERS	
Colour (SC124)	£150	Mono	£15.00
FLOPPY DRIVES		Stereo	£20-25.00
Internal	£30	SOFTWARE	
External	£50	Any	Approx one third
HARD DRIVES			of current cost
Depending on size	£150-500		

# CREATE YOUR O

#### **PART ONE**

The ever-popular STOS program makes coding more accessible. Tony Dillon is here with a six-part guide to creating your own STOS game. . . .

hat self-respecting ST owner doesn't have a copy of STOS? Originally billed as The Games Creator, it's turned out to be much, much more than that, as anyone who knows about STOS-based PD utilities can tell you. Its real advantage is its power and relative ease-ofuse. Where the package fails though, is with the manual. Comprehensive though it is, it doesn't really give the budprogrammer guidelines on how to manipulate the package to get it to do things the way you want.

Any programmers worth their salt will tell you that the key to their jobs is one part knowledge to 10 parts technique. What's the use of knowing all of the STOS commands if you don't know the ins and outs of putting a game together? But don't fret, help is at hand. . . .

Over the next six months, we are going to create a game. Not just any game, though. Together we will create a complete level of *Super Squirrel*, a flip-screen platform game based on the acrobatic squirrel that appears in a certain well-known lager commercial, racing across an assault course of ropes, poles, jumps and see-saws. I bet he reads *Atari ST Review*.

#### SO WHAT DO WE NEED?

Programming a game shouldn't be done in one large block. In fact, this is never how it's done. Break the task down into manageable chunks, ensuring that each facet of the game works properly before tying it together. For **Super Squirrel**, we're going to break it down like this:

- 1) The Game Plan
- 2) The Sprite and Background Graphics
- 3) Sprite animation and control routines.
- 4) Backdrop scrolling and animation.
- 5) Connecting the sprite with the backdrop.
- 6) Scoring and completing the game

The task isn't as daunting as it might at first seem. Each month we'll be going through one of these sections in detail. This month, let's start right at the beginning and work out our game plan. . .

#### **DESIGNS ON SUCCESS**

The secret to success lies in organisation. Too many times I've come up with a good idea for a game, started on the most interesting bits immediately, got lost, given up hope and, finally, dropped the idea altogether. Your first task, before you even get close to the keyboard, is to determine in the finest detail exactly how the game will work. Of course, you don't have to stick rigidly to this plan. Feel free to experiment and change it as much

as you like; but make sure that all of it will work. First of all, write down exactly how you want it to play. This is only for your own reference so it needn't be a professional document. As long as it covers everything you need to remember, that's all that matters. For example:

super Squirrel is going to be a flip-screen platform game, with numerous obstacles placed across the playfield. The aim of the game is to get from the start of the screen (ground level, bottom-left corner) to the bag of nuts at the end of the assault course within a time limit. The assault course is made up of seesaws, swings, jumps and narrow platforms. Different platforms have different properties, and the trick is finding

out how to cross them. If you try walking along the top of a rope, for example, you'll fall and have to start again. The only way to get across the rope is to hang underneath it. Using swings and seesaws will make demands on the player's sense of timing. The see-saws will constantly rock, so you'll have to time your jump on and off of them, and swings will be constantly moving.

One way I could break it up into levels is by making the squirrel go round and round the course, adding more obstacles and moving the nuts further along each time. Falling from an obstacle automatically sends you back to the start, although checkpoints, or flags that the squirrel has to pass, could be included. That's enough of the basic scenario. Let's start to plan how it will hang together. For this you'll need to draw a flowchart.

#### **GO WITH THE FLOW**

A flowchart is a diagram used to plan a program, as well as to guide when programming. All sensible programmers would recommend drawing one up: it does make forward planning easier, and you can see at a glance where a program might be going wrong. A flowchart takes a long time to prepare, and it probably isn't a decent one unless you've redrafted it several times.

The charts on these pages show that a flowchart is actually a series of labelled boxes with arrows connecting them. The arrows indicate the 'flow' of the program (the order in which the tasks are carried out). Master a flowchart and you'll have an infinitely more successful program.

Here's a simple example. Let's say we wanted to move object A across screen B 20 times, while scrolling screen B vertically. Figures one and two show two ways of doing this. Can you tell which is the best in terms of memory, simplicity and efficiency?

The answer is obviously B. Rather than use 20 separate movement routines and 20 separate scroll routines, by using one general movement and scrolling routine, and then

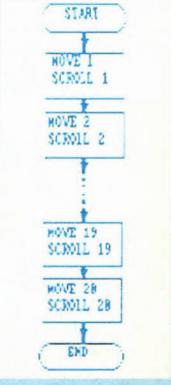
feeding it different information each time you use, it saves time and space, as well as making the whole package neater and easier to follow.

#### BOXES

What's written in the boxes is really quite general.— a flowchart is a planning aid and a guide, not an actual program. For the moment don't worry about how it's going to scroll the screen. Rest assured that, at this stage, this is where it will scroll.

To start with, break your program down into its components. These can be anything from assigning variables at the beginning, to reading the joystick or testing to see if the name of the user has been entered. Super Squirrel has a host of components, so what I'm going to do first is to create a master flowchart.

As you can see, it's extremely general. After all, a box that simply says "Check Squirrel's Position" doesn't really help much when it comes to pro-



Setting up a flowchart for your scrolling routines is a vital part of establishing a plan. This particular example, however, is far too complex and unwieldy to be of any use.

gramming. This is why subflowcharts are created - these look at things in detail.

In my program, each of the squirrel's actions takes it to a different loop. It does this if what the squirrel is doing changes the way it interacts with the backdrops.

For example, if I wanted to make the platforms one-way, to allow the squirrel to jump upwards to a platform, but not to jump back down from it, then the program needs to be able to tell if the squirrel is moving up or down when it comes into contact with a platform. This is where things start to get a little more complicated.

Planning in such detail so

early on does seems like a lot of hard work, but it does pay off later, believe me.

So now you can put together your own flowcharts, or if you prefer, keep on using ours for reference. If you think you can structure the program in a way that would better suit your needs, then design a customised chart. There's certainly plenty of room for experimentation. .

You now have a complete program. Sit down and see how you can compact it by reusing routines, such as the collision detection. Why rewrite the same routine a dozen times in a program you've written it when already?

#### **ESSENTIAL VARIATIONS**

The next step is to decide which variables you are going to use. A variable is a labelled piece of information accessed throughout your program. It could be the co-ordinates of the main sprite or the current score. However you use them, variables are essential.

Sit down with your flowchart and try and work out which variables you are going to need in your game. There are obvious ones, like the current position of the squirrel, and the number of lives it has left, but what else are you going to need?

Here is a list of the variables for Super Squirrel, as they stand at the moment:

Squirrel X, Squirrel Y: Coordinates of the squirrel sprite.

Sface: Whether the squirrel is facing left or right.

Sup: If the squirrel is standing or hanging.

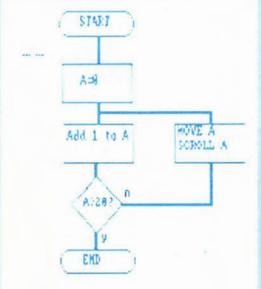
Score: Current score Screen: Current screen

Number of lives Lives:

remaining The program will generate separate co-ordinates for the

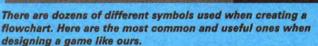
obstacles on each screen as it creates them, but that comes later on.

For the moment, you should have more than enough to keep you busy until next month, when we start work on the sprites and backdrops. Happy planning!



This is much more like it. The plan has been organised so that it uses only one general movement and scrolling routine. This saves time, frayed nerves, and quite possibly saves your program from becoming unwork-

The very basics of the game: you'll need to anticipate every single thing that you want it to do, from acknowledging what's in the ports to recognising a name keyed into the high-score table.



#### 1) Start/End Boxes

These signify, as their name suggests, the start and end points of the program. Although you can only have one start point, you can have as many end boxes as you like.



This represents an action on behalf of the computer, for example putting something on screen, or adding two numbers.



#### 3) Input/Output Box

This is used whenever the computer has to look externally for information, such as entry from the keyboard or reading a joystick. It also means loading, saving and printing.



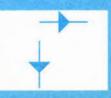
#### 4) Decision/Condition Box

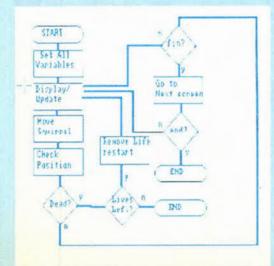
This diagonal box is a junction in the flowchart. Written inside it is a question, such as "Is A more than 20?" You can have as many exits from this box as you like, all labelled in answer to the question. In this case we would have one exit for "Yes" and one for "No".



If you want to follow the path of the program, follow the arrows. To make it easier to track what to do next, always mark the direction of the program between boxes. Never let a line be twoway: use two lines instead.







## CHECK

Here's a list of all the various bits you'll need in order to build your Sticky Box mouse/joystick switch

Parts List

IC1		74LS157
IC2		74LS00 or
		74LS37
		(see text)
D1 & 2		1N4148
		switching
		diodes
LD1		5mm LED
		(10mA)
		Green
		(see text)
LD2		5mm LED
		(10mA) Red
		(see text)
R1		1K5 0.6W
		metal film
		2% (see
		text)
PL1 & 2		9 pin D
		socket (PCB
		mounting)
PL3		9 pin D plug
		(in-line)
Cable		1/2M either
		9x7-core
		with screen
		OR 10-way
		ribbon
Veropins	*	9 off
Sockets		14-pin DIL x 1
		16-pin DIL x 1
Case		to suit.

A full kit of parts (including double-sided PCB) or pre-assembled unit manufactured under licence from Designer Mouseware™ is available from:

Badger Boards, 87 Blackberry Lane, Four Oaks, Sutton Coldfield B74 4JF Tel: 021 353 9326

Kit: £6.85 + P&P
Complete: £9.95 + P&P. The PCB
is also available separately.
Please note that the kit is
guaranteed to work. However,
neither the manufacturers or ST
Review can accept responsibility
for errors made by the user while
constructing it.

# STICINY

Mark Smiddy
presents Sticky Box
– a simple adapter
to automatically
switch between your
mouse and joystick
at the flick of a
button

When was the last time you wanted to play a two-joystick game and then discovered you had to fiddle around unplugging the mouse? It was during one of these moments that I came up with the idea for this design. Functionally speaking, it works more or less like the excellent *RoboShift* designed

by Steve Collins, although his design has a few improvements over this one. Most notably it always defaults to the mouse port and the whole thing is built with ultra-compact SMT components.

However, the main advantage that our **Sticky Box** has over **Roboshift** is that it's £7.00 cheaper. While **Roboshift** is only available commercially for about £17, this design can be bought for less than a tenner and is perfectly suitable for a first-time construction project. Even if you have never wielded a soldering iron in anger before, this project is simple enough for almost anyone.

Both designs can be built on the same PCB, but since extra saving is far outweighed by the extra convenience, a kit is only available for the more complex one.

#### CONSTRUCTION

Building the Sticky Box is a simple matter of "stuffing" the PCB and wiring the flying 9pin. Two points are worth noting: pin 1 of IC1 and IC2 (marked with a notch) face towards the D connectors. Also, take care when wiring the flying 9-pin D socket: the lead spacing is quite tight and you will need a small (typically 17 watt) soldering iron to do the job. A magnifying glass is helpful to read the pin numbers too. A set of "Helping Hands" available from Maplin or Tandy will come in very useful when performing this operation and building the boards.

#### **HOW IT WORKS**

Figure 1 shows the basic idea in action in both forms. A quad two-input multiplexer is avail-

#### DESIGN CONSIDERATIONS

The most important part of this design is that it should draw as little current as possible from the port which is, after all, only really intended for a mouse. The switch-based design will draw a little under 15mA and the logic version something around 25mA on average. This is achieved by using a combination of LS TTL logic and low current drain devices. IC2 in the main design could be replaced with a 74LS00 with a slight increase in drain. Also, the low-current LEDs can be replaced with standard 5mm versions by reducing the value of R1 to about 330R.

The current flowing through an LED is given by the following equation:

(Vs-Vf)/Rlim = If

#### Where:

Vf = Forward voltage drop.
Vs = Supply voltage.
Rlim = Value of the series limiting
resistor in ohms.

If = Forward current flow through
the LED in amps.

In the design this gives:

for the red LED:

= (5-1.7)/1500

= 2.2mA

and for the green LED:

= (5-1.9)/1500

= 2.1mA


Thus the current flowing into the gate (sourced) is also just over 2mA which is well within tolerance for the 74LS00 and 74LS37. Using standard LEDs, a higher current is called for perhaps as much as 30mA and this requires use of the 74LS37's higher drive capability. In this case using a 330R series resistor gives, for the green 5mm type:

= (5 - 2.2)/330 = 8.5mA

which is a little too close for comfort for standard 74LS00; which has a rated current sourcing capability of just 8mA.

If you can get hold of the low current LEDs, the 74LS00 provides an even better, low-current solution: the cost is similar. Do not be tempted to replace the 74LS00 with a CMOS 4011 the pin outs are different and it is unlikely the CMOS logic will be capable of driving the TTL in the computer reliably if at all.

# B0//



#### It looks complicated but a plan shot shows where everything goes.

able in a single chip 74LS157. Four control lines from each device are connected to the device and selected according to the state of the flip-flop. The flip-flop can be toggled into either of its two states by clicking either "fire" button.

The multiplexer's four outputs exactly mirror the four selected inputs at any time this is passed directly to the computer and the operation is transparent. (Actually, there's a slight delay of about nine thousand millionths of one second as a change of state passes through the gates.) Also, being a logic device, it will not work with analogue devices.

So much for the theory, but in real terms all nine lines may be used so what about the other five? Well, two are for power (+5 and 0v respectively), these usually power the mouse but are used here to power the switcher too. The remaining three consist of mouse left and right buttons and one unused line.

The joystick fire button is connected to the mouse left button. The right mouse button and unused lines are passed straight through; as is the fire button in the simpler design (figure 2).

In the more comprehensive automatic version (figure 3) fire buttons are used to toggle the S-R flip-flop configured from two NAND gates. This part of the circuit is, perhaps, the most difficult to follow because it uses a lot of negative logic.

Opening the circuit are a pair of diodes which appear to be wired back to front. This is actually correct because pressing a mouse or joystick button connects the circuit to ground. The diodes are necessary to isolate the set and reset halves of the flip-flop.

This is another unusual feature of this design because you turn an input ON by switching it OFF.

Just to add complication, the secondary buffer gates invert the signal back again. However, the LEDs light when the driving gate goes LOW! In other words, LD1 is ON when the input to pin 1 of IC1 is ON; and LD2 is ON when the input to pin 1 of IC1 is LOW.

It makes my brain itch too. That information is provided mainly for those of you who want to know how the circuit works or fancy prodding around with a logic tester. Be warned, all is not necessarily what it seems!

#### STEP BY STEP

If you've got the tools - we've got the rules

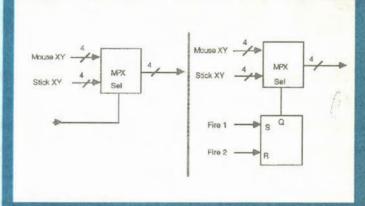


Figure 1: The basic operation reduced to a very simple block diagram. The four mouse or joystick outputs are switched on according to the level sent to the multiplexer by either an S-R flipflop or simple switching.

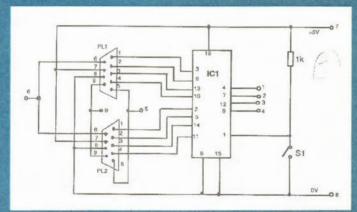


Figure 2: This simplified version of the device does the job just as well, is cheaper and simpler to build (on Veroboard perhaps) but it lacks the convenience of the automatic unit.

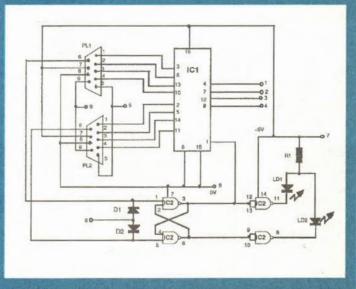


Figure 3: The advanced switching system uses a second IC to handle the extra function of switching between the two devices simply by clicking a button. It's also used to drive the two LED indicators.

With so many new products flooding the market these days, we sometimes neglect the high-quality software that has been around for a while. Here we take a look at some of the best. . .

#### PC DITTO

PC Ditto has been around since 1980, and although it's not so radical by today's standards as it was then, it's still just as useful. In effect, it makes your ST believe it is an IBM XT and enables it to run software written for that machine.

The parallel port becomes LPT1, while your serial port becomes COM1. Disks formatted with PC Ditto are in IBM format, in either 40 or 80 tracks, and you have all the standard DOS and BIOS interrupts. Any Atari computer will run the program. Insert the disk, click on PCDITTO.PRG and hey presto, your machine is now an IBM XT, complete with command line and all the DOS commands.

The manual is clearly written and the program itself is supplied on a standard 3.5" Atari disk.

#### FIRST WORD PLUS

Although low in facilities compared to a lot of the word processing packages available today, First Word Plus is a good entry-level package giving a WYSIWYG (What You See Is What You Get) display and a limited graphics import. Complete with a spellchecker (although it doesn't have a thesaurus) and fully GEM-based, this package is little brother to the now-PD First Word.

#### HARLEKIN

Now on version two, this is a great desk accessory with many functions available at the click of a drop-down menu. These include a basic comms terminal, an alarm clock, memory and file manager, note jotter, and even a diary to keep track of those important dates and appointments.

Before loading PC ditto set all your options.

There are other facilities available and the whole thing sits in your menu bar until needed and can be called from within any other application.

#### ULTIMATE VIRUS KILLER

The Ultimate disk. Although most viruses are relatively harmless, eventually one of these nasty little programs is going to find its way into the boot sector of one of your disks. It's up to you to get rid of it before it transfers itself to other disks.

The Ultimate Virus Killer is a program that will not only kill the virus, but also recognise the boot sectors of hundreds of program disks - so if you get a virus in a commercial disk you may be able to dispose of it without harming your games

disk. At the end of the day, way of making sure that variety of formats can be loaded. your ST is virus-free than switching your machine off at the mains for at least 30 seconds and write-protecting your disks.

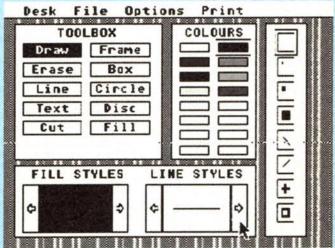
#### IMPRINT

IMPrint is produced for the entire Atari range. Yet another picture printing program, this one has a few nice touches. As the program primarily serves to print pictures it's helpful in that it just doesn't have the standard printer drivers, but a program that will allow you to make your own driver for any printer that is slightly out of the standard range. Colour printers are also catered for.

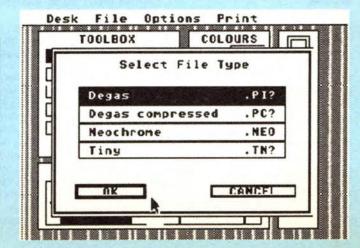
The picture you load in will always be saved by IMPrint to Degas format, although you do have the ability to load a picture of any resolution and view it in another. So, if you are in medium resolution, you can still use a high-res picture.

Also included on the disk is a set of drawing tools to enable you to adapt and adjust the picture before printing. Printing can be done to any size and orientation and also includes a "darkness" option which means that you set the number of passes the print head makes when printing. A basic program but with a few variations that make it well worthwhile, IMPrint is available from zzSoft, or from ST Review via its subscriptions offer (see page 60).

however, there's no better Imprint offers you various ways of altering your image, and a







# GOLDIES

## FONTKIT

Do the fonts on your DTP package seem limited? Take a look at Font Kit Plus. . .

Users of DTP packages such as Timeworks will no doubt be aware of the restrictions imposed by using only GEM-based fonts. There are, of course, a wide variety available, but there comes a time when it would be useful to adapt or even rewrite fonts. This isnt all that easy and can often lead to headaches and even switching off in disgust. But now help is at hand from Jeremy Hughes of the ST Club. Jeremy has produced a rather useful package entitled Fontkit Plus which allows you to do all sorts of things to all sorts of fonts. Fontkit Plus isn't just a font changer, it's a suite of programs.

#### **FONTSWITCH**

This is an incredibly useful desk accessory which makes management of screen and downloadable printer fonts child's play. The screen font selector allows you to replace the system font used by TOS and GEM for another of your own choice. In addition there is a keyboard utility that allows you to reconfigure the keyboard layout and access alternative layouts through "metashift" keys. To top this off there's a printer utility which lets you download and select all of the different printer fonts. You can also set print parameters, such as pitch, style and page format. These facilities enable you to work on a word processor in Greek or Cyrillic text or print documents in a variety of typefaces. To make this even easier to use there is a configuration program supplied, so that you can set the program to your own requirements.

#### COPYFONT

This desk accessory allows you to copy characters or images from the screen and save them in GEM-font format, prior to editing using *Fontkit Plus*. It's very good for converting fonts from other formats or even using clip art as fonts. You are only limited by your imagination.

#### **FONTPRINT**

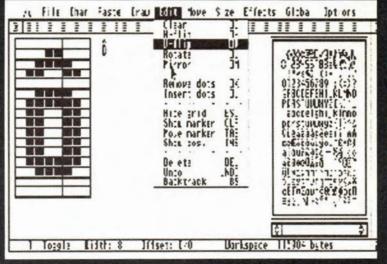
This emulates the Epson downloading facilities of a printer, enabling you to use NLQ downloadable fonts on a printer that would not normally allow this facility. This useful tool is supplied for both nine-pin and 24-pin printers.

#### FONT CONVERSION

Fontkit Plus is accompanied selection of programs enabling you to convert other font formats to GEM, or even to convert GEM fonts to Signum. Used as standalone programs or part of the main program this is great if you DTP packages.

Fontkit Plus uses all the programs mentioned above as modules, and is a very powerful tool in itself. Start out from scratch and create a new font – or load in a font and make the changes you want, assigning it a new name and identification number, then saving to disk. If you are creating a scientific document and need to display specialist symbols or formulae then this is essential.

The manual is in a ring binder and takes time to explain in detail how to use all the functions. In the style of the ST Club, they not only tell you how to do it, they prove it can be done by using *Timeworks* and *Fontkit Plus* to produce what is a very clear and well-thought-out manual and other accompanying documentation.





When you are creating or adapting a font using Fontkit Plus, select the type of key-board you want and don't forget to check your memory.

- STATE	. 2/2.E. 1	(5)	
-	Free Rit	Hilld lyter	11.1.1.11
NO 88	० अ अस्त हाराइ	sen nes	efati, kires
-8888-	Carrent I e leagth	ECS bytes	13. 15. 14.
	THS 14-213"	1 2	3926 195
-	6405 installed	£:	17 17 17 17 1
	DR.		an 4.613 1

# BUYERS GUIDE MITTING BUYERS GUIDE WITTING WITTING BUYERS GUIDE WITTING WITTING BUYERS GUIDE WITTING WITT

Your new ST may look like all you could ever want when you buy it, but sooner or later you'll want to put it to greater use. We look at some of the add-ons available

After a while the novelty of your bright, shiny, new ST will probably start to fade a little as you get used to the software supplied with the pack and your bank balance recovers from the expense. It is now that you will start to consider ways of expanding and improving your system. There's a huge range of optional extras, from second drives, through input devices like mice and joysticks, to emulators which let you run programs designed for other machines. With such a variety of things to choose from, how do you decide what extras you really need for your particular machine?

A second drive does away with the old problem of constant disk swapping and may also mean you can take advantage of highdensity disks.



#### **DRIVE B**

Sooner or later the urge to add a second drive (Drive B) comes to every ST owner.


After all, there are many games and programs that would run far more smoothly if you could leave disks in Drive B rather than continually swapping.

As with every popular peripheral, there are many options available and all are reasonably priced. The only major difference is whether the drive has its own power supply or not. Those which don't, draw it from the joystick port. There have been no reported instances of this harming your machine, but the power supply is not really built to handle such external devices, so it's best to pick a B Drive with its own power supply.

The most recommended drive comes from Cumana, which is well known as a producer of quiet, durable drives. But if you want a drive with a difference, why not go for a high density drive that will give you 1.44Mb per high density disk, or a 5.25-inch drive? The maximum amount of data these disks can hold is 1.2Mb, but the disks are a lot cheaper. There is even a drive with built-in Blitz hardware that is used to copy disks at a great speed - very useful to PD libraries. Remember, though, that it is illegal to copy commercial software even if it is for personal use or safety backup.

#### **MEMORY**

If your machine is a 520, or if you do a lot of DTP or graphics work, you will need more memory. It would be impossible to suggest what type you need as the choice is so wide. The STE uses SIMMs, Single-in-line-Memory Modules. The STFM, though,



Extra memory's a must if you intend doing a lot of DTP, graphics or anything that requires working with large amounts of data.

was unfortunately not designed with simple memory expansion in mind. There are two types of memory upgrade available – for the STE you just slot-in a SIMMS board whilst the STFMs and STFs will need a board which will have to be carefully fitted. (There's a tutorial about memory on page 54). If you decide that you need more memory then you could try the memory upgrades that ST Review are offering on page 59.

#### MONITORS

For ease-of-use, a monitor is a must. The TV is OK to begin with, but zapping aliens or writing your best-selling novel while the family want to watch Neighbours could cause a few problems. Monitors tend to cost less than your average TV set and give

A monitor gives a clearer picture and avoids family disputes.





Choose your replacement mouse with care – it's one peripheral that is practically indispensable.

a far clearer picture. Prices new go up to around £230 for colour and £150 for mono – a good investment. But one word of warning: portable colour TV sets that claim to be TV/monitors are not as good as a dedicated monitor. The screen resolution is the same as a TV's although the signal is direct rather than going through a modulator, which is what happens when you use the TV aerial socket.

#### **MICE AND JOYSTICKS**

Your ST came to you complete with a mouse. It may well have come with a joystick, too. But at some stage these are going to need replacing. The mouse is the most important peripheral you own: it's very difficult to work without it, and therefore it is worth choosing your replacement mouse with care. There are two main types: friction, like the one supplied with your machine, and optical.

The optical mouse does not have a ball. It is used on a special mat that has a grid on it that senses the position of the mouse. All replacement mice are smaller than the Atari mouse, and most are smoother to use. The average price for a good mouse is around £30. When purchasing a mouse look out for names that you have heard of, as major companies are not going to risk their reputation on such a small item. A lot of mouse units come complete with mouse mats, mouse houses,

or even sweet furry covers!

If desk space is at a premium, why not give thought to a trackball? This is an object with a large ball in the centre that is moved with the palm of your hand. These are very much like an upside-down mouse and take a bit of getting used to, but once you've used one it's doubtful whether you would go back to a mouse. They are available for around £35.00.

Joysticks are another item that need careful thought. After all, the joystick you choose could either give you a score in the zillions, or make you look a total pillock. Don't just go by looks. Is it hardwearing? Are the buttons in an easily accessible place? Is it going to last more than one game of Killer Pacmen From The Asteroid Belt?

Do bear in mind, though, that "disobedient" mice and joy-sticks are not always on their last legs. Before consigning your rodent to that great cheese farm in the sky, remember that it is rolling for miles over a surface that, however nifty you are with a duster, is bound to become dirty. Open the door at the



base and remove the ball. Inside you will see three rollers. There will also be a band around the centre of each roller. This is dirt that the mouse has picked up in its travels. Using tape head cleaning fluid and a non-metal object, carefully clean the rollers. Give the ball a wipe with warm soapy water and dry it thoroughly. Put it all back together and, hey presto, your mouse is like new.

#### MIDI

The Atari ST is widely used by musicians because it has excellent MIDI capabilities. All you need is a five-pin lead to connect your machine to virtually any instrument. Then, using some of the wide range of software available,

#### **EMULATORS**

It's said that a superior machine can emulate its inferiors, and this is certainly the case with the ST. On software you can emulate the ZX81, Spectrum, BBC and PC. The main fault with emulators is the fact that they're not even 50% compatible. You can, however, purchase a hardware add-on that will in effect turn your ST into a PC. The most popular of these is the AT Speed. There are two main AT Speeds, the AT Speed C16 and the lower-priced AT Speed. Both give you the capability of effectively turning your ST into a 286PC running at 16MHz for the C16 and 8MHz for the AT Speed.

Fitting is very simple: all you do is fit a shoe onto your



MIDI software makes the ST a superb sound machine.

you can build up a multi-track recording, edit the sounds or even distort them. Mike Oldfield, eat your heart out.

#### HARD DRIVES

One of the most expensive peripherals you are likely to buy is hard disk drive. This will allow you to store a lot of software and load it very quickly, and is ideal for programs that require a lot of disk access. It used to be said that you would pay around £10.00 per meg for a hard drive, but in a lot of cases the bigger you buy the cheaper it is. There are two types: SCSI (often pronounced "scoozy") and HCD. You can use a cheaper PC drive, but by the time you have bought the interface, it's a false economy - unless you are buying one with a vast storage capacity.

Your new joystick should be sturdy, with accessible buttons.

68000 chip (a fine-tipped soldering iron is needed here) then just plug the board in and load the software. This product will convince your machine that the screen you are using is any one of the many types used by the PC. Tests have shown that 90 per cent of programs for the PC are quite happy to run on this emulator.

#### AND FINALLY

Upgrading your system can be fun, and, in the long run, increase your pleasure in using it. In all cases, shop around. Don't buy the first thing on offer. If you are buying second-hand, try to test each item before parting with your hard-earned cash.

You will be able to obtain most of the above from the ads in this magazine, so you don't even need to move from your chair if you want to start upgrading. . . .

DTP packages offer a huge variety of weird and wonderful features - but that doesn't automatically mean that they're going to produce something that people will want to read. Dave Burns takes us through the basics of creating a readable page

#### PAGE LAYOUT

The first thing you should remember when setting up a page is that first impressions matter. Don't charge at it like a bull in a china shop - take the time to think about what you are doing and plan it out. Start with paper and pen and draw out your columns, headlines and graphics. Once you've done this, you can start to prepare the page on your ST. Make the columns even and easy to follow, with some white spaces to provide contrast, but not enough to make the page look like a

#### TEXT

the text.

Although you will probably have a lot of fonts to choose from, you should never use more than three to a page. To attract the reader's attention, a font that is slightly larger than the body text or even printed in bold is far better

maze. Have your artwork fac-

ing into the page, or even into

than lots of sunbursts and snazzy text. Overemphasis tends to hide what you are trying to bring out.

Your text can be written directly onto the page, but it is far better to use a word processor to actually put your words down, and import them into your document after-

wards. This way you can

make all the adjustments and corrections you need before the final version, making it a lot easier to fit on the page.

The first paragraph is the one that will make your readers decide if they want to read the rest of the article. It should be a synopsis of what the article is about. Check your daily paper and you'll find that it follows this format. Let's take an example. An article in a local paper starts with the first paragraph: 'The body of an unidentified man was discovered early this morning by a couple while out walking their dog.' The rest of the article goes on to say who the

couple were, their reactions when discovering the body and what they did next - it even includes the name of the dog! This gives the readers all the information they want, without having to hunt through the article for the salient points.

Styles differ from writer to writer, but one thing that must be avoided at all costs is waffle. It is no good just waffling away to fill your column, as the reader will soon become bored and move on to something else. Repetition is an insult to your reader's intelligence.

Once you are satisfied with your article, leave it for a while and come back to it later. You'll feel differently after a break.

#### GRAPHICS

Every graphic needs a caption. If you have a picture on a page of text - maybe two or three articles - without a caption, the reader has to hunt through all the text to work out what the picture is about. The caption should be short and to the point, and the picture must have some connection with the text.

#### THE FINISHED PAGE

You have selected your graphics, laid out your page and entered all the text. How does the finished version look? Hold it up to a mirror and see if it still balances. If you're making a multi-page document, set a master style. There is nothing more infuriating than constantly changing styles. Reading is supposed to be a relaxing pastime, not a game of hunt the words.

Your ST and a Desktop publishing package combine to make a very powerful tool. Use it wisely and whether you are producing things for fun or profit you will find that your labours will be well received. There is nothing like the feeling of satisfaction when you have produced something others want to read.

 Dave Burns is Editor of STunn magazine and edits Rainham News, the local newsletter for the Rainham Branch of the Red Cross.

## THIS IS HOW NOT TO DO IT. . .

The two examples shown are taken from a genuine newsletter. This first one demonstrates how it should not be done. Too many font styles have been used, the columns are uneven, and there's too much white space. It is basically unbalanced and not very easy on the eye. If you presented with this, you would probably not be very keen to read it.



**Blind Justice for Nigeria** 



rouble for Johnson

## AND THIS IS HOW IT SHOULD BE

This is a definite improvement. There is an even distribution of text, it is easy on the eye, and with only a couple of fonts used it makes a much more pleasant it's still not perfect. More could be done to it: how would you make it better?



Blind Justice for Nigeria Barre rejects

Border trouble for Johnson

64

# BUSINESS TO BUSINESS DOWN TO BUSINESS

Balancing the books needn't be a chore:
Dave Burns investigates some of the business applications available for the ST

For the small business or hobby club an ST business application can be a valuable asset in keeping the accounts straight. It needn't cost much either – there are some good packages available through PD. What follows are a couple of examples, available from New Age PDL. The packages recommended were a spreadsheet, a double-entry accounts package and an invoice and statement generator.

#### SPREADSHEETS

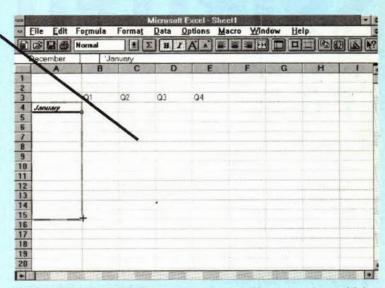
Put simply, a spreadsheet is a lot of figures in rows and columns, enabling you to see at a glance your exact financial position. Amongst other things you can use it for

If business means PCs to you then running a PC emulator gives full compatibility with many well-known business programs.

finances and stock control. The package we looked at was **Spread**: although PD this is a very versatile and complex package. **Spread** accepts input as either text, figures, or mathematical instructions.

#### **NEW SHEETS**

The first thing to do is to set out your sheet, which is actually quite a simple process. Spread is in what is known as cellular format, with each cell having its own co-ordinates, like a map. Move your mouse pointer over the cell you want to use, click on the left button and you'll be prompted for your input. To start with we need to set out headings for each row and column, so we are entering text. There is enough space for up to eight characters. Text must be preceded by ' to let the software know that text follows. For each of the headings we need figures: these are entered with a preceding '=' to let the software know that you are using figures that may be used in your calculations.



#### TOTAL SATISFACTION

Now that we have a full sheet the fun begins. You will of course, want totals. Here, we've given you a simple example, but you can manipulate the figures any way you like.

If Row A has six figures, and you want to add all of them together except column three, which is a debit, then position your mouse at the end of the column in the cell where you want the total to appear and enter '=a1+a2-a3+a4+a5+a6'. The total will

appear. You can also add by the column, or even just selected cells. If you want to alter any of the figures, the new result will be shown every time you make a change, provided that the software is set to recalculate.

Using this program to keep your stock figures will help you immensely as the availability of an up-to-date, at-a-glance record of you stock what you have can only improve your efficiency and stocktaking could even become a thing of the past.

# A shareware program that makes financial headaches a thing of the past...

The accounts package that we tested was *Double Sentry Accounts*, a shareware package. Three types of account are used: purchase accounts, sales accounts and nominal accounts. Purchase and sales are self-explanatory, but nominal is a little more complex. All payments are made from the company kitty and all money received goes into the company kitty, but by using nominal accounts you can identify in what area of your

business you are spending or receiving money. For example, you buy disks at 50p each and sell them at 70p each these details are entered in the nominal account name of disks.

The first thing you need to do is install the program. You can set up as many or as few purchase and sales accounts as you need, and a minimum of 100 nominal accounts.

#### NAME YOUR PRICE

Next you assign names to all accounts. Let's say you buy disks from Acme and sell to Bravo. Your purchase and sales account are Acme and Bravo, and your nominal account is Disks. Buy some disks, enter the transaction into the purchase account assigned to the nominal

account number allocated to disks. Sell some with the same allocation. You will need to keep a separate note of what account is allocated to what number, but once up and running, this program is simplicity itself.

Documentation for **Double Sentry**, as with **Spread**, is provided as an ASCII file on disk for you to print out or read from the desktop. They are very thorough, although they are a bit on the technical side.

#### INVOICES AND STATE-MENTS

Central to the success of any business is a well-organised and accurate invoicing procedure, with properly itemised statements and credit notes.

The program we selected is Invoice and Statement Generator, a shareware program from Bay Computers. The demo version available from PD Libraries is a fullyworking version, but with only a small number of useable accounts.

Using the configuration option you can set the printed invoices and statements to start at a particular part of the page so that you can use headed paper, and also set a password to keep the contents of your invoice files protected from prying eyes.

The *I&S* Generator also allows you to draw up a company statement so that you can see at a glance who owes you what, enter payments or returned cheques, print out a list of overdue accounts, or even print duplicate statements.

## PUBLIC SPIRITED PART ONE

#### LLAMATRON

● £2.50 ● WIZARD PD, 178 WAVERLY ROAD, READING, BERKS RG3 2PZ ● MEMORY: 521K ● SHAREWARE

IN BRIEF: This is Jeff Minter's classic. Guide a llama through the hundred-odd fighting arenas and do battle with Coke cans, joysticks, dustbins, beef-burgers and all manner of strange objects. The plentiful sampled speech throughout the game really puts the icing on the cake.

The basic commands are Up, Left, Right and Fire. Holding the fire button down keeps the direction of fire constant. Nothing special, but that reflects the simplicity of the game.

But *Llamatron*'s biggest asset is its superb sound and sampled effects. There's comic speech and all types of amusing animal noises that keep in line with the zany game-play perfectly. A far-out classic.

The game may be very amusing and the sprites cute, but it's definitely not a game for the young. There are over 100 levels, and novices will start to feel the pace at number three. I doubt if anyone will be able to complete them all. Things are made harder by the enemy sprites moving even faster than you.

ST REVIEW COMMENT: "This is totally addictive, and totally absorbing and totally frustrating - for only £2.50 it's a steal."

00000

## FLOYD THE DROID • £2.50 • WIZARD PD, 178 WAVERLY ROAD, READING, BERKS RG3 2PZ • MEMORY: 512K • SHAREWARE

IN BRIEF: A manic robot resembling a small vacuum cleaner goes beserk in space with crazy add-ons and a Steve Keene takes a second look at the world of public domain with the first of a three-part survey of the all-time classic PD games and utilities. . . .

whole host of dangerously aggressive Blue Peter creations. There are great graphics, with space droids, robots, mechanoids and computers as the enemy. An adequate starfield scrolls behind you. Some excellent sampled speech is accompanied by the usual blast-'em-up noises and the occasional screech!

You'd hardly describe this sort of game as being overly taxing, but at the same time it's no cake walk either. Seasoned games players will be able to pick up the pace fast enough.

The action is confined to rather a small play area, but the fire power of your droid is just enough to keep the aliens away. That is until they regroup and close in. The use of huge sprites and brilliant colours make it pleasing enough to the eye, but gameplay seekers will be disappointed.

ST REVIEW COMMENT: "This is a relatively easy, well-presented game that lacks originality. Probably a good shoot 'em up for the very young."

000

## SNOWBALL FIGHT ● £1.49 (PLUS P+P 50P) ● FLOPPY SHOP, 45 PROVOST GRAHAM AVENUE, HAZELHEAD, ABERDEEN ● MEMORY: 512K ● SHAREWARE

IN BRIEF: Two tiny men face off in the midst of a torrential

blizzard to pelt piles of snow at each other. Each has an energy bar: the more snow you pick up, the bigger ball you'll be able to throw, and the more damage you'll be able to inflict. Expert snowball fighters will appreciate a warmer and safer version of their pastime: some really epic battles can be had. By commercial standards the commands are simple, but they serve their purpose.

Don't expect any variety, though, as this is a very basic game and there aren't too many different shades of snow to be found on Earth. The sprites are small.

The sound is very poor, limited to shrieks - supposed to be the snow - and yelps. There is some speech, but it really is very bad stuff. A Spectrum could do better than this terrible dirge.

This is a very original game - well, I can't think of anything like it anyway - that has taken a simple theme and not spoilt it by introducing any complicated features, such as game-play.

As the controls are limited to fire, up and down, classic playability has been avoided. However, the tiny sprites are pretty responsive.

ST REVIEW COMMENT: "This is worth taking a look at if just for the peculiarity factor. There aren't many truly weird games around, but this is one of them."

000

#### TEN DO'S AND DON'TS WHEN BUYING FROM PD LIBRARIES

Bear in mind our top ten tips and you won't go far wrong. . .

#### DOS

- ●DO get hold of the oldest magazine you can find and look for an advert for the PD company you're thinking of ordering from. If they're there, it's a safe bet that they're pretty reputable.
- DO get the company's phone number and ring them up during the day. If no one's there, you can take that as a pretty safe sign of the library's unreliability and lack of commitment to PD.
- DO check to see that the company accepts credit cards. This will mean that the bank have conducted reasonable checks into its finances.
- •DO speak to the proprietor and quiz him about products to see if he's in it for the money, or really knows what he's talking about.
- DO stick to the best known PD libraries and you won't be disappointed.

#### DON'TS

•DON'T ever send cash through the post. A cheque can always be cancelled if you don't receive goods on time. Cash can go astray with no proof of receipt.

- DON'T make a cheque payable to an individual, always to the library.
- DON'T send out orders to box numbers, as anyone can set one of these up and disappear without a trace.
- DON'T place an order and leave it at that. Ring up the library within five days of posting your cheque. If you're in any doubt you can still cancel it.
- DON'T place a strange disk into your machine unless it's write protected. Always use a good virus checker and turn off your machine for at least 30 seconds before inserting a new disk. . . .

## HORSE RACING SIM ● 99p - £1.99 (PLUS P&P 50p) ● COMPUTE 'IN STYLE' 64 CASTLE HILL ROAD, HINDLEY, WIGAN, LANCS, WN2 4BJ ● MEMORY: 512k ● SHAREWARE

IN BRIEF: Bet your shirt without the risk of losing a single button. Most aspects of racing and betting are included for the professional gambler, and features like the ability to train your horse up and let it gain in experience give the game some depth.

The game includes some great graphics and excellent presentation, especially on the menus. The small horses are not too realistic, but are adequate for the purpose. The sound isn't particularly inspiring but does a reasonable enough job of representing the thundering of hooves along the fairway.

I suppose if you were a racing enthusiast, you could get quite engrossed in this – however, I suspect it's one for the Ascot Brigade only.

You'll get plenty of playing time out of a horse racing sim if it's your cup of tea.

ST REVIEW COMMENT: "Not everyone will like it, and there's no casual fun to be had here. Not bad, but not to everyone's liking.

0000

#### **ORIONS RUN**

● £2.50 ● WIZARD PD, 178
WAVERLY ROAD, READING,
BERKS RG3 2PZ ● MEMORY: 512k
● SHAREWARE

IN BRIEF: Fight your way through the six-zoned, multi-routed paths to reach the mines at the end. And all of the traditional aspects are included, such as fuel for your fighter.

The graphics are great, with appropriate squadrons of fighters, tanks and ground vehicles with which to do combat, and the sound contrasts the frenetic action. Nothing that's going to break your windows or make you duck, but good nonetheless.

This traditional form of gaming has been done to death with the likes of **SWIV**, but few have been as hard as this to negotiate. Like many games of this type, it's just a question of avoiding the bombs.

ST REVIEW COMMENT: "An excellent game that will serve you faithfully for a long time to come. Perhaps a bit more difficult than it needed to be, but fun all the same."

0000

## UTILITIES

- \* Answer the questions or the FRINT MEMU ther click Of
  \* To pause printing, half the mouse futfor until the
  mountain appears them click when you are ready to
  continue Dirk in the files book to cancel the print.
  \* Click Built in the File Meru to exit 1st Word
- You may need to experiment with the cage offset value.

Ist kars is initially configured with an ASIII-only shift driver which should be capsale of driving all printers, but will not print special styles such as bold or underlined. You should orbit a good caps of your manual which may require epiting for page layour charges) when you have configured ist when to drive your printer intelligently.

#### SHOW IT

● £2.50 + P&P ● WIZARD PD, 178 WAVERLY ROAD, READING, BERKS, RG3 2PZ ● MEMORY 512k ● PD

IN BRIEF: This is a brilliant replacement for the Desktop 'Show' utility which allows you to double-click on pictures and text files and scroll them both ways. . The program is ideal for the beginner, due to

The program is ideal for the beginner, due to its ease of use. Just install it in your Auto Folder. There's even an easy access menu available by pressing Help. And anyone who takes their ST seriously knows that a speedy utility such as this is invaluable for competent examination of text and graphic files.

As a complete replacement for the Desktop 'Show', SHOW IT is utterly successful. The unique feature about it is that you'll never have to perform an 'Install Application' for the program to be called. It views regular ASCII files as well as NEO and uncompressed DEGAS pictures.

ST REVIEW COMMENT: "Very effective. It's quick, and avoids sifting through countless

0000

#### QUICK CIS

● £2.50 ● GODDMANS PD, 16 CONRAD CLOSE, MEIR HAY ESTATE, LONGTON, STOKE-ON-TRENT, ST3 1SW ● MEMORY 512K ● PD

IN BRIEF: Those of you who have used Compuserve will know that the system has a maze of services that have to be sifted through for every call made. This utility is designed to control an online session from the moment a call is dialled, so cutting the waiting time.

call is dialled, so cutting the walting time. This package is very easy to use, and definitely reduces the amount of on-line time. It's not really for the beginner or the casual user, though, because of the complexities of Compuserve itself. The program also allows you to create 'DO' files. The fact that it allows you to down-load several files at once from GEnie makes it a good buy.

ST REVIEW COMMENT: "Not bad, but not for the masses."

0000

#### SUPERBOOT 7 + MEGMATIC

● £2.50 ● GODDMANS PD, 16 CONRAD CLOSE, MEIIR HAY ESTATE, LONGTON, STOKE-ON-TRENT, ST3 1SW £2.50 ● MEMORY: 512k ● PD

IN BRIEF: The most comprehensive boot program that's available for the ST, with options galore that even include a password system in the package. The disk also lets you play sampled sounds and redefine the function

keys without having to exit the desktop and run the configuration program. It's so incredibly easy to install that anyone, even with no prior knowledge of the Atari, could do it - just by loading the disk up as normal. This disk has almost everything for the Atari

This disk has almost everything for the Atari user, new or expert. It performs over 10 functions, many of which are available as single utilities in their own right. There are quite a few alternative boot program, but this one looks set to beat all the rest by being the most commonly used.

ST REVIEW COMMENT: "Why pay out for individual disks when you can get many of the most valuable utilities on a compilation such as this?"

0000

#### FIND

● £2.50 + P&P ● WIZARD PD, 178 WAVERLY ROAD, READING, BERKS, RG3 2PZ ● MEMORY: 512K ● PD

IN BRIEF: This package does exactly what it suggests: locates and retrieves files. It's very easy to use. Click on the file and a dialogue box will appear; select the drives you wish to search, execute, and your file will be found. Quick and easy, it fulfils its purpose efficiently and with no fuss: it will be invaluable to long-time hard drive users who realise it's time to tidy their files.

Apart from the main file finding function there are a quite a few extras to be used as well. The program also doubles as a disk cataloguer, for example. The latest version of Find also includes an option box located below the drive selectors, which provides a menu of commands for customising your files. You can also write protect files and update their dates and times.

ST REVIEW COMMENT: "There are lost of file finding utilities around, but this is one of the hest."

0000

#### **FIRST WORD PLUS**

● £2.50 + P&P ● WIZARD PD, 178 WAVERLY ROAD, READING, BERKS, NG3 2PZ ● MEMORY: 512K ● PD

IN BRIEF: A semi-professional word processing package that has all the features you could ever want for writing, editing or outputting any kind of written material. It's not a package for the uninitiated, however, and it's advisable to get a print-out of the instructions before you dive in.

Living up to its reputation, First Word Plus

Living up to its reputation. First Word Plus delivers extremely good results for minimum outlay. Using the MAKE 2 program you can design your own small graphic characters as well. The package only runs in Hi-Res, but can be used with the mono emulator supplied. The graphics are a bit limited, as you can't import pictures, but there's a selection of frames to load up, and you can input new text fonts if you wish, up to ten of which can be used on the screen simultaneously.


ST REVIEW COMMENT: "Excellent value for money. Don't spend hundreds of pounds on a full price flashy package without trying this first. What can you lose for £2.50?"

00000

# USE THE Using an ST is usually a solitary activity. But hooked into a modem, you can use your machine to talk to other enthusiasts worldwide TELESERVICE NOW

than many users realise. With the addition of one small piece of equipment and the right software, you can send messages and files down the telephone line to any other connected machine in the world.

This piece of equipment is a modulator/demodulator, or modem for short, and is connected to your ST via the RS-232 port. With the simple addition of some PD software you can connect to practically any machine, including an Apple, a PC,



A modem such as the one pictured here can put at your disposal a whole new world of programs and users.

or even that much maligned workhorse, the Spectrum.

Depending on the size of your wallet, there's a huge choice of modems. A lot of bulletin boards nowadays use HST modems at a price well into four figures – but you, of course, will not need to spend that much. A good second-hand modem will cost around

£50-100, but when buying a modem, either new or second-hand, remember to make sure cabling is included.

Don't forget, though, that it's not just a question of equipment costs. You don't need a special line to use a modem, but you are using the telephone system, and BT does like to grab its pound of flesh. The charges for a modem call are the same as those for a normal voice call, and BBS calls can be pretty lengthy.

#### WHAT STANDARD?

The most widely-used type of modem is a Hayes Standard or Hayes Compatible modem. Just as most printers are Epson compatible, most modems are Hayes compatible. Suffice to say that the first question to ask yourself when buying a modem is "Is it Hayes compatible?". If it isn't, then put it down and find one that is.

Now that we have found our standard, what speed do we want? Speeds start at 300baud and go up to 9600 and beyond. The greater the speed, the less time it takes to send or receive information - and the smaller the phone bill. Just to really confuse matters, these are often referred to in the form of V numbers, the European standards for modem speeds. But being told that a modem is Hayes compatible V.22bis means very little unless you know the standards. Most modems offer not only the quoted speeds, but all the lower speeds as

well. This can be incredibly useful.

- 1. V.21 = 300baud transmission speed/300baud receiving
- 2. V.23 = 75baud transmission speed/1200baud receiving
- 3. V.22 = 1200baud transmission speed/1200baud receiving
- 4. V.22bis = 2400baud transmission speed/2400baud receiving
- 5. V.32 = 9600baud transmission speed/9600baud receiving
- 6. HST = 450 baud transmission speed/14400baud receiving
- 7. V.32bis = 14400baud transmission speed/14400baud receiving

You may be offered a V.21 at a good price, but it could be a false economy as the time spent transmitting and receiving will cost a fortune. For most people, the minimum that's really practical is a V.22, and the ideal will be a V.22bis giving you a speed of 2400baud out and 2400 in. The last three in the chart above are not really neccessary unless you plan to spend a long time on the telephone. So, ideally, it looks as if we need a Hayes compatible V.22bis modem.

#### NOW WHAT?

Having selected your modem and made sure you have the correct cable, you are probably itching to try it out. Carefully unplug your ST and follow the installation manual to connect the modem correctly.

Next, you need some software to convert the computer output into something the modem can understand. There are many types in the public domain, ranging from the very basic to auto-everything (see box). Unfortunately, the software supplied with most modems is designed for the PC and is unlikely to work with the ST.

#### LOGGING ON

Now we're set up, let's look at what we can do with a modem. Well, the obvious thing is to pass messages and files to another modem-owning friend, but why stick to one-on-one? The whole idea of a modem is to help you expand your horizons.

This is what a bulletin board is all about. A bulletin board system (BBS) is generally set up by a fan of computer comms, and run from his or her home. This person, known as a sysop, runs the board for no profit, and in fact very often runs at a loss, but benefits by making many friends in the computer world. The fact that the board is run from home does not neccessarily mean that it is a sub-standard service. Most sysops, quite rightly, are very proud of the service they provide.

What you will find on a bulletin board is a set of areas or conferences that deal with a certain topic, such as general chat, sales and wants, adventure games, and so on. This is where you can leave messages for other users, either privately, or open to all. You will also find areas where you can download and upload software, and even where you can send electronic mail (E-Mail) to another user. Unlike general messages, E-Mail is totally private and can only be read by the person you have sent it to.

You will also find on all boards the option to 'Page the Sysop'. If ever you have a problem, or don't understand something, then use this option and the sysop, if he's around, will come on line and speak to you directly via the modem.

Now that you have a modem, know what a bulletin board is, and are ready, let's go and call a board. Set the speed of your modem to the highest baud rate possible, set configuration to word length of eight bits, no parity, and 1 stop bit (8N1), and go into terminal mode.

#### SOFTWARE

Most comms software is available through the public domain. You may find these brief notes a useful introduction to some of the more popular

FLYING START This is, as the title suggests, software designed to give you a flying start in the world of comms. This particular package is for use on viewdata boards, which are 7E1, and similar in appearance to teletext. Following the demise of Micronet, there are very few viewdata boards around and therefore this package is not really an essential part of your collection.

**VANTERM** A very old and established package that is also moderately easy to use and rather nice to look at. The setting is done from drop-down menus with X and Y modem protocols supported.

UNITERM This is similar to Vanterm, but includes features missing from it, such as text editing. Easy to use, and very reliable, this is an ideal package for the first-time user.

**HAGTERM V3** This is similar to those above, but adds the ability to extend modem protocols, create text files and save to disk. This is a very nice, comfortable package to use.

FZT Freeze Dried Terminal. This is a shareware package that is very widely used – and widely praised. It will let you do almost anything you could wish while on-line. Mouse-driven, and extremely user-friendly, it seems to take the best of all the above packages and combine them to make what we consider to be the ultimate comms package.

#### BULLETIN BOARDS' CODE OF CONDUCT

There are a number of important rules and conventions to follow when using a Bulletin Board.

- Always fill in the registration pages correctly and truthfully.
- Try to leave or respond to messages every time you log on.
- Avoid using bad language or messages that may cause offence.
- Do not 'trough' a board (ie, log on, download everything and log off)
- Never just drop your carrier always log off properly

Now test that the modem is ready by typing AT <Return>. AT is the Hayes command for Attention, which means a command is about to follow. You should now see the modem report OK, which means everything is fine.

Now, let's access a board. The example that follows is for the Hotel BBS in Rochester, Kent, but

if you know the number of another one in your area, then use that number. There will be a short list of recommended boards at the end of this article.

Type in ATD 0634831389 All being well, the modern will now be clicking and purring. By typing the above instruction, you have alerted the modern to a command coming (AT), told it to dial (D), and given the phone number to call: in this example, the number of the Hotel BBS in Rochester, Kent.

Providing the number is not engaged, the phone at the other end will ring, and on being answered you'll hear (if your modem has a speaker) a short high pitched whistle.

This is a sound sent out by your modem to the modem at the bulletin board. What it's saying is "Hi, I wish to communicate with you. I'm running at a speed of XX and set to 8N1".

This will be followed by a very short squeal from the other end which is "Hi, I have matched speeds with you and am now alerting the software so that your user can see what is happening". The next thing you'll see is a welcome screen, followed by some prompts for your input.

#### LOG-IN

Log-in routines vary from one BBS to another, but In this case you'll be asked to enter your name, or 0 if you are a new user. This is known as the "Log On Sequence". As a new user, you will be asked a brief series of questions, such as name and phone number.

You will also at some stage be asked for a password. This is extremely important. The password is to make sure that nobody else can log on in your name, so don't forget it, or pass it around. The only people ever to see your password should be you and the sysop.

Now that you are on-line, follow prompts and menus to discover the wonderful world that has just opened up to you. If you get stuck, remember that on each menu there is a help command, and most sysops will be only too happy to offer assistance.

#### **HOTEL BBS**

As we have logged on to the Hotel BBS, we may as well have a look at it in more detail. Hotel is networked via Nest, Mystic Net and Fido to boards all around the world. The system is run on a 2.5Mb STFM with a Miracom HST modem and a large hard drive.

The first time you log on to Hotel, you will be restricted to the local area, where you can leave messages to people that log on locally. If you want to see the messages from overseas and reply to them, make sure you fill out the registration correctly and leave at least one message, then log off using the command G from any prompt. Wait half an hour and if you have done everything correctly the system will upgrade your access levels.

Now you can ring back and explore the other message bases, play the online game, **Space Empire Elite**, or even talk to ST Review.

#### RECOMMENDED BOARDS

All the following boards have networking facilities, so everything you leave on them will also appear on all the other boards in this list

SYSOP

also	appear	on al	the o	ther	boards	in	this list	

NUMBER
0236 747393
0252 341751
061 928 8801
0494 728094
0296 398166
0296 770454
0324 840868
0282 817379
041 880 7845
0256 768331
0424 83654
0232 768163
0482 870919
021 430 3764
021 441 1801
021 552 9839
021 788 1751
0253 57941
0258 455117
0204 596245
0202 5327801
0274 481363
0274 547006
0273 571457
0273 600996
0272 572322
081 678 6087
0444 870559
0282 23960
0249 817704
0222 66907
0228 26478
091 388 3078

# Dregal BBS Super Shot 2001 Storehouse Bits The Gourmet Roys Realm The SMC Opus Random Access Scottish Opus BAS Opus Shareware Librar Yukon Hol Fido At Odyssey The Magic Castle Barney's Rubble The Cult Faint Breeze Blackpool opus Blandford BBS Time Tunnel The Co-Ops Strange Daze Magnum BBS Csibb On the Beach Noah's BBS Rock Of Gibraltar Accent The Saturn BB The Pheonix Public House BB Scorrions Nest

Aldrie Aldershot Altrincham Amersham, Bucks Aylesbury, Bucks Aylesbury, Bucks Banknock Barnoldswick Barrhead Basingstoke Bettle Belfast Beverley Birmingham Birmingha	LOCATION
Altrincham Amersham, Bucks Aylesbury, Bucks Aylesbury, Bucks Barnoldswick Barnoldswick Barrhead Basingstoke Battle Belfast Beverley Birmingham	Aldrie
Amersham, Bucks Aylesbury, Bucks Aylesbury, Bucks Banknock Barnoldswick Barrhead Basingstoke Battle Belfast Beverley Birmingham Birm	Aldershot
Aylesbury, Bucks Aylesbury, Bucks Banknock Barnoldswick Barrhead Basingstoke Bettle Belfast Beverley Birmingham Birmingham Birmingham Birmingham Blackpool Blandford Bolton Bournemouth Bredford Brighton Brighton Brighton Bristol Brixton Burgess Hill Burnley Lancs Calne Cardiff Carlisle	Altrincham
Aylesbury, Bucks Banknock Barnoldswick Barrhead Basingstoke Bettle Belfast Beverley Birmingham Birmingham Birmingham Birmingham Blackpool Blandford Bolton Bournemouth Bradford Brighton Brighton Brighton Brighton Brighton Brighton Brighton Brighton Brighton Cardiff Carlisle	Amersham, Bucks
Banknock Barnoldswick Barrhead Basingstoke Battle Belfast Beyerley Birmingham Birmingham Birmingham Birmingham Biackpool Blandford Bolton Bournemouth Bradford Brighton Cardiff Carlisle	Aylesbury, Bucks
Barnoldswick Barrhead Basingstoke Battle Belfast Beverley Birmingham Birmingham Birmingham Birmingham Birmingham Biackpool Blandford Bolton Bournemouth Bredford Brighton Brighton Brighton Brighton Bristol Brixton Burgess Hill Burnley Lancs Calne Cardiff Carlisle	
Barrhead Basingstoke Battle Belfast Beverley Birmingham Birmingham Birmingham Birmingham Birmingham Biackpool Blandford Bolton Bournemouth Bradford Bradford Brighton Brighton Brighton Bristol Brixton Burgess Hill Burnley Lancs Calne Cardiff Carlisle	Banknock
Basingstoke Battle Belfast Beverley Birmingham Birmingham Birmingham Birmingham Birmingham Birmingham Birmingham Birmingham Bounded Bolton Bournemouth Bradford Bradford Brighton Brighton Brighton Brighton Brighton Brighton Brighton Brighton Cardiff Carlisle	Barnoldswick
Battle Belfast Beverley Birmingham Bouton Bouton Bournemouth Bradford Bradford Bradford Brighton Brighton Brighton Brighton Brighton Brighton Brighton Burgess Hill Burnley Lancs Calne Cardiff Carlisle	Barrhead
Belfast Beverley Birmingham Birmingham Birmingham Birmingham Birmingham Birmingham Birmingham Biackpool Blandford Bolton Bournemouth Bradford Bradford Bradford Brighton Brighton Brighton Bristol Brixton Burgess Hill Burnley Lancs Calne Cardiff Carlisle	Basingstoke
Beverley Birmingham Birmingham Birmingham Birmingham Biackpool Blandford Bolton Bournemouth Bradford Brighton Brighton Brighton Bristol Brixton Burgess Hill Burnley Lancs Calne Cardiff Carlisle	Battle
Birmingham Birmingham Birmingham Birmingham Blackpool Blandford Bolton Bournemouth Bradford Brighton Brighton Bristol Brixton Burgess Hill Burnley Lancs Calne Cardiff	Belfast
Birmingham Birmingham Birmingham Blackpool Blandford Bolton Bournemouth Bradford Brighton Brighton Brighton Bristol Brixton Burgess Hill Burnley Lancs Calne Cardiff Carlisle	Beverley
Birmingham Birmingham Birmingham Blackpool Blandford Bolton Bournemouth Bradford Brighton Brighton Bristol Brixton Burgess Hill Burnley Lancs Calne Cardiff Carlisle	Birmingham
Birmingham Blackpool Blandford Bolton Bournemouth Bradford Brighton Brighton Bristol Brixton Burgess Hill Burnley Lancs Caine Cardiff Carlisle	Birmingham
Blackpool Blandford Bolton Bournemouth Bradford Brighton Brighton Bristol Brixton Burgess Hill Burnley Lancs Caine Cardiff Carlisle	Birmingham
Blandford Bolton Bournemouth Bredford Bradford Brighton Brighton Bristol Brixton Burgess Hill Burnley Lancs Caine Cardiff Carlisle	Birmingham
Bolton Bournemouth Bradford Bradford Brighton Brighton Bristol Brixton Burgess Hill Burnley Lancs Calne Cardiff Carlisle	Blackpool
Bournemouth Bradford Bradford Brighton Brighton Bristol Brixton Burgess Hill Burnley Lancs Calne Cardiff Carlisle	Blandford
Bradford Bradford Brighton Brighton Bristol Brixton Burgess Hill Burnley Lancs Calne Cardiff Carlisle	Bolton
Bradford Brighton Brighton Bristol Brixton Burgess Hill Burnley Lancs Calne Cardiff Carlisle	Bournemouth
Brighton Brighton Bristol Brixton Burgess Hill Burnley Lancs Calne Cardiff Carlisle	Bradford
Brighton Bristol Brixton Burgess Hill Burnley Lancs Calne Cardiff Carlisle	Bradford
Bristol Brixton Burgess Hill Burnley Lancs Calne Cardiff Carlisle	Brighton
Brixton Burgess Hill Burnley Lancs Calne Cardiff Carlisle	Brighton
Burgess Hill Burnley Lancs Calne Cardiff Carlisle	Bristol
Burnley Lancs Calne Cardiff Carlisle	Brixton
Burnley Lancs Calne Cardiff Carlisle	Burgess Hill
Caine Cardiff Carlisle	
Carlisle	
	Cardiff
Chester Le Street	Carlisle
	Chester Le Street

Mark Anderson	960
iraham Lawrence	240
hris Gottlieb	960
ain Phillips	240
David Barnes	960
loger Hutchings	960
lashad Aslam	960
eith Whiteley	960
Onald Whannell	960
Graham Butler	960
fince Apps	960
Mark Kerr	960
ames Willmott	240
Aick Coleman	240
on Morby	240
lason Reeves	240
lorman Molineux	240
an Ingleby	240
Bob Weeks	240
Dave Roocroft	960
lohn Mileham	240
lohn Poltorak	960
eyop Troy	240
Mark Eaton	240
Marc Bowden	960
Bob Voisey	240
Paul Bonifacio	960
ligel Hewitt	240
hom White	240
Ade Truelove	960
Stephen Ogbourne	960
	960
lackie Sturees	960
Phil Clifford	240
	960

9600 (HST/V32/V42/V42B)
2400
9600 (HST)
2400
9600 (HST/V32/V42/V428)
9600 (HST)
9600 (HST)
9600 (HST)
9600 (HST)
9600 (V32/V42/V42B)
9600 (HST)
9600 (HST/V32/V32B/V42/V42B)
2400
2400
2400
2400
2400
2400
2400
9600 (HST/ V32)
2400
9600 (HST)
2400
2400
9600 (HST)
2400
9600 (HST/V32/V42/V42B)
2400
2400
9600 (HST)
9600 (HST)
9600 (HST)
9600 (HST)
2400

MAX SPEED

NUMBER	NAME	LOCATION	SYSON	MAX SPEED
0892 667091	PDSL	Crowborough	Neil Blaber	9600 (HST/V32)
08656 5190	DTP User	Croydon	Steve Dick	9600 (HST/V32)
0846 693067	Quasser	Dromore	Dave Bryne	9600
0 711047	Trinity College	Dublin	David Doyle	9600 (HST)
021 717 0455 021 717 0454	Apricot Tech Sup Apricot Tech Sup	Edgbaston Edgbaston	John Krzesinski John Krzesinski	9600 (HST) 9600 (HST/V32/V42)
021 717 0453	Apricot Tech Sup	Edgbaston	John Krzesinski	9600
0392 412370	The Lost Arc	Exeter	Helen Rogers	2400
0392 45 384	Night Hawk	Fareham	Robert Leach	2400
0367 242674	Trinity 2	Faringdon	Andrew Bessant	2400
0795 530961 0795 538357	Chancellors Den Dataserve Sys BBS	Faversham, Kent Faversham, Kent	Denis Benett Graham Jenkins	9600 (HST/V32/V32B/V42/V42B) 2400
0795 538359	Chancellors Den	Faversham, Kent	Denis Benett	9600 (HST/V32)
0202 873911	The Abbey	Ferndown	Chris Durham	9600 (HST/V32/V32b/V42/V42B)
0252 626233	BOOB BB	Fleet, Hampshire	Jeremy Browne	9600 (HST/V32)
0452 330238	Atlantis1	Gloucester	Alan Walker	9600
0452 330244 0274 851027	Atlantis2 More Sum Wine	Glouceste Gomersal	Alan Walker Nigel Beaumont	9600 (HST) 9600 (V32)
0343 830315	Moray BBS	Gordonstoun	Mark Parlour	-2400
0323 844455	Excalibur's Edge	Hailsham	Mike Atkinson	2400
0422 381154	Style QBBS	Halifax	John Carolin	9600 (V32)
0706 832437	P & P Distribution	Haslingdon	Stephen Mitchener	2400
0273 846504	Diamond Opus	Hassocks	Paul Hughes	9600 (HDST)
0424 433816 0424 853361	North Of Archemez Piston Popper's UK	Hastings Hastings	Steve Anderson: Peter Burnett	2400 9600 (HST V32 V42 V42B)
0707 263695	Torture Chamber	Hatfield	Steven Gee	2400
0865 64958	DDLG ACE Centre	Headington	David Colven	2400
0434 606639	Log On In Tynedale	Hexham	John Rawson	9600 (HST)
0434 608324	The Dog House	Hexham	lan Dodd	9600 (HST/V32)
0628 810889	Mirror Info. Ex. Summer Wine	High Wycombe Huddersfield	Lee Evans Chris Townsend	2400 9600(HST)
0484 653234 0480 406261	Byte Brothers	Huntingdon	Ritchie Dakin	2400
0473 232540	MiracomTechSup	Ipswich	Paul Garrett	9600 (HST/V32/V42)
0536 414151	The Pegesus Connection	Kettering	Gary Marden	2400
0536 725180	Publisher's Paradise	Kettering	John Wilson	9600 (HST)
0553 761290	West Norfolk (10pm-7am) Forum 88	Kings Lynn	Chris O'Shea Frederick Brown	2400 2400
0482 805225 0524 752245	The End Zone	Kingston Lancaster	Adam Purnell	9600 (HST/V32)
0732 845338	Pacific Lightning	Larksfield Kent	Colin Spice	9600 (HST/V42/V42B)
051 236 3105	Ps&Qs Tel	Liverpool	Alan Smith	2400
051 270 1635	Kelsha BBS	Liverpool	Ken Dalton	2400
051 428 8924	Liverpool Int. Mailbox	Liverpool	Peter Tootill Bill Phillip	9600 (V32) 9600 (V32)
051 734 5817 051 931 4271	Graykarn Tech Support Grin!	Liverpool Liverpool	Ben Goodwin	9600 (V32/V42/V42B)
0924 411109	The Wine Rack	Liverseage	Ron Brookes	9600 (HST/V32)
071 409 7597	Conner BBS	London	Eddie Seymour	9600 (HST/V32)
071 537 9854	The Docklands Project	London	John Clift	2400
071 580 1690	Polynet SNC	London	Eileen McCabe	9600 (HST)
071 608 1899 071 824 8863	GnFido Wino's Bar Line 1	London London	Mike Jenson Andrew Brown	9600 (V32) 9600
071 730 5145	Wino's Bar line 2	London	Andrew Brown	2400
071 962 1238	The Hoovers Retreat	London	Frank Toohey	2400
071 976 6807	Nite Life	London	Neil Jelley	2400
081 207 2989	Dark Crystal	London	Phil Day	9600 (HST) 9600 (HST)
081 395 8372 081 566 5393	The Domain BBS Paradigmus Maximus	London London	David Boardman John Taylor	9600 (HST)
081 748 0974	London Guest House BBS	London	Richard Pike	2400
081 905 5176	Poptel	London	Josh Greifer	9600 (V42B)
081 984 1522	the Stateside Link BBS	London	Brian Willis	9600 (V32 V42)
0502 518274	Disabled Data Link BBS	Lowestoft	Cliff Jones	2400 9600 (HST/V42/V42B)
0829 782676 0204 364319	The Power House Post Box	Malpas Manchester	Edward Hobson Graham Stephens	9600 (N32)
061 434 9907	D.I.E.	Manchester	Si Thornton	9600 (HST/V32)
061 707 20-08	Dead On Arrival	Manchester	Christopher Seeley	2400
061 748 3855	The Sphinx	Manchester	Lorna Price	2400
061 792 0260	Aspects	Manchester	Dave Gorski	2400
061 832 1961 0858 466594	The Co-Op Manchester Aureal	Manchester Mkt. Harborough	Frank Dent Eddy Ralphson	2400 9600 (HST/V42)
0642 232142	Middlesborough Social Ser		Tom Lamb	2400
0895 272021	Software Madness BBS	Middlesex	Gary Weston	2400
0594 544865	Scottish Wildcat	Montrose	James O'Hara	9600 (HST)
0509 620442	Pagemaker User	Mountsorrel	Gill Foster	9600 (HST)
0282 698380 0635 248622	Look Northwest Teminator BBS	Nelson Lancs Newbury	Neil Metcalfe Neil Boffin	2400 9600 (V32)
0000 240022	Carrindon DDS	(ACCOUNT)		

163 815 [155]         Track 82 Nat 81         Norwich UK         Les Partner         9600 (HST)           35 627 0630         Olchingh Access Centre         Ordham         Wayne Winterbottom         2400           36 627 0630         Olchingh Access Centre         Ordham         Wayne Winterbottom         2400           368 63939         Doily Information         Oxford         Simon Barber         9600 (MST)           165 7864-50         RM Support BBS         Oxford         Dis Garfield Middleton         9600 (MST)           165 7864-50         The Castill Eden BBS         Peterlee         Andrew Lackenby         9600 (MST)           10 518 1058         The Castill Eden BBS         Peterlee         Andrew Lackenby         9600 (MST)           10 518 1058         The Castill Eden BBS         Peterlee         Andrew Lackenby         9600 (MST)           10 518 1058         The Castill Eden BBS         Peterlee         Andrew Lackenby         9600 (MST)           10 518 1058         The Castill Eden BBS         Peterlee         Andrew Lackenby         9600 (MST)           10 58 59599         Castling BBS         Peterley         John Timmis         9600 (MST)           96 68814         Sompare Salloweigh In Proceed Salloweigh In Andrew Eaves         9600 (MST)           96 6881	NUMBER	NAME	LOCATION	SYSOP	MAX SPEED
15.2 St. 15.1   Test 28. Shaw St.   Novelich UK   Les Partier   9600 (HST)	63571324	Eddies BBs	Newbury	Eddie Seymour	2400
10.245/15/15	953 851351				
31 827 05:00 **Olcham Access Centre         Olcham         Wayne Winterbottom         200           389 627095 **Down Information         On Organization         Barry Freeman         2400           185 53939 **P**         Daily Information         Oxford         Simon Barber         9500 (V32)V42/V42B)           185 83937 **N. G.M.         Oxford         Nik Garfield-Micdicton         9500 (HST)           102 800305 **Fourth Dimension**         Poole         Wayne Weedon         2400           109 75 74895 **Information**         Poole Wayne Weedon         2400           109 83 8390 **Information**         Color Market         9600 (HST)           10 83 8300 **Information**         Present         Color Market         9600 (HST)           10 83 8300 **Information**         Present         Color Adams         9600 (HST)           10 83 831 80 **Information**         Present         Color Adams         2400           10 83 831 80	602 476175				
889 523996 / Fox Din BBS         Opin grid on Barry Freeman         2400           985 523996 / BRJ Surpoint BBS         Oxford         Divid Taylor         2400           985 623996 / BRJ Surpoint BBS         Oxford         Divid Taylor         2400           985 623996 / BRJ Surpoint BBS         Oxford         Nik Garfield-Middleton         98000 (HST)           985 623927 / BRJ Surpoint BBS         Paterlee         Andrew Luckenby         98000 (HST)           905 754881 / BRJ Surpoint BBS         Paterlee         Andrew Luckenby         9900 (HST)           905 754881 / BRJ Surpoint BBS         Paterlee         Andrew Luckenby         2400           905 754881 / BRJ Surpoint BBS         Paterlee         Andrew Luckenby         2400           905 873434 / BRJ Surpoint BBS         Paterlee Bastone         George Corder         1200           98 835930 / BRJ Surpoint BBS         Paterlee Bastone         Andrew Bastone         9900 (HST)           97 788627 / BRJ Surpoint BBS         Paterlee Bastone         Andrew Bastone         9900 (HST)           97 788627 / BRJ Surpoint BBS         Paterlee Bastone         Andrew Bastone         9900 (HST)           97 788627 / BRJ Surpoint BBS         Bechalter         Bulletin BBS         4000 (HST)           97 788627 / BRJ Surpoint BBS         Bulletin BBS					
185 63999		Fox's Den BBS			
185/1964.30   RIS Support BBS					
156.582872					
15   18   1056   The Cashe Efen BBS   Potenties   Andrew Lackersby   9600 (HST)					
200   200					
25   25   25   25   25   25   25   25					
172-862875    Crazy   Tiss.Third   Prince Risborough   Prince Ri					
986 688148					
98 6981813	THE RESIDENCE OF THE PARTY OF T				
17.7850207   Foliotic   Folioti					
1,989,0202  Oljafe old-hause School  Richmond   Mike Burloigh   2400   08.38833  Fin Cas Lump   Rochdele   Ian Strachan   9600 (HSTV32)   02,689,086   Tequina Storrigh   Rochester   Paul Boukes   9600 (HSTV32)   03,831,989   The Hotel (ESS   Rochester   Rit Watson   9600 (HSTV32)   04,729,21   Disual C   Sheffeld   Phil Green   2400   05,847,345   FU Conhected (BBS   Slough   Chris Norris   2400   05,947,345   FU Conhected (BBS   Slough   Chris Norris   2400   05,947,345   FU Conhected (BBS   Slough   Chris Norris   2400   07,948,200   Demo Factory   SouthBorough   Ian Mugandge   9600 (HSTV32)   07,729,300   Adultamic Save   Southend On Son   Time Colors   9600 (HSTV32)   07,729,300   Adultamic Save   Southend On Son   Time Colors   9600 (HSTV32)   07,729,301   Telefantory   String   Guthere Wernham   9600   07,842,942,943   Sovery Seas, Maximus   Stockport   Daron Browood   9600 (HSTV32)   07,942,943   Log On The Water   Stockport   Daron Browood   9600 (HSTV32)   07,942,949   Log On The Water   Stockport   Daron Browood   9600 (HSTV32)   07,943,944,947,945   Log On The Water   Stockport   Daron Browood   9600 (HSTV32)   07,944,947,945   Log On The Water   Stockport   Daron Browood   9600 (HSTV32)   07,944,947,945   Log On The Water   Stockport   Daron Browood   9600 (HSTV32)   07,944,947,945   Log On The Water   Stockport   Daron Browood   9600 (HSTV32)   07,944,947,945   Log On The Water   Stockport   Daron Browood   9600 (HSTV32)   07,944,947,945   Log On The Water   Stockport   Daron Browood   9600 (HSTV32)   07,944,949,949,949,949,949,949,949,949,94	CONTRACTOR AND ADDRESS OF AN ADDRESS OF A ADDRESS OF				
106 5333    Fine Sink Lumps					
23 p88686   Toguila Surrisi    Rochester   Paul Boakes   9600 (HST/V32)					
234 8316389   Jinc   Fotole   BES   Rochester   Kit Walson   9800 (HSTV32)   AUR   228   214   24055   TABS Opus   Salisbury   John Stephenson   9800 (HSTV32)					
124 14865					
49,798921   Disu PÉ					
195 42541   Sittingbourne Co-Op   Sittingbourne   Phillip Cloments   2400					
1795-2906					
17.05-2966   Acadimics   Solihull   John Kelly   9600 (HST)					
1892.518304   Damie Factory   SouthBorough   In Mugridge   9600 (HST/V32)   9607 (HST V32)   9607 (HST V32)   9607 (HST V32)   9609 (HST V32					
Southered On Sea					
1.429 803   Telefantasy   Sturing   Sutherie Wernham   9600   1.429 9803   Sturing   Sturing   Stockport   Daron Browood   9600   (HST/V32/V42/V42B)   1.442 6758   Sever, Seas, Maximus   Stockport   Vince Flocter   2400   1.429 360301   Tees For Two   Stockport   Vince Flocter   2400   1.429 360301   Tees For Two   Stockport   Vince Flocter   2400   1.429 360301   Tees For Two   Stockport   Vince Flocter   2400   1.429 360301   Tees For Two   Stockport   Vince Flocter   2400   1.429 360301   The Red Dwarf   Sutton Coldfield   Steve Pitt   2400   Vince Flocter   2400					
1429 9803   Stuh NeST Central   Stockport   Daron Brewood   9600 (HST/V32V42V42B)     1442 6758   Seven Soas-Maximus   Stockport   Vince Flexter   2400     1423 80301   Tees For Two   Stockton On Tees   Gordon Smith   2400     184 441929   Grystal Junction   Stourbridge   Bert Itsley   9600 (HST)     1549 2249   Log On The Water   Sunderland   Alan Myres   2400     1643 1015   Namber 42   Sutton Coldfield   Steve Pitt   2400     1643 1015   Namber 42   Sutton Surrey   Dave Arkley   2400     193 348029   State Of Shock   Swindon   Phillip Timm   2400     193 724195   Boars Nest   Swindon   Terry McBride   9600 (HST/V32)     152 841724   Silver Link   Telford   Phil Gadsby   9600 (HST/V32)     152 841724   Silver Link   Telford   Phil Gadsby   9600 (HST/V32)     153 860597   The Alchemist   Tetbury   Bob Henson   9600 (HST/V32)     143 13027129   3 Below Förum   Thamesmead   Dave Powell   9600 (HST/V32)     144 320812   Gollyl   Twyford Berks   Terry Robertson   9600 (HST/V32)     152 842 27   The Olive Grove   Tyneside   Peter Scargill   9600 (HST)     152 28 13477   Valholle   Wallasey   Bob Fraser   2400     154 250 27   The Music Studio   Warlasey   Bob Fraser   2400     154 250 28   The Publishing Shop   Tyneside   Roge Booth   2400     154 403040   The Music Studio   Warlasey   Bob Fraser   2400     154 26 3030   Paragon Suppart   Waterlooville   Andy Smith   9600 (HST/V32)     154 8976   Catwerzle BBS   Watford   Trever Riley   9600 (HST/V32)     154 89695   Catwerzle BBS   West Malling Kent   Mick Spice   9600 (HST/V32)     154 896331   The Sages Cave   West Mersea Essex   Peter Jowett   2400     154 89695   Fine Manor GBS   Wortester   Jim Richardson   2400 (MST)     155 8000   Wortle Panjey   Wooton Bassett   Steven Green   9600 (MST)     155 8000   Paris Panjers   Wooton Bassett   Steven Green   9600 (MST)   9600 (MST)     155 8000   Panjers   Wooton Bassett   Steven Green   9600 (MST)   9600 (MST)					
1442-6758   Seven Seas-Maximus   Stockport   Vince Flecter   2400     142 360301   Tens For Two   Stockborn On Tees   Gordon Smith   2400     143 44-14992   Grystal Junction   Stourbridge   Bart Ilsley   9600 (HST)     1549-2249   Log On The Water   Sunderland   Alan Myres   2400     1532-2617   The Red Dyvarf   Sutton Coldfield   Steve Pftt   2400     1643-1015   Namber 42   Sutton Surrey   Dave Arkley   2400     193 430029   State Of Shock   Swindon   Phillip Timm   2400     193 380287   Spark   Swindon   Steve Britt   9600 (HST/V32)     193 724195   Bears Nest   Swindon   Terry McBride   9600 (HST/V32)     193 724195   Bears Nest   Swindon   Terry McBride   9600 (HST/V32)     193 724195   Boars Nest   Telford   Phil Gadsby   9600 (HST/V32)     195 2641724   Silver Link   Telford   Phil Gadsby   9600 (HST/V32)     194 320812   Gallyl   Twyford Berks   Terry Robertson   9600 (HST)     194 320812   Gallyl   Twyford Berks   Terry Robertson   9600 (HST/V32/V42/V42B)     194 320812   Gallyl   Twyford Berks   Terry Robertson   9600 (HST/V32/V42/V42B)     194 320812   The Publishing Shop   Tyneside   Poter Scargill   9600 (HST)     195 15228   The Publishing Shop   Tyneside   Roger Booth   2400     195 264380   Bobs Baud   Wallosey   Bob Fraser   2400     195 264380   Transition   Warterlooville   Andy Smith   9600 (HST/V32/V42/V42B)     195 264380   Paraoon Support   Waterlooville   Andy Smith   9600 (HST/V32/V42/V42B)     195 264380   Paraoon Support   Waterlooville   Andy Smith   9600 (HST/V32/V42/V42B)     198 3876   Catwerzle BBS   Wortford   Trevor Riley   9600 (HST/V32/V42/V42B)     198 38358   The Sages Cave   West Mersea Essox   Poter Jowett   2400     199 384984   My Little Phaipey   Wortenson   Poter Jowett   2400     199 384984   My Little Phaipey   Wortenson   Poter Jowett   2400     199 384984   My Little Phaipey   Wortenson   Poter Jowett   2400     199 384984   My Little Phaipey   Wortenson   Poter Jowett   2400   Poter Jowett   2400   Poter Jowett   2400   Poter Jowett   2400   Poter Jowett   2400					
142 360301   Tees For Two   Stockton On Tees   Gordon Smith   2400     184 441929   Crystal Juriction   Stourbridge   Bart Itlsey   9600 (HST)     1649 2249   Log On The Water   Sunderland   Alan Myres   2400     1643 1015   Niember 42   Sutton Coldfield   Steve Pitt   2400     1643 1015   Niember 42   Sutton Surrey   Dava Arkiley   2400     193 430029   State Of Shock   Swindon   Phillip Timm   2400     193 430029   State Of Shock   Swindon   Steve Bemhardt   9600 (HST/32)     193 724195   Boars Nest   Swindon   Steve Bemhardt   9600 (HST/32)     192 261724   Silver Link   Telford   Phillip Gadsby   9600 (HST/32)     193 329137   The Alchemist   Tetbury   Bob Henson   9600 (HST)     194 1312 2123   3 Below Forum   Thamesmead   Dave Powell   9600 (HST/32)     194 228 0427   The Olive Grove   Tryneside   Peter Scargill   9600 (HST)     196 15228   The Publishing Shop   Tyneside   Roger Booth   2400     194 200707   Fuzzy Logic   Walderslade Kent   Phill Piddell   9600 (HST)     196 26 15228   The Publishing Shop   Tyneside   Roger Booth   2400     196 403904   The Music Studio   Warvick   Paul Urmston   9600 (HST/V32/V42/V42B)     197 26 1529   The Music Studio   Warvick   Paul Urmston   9600 (HST/V32/V42/V42B)     198 400707   Fuzzy Logic   Walderslade Kent   Phill Piddell   9600 (HST)     198 403904   The Music Studio   Warvick   Paul Urmston   9600 (HST/V32/V42/V42B)     198 403904   The Music Studio   Warvick   Paul Urmston   9600 (HST/V32/V42/V42B)     198 40700   World Of Cryton   Wells   Hugo Fiennes   9600 (HST/V32/V42/V42B)     198 40700   World Of Cryton   Wells   Hugo Fiennes   9600 (HST/V32/V42/V42B)     198 40700   World Of Cryton   Wells   Hugo Fiennes   9600 (HST/V32/V42/V42B)     199 40700   World Of Cryton   Wells   Hugo Fiennes   9600 (HST/V32/V42/V42B)     190 40700   World Of Cryton   Wells   Hugo Fiennes   9600 (HST/V32/V42/V42B)     190 40700   World Of Cryton   Wells   Hugo Fiennes   9600 (HST/V32/V42/V42B)     190 40700   World Of Cryton   Wells   World Milling Kent   Hugo Fiennes   960					
1549-2249					
1.549 2249					
1323 2617   The Red Dwarf   Sutton Coldfield   Steve Pitt   2400     1643 1015   Namber 42   Sutton Surrey   Dave Arkley   2400     93 430029   State Of Shock   Swindon   Phillip Timm   2400     93 430029   Spark   Spark   Swindon   Steve Bernhardt   9600 (HST/V32)     93 724195   Boars Nest   Swindon   Terry McBride   9600 (HST/V32)     95 2641724   Silver Link   Telford   Phill Gadsby   9600 (HST/V32)     96 504597   The Alchemist   Tetbury   Bob Henson   9600 (HST)     1312 2123   3 Below Fordm   Thamesmead   Dave Powell   9600 (HST)     134 320812   Golly!   Twyford Berks   Terry Robertson   9600 (HST)     128 0427   The Olive Grove   Tyneside   Peter Scargill   9600 (HST)     14 26 15228   The Publishing Shop   Tyneside   Roger Booth   2400     14 200707   Fizzy Logic   Walderslade Kent   Phil Piddell   9600 (HST)     16 38 0639   Bob's Baud   Wallasey   Bob Fraser   2400     16 403904   The Music Studio   Warwick   Paul Umston   9600 (HST/V32)     15 26 403904   The Music Studio   Warwick   Publishing Shop   Tyneside   Price Fraser   2400     16 48 9476   Catwegzle BBS   Watford   Trevor Riley   9600 (HST/V32)     17 28 94976   Catwegzle BBS   Watford   Trevor Riley   9600 (HST/V32)     18 94976   Chatterbox BBS   West Malling Kent   Mick Spice   9600 (HST/V32)     16 4262   Chilba City   Whitburn   David McIntosh   9600 (HST/V32)     17 4262   Chilba City   Whitburn   David McIntosh   9600 (HST/V32)     18 949355   The Sages Cave   West Mersea Essex   Peter Jezard   2400     19 44262   Chilba City   Whitburn   David McIntosh   9600 (HST)     19 38 99044   My Little Flashics   Wokingham   John Shepherd   2400     19 38 99044   My Little Flashics   Wokingham   John Shepherd   2400     19 38 99044   My Little Flashics   Worcester   Jim Richardson   2400     19 49060 (HST)   Jim Richardson   2400   John Shepherd   2400     19 38 99044   My Little Flashics   Worcester   Jim Richardson   2400   John Shepherd   2400					
1643 1015   Namber 42   Sutton Surrey   Dave Arkley   2400     93 430029   State Of Shock   Swindon   Phillip Timm   2400     93 430029   Spark   Swindon   Steve Bernhardt   9600 (HST/V32)     93 724195   Boars Nest   Swindon   Terry McBride   9600 (HST/V32)     92 641724   Silver Link   Telford   Phil Gadsby   9600 (HST/V32)     93 724195   Boars Nest   Swindon   Terry McBride   9600 (HST/V32)     94 641724   Silver Link   Telford   Phil Gadsby   9600 (HST/V32)     95 641724   Silver Link   Telford   Phil Gadsby   9600 (HST/V32)     95 64180   Paragon Support   Walderslade Kent   Peter Scargill   9600 (HST/V32)     96 65 64597   The Alchemist   Terbury   Bob Henson   9600 (HST/V32)     96 65 64597   The Alchemist   Terbury   Bob Henson   9600 (HST/V32)     96 7 7 8 8 8 8 8 8 8 8 8 8 8 8 8 8 8 8 8					
193 430029   State Of Shock   Swindon   Steve Bernhardt   9600 (HST/V32)   93 480287   Spark    Swindon   Steve Bernhardt   9600 (HST/V32)   93 724195   Boar's Nest   Swindon   Terry McBride   9600 (HST/V32)   962 641724   Silver Link   Telford   Phil Gadsby   9600 (HST/V32)V42/V428   965 54597   The Alchemist   Tetbury   Bob Henson   9600 (HST)   9600	1 323 2617	The Red Dwarf			
193 480287   Spark    Swindon   Steve Bernhardt   9600 (HST/V32)   93 724195   Boars Nest   Swindon   Terry McBride   9600 (HST/V32)   962 641724   Silver Link   Telford   Phil Gadsby   9600 (HST/V32)   9600					
193 724195   Boar's Nest   Swindon   Terry McBride   9600 (HST/V32)     194 195	93 430029	State Of Shock			
1626 841724   Silver Link	93 480287	Spark!	Swindon		
66 504597         The Alchemist         Tetbury         Bob Henson         9600 (HST)           1 312 2123         3 Below Forum         Thamesmead         Dave Powell         9600 (HST)/32/V42/V42B)           34 320812         Gollyl         Twyford Berks         Terry Robertson         9600 (HST)/32/V42/V42B)           1 228 0427         The Olive Grove         Tyneside         Peter Scargill         9600 (HST)           1 261 5228         The Publishing Shop         Tyneside         Roger Booth         2400           34 200707         Fuzzy Logic         Walderslade Kent         Phil Piddell         9600 (HST)           1 638 0639         Bob's Baud         Walderslade Kent         Phil Piddell         9600 (HST)           1 638 0639         Bob's Baud         Wallows         Wallows         Pace Feer Soargill         9600 (HST)           2 64 403904         The Music Studio         Warvick         Paul Urmston         2400           26 403904         The Music Studio         Warvick         Paul Urmston         9600 (HST/V32/V42/V42B)           2 5 264180         Paragon Support         Waterlooville         Andy Smith         9600 (HST/V32)           4 9 670030         World Of Gryton         Wells         Hugo Fiennes         9600 (HST/V32/V42/V42B)      <		Boar's Nest		Terry McBride	
1312*2123         3 Below Forum         Thamesmead         Dave Powell         9600 (HST/V32/V42/V42B)           34 320812         Gollyll         Twyford Berks         Terry Robertson         9600 (HST/V32/V42/V42B)           1 228 0427         The Olive Grove         Tyneside         Peter Scargill         9600 (HST)           1 261 5228         The Publishing Shop         Tyneside         Roger Booth         2400           34 200707         Fuzzy Logic         Walderslade Kent         Phil Piddell         9600 (HST)           1 638 0639         Bob's Baud         Wallosey         Bob Fraser         2400           22 231347         Valhalla         Walton On Thames         Ivar Feterson         2400           26 403904         The Music Studio         Warvick         Paul Urmston         9600 (HST/V32/V42/V42B)           05 264180         Paragon Support         Waterlooville         Andy Smith         9600 (HST/V32)           49 670030         World Of Gryton         Wells         Hugo Fiennes         9600 (HST/V32)           49 670030         World Of Gryton         Wells         Mick Spice         9600 (HST/V42/V42B)           32 870941         Chatterbox BBS         West Mersea Essex         Peter Jezard         2400           01 44262	52 641724	Silver Link	Telford	Phil Gadsby	9600 (HST/V32/V42/V42B)
Table   Tabl		The Alchemist	Tetbury	Bob Henson	
Taylord Berks   Terry Robertson   9600 (HST/V32/V42/V42B)   1228 0427   The Olive Grove   Tyneside   Peter Scargill   9600 (HST)   1261 5228   The Publishing Shop   Tyneside   Roger Booth   2400   34 200707   Fuzzy Logic   Walderslade Kent   Phil Piddell   9600 (HST)   1638 0639   Bobs Baud   Wallosey   Bob Fraser   2400   32 231347   Valhalla   Walton On Thames   Ivar Peterson   2400   2264 403904   The Music Studio   Warwick   Paul Urmston   9600 (HST/V32/V42/V42B)   1638 9476   Catweazle BBS   Watford   Trevor Riley   9600 (HST/V32)   1428 9476   Catweazle BBS   Watford   Trevor Riley   9600 (HST/V32)   1428 9476   Chatterbox BBS   West Malling Kent   Mick Spice   9600 (HST/V32/V42/V42B)   1638 85358   The Sages Cave   West Mersea Essex   Peter Jezard   2400   144262   Chilba City   Whitburn   David McIntosh   9600 (HST)   1428 91355   PMI Data Plastics   Wokingham   John Shepherd   2400   1938 49044   My Little Planey   Wooton Bassett   Steven Green   9600 (HST)   1600 (HS		3 Below Forum	Thamesmead		
## 1228 0427	34 320812		Twyford Berks	Terry Robertson	9600 (HST/V32/V42/V42B)
1 261 5228         The Publishing Shop         Tyneside         Roger Booth         2400           34 2007071         Fuzzy Logic         Walderslade Kent         Phil Piddell         9600 (HST)           1 638 0639         Bob's Baud         Walton On Thames         Ivar Peterson         2400           32 231347         Valhalla         Walton On Thames         Ivar Peterson         2400           26 403904         The Music Studio         Warwick         Paul Urmston         9600 (HST/V32/V42/V42B)           05 264180         Paragon Support         Waterlooville         Andy Smith         9600 (HST/V32)           1 428 9476         Catweazle BBS         Watford         Trevor Riley         9600 (HST/V32)           49 670030         World Of Gryton         Wells         Hugo Fiennes         9600 (HST/V32/V42/V42B)           32/870941         Chatterbox BBS         West Malling Kent         Mick Spice         9600 (HST/V32/V42/V42B)           06 385358         The Sages Cave         West Mersea Essex         Peter Jezard         2400           01 44262         Childa City         Whitburn         David McIntosh         9600 (HST)           80 863031         The Manor QBBS         Wintersow         Peter Jowett         2400           34 891355 <t< td=""><td></td><td></td><td>Tyneside</td><td>Peter Scargill</td><td></td></t<>			Tyneside	Peter Scargill	
1 638 0639       Bob's Baud       Wallasey       Bob Fraser       2400         32 231347       Valhalla       Walton On Thames Ivar Peterson       2400         26 403904       The Music Studio       Warwick       Paul Urmston       9600 (HST/V32/V42/V42B)         05 264180       Paragon Support       Waterlooville       Andy Smith       9600 (HST/V32)         1 428 9476       Catweazle BBS       Watford       Trevor Riley       9600 (HST/V32)         49 670030       World Of Gryton       Wells       Hugo Fiennes       9600 (HST/V32/V42/V42B)         32 870941       Chatterbox BBS       West Malling Kent       Mick Spice       9600 (HST/V42/V42B)         06 385358       The Sages Cave       West Mersea Essex       Peter Jezard       2400         01 44262       Chilba City       Whitburn       David McIntosh       9600 (HST)         80 863031       The Manor QBBS       Wintersow       Peter Jowett       2400         34 891355       PMI Data Plastics       Wokingham       John Shepherd       2400         93 849044       My Little Phoney       Wooton Bassett       Steven Green       9600 (HST)         05 613968       The Smallest BBS       Worcester       Jim Richardson       2400 (V42B)		The Publishing Shop	Tyneside	Roger Booth	2400
1638.0639   Bob's Baud   Wallasey   Bob Fraser   2400     32 231347	34 200707	Fuzzy Logic	Walderslade Kent	Phil Piddell	9600 (HST)
32 231347         Valhalla         Walton On Thames         Ivar Peterson         2400           26 403904         The Music Studio         Warwick         Paul Urmston         9600 (HST/V32/V42/V42B)           05 264180         Paragon Support         Waterlooville         Andy Smith         9600 (HST/V32)           1 428 9476         Catweazle BBS         Watford         Trevor Riley         9600 (HST/V32)           49 670030         World Of Gryton         Wells         Hugo Fiennes         9600 (HST/V32/V42/V42B)           32 870941         Chatterbox BBS         West Malling Kent         Mick Spice         9600 (HST/V42/V42B)           06 385358         The Sages Cave         West Mersea Essex         Peter Jezard         2400           01 44262         Chilba City         Whitburn         David McIntosh         9600 (HST)           80 863031         The Manor QBBS         Wintersow         Peter Jowett         2400           34 891355         PMI Data Plastics         Wokingham         John Shepherd         2400           93 849044         My Little Rhoney         Wooton Bassett         Steven Green         9600 (HST)           05 613968         The Smallest BBS         Worcester         Jim Richardson         2400 (V42B)			Wallasey	Bob Fraser	2400
126 403904   Fhe Music Studio   Warwick   Paul Urmston   9600 (HST/V32/V42/V42B)     105 264180   Paragon Support   Waterlooville   Andy Smith   9600 (HST/V32)     11 428 9476   Catweazle BBS   Watford   Trevor Riley   9600 (HST/V32)     12 49 670030   World Of Gryton   Wells   Hugo Fiennes   9600 (HST/V32/V42/V42B)     12 2 87,0941   Chatterbox BBS   West Malling Kent   Mick Spice   9600 (HST/V42/V42B)     106 385358   The Sages Cave   West Mersea Essex   Peter Jezard   2400     101 44262   Chilba City   Whitburn   David McIntosh   9600 (HST)     108 863031   The Manor QBBS   Wintersow   Peter Jowett   2400     12 4 891355   PMI Data Plastics   Wokingham   John Shepherd   2400     103 849044   My Little Phoney   Wooton Bassett   Steven Green   9600 (HST)     105 613968   The Smallest BBS   Worcester   Jim Richardson   2400 (V42B)			Walton On Thames	Ivar Peterson	2400
105 264180         Paragon Support         Waterlooville         Andy Smith         9600 (HST/V32)           11 428 9476         Catweazle BBS         Watford         Trevor Riley         9600 (HST/V32)           12 870941         Chatterbox BBS         West Malling Kent         Mick Spice         9600 (HST/V42/V42B)           106 385358         The Sages Cave         West Mersea Essex         Peter Jezard         2400           101 44262         Chilba City         Whitburn         David McIntosh         9600 (HST)           108 863031         The Manor QBBS         Wintersow         Peter Jowett         2400           103 849044         My Little Phoney         Wooton Bassett         Steven Green         9600 (HST)           105 613968         The Smallest BBS         Worcester         Jim Richardson         2400 (V42B)					9600 (HST/V32/V42/V42B)
1428 9476	05 264180				9600 (HST/V32)
49 670030         World Of Gryton         Wells         Hugo Fiennes         9600 (HST/V32/V42/V42B)           32 870941         Chatterbox BBS         West Malling Kent         Mick Spice         9600 (HST/V42/V42B)           06 385358         The Sages Cave         West Mersea Essex         Peter Jezard         2400           01 44262         Chilba City         Whitburn         David McIntosh         9600 (HST)           80 863031         The Manor QBBS         Wintersow         Peter Jowett         2400           34 891355         PMI Data Plastics         Wokingham         John Shepherd         2400           93 849044         My Little Phoney         Wooton Bassett         Steven Green         9600 (HST)           95 613968         The Smallest BBS         Worcester         Jim Richardson         2400 (V42B)					9600 (HST/V32)
32/870941         Chatterbox BBS         West Malling Kent         Mick Spice         9600 (HST/V42/V42B)           06/385358         The Sages Cave         West Mersea Essex         Peter Jezard         2400           01/44262         Chilba City         Whitburn         David McIntosh         9600 (HST)           80/863031         The Manor QBBS         Wintersow         Peter Jowett         2400           34/891355         PMI Data Plastics         Wokingham         John Shepherd         2400           93/849044         My Little Phoney         Wooton Bassett         Steven Green         9600 (HST)           05/613968         The Smallest BBS         Worcester         Jim Richardson         2400 (V42B)					
06 385358         The Sages Cave         West Mersea Essex         Peter Jezard         2400           01 44262         Chilba City         Whitburn         David McIntosh         9600 (HST)           80 863031         The Manor QBBS         Wintersow         Peter Jowett         2400           34 891356         PMI Data Plastics         Wokingham         John Shepherd         2400           93 849044         My Little Phoney         Wooton Bassett         Steven Green         9600 (HST)           05613968         The Smallest BBS         Worcester         Jim Richardson         2400 (V42B)					
D1 44262         Chilba City         Whitburn         David McIntosh         9600 (HST)           80 863031         The Manor QBBS         Wintersow         Peter Jowett         2400           34 891355         PMI Data Plastics         Wokingham         John Shepherd         2400           93 849044         My Little Phoney         Wooton Bassett         Steven Green         9600 (HST)           95 613968         The Smallest BBS         Worcester         Jim Richardson         2400 (V42B)					
80 863031       The Manor QBBS       Wintersow       Peter Jowett       2400         34 891355       PMI Data Plastics       Wokingham       John Shepherd       2400         93 849044       My Little Phoney       Wooton Bassett       Steven Green       9600 (HST)         05613968       The Smallest BBS       Worcester       Jim Richardson       2400 (V428)					
34 891355         PMI Data Plastics         Wokingham         John Shepherd         2400           93 849044         My Little Phoney         Wooton Bassett         Steven Green         9600 (HST)           05:613968         The Smallest BBS         Worcester         Jim Richardson         2400 (V42B)					
93 849044 My Little Phoney Wooton Bassett Steven Green 9600 (HST) 95 61 3968 The Smallest BBS Worcester Jim Richardson 2400 (V42B)					
05:613968 The Smallest BBS Worcester Jim Richardson 2400 (V42B)					
	Name of the Owner				
GROWING STREET					
	079758	SIA SUBSTITUTE			

send your details to: ST Review Comms Listing, Priory Court, 30-32 Farringdon Lane, London EC1R 3AU, or E-Mail it to ST Review at The Hotel BBS on (0634) 831 389, Monday to Saturday.

# ASKTHEEXPERTS

Problems with your printing? Modem manky? Not quite sure if that bit of hardware will fit your machine? Fear not, the ST Review panel of experts are here to help the hopeful by giving straightforward advice...

#### DRIVIN' PROBLEMS

I recently installed an internal drive in my 520 STFM, alongside an external B drive from Cumana. While the new drive is working beautifully, I am now having problems with the external B drive, in that it will only read single sided disks. What is the problem?

Charles Peters, Tripton Way, Norfolk

An expert writes...

Cumana has a reputation as one of the best drive manufacturers around, but in this case we're afraid it's the Cumana drive that's at fault. The problem is caused by a lack of proper line drivers between the ST's sound chip - which doubles as a floppy disk controller - and the floppy disk drives.

According to Cumana, the problem only occurs with drives produced before September 1989, which is when the company became aware of the incompatibility. And the good news is that for £10 plus VAT and carriage, Cumana will modify the drive. If you think you can handle it yourself, the answer is to remove the resistor connected to the side select line on the external drive and replace it with a 10-kilo-Ohm resistor.

#### LAME GAME

I recently bought a games disk which I think must be damaged. When I try and open it from the Desktop, the screen shows "O bytes free in 0 items". Does this mean I've been sent a faulty disk, and will the company replace

Pete Flowers, Rhinshaw St, Boulton

An expert writes... The chances are, there's nothing wrong with the disk at all. A lot of games disks don't have a standard ST directory, so there's no list of files when you open the window. You should find it will load and run automatically if you press the reset

button at the rear.

#### PRINTER CONNECTION

After recently buying a PC with EGA monitor, I've been wondering if there's any way of connecting the monitor to my STE. I've tried connecting it directly, via a 13-pin monitor plug, but can't get it to work. Do I need a graphics card?

Mr R.C. Lipton, Bromsgrove.

An expert writes... Unfortunately, it just can't be done, with or without an EGA graphics card. EGA, or enhanced graphics array, is purely a PC standard. You actually run a risk of damaging your STE if you try.

#### ON THE BOX

How do I connect my STE to a TV/monitor? The monitor has a seven-pin plug. The manual lists these pins as 1: red input, 2: green input, 3: blue input, 4: sync input (negative), 5: earth, 6: audio input, and 7: not connected.

Anthony Gotleib, The Triangle, Poulton.

An expert writes...

The 13 pins in the monitor port of the ST are listed in the manual. Pin 7 corresponds to red, pin 6 to green, pin 10 to blue, and 13 to earth. Pin 1 is audio out, and should be connected to the monitor's audio input.

You then need to connect the ST's two sync pint to make a composite signal: you do this by adding a 4,700 Ohm in-line resistor to each of the ST's sync output pins, joining them together, and them connecting to the monitor's sync input pin.

#### **DUFF LINKS**

How do I connect two STs together to play two-person games?

P.N. Lec, Leicestershire.

An expert writes... It's actually very straightforward, as long as you've got the right sort of cable linking the modem ports of the two

machines (you'll find these, labelled Modem, on the back right hand side of the machine). You can't use a normal serial cable, because these are designed for sending data only, for example to a printer. To play two-person games, you need a null modem cable, which will transmit data through the 'send' channel of the first ST into the 'receive' channel of the second machine. You'll be able to get one fairly cheaply from any computer shop. And if you want the complete guide to computer link-up games then why not read all about it in the special feature in next month's ST Review?

#### **EASY MONEY**

My Epson printer won't print pound signs. Why not? Luke Maddings, Redditch, West Mids.

An expert writes...

The complicated way to get the pound sign to print is to edit your printer config file. But you should find that if you just replace the pound sign in documents with the hash sign, it will print as a pound sign.

#### **FOLDER HOLDER**

What is an \AUTO folder, and how do I create one? Vikki Vale, Hastings.

An expert writes...

The Auto folder allows your ST to configure itself automatically when you start the machine up or reset it. What this means is that you can automatically run programs or install utilities into memory before the Desktop appears. Remember, though, that you should only do this with programs designed for the Auto folder, as many programs depend on TOS and GEM being fully initialised.

Creating an Auto folder is just like creating any other folder: just go into the root directory of your boot disk, choose the 'Create Folder' or 'New Folder' option, and name it Auto. TURNING JAPANESE

The Desktop seems to give

172

## ANSWERS

If you have any problems with software or hardware then just drop us a line at Ask the Experts, ST Review Priory Court, Farringdon Lane, London EC1R 3AU. We can't guarentee to answer all questions but we'll certainly answer as many of your queries as possible. If you want a personal reply please enclose a stamped, addressed envelope.

me the option of printing document files directly by double-clicking on the file and choosing Print from the dialogue box. But nearly every time I try this, I get a load of gobbledygook in the printout. Why?

N.T. Peters, Hoddeston, Herts.

An expert writes...
The garbage you're seeing is the formatting codes. You can only print a word processed document from within the word processor because only the word processor itself can recognise the formatting codes and suppress printing them. The only files that will print properly from the Desktop are plain text files, like the Readme files you get with most PD and Shareware software and even

#### **UPGRADE CHARADE**

some commercial products.

In an attempt to educate myself in the use of home computers I avidly read all current computer magazines. I note with some interest that there has been a lot of talk on the Amiga front con-

cerning Commodores release of upgraded machines. I was wondering whether Atari had any plans to put out an advanced version of the standard ST to combat the commercial threat of an entire home market dominated by Amigas.

S. T.Robinson, Woodford Grove, Essex.

An expert writes... Never the ones to let technology or an opportunity to take up a challenge pass them by, you can rest assured that Atari have more than one trick up their enormous corporate sleeves. Although the release of the Mega ST E was dogged by problems with distribution and the incompatibility of its modulator, and reasonable supplies of the TT are now coming into the country, Atari promise that the problems with the machine have been ironed out once and for all. In addition the Falcon 030 should be with us early in the new year and incorporates incredible graphic capabilities that will not only rival the most credible Amiga offering.

#### **FANCY DRESSING**

I have read that it is entirely feasible to turn your St into a PC by simply plugging in an additional circuit board. Can this really be possible?

Mr J. Holloway, Kitts Green, B'ham.

An expert writes ... While it is possible to EMU-LATE a PC on your home computer, to say that this 'miracle' board turns your ST into a PC is misleading to say the least. German emulator specialists Vortex have produced a pallet of tricks that will plug into any ST and allows you to speed up calculation programs and also includes CGA, VGA and EGA graphic capabilities. The 386SX board is significantly faster than other ST products for the same purpose and ideal for people wishing to run Microsoft's Windows for example. If this isn't good enough for you I'm afraid that you've bought the wrong machine!

#### WHICH PRINTER?

I would like to purchase a 24-pin dot matrix printer, but

I'm lost in the sea of sales jargon and advertising blurb. Can you recommend such a device and save me a lot of hassle?

J Brown, St Helens, Merseyside.

An expert writes: Well if you are considering a 24-pin printer rather than say a 9-pin, you must be thinking of using it for a bit more than just writing a few letters to your long-lost auntie Thelma.. I would personnally recommend the Panasonic KX-P1123. It's been especially designed with the semi-professional user in mind and produces extraordinary results for a reasonable price (about £265). The drive has four letter quality fonts including Courier, Prestige, Bold PS and Script and more than 20 functions. It's very easy to use with two printer feeding ports located conveniently at the top and bottom of the device. Graphics are reproduced extremely crisply and are very clear and you'd have to go a long way to better its ergonomics. What more could you want?

## COVERDISK SERVICE

DON'T FORGET TO USE OUR COVERDISK HOTLINE IF YOU NEED ANY HELP.

Ring the PC Wise helpine between 10.30a.m. and 12.30p.m. during weekdays on (0443) 693233.

And in the unlikely event that your coverdisk won't load, send it to ST Review Disk Returns, PC Wise, Merthyr Industrial Park, Pentreebach, Mid Glamorgan CF48 4DR.

Please enclose a stamped addressed envelope and PC Wise will replace the offending disk.

# USER

Making your ST do more than play games is fairly easy to do. But what happens once you begin to explore more serious avenues? The lone explorer on the ST may be brave, but there are ways to get help with your projects. . .

Many of us are happy to sit for hours on end in front of the ST, trying to beat that high score, drawing pictures, programming, or using a business utility, completely oblivious to anyone else in the house. But most people will find that there comes a point when they need some advice. Someone to ask how to get past a nasty level in a game, how to handle the file selector in the program they are trying to write, or if a particular art package is worth getting. The good news is that for many people, help is at hand in the shape of local User Groups.

#### WHAT IS A USER GROUP?

A User Group is basically a collection of individuals who get together every week, fortnight or month to share their experiences and to show off their achievements. User Groups cater for everyone, from beginner to expert: no matter how long you have been playing around with computers, there is still a lot to learn!

The Association of Atari User Groups (see address below) keeps a list of clubs. The Association is a voluntary organisation which aims to encourage the exchange of information and help between individual groups and to provide a helpline for Atari users. Among other services to members, the Association runs a PD Exchange system: members send them something for the library and they send you a piece of software of your choice.

#### **FINDING A CLUB NEAR YOU**

The first place to look is, of course, the list of clubs on this page. These are all the UK groups that the AAUG is aware of; but there are other groups out there that unfortunately haven't contacted them yet.

There may not be an Atari group near you, but there may be a general club that has Atari users among its members. The best place to ask is at your local computer shop. If you have no luck there, try your local public library – the reference section usually keeps a database of all the clubs and societies in the area.

You could also try writing to the British Association of Computer Clubs, which maintains a general database of all computer clubs. Write (enclosing an SAE) to: Terence John, BACC Database Manager, 148 Furzehill Road, Borehamwood, Herts WD6 2DX. They will send you a printout of all the clubs in your area. Be prepared for some disappointment if you do try this: the club may have closed down, or may not have any Atari owners.

#### STARTING A USER GROUP

One way to ensure that there is a club near you is to start one yourself. Start off by contacting other ST owners - putting an ad in the local paper will probably be the most effective way of doing this.

#### WHAT DO WE DO WHEN WE MEET?

At the first few meetings, the most important thing to do is to make sure everyone gets to know each other. Find out what everyone's interests are: you'll probably find that people's interests are as varied as the types of software and uses for the ST, so you can encourage different people to take responsibility for different aspects of the group.

There is just one sour note. You will, no doubt, have at least one individual turn up with pirate software. Make it quite clear that you're not interested and ask him to leave. You'll always have a problem defining what pirate software is, as many of us use back-up copies of software, but the blatant pirates are easy to spot.

#### WHERE DO WE GO FROM HERE?

Once you've established yourselves and found somewhere to meet, produce a small advert for your club and get that into the computer shops and library. Make a point of getting on friendly terms with your local computer shop: it will be profitable both to you and them. Having a local user group will bring business to them, and in return they will publicise the group for you and maybe even give you discounts. If they don't support the Atari at all, get everyone in the group to go in and ask for the software they're looking for, even if you know they haven't got it. Eventually they will get the message that there is a need, and they'll start supporting you. As the support grows, so will the number of people getting Ataris, and so should your group.

Once you've got past the initial stage, you may want to formalise the group, with a committee and a constitution, or just leave it informal.

Whatever you decide to do, if you



User groups can be a great source of support and useful information.

want help at any time, get in touch with the AAUG.

• For more information about Atari User Groups, contact: Ken Ward, Association of Atari User Groups, 45 Coleburn Road, Norwich NR1 2NZ. Phone 0603 661149 (evenings and weekends).

#### **USEFUL ADDRESSES**

CAMBRIDGESHIRE - ST. IVES Huntingdonshire Computer Club Tony Croft. 7 St Martins Road, Chatteris, Canteris, Canteris, PE16 6JB Meetings/Newsletter/ST

CORNWALL - ST. AUSTELL Mid-Cornwall Co-Op Mike Richards, 8 Victoria Road, Roche. Cornwall, PL26 8JF Phone: 0726 890473 Meetings/Newsletter/BBS/PD/XL-ST

DEVON - PLYMOUTH South West ST User Group David Every, 5 Turbill Gardens, Chaddlewood, Plympton, PL7 3XF Phone: 0752 330176 Meetings/Newsletter/BBS/PD /XL-ST

DORSET — BOURNEMOUTH
Bournemouth and Poole Atari
User Group
Ian Booker,
163 Verity Crescent,
Canford Heath,
Poole, BH17 7TX
Phone: 0202 672907
Meetings/Newsletter/PD/XL-ST

ESSEX - BRENTWOOD Brentwood Atari User Group Gavin Dandridge, Grindelwald, Crow Green Lane, Pilgrims Hatch, Brentwood, CM15 9RH Meetings, Newsletter/PD/ST

ESSEX – COLCHESTER Colchester Atari User Group Martyn Rayner, 61 Rayner Road. Colchester, Essex, CO2 9AE Meetings/PD/XL-ST/Others

HERTS – CHESHUNT Cheshunt Computer Club Derryck Croker, 196 Coates Way, Garston, Watford, WD2 6PE Phone: 0923 673719 Meetings/ST/Others

MELAND – DUBLIN
Atari User Group of Ireland
Mike Casey,
3 St. Kevins Park,
Kilmcaud,
Co. Dublin
Meetings/Newsletter/PD/XLST/Others

LANCS – WIGAN Wigan Computer Club Alan Owen, 1 Lidgate Close, Wigan, WN3 8HA Phone: 0942 212 662 Meetings/Newsletter/PD/ST Other

LINCOLNSHIRE
Anyone interested contact
Larry Green,
23 Wellington Square,
Waddington,
Lincoln, LN5 9PD
Phone: 0522 722 269

MIDLANDS – BIRMINGHAM Midland Amateur Radio ST Group Michael Nyman. 12 Ainsdele Gardens, Grange Road. Erdington, Birmingham, B24 0EP Phone: 021 382 3606 NORFOLK - NORWICH Norwich User Group Ken Ward, 55 Coleburn Road, Lakenham, Norwich, NR1 2NZ Phone: 0603 661149 Meetings/XL-ST

SCOTLAND - EDINBURGH Atari User Group of Scotland Fraser Blacklaws. 9/3 North Hillhousefield, Edinburgh, EH6 4HU Phone: 031 553 1288 Newsletter/PD/ST

WEST MIDS - BLOXWICH Bloxwich Computer Club Edward Hent, 29 Station Street, Bloxwich, Walsall, WS3 2PD Phone: 0922 409291 Meetings/Newsletter/PD/ST Others

WILTS - SWINDON Swindon Atari User Group Mike Bird, 46 Eastcott Road, Swindon, Wilts. SN1 3LR Phone: 0793 539105 Meetings/PD/XL-ST/Others

You know what's good, because you've read our reviews. But which are the most popular packages? These are the top 20 best-selling games, budget games, and utilities.

#### FULL-PRICE GAMES

#### PACKAGE

#### Robocop 3

- 2 Populous 2
- 3 Formula 1 Grand Prix
- A 320 Airbus
- 5 Titus the Fox
- 6 Legend
- 7 Shadow Lands
- 8 Special Forces
- 9 Race Drivin
- 10 Nights of the Sky
- Harleguin
- Storm Master 12
- Alcatraz
- Space Gun
- 15 Another World
- Robocod 16
- 17 WWF
- **Jimmy White Snooker**
- 19 Microprose Golf
- 20 Lemmings

#### SUPPLIER

- Ocean
- **Electronic Arts**
- Microprose
- Thalion
- Titus
- Mindscape
- Domark
- Microprose
- Domark
- Microprose
- Gremlin
- Silmarils
- Inforgrammes
- Ocean
- Delphine
- Millenium
- Ocean
- **Virgin Games**
- Microprose
- **Psygnosis**

#### BUDGET CHART

#### PACKAGE

- Lotus
- 2 Treasure Island Dizzy
- **First Division Manager**
- 4 **Golden Axe**
- ADF
- **Hunt for Red October**
- **James Pond**
- 8 **Navy Moves**
- **Puffy Saga**
- 10 St Dragon
- **Populous**
- **Shadow Warriors**
- 13 **Monty Python**
- 14 Hover Sprint
- 15 Head Over Heels
- **Ovottro Fighters** 16
- Rainbow Island 17
- **Bubble Bobble** 18
- 19 Italia 90
- **Ninja Warriors**

#### SUPPLIER GBH

- **Code Masters**
- **Code Masters**
- **Tronix**
- Action 16
- Unique
- **GBH**
- Hit Squad
- Hit Squad
- KDXX
- **Star Performers**
- Hit Squad
- **Tronix**
- **Code Masters**
- Hit Squad
- **Code Masters**
- **Hit Squad**
- Hit Squad
- **Tronix**
- **Tronix**

#### UTILITIES CHART

#### PACKAGE

- STOS 3D
- 2 Stereo Re-Play
- 3 Play Back
- **Protext Version 5**
- **Mavis Beacon Typing**
- Quartet
- Fun School 4 (5-7yrs)
- **Deluxe Paint**
- **Tiger Cub**

#### SUPPLIER

- **Europress**
- Microdeal
- Microdeal
- Arnor Mindscape
- Microdeal
- **Europress Electronic Arts**
- Zone

- **STOS Compiler**
- Re-Play 8
- **VIDI ST**
- DEF Pac 2 13
- 14 Turbo ST
- Canvas
- 16 First Word Plus
- **Prodigy**
- **Time Works**
- Fun School 4 (7-11yrs)
- **Home Accounts 2** 20

- **Europress** Microdeal
- Rombo
- **Productions**
- Hi-Soft
- Hi-Soft
- Microdeal
- Electric
- **Digital Muse**
- Electric
- **Europress**
- Digita

## BOOKSHELF

INTRODUCING ATARI MACHINE CODE

The ST is an amazing tool for learning, but there are times when a book is really what you need...

One of the ST's most popular mid-range DTP programs is no easy beast to master

Do you sometimes find yourself frustrated by not being able to write a short program? Does the source code of your latest PD masterpiece look as if it is written in Double Dutch? Then reach up to the bookshelf for a copy of Introducing Atari Machine Code by R Pearson and S Hodgson, published by zzSoft.

The book comes complete with a disk containing a symbolic assembler/linker, symbolic disassembler (de-bugger), a resource construction program and some other programming utilities. There is even some example source code for you to test and use.

All you need to use it is the ability to copy, move and delete files, format disks and generally use the GEM Interface. From here the book states that in return for study and practice it will take a novice up to the ability to program in Assembly Language with some degree of profi-

ciency. At no time do the authors say they will turn you into a super programmer with the ability to knock out a best-selling program in your tea break. They emphasise the need to study and practice and then move on to other avenues.

A lot of complex theory has been omitted to allow the reader to gain a working knowledge of how Assembly Code works, and there's even a whole chapter devoted to those using GFA basic.

Programming styles differ from person to person, so not too much of the author's programming style has been allowed to get into the book, but there are plenty of working examples that help you learn.

If you have an interest in Machine Code and are prepared to devote time to study it, you will find this book of immense value in helping you to learn the ropes. Each subject is explained clearly and in enough depth to allow you to understand what is being done, without completely inundating the reader with intimidating knowledge.

Roger Pearson, one of the authors is also the man behind *EZ Text*, the popular entrylevel, low-priced DTP package also available from zzSoft. Contact zzSoft at 25 Honeyhole, Blackburn, Lancashire BB2 3BQ Tel: 0254 672965

#### THE USERS GUIDE TO TIMEWORKS DTP

Desktop publishing is becoming more and more popular on the ST, with the introduction of easy-to-use packages that will work on almost any Atari. One of the more popular entry-level DTP packages is *Timeworks DTP*, and the recently updated version, *Timeworks II*.

There is, of course, a world of difference between being able to use it and producing an impressive document. This is where David Smith comes in handy. His book, *The Users Guide to Timeworks DTP* will take you from loading the program, to producing all manner of different, professional documents, including using *Fontkit Plus* and showing lots of examples to make its use easier.

The style is clear, easily understandable yet not condescending, using clear concise language that imparts information very easily. This book can actually be read anywhere, although you will find yourself rushing to your machine to try out what is being shown.

Available at £9.95 from: The ST Club, 2 The Broadway, Nottingham NG1 1PS Tel: 0602 410241

#### There are several ST disk magazines, and what follows is a run-down of the main ones available. If you're feeling creative, you can use the shell program on our cover disk to make your own. There's a prize for the best

#### DISKMAG

Many people have been producing fanzines in one form or another for many years now. Since the advent of computing, the standard of these magazines have improved drastically.

Where they really took off was when the diskmag came along. The cost was low there were no duplication costs, distribution was by mail and they could be advertised in the free ads sections of the computer press.

#### STEN

ST Enthusiasts
Newsletter is a bimonthly magazine
using a shell written by
its author Dave
Mooney.

This is a magazine for the enthusiast, with content varying from the ultra-informative to The disk is always packed and all space left over is filled with PD. STEN is available from Dave Mooney, 14 School Road, Morningside, Newmains, Lanarkshire. Just send a disk and a stamp.

#### SYNTAX

This is a magazine for adventure game players. It contains reviews, hints, tips, features and a lot more. It's in colour and costs £3.50 an issue or £20 a year from 9 Warwick Rd, Sidcup, Kent.

#### STUNN!

STUNN! is the ST Unemployed Newsletter. This is one of the largest distribution diskmags. It has a monthly distribution of around 6,000 in the UK and is also available in A u s t r a l i a , Luxembourg. Holland and Yugoslavia.

It is available monthly, on receipt of a disk and a stamp from 19 Henley Close, Rainham, Kent ME8 0EW.

#### DISKSPACE

Diskspace started out poorly, and never really improved. Originally Budgie licenceware, the content of issue 1 was mainly articles taken from STUNN! and STEN. Issue two became Public Domain and was based on a home-made shell.

#### COMPETITION

There are many disk mags being produced these days that have not been widely recognised and are not very widely available.

Now with the version of the all-new maga-

zine shell **ST-Zine** by Andy Oakley included on this month's cover disk, we look forward to seeing many more. So much so that we want to see more.

Use the shell on the coverdisk, or write your own, and send the finished magazine to us by 26th May. The best will win the superb prize locked away in the ST Review office.

#### RULES

The standard competition rules apply, and the judges' decision is final. We regret that we will be unable to return entries.

The best will be reviewed in these pages in a future issue, so start writing and send your entries to Diskmag Competition, ST Review. Emap Images, Priory Court, 30-32 Farringdon Lane, London EC1R 3AU.

# BUYING CAMERAS

For your PHOTO & VIDEO Best Buys

## BE A SMART BUYER

Thinking of buying a camera or camcorder? Don't make costly mistakes. Read Buying Cameras first.

- Each month *Buying Cameras* tells you what to buy and how much to pay. It cuts through the jargon and gives easy to understand advice to help you make the right choice.
- Each month *Buying Cameras* features the world's biggest buyers guide. It gives full details and prices of EVERY popular camera, camcorder and lens.
- BUYING CAMERAS MAGAZINE—
  IF YOU WANT OUR ADVICE,
  BUY IT!



### IN PLAIN ENGLISH

One of the major hurdles for newcomers to computers is the amount of jargon used. Don't despair, though – our A to Z of the most common terminology should make sense of it all. . .

#### **ASSEMBLY LANGUAGE:**

A programming language in which Machine Code commands are named according to their purpose. Assembly Language must be translated into Machine Code by an assembler before it can be executed by a processor.

#### **BENCHMARK:**

A set of standard tasks given to different computers to compare their performance. They can either be a series of mathematical operations, or based on real applications.

#### **BINARY NOTATION:**

The number system a computer uses for its internal calculations: base two.

#### RIIFFFR-

A temporary storage area for information being transferred from one part of a computer's memory to another. It can be used to control the way data is transferred between devices operating at different speeds.

#### DOWNLOAD:

Receiving information from another computer, either directly or indirectly, for example via a disk or bulletin board.

#### HANDSHAKING:

A series of special signals which two computers (or a computer and another device like a modem) exchange to check they can communicate and synchronise speeds, communications and so on.

#### 1/0

Input/Output. Devices which allow instructions to be given to or received from a computer, or the data being exchanged.

#### LOOP:

A series of instructions in a program that is repeated until a certain condition is satisfied.

#### MACHINE CODE:

The programming language which can be directly understood by a computer.

#### **MEMORY MAP:**

A diagram which shows how

the various areas of memory, such as available memory, operating system or screen memory, have been allocated in a particular machine.

#### MODEM:

Short for modulator/demodulator, a modem converts the digital signals of a computer to analogue signals which can be transmitted down the phone line, and vice versa.

#### PARALLEL INTERFACE:

An interface, used to connect to many printers, in which each of the eight bits in a byte is transmitted simultaneously.

#### RAM:

Random Access Memory. Memory in which stored information can be examined and altered by the user. There are two types: static, which retains its information when the machine is turned off, and dynamic, which needs to be refreshed every few milliseconds.

#### **RESOLUTION:**

The amount of accuracy with which a picture can be displayed, either on a screen or on the output of a printer. It is usually expressed in dots per inch (dpi).

#### ROM

Read-Only Memory. Memory in which information is stored permanently. The information can be read, but not re-written. ROM is generally used to store the basic functions of a computer.

#### STACK.

A part of memory where data can be continually stored, but only the last item stored can be retrieved.

#### SUBROUTINE:

A self-contained part of a program that can be called up and run by other parts of a program.

#### UTILITY:

A program which performs a common operation within the computer, such as virus checking or copying files.

## NEXT MONTH

#### **READERS WRITE IN**

For the second issue of ST Review we are asking you to get involved! We want your opinions on the latest ST magazine in the world, so that we can shape ST Review into THE only magazine that anyone who's serious about their ST needs. So we need your comments, opinions and above all, your experience of the ST.

#### READER'S LETTERS

Have you opinions that you want to share? Want to get something off your chest or just want to throw a particular subject up for debate amongst ST owners? Then you need to send your thoughts to POINTS OF VIEW, ST Review, Priory Court, 30-32 Farringdon Lane, London EC1R 3AU.

#### **ASK THE EXPERTS**

Having a problem with a particular package? Not sure where to go next? Then why not "Ask the Experts". Our panel of experts are familiar faces in the world of the ST and each of them is an expert in their own field. So whatever your problem, be it printers, Desk Top Publishing, Modems, CAD, Databases, PostScript or MIDI and music, we're there to help you out. Send your enquiries to ASK THE EXPERTS, ST Review, Priory Court, 30-32 Farringdon Lane, London EC1R 3AU. If you want a personal reply, remember to enclose a stamped, addressed envelope.

## SPECIAL RESERVE

TO THE NEWSAGENT:

PLEASE RESERVE ME A COPY OF ST REVIEW EVERY MONTH BEGINNING WITH ISSUE TWO OUT ON 22ND MAY

NAME:		
ADDRESS:		
	Han Friedrich	
POSTCODE:		PUBLISHED BY EMAP IMAGES

#### THE COMPLETE COLOUR SOLUTION

Vidi ... No 1 in UK & Europe (Leading the way forward)

£179



Get the most out of your ST by adding:

#### "The Complete Colour Solution"

The Worlds ultimate creative leisure product for your Atari ST. Captures dynamic 512 or 4096 colour images from video into your ST in less than a second

#### And Look No Filters

Images can now be grabbed from either colour video cameras, home VCR or in fact any still video source. The traditional method of holding three filters in front of your video camera is certainly a thing of the past. Because Vidi splits the RGB colours electronically there are no focussing or movement problems experienced by some of our slower competitors. Lighting is also less of an issue as light is not being shut out by lens filters. Put all this together with an already proven Vidi-ST / VidiChrome combination and achieve superb quality 512 or 4096 colour images. (4096 colours only available on STE). Mono images can be grabbed in real time from moving video.

#### PUSH YOUR ATARI ST TO ITS LIMIT ...

You will see from independent review comments that we are undoubtedly their first choice.



Actual unretouched digitised screenshots -

#### THE SOLUTION ENABLES YOU TO ...

- Capture colour images from any still video
- Have perfect freeze frame from any video. Grab momo images from any video source in real-time.
- Digitise up to 24 mono frames on a 1 meg
- Animate 16 shade images at a choice
- of speeds. Grab 3-D images from TV.
- Replace many scanner features. Add images for D.T.P. applications. Import images into art packages in mono



BEST BUY" ... AWARD COMPARISON REVIEW BETWEEN (SAM, COMPUTEREYES, TURBO DIZER, PRO 9800 AND PRO 9800 COLOUR)

#### **EDITORS COMMENTS**

Vidi-ST is well designed, well thought out package hardware driven by some equally impressive software.

Sam has the edge in performance terms — by a narrow margin. Vidi-ST, however, is considerably cheaper, has the best software, good documentation and can just about match Sam for image quality. This making Rombo's Vidi-ST, beyond doubt, the best buy in Video digitising on the ST.




\*\*Full colour demonstration disk available for only £1.95 to cover P&P.\*\*

VISIT US AT COMPUTER SHOPPER SHOW Fax 0506-414634 Livingston Scotland Telephone 0506-414631 28th - 31st MAY 1992



## Pick your most powerful weapon...



#### Your Brain!

A strategic action-packed simulation of elite rapid deployment missions.

