NO. 51 FEBRUARY 1987

U.S.A. \$3.50 CANADA \$4.75

THE #1 MAGAZINE FOR ATARI® COMPUTER OWNERS

# FINE J. 5. COMPUTING



Our Sixth Anniversary Issue

## HERMAN BESMALL, BUT HEHASA LOT OF FRIENDS

Choose P: R: CONNECTION on and suddenly hundreds, of printers and modems are compatible with your 8-BIT ATARI Computer.

P: R: CONNECTION=

When you're as compatible as P:R: CONNECTION, ICD's new multiple serial/parallel port interface, you're bound to have a lot of friends. And let's face it, when you have so many, you can afford to be choosy.

All the best laser, letter-quality and high-speed dot matrix printers and all-baud modems are yours for the asking when you have the right **CONNECTION**.

And just why is this little guy so likeable? Well, partly because P:R: CONNECTION's sleek, sophisticated looks complement the ATARI 130 XE and other computers and partly because the price is so right — but mostly because this friendly fellow

does the work of the ATARI 850 interface while occupying much, much less of your desktop — and your budget.

Featuring two serial ports and one 'centronics' parallel port, P:R: CON-NECTION is totally compatible with software for the ATARI 850. No other disk software is required.

And like the 850, ICD's P:R: CONNECTION has a built-in expansion port to allow "daisy-chaining" of peripherals. However, unlike ATARI's now obsolete interface, P:R: CONNECTION needs no power supply of its own. That's one less cord cluttering your work space and fighting for an outlet.

From the innovative designers at ICD.

Made in the U.S.A

©1985 ICD, Inc.

So stop shopping for the store that carries peripherals compatible with your computer and start shopping for the exact peripherals you desire. Ask your local dealer to introduce you to P:R: CONNECTION today and expand your capabilities for tomorrow.

NOW YOU CAN AFFORD TO BE CHOOSY.

P.R: CONNECTION is a trademark of ICD, Inc. ATARI is a trademark of ATARI Corporation

CIRCLE #101 ON READER SERVICE CARD



ICD, Inc. 1220 Rock Street, Suite 310 Rockford, IL 61101-1437 815/229-2999

### CONTENTS




#### **FEATURES**

A history of ANALOG Computing . . . Diane L. Gaw 14 An inside look at our origins: why we did it and how we've spent the last six years here in Central New England.



The easy way to add text to any of your own touch-pad generated pictures.

Slither ..... Steven E. Pearson and Paul Kohut 23



This month's machine language game offering combines constant motion with the need for strategy and careful planning.



Michael J. Fox imitators, this challenging game of interstellar stocks and bonds is playing your tune.

Keyboard Buffer . . . . . . . . . Nancy A. Durgin 51 A type-ahead program giving your computer even more flexibility in performing its various tasks.

The BBK Bryan Schappel Monitor and Barry Kolbe 57 This "permanent" monitor will take up residence in your computer's RAM.

#### FEATURES continued

An Introduction to the Allan E. Moose Vertical Blank Interrupt . . . . and Marian J. Lorenz 65 The secrets to those frequently-seen nifty programming tricks.

The System Rerun Button . . . . . C.F. Fogarty III 71 "Rewire" your RESET key to rerun programs automatically.

ST Color Tuner . . . . . . . . . . James Luczak **ST** 97 Achieve animation on the ST through simple color rotation.

#### **REVIEWS**

BBS Express! (Orion Micro Systems) . . . Blake Arnold 31 A new bulletin board system packed with value and features.

Panak strikes! . . . . . . . . . . . . . . . . Steve Panak 48 Chessmaster 2000 (Software Country) and the Top Gumer Collection (MicroProse) are the games reviewed this time.

The Great American Cross Country Road Race (Activision) . . . . David Plotkin 64 Race across America in this fast-playing simulation.

Atari Planetarium (Atari Corp.).....Bruce Frumker 74 A fascinating, useful program with educational value, too.

MicroNet (Supra Corp.) . . . . . Matthew J.W. Ratcliff 76 Lets up to eight Atari computers use one peripheral.

Family History (Direct Lines Software) . . . Jan A. Iverson 91 Use your computer for genealogical research and tracking.

Phantasie (SSI) . . . . . . . . . . Steve Panak **ST** 93 Take the lead in this fantasy, with graphic battles and magic.

Strip Poker (Artworx) . . . . . . . . Steve Panak **ST** 95 An 8-bit cult favorite comes to the ST—how does it look?

#### COLUMNS

Editorial	4
Reader comment	6
8-bit news	
Boot Camp	Karl E. Wiegers 77
Scheduled Atari Fairs	
Atari User Groups	
The End User	Arthur Leyenberger 86
M/L Editor	Clayton Walnum 90
ST notes	D.F. Scott ST 101
Index to advertisers	104

ANALOG Computing (ISSN 0744-9917) is published monthly for \$28.00 (\$36.00 in Canada, \$39.00 foreign) per year by ANALOG 400/800 Corp., 565 Main Street, Cherry Valley, MA 01611. Second class postage paid at Worcester, MA and additional mailing offices. POSTMASTER: Send address changes to ANALOG Computing, P.O. Box 625, Holmes, PA 19043. No portion of this magazine may be reproduced in any form without written permission of the publisher (see "Permissions" on staff page).

## Fly to Florida!

Scenery Disk # 7 covers the entire East Coast area from Philadelphia to Miami. The Florida coastline, from Cape Canaveral to Miami, is perfect for concentrated sight-seeing. Or fly to Washington DC, where scenery details include the Capitol Building, Pentagon, and Washington Monument. Whether seeking the intellectual challenge of Flight Simulator or the bruteforce fun of Jet, you'll find this latest evolution of SubLOGIC scenery absolutely breath-taking!



Scenery Disks now available: Areas 1-7

San Francisco 'STAR' Central Japan

See your dealer. SubLOGIC Scenery Disks are available individually for \$19.95. The six-disk Western U.S. set is available for \$99.95. For additional product ordering information or the name of the dealer nearest you, call













#### ANALOG COMPUTING STAFF

Editors/Publishers MICHAEL J. DESCHENES LEE H. PAPPAS

Managing Editor DIANE L. GAW

East Coast Editor ARTHUR LEYENBERGER

Midwest Editor MATTHEW J.W. RATCLIFF

Contributing Editors LEE S. BRILLIANT, M.D. IAN CHADWICK STEVE PANAK D.F. SCOTT KARL E. WIEGERS

Contributing Artists GARY LIPPINCOTT LINDA RICE

Cover Artist MARK ASTRELLA

Technical Editors CHARLES BACHAND CLAYTON WALNUM DOUGLAS WEIR

Production CONNIE MOORE EDYTHE STODDARD IANE SULLIVAN

Advertising Manager MICHAEL J. DESCHENES

Circulation Manager PATRICK J. KELLEY

Accounting ROBIN LEVITSKY

Production/Distribution LORELL PRESS, INC.

Contributors
BLAKE ARNOLD
DARIN L. DELEGAL
NANCY A. DURGIN
C.F. FOGARTY III
BRUCE FRUMKER
JAN A. IVERSON
PAUL KOHUT
BARRY KOLBE
MARIAN J. LORENZ
JAMES LUCZAK
ALLAN E. MOOSE
STEVEN E. PEARSON
DAVID PLOTKIN
BRYAN SCHAPPEL

U.S. newsstand distribution by Eastern News Distributors, Inc., 1130 Cleveland Rd., Sandusky, OH 44870

ANALOG Computing magazine (ANALOG 400/800 Corp.) is in no way affiliated with Atari. Atari is a trademark of Atari Corp.

#### WHERE TO WRITE

All editorial material (programs, articles, letters and press releases) should be sent to: Editor, ANALOG Computing, P.O. Box 23, Worcester, MA 01603.

Correspondence regarding subscriptions, including problems and changes of address, should be sent to: **ANALOG Computing**, 100 Pine Street, Holmes, PA 19043, or call 1-800-345-8112 (in Pennsylvania, call 1-800-662-2444).

Correspondence concerning a regular column should be sent to our editorial address, with the name of the column included in the address.

We cannot reply to all letters in these pages, so if you would like an answer, please enclose a self-addressed, stamped envelope.

An incorrectly addressed letter can be delayed as long as two weeks before reaching the proper destination.



#### **PERMISSIONS**

No portion of this magazine may be reproduced in any form, without written permission from the publisher. Many programs are copyrighted and not public domain.

Due, however, to many requests from Atari club libraries and bulletin board systems, our new policy allows club libraries or individually-run BBSs to make certain programs from ANA-LOG Computing available during the month printed on that issue's cover. For example, software from the July issue can be made available July 1.

This does not apply to programs which specifically state that they are not public domain and, thus, are not for public distribution.

In addition, any programs used must state that they are taken from ANALOG Computing magazine. For further information, contact ANALOG Computing at (617) 892-3488.

#### **SUBSCRIPTIONS**

ANALOG Computing, P.O. Box 625, Holmes, PA 19043; or call toll-free: 1-800-345-8112 (PA 1-800-662-2444). Payable in U.S. funds only. U.S.: \$28-1 yr.; \$52-2 yrs.; \$76-3 yrs. Canada: \$36-1 yr.; \$68-2 yrs.; \$99-3 yrs. Foreign: \$39-1 yr.; \$72-2 yrs.; \$104-3 yrs. For disk subscriptions, see the cards at the back of this issue.

#### **AUTHORS**

When submitting articles and programs, both program listings and text should be provided in printed and magnetic form, if possible. Typed or printed text copy is mandatory, and should be in upper- and lowercase, with double spacing. If a submission is to be returned, please send a self-addressed, stamped envelope.



## **Editorial**



30 Mural Street, Richmond Hill, Ontario, Canada, L4B 1B5 (416) 881-9941, Telex 986-266, Fax (416) 881-5840

Messrs. Lee H. Pappas and Michael J. Des Chenes ANALOG Computing 565 Main Street Cherry Valley, MA 01611

December 5, 1986

Dear Gentlemen:

would like to take this opportunity to extend our congratulations and best wishes on the occasion of ANALOG Computing magazine's sixth anniversary. Batteries Included is very proud to have participated in the growth of your magazine. We sincerely believe that ANALOG community, and that your readers are fortunate to have access to

It is indeed an honor to be associated with your magazine, and we wish you continued success in the years to come.

Yours very truly,

Lindsay B. Swartz President and C.E.O.

This being our (ever-so-subtly-touted) sixth anniversary issue, readers will find enough said about ANALOG

Computing in the article on

page 14 to last a lifetime.

It's a history of the

conception to the current whirlwind of two magazines. Because we feel

we've said a great sufficiency.

we're turning this page over

whole venture, from

to Batteries Included.

We were honored

letter from them.

to receive this

See you next month!

O.K. we are excited about the ST line. As proof we offer...

## System HD+

20 megabyte hard drive 1 megabyte 3.5" microfloppy

All in one system!

How is that for excitement?

Add this system to your 520ST or 1040ST system and enjoy the power and utility of a great computer with enough storage to tackle the job.


Lighted front switch
Lighted busy light
Surge protected
Muffin fan for super cooling
5 1/2" wide \* 4 1/2" high
12" long

※ASTRA SYSTEMS, INC.

2500 South Fairview/Unit L Santa Ana, California 92704 **(714) 549-2141** 



Centronics printer cable for Astra 1001 \* "The ONE" ASO interface





## Reader comment

#### Black Patch strikes.

November 7, 1986 — I want to register a complaint against a mail-order company which has advertised in your magazine. I ordered CAD-3D for my 1040ST from Black Patch Systems six weeks ago. I have not received the product, although I have paid for it. I am sure you know the FTC Mail Order Laws require these firms to deliver their products with thirty days.

I have attempted calling all three of their published phone numbers for two solid weeks, and have never been able to get anything but a busy signal. I wrote a letter asking about the status of my order two weeks ago, but have never heard from them.

Although you cannot do anything about it, I want you to know that an advertiser in your magazine is giving extremely poor service to your readership, and I will never order anything again from them—even if I do get my order.

By contrast, I have mail-ordered—and received promptly—many items from ST Plus. When I do call, they answer their phones. I'll stick with what works!

Sincerely, Ralph E. Freshour Rancho Palos Verdes, CA

October 16, 1986 — On March 27, 1986 I informed Black Patch Systems that the Atari 1050 disk drive I had received at the end of February had stopped loading programs in completely. I was informed to return the item under work order #32866, which I did promptly on April 1, 1986.

On April 16, I sent them a follow-up letter, due to the fact that it's impossible to get through to them by phone. The telephone company informed me that the receiver was being taken off the hook. On

April 23, the "800" number for Black Patch Systems was disconnected.

To this date, I have not received any credit, phone calls, letters—or any attempt to inform me of the status of this problem. In addition, I called the Better Business Bureau of Baltimore to try to acquire some background information on Black Patch. They informed me that they, too, had been trying for months to get some information, with no success.

I have since replaced the disk drive with another company, locally, and wish for a full credit to my account.

Problem #2: Also in February, I ordered from Black Patch Systems one U-Print-A interface for my disk drive. They advertised and quoted \$39.00. When shipment and billing came, it was for \$58.70. This additional charge was not authorized for my credit card, nor was I informed. When I called the company, they informed me that there was a new shipment of U-Prints in, at a higher cost. But that was not what I was quoted over the phone.

Sincerely, Vickie Huss Pack Woodbridge, VA

November 25, 1986 — With the increasing popularity of the Atari line, I am appalled at the treatment I and my friends are receiving from some of your advertisers. One case in point is Black Patch Systems.

Over two months ago, I ordered two programs from them for my newsletter publishing company. I explained to the company in a phone call that the order of Megafont 2 was an important one, and asked to make sure that the program was in stock before I ordered. The clerk assured

me that they had plenty in stock. I then immediately ran out and purchased a postal money order, and quickly fired off an order for the software. That was over two months ago. Phone calls to the company were turned down on the toll-free line, and calls on their long-distance line were met by over four hours of busy tones, until I finally got through.

When I got through to the unfriendly phone jockey, I was told that my order had been sent to me yesterday. Well, since then I have made more than three such callsand, each time, I was told that either the order had already left the day before, or the items were on backorder. After losing over \$350.00 in orders and placing more than \$30.00 in long-distance phone calls, I gave up and bought the programs from a local store—at twice Black Patch's advertised prices. I then fired off an angry letter to the store, to receive my money back and to complain about their practices. I still am waiting for my refund. Finally, out of despair, I have contacted the Postal Service and Attorney General.

What I think should take place if advertisers hope to please their customers are a few common practices (that would surely help businesses, should they try them):

- (1) Toll-free numbers should be for taking orders and customer's questions.
- (2) Order takers on the phone should remember who pays their paychecks, and treat their customers accordingly.
- (3) Advertisers practicing deceptive advertising should not be allowed to advertise in your magazine.
- (4) Order takers should be honest and not lie when asked to check if an item is in stock.



ou don't need an ST to run high-powered software. Your Atari 400, 800, 800XL, 1200XL or 130XE can compute circles around others with these quality packages. – Don't let our low prices fool you – Super Quality doesn't have to be over priced.

**DIGITIZE YOUR WORLD** Now you can connect your Atari to a wide range of external interfaces that you can build. This how-to book (over 150 pages) includes all the instructions needed to build a light pen, household appliance controllers, clarm systems, light and motion detectors, voice recognition, and much, much more. The book **Your Atari Comes Alive** includes detailed schematics and instructions for each device. The disk includes the BASIC and Assembler programs to run them. Create your own exciting devices and save money!

Your Atari Comes Alive - Introductory Price \$24.95

#### DIGITIZING POWER The hardware & software you

need to digitize real world sounds and play them on your computer. Make your Atari speak in your own voice play sounds from a complete orchestra.

record and Play the keyboard, or put them in your own BASIC programs. PARROT is now being used for special effects by professional musicians. Turn your Atari into a digital sound sampler and keyboard. Everything you need to record and play digital sounds \$39.95

Additional pre-recorded sound tracks **\$4.95**/with purchase of PARROT.

#### **COMPUTEREYES**

Feed the pictures from your video camera or VCR into your computer and save the images as a graphics screen. Put your picture in your own programs, or digitize your favorite movie star. Our COMPUTEREYES and MAGNIPRINT II + Our COMPUTEREYS and MAGNIPKINT II+
combination special lefs you print your pictures in 16
shades of grey with incredible detail. Combine the
features of MAGNIPRINT II+ and COMPUTEREYES for
digitizing power that can't be beat. Koala Pad, Touch
Tablet compatible.

COMPUTEREYES and MAGNIPRINT II + \$ 119.95 COMPUTEREYES only \$ 99.95 COMPUTEREYES, B.W VIDEO CAMERA, MAGNIPRINT II + , and CABLE \$329.95
GRAPHICS 9 CAPTURE SOFTWARE

\$ 12.00

Extract the programming secrets for any Atari program. Scanalyzer easily breaks through protection to let you list and study programs. Works with programs on Disk or Cartridge, finds hidden directories, detects copy protection methods and more. ONLY \$29.95

Easily the most powerful and versatile printer package available. Accepts screens from Koala Pad, Print Shop, RAMbrant, MicroPainter, SynGraph, Touch Tablet, Typesetter, Graphics Master, many, many others. Prints in literally hundreds of sizes, shapes, shades, and distortions, including 6 ft. poster printing. shades, and distortions, including 6 ft. poster printing. Create detail and resolution thought impossible on a standard dot matrix printer. Supports 16 shades of grey and even color printing (you need color ribbons or color carbons for that). Touch-Up your pictures with multi-size and multi-font text. Works on STAR, Gemini, Panasonic, CITOH, NEC, EPSON or compatible printers. (850 interface or equivalent required).

Incredibly priced for only

Free BONUS with every MAGNIPRINT II + — PRINTALL prints your programs and files with all Atari inverse and graphics characters.

#### **GRAPHICS TRANSFORMER** Create Print Shop

icons from your favorite drawing program, a ComputerEyes digitized photo, or saved picture files, Create, Merge, Shrink, or Enlarge to transform your graphics from one to another. Transfer pictures between programs to use the features you need.

ONLY \$22.95

#### MPERSONALOR

Cartridge to Disk copy system. Create running back-ups of any cartridge (up to 16K) on Disk. ONLY **\$29.95** 

#### **Scanaluzer**



Horse Programs, Logic Bombs, Self-Destructin programs, much, much more. The disks included with these books contain p swerful utilities to let you automatically protect your fi as. Features include;

PROTECT YOUR

METHODS EXPOSED

Now the state of the art secrets of software copy protection, piracy, phone phreaking, and hacking are revealed. These comprehensive book and disk packages take you from a novice to an expert in this

**PROGRAMS** AUTOMATICALLY COPY PROTECTION AIAKI PKOTESTION TESHNIQUES

- Automatic directory hiding
- Data encryption (stops pirates from changing your copyrights, etc.)
- Limited use option (makes the program self destruct after a limited number of runs)
- Password option (requires an 8 byte password before the program will run)
- Disk Protection check (have your program check disk protection before running)

Use these methods and more automatically, with no programming skills needed.

**BOOK I and DISK I \$24.95** BOOK II (Advanced protection) and DISK II \$24.95 Special limited time offer — BOTH SETS for \$39.95

24 HOUR HOTLINE (216) 374-7469

VISA or MasterCard Welcome. Call or Write for our Free Catalog Customer Service (216) 688-9014 9am-3pm EST M-F \*All for Atari Disk Drive at least 48K required

SYSTEMS

BONUS: Order any 3 programs and get FREE your choice ☐ Deluxe Space Games ☐ Utility Pack 1000.

Order by phone or send check or money order to: ALPHA SYSTEMS ALPHA SYSTEMS 4435 Maplepark Rd. Stow, OH 44224 Include \$3.00 shp & halg (US & Canada). Ohio residents add 5½% sales tax. Foreign orders add \$8.00 shipp & hdlg.

## **UNHAPPY DUPLICATOR OWNERS**



### HAPPY COMPUTERS Can Make Your 1050 Duplicator Smile With Our All New CHEERUP UPGRADE

#### CHEERUP UPGRADE

introductory price \$49.95

order number DCU1

Many Atari users agree . . . the HAPPY ENHANCEMENT is superior to the DUPLICATOR. This Hardware upgrade will improve your 1050 DUPLICATOR. You will enjoy all the features that HAPPY ENHANCEMENT owners have. Back up more disks, including those with 34 sector formats; all HAPPY products do this! With HAPPY, there is no need to wait for new features and more development time. Get a fully developed and working system now! Once the CHEERUP UPGRADE is installed, you can no longer use the DUPLICATOR's "User friendly disk software."

You probably won't miss it! Instead, you will use the WARP SPEED SOFTWARE package for disk backup and high speed writing and reading that really works. The CHERRUP UPGRADE includes our CHEERUP hardware module (minimal soldering required), our version 7 WARP SPEED SOFTWARE, complete with manual, all features as listed, and installation instructions. Your upgraded DUPLICATOR will be fully compatible with all HAPPY software features and DOS programs. The 1050 CONTROLLER option is NOT easily used with the upgraded DUPLICATOR. Your DUPLICATOR must be functional before our module can be installed.

NOTE: The 1050 DUPLICATOR is made by DUPLICATING TECHNOLOGIES Inc., they are not affiliated with HAPPY COMPUTERS.

#### ATARI DRIVE OWNERS: CHOOSE THE SYSTEM THAT REALLY PERFORMS

#### HAPPY DRIVE ENHANCEMENT

still just \$149.95

for 1050 order number HC1: for 810 order number HC8

The fully working and proven disk drive improvement package. You get: disk backup, high speed write with verify, high speed reading, plus many fantastic features that others only dream about. The 810 version operates in single density with an eighteen sector buffer. The 1050 version operates in all three Atari densities for maximum storage, and buffers up to thirty six sectors! No soldering needed, plug-in installation procedure with complete instructions included. Our WARP SPEED SOFTWARE is included at no extra charge! Over 10,000 units sold! High quality, completely assembled circuit board with gold on connector pins.

#### WARP SPEED SOFTWARE VERSION 7 (not sold separately)

Included with CHEERUP UPGRADE, HAPPY 810 & 1050 ENHANCEMENT, B & C 810 HAPPY DRIVE package, and 810 VERSION 7 UPGRADE, now at no extra charge! While others try, they cannot match the features of the proven performer that lets you get the most out of your ENHANCED disk drive. Disk based software package includes the following programs: The Menu options program, which displays system status, controls HAPPY drive modes, and selects our exclusive TRACER function. The HAPPY BACKUP and COMPACTOR programs, which back up more Atari software than any other Atari disk drive enhancement, and operate with one or two HAPPY drives. The MULTI DRIVE backup, which uses our exclusive method for simultaneous reading and writing with up to four HAPPY drives, making three complete disk copies WITH VERIFY, in under two minutes. The DIAGNOSTIC, which allows the user to verify proper HAPPY drive performance. The SECTOR COPIER, which provides the fastest single drive disk copying and can be used with RAMDISK, plus a WARP SPEED DOS and other fantastic features. Unlike others, our WARP SPEED SOFTWARE programs are written in machine language, for maximum speed and efficiency.

### COMPLETE 810 HAPPY DRIVE PACKAGE just \$219.95\* order number HM1

The most fantastic offer ever made! A complete disk drive with a version 7 HAPPY ENHANCEMENT installed. This custom case Atari 810 disk drive is made by B & C Computervisions. Fully compatible with the Atari 810; the work-horse of disk drives for Atari 8 bit computers. Comes completely assembled, with power pack, I/O cable, and WARP SPEED SOFTWARE with instructions, ready to use. Not available outside the United States. \*Shipping and handling extra on this item.

#### **HAPPY 1050 CONTROLLER**

iust \$64.95

order number HC2

For use only with HAPPY ENHANCED 1050 disk drives. Provides convenient control of high speed reading and writing modes. Allows software and front panel switch control of write protect. Prevents writing over valuable data and allows writing to disk flip side. No soldering installation required. Includes indicator LED. Complete instructions on installation and use included. SAVE!!!: Get the CONTROLLER for \$35.00 when ordered with the HAPPY 1050 ENHANCEMENT.

#### SELECT A HIGH SPEED DOUBLE DENSITY DOS

Both of these disk operating systems support the fastest speed with both HAPPY 810\*\* and 1050. With the HAPPY 1050, you get true double density for maximum storage. WARP SPEED DOS XL is HAPPY's own version of OSS DOS XL. It offers the best memory utilization for the more technically oriented user. WARP SPEED DOS XL ordered alone is \$29.95, order number HC4. TOP DOS version 1.5 is menu driven, and is better suited for those that have only one disk drive, or are less technically oriented. Since only TOP DOS supports the medium ("enhanced") density, it is better suited for those with more than one 1050, but only one HAPPY 1050. Only the HAPPY 1050 will operate in true double density. TOP DOS version 1.5 ordered alone is \$39.95, order number HC6. SAVE!!!: Take half off the price of either or both DOS programs when you order these with any other item (not DOS) in this ad. \*\*810 HAPPY must be version 7 compatible to use these DOS programs at high speed; see below.

#### 810 VERSION 7 UPGRADE

This hardware module updates older 810 HAPPIES to have our newest features. This upgrade permits these units to be compatible with the version 7 software and high speed DOS programs. This is the only hardware upgrade we have ever required, and with all the new features added, it is well worth the step upward. (Call or write our office to order.)

#### **INFORMATION AND SERVICES**

All our products are fully compatible with all Atari 8 bit computers. We offer installation of any product we sell. We offer a repair service for disk drives equipped with our products. Call our office number for details.

24 HOUR INFORMATION MACHINE At HAPPY COMPUTERS, you can talk directly to the product designer! Our office hours are 9 a.m. to 5 p.m. Monday thru Friday, Pacific time. You can also call our 24 hour information machine (408) 778-6092 for after hours help, other specials, and discount prices.

ORDER TOLL FREE IN THE USA If you know exactly what you want to order, and do not have any questions, you can save the price of a phone call by using our toll free order service for MASTERCARD / VISA or COD orders. The toll free number does not connect you with our office. They CANNOT answer any questions accurately. They can only take your ordering information. Have your order

numbers and credit card number (if using credit card) ready, and call (800) 538-8157 outside California, or (800) 672-3470 inside California; ask for extension 817 to place order. You must provide the address of the credit card holder. The toll free number operates 6 a.m. to 12 midnight Monday thru Friday, and 8 a.m. to 8 p.m. on weekends, Pacific time. It takes several days from the time you place your order on the toll free line until your order reaches our office and is processed.

FOR FASTEST RUSH DELVERY SERVICE Call our office directly. We can help with all the answers to your questions, and will process your order immediately! Our office phone is (408) 779-3830.

- ALL PRICES except disk drive include shipping in the U.S.A.
- NO EXTRA CHARGE for credit card or COD
- FOREIGN ORDERS add \$10.00 for shipping
- CALIFORNIA RESIDENTS add 7% sales tax
- QUANTITY & OTHER DISCOUNTS available

#### HAPPY COMPUTERS

P. O. Box 1268, Morgan Hill, CA 95037 office: (408) 779-3830, 9 a.m. to 5 p.m., Monday thru Friday



If a safeguarding scheme is not set up, then I believe that the customer is better off not always going for the cheaper prices, but paying the premium prices where you get proper service-and the owners seem to appreciate the business.

As for your magazine, I anxiously await it each month and read it several times until it's replaced by a new issue. Keep up the good work.

Sincerely, Jim Burroughs Fuguay-Varina, NC

ANALOG Computing ran advertising for Black Patch Systems of Arnold, Maryland from May 1986 through August 1986. ANA-LOG then informed Black Patch that we could no longer accept their ads, because, according to Lee Pappas, "We've received more Black Patch complaints in one day than we have concerning all of the other mail-order companies combined in the past six years.'

A newsletter from the Clevatari User Group had this to say: "The word from people placing orders, however, is that they (Black Patch) may be cheap, but they don't have what they say - or it never shows up. The company is hard to reach when you have questions (or complaints)."

At one point, we received many calls from readers, including a user group president who'd ordered Silent Service. Black Patch reportedly said that the product had been on backorder for some time. A call to MicroProse, the manufacturers of Silent Service, informed us that this was not the case. Other companies supported this complaint against Black Patch, with similar situations happening in regard to their own products.

When the problems reached a certain point, we contacted the postal authorities in Boston, Massachusetts. Any of our readers who have problems with Black Patch Systems should contact the Inspector in Charge, P.O. Box 2217, Boston, MA 02205-

The postal authorities are now informed of the circumstances. All letters we have received have been forwarded to them. Mail fraud and mail problem information can be obtained from: Consumer Advocate, US Postal Service, Washington, DC 20260-6320.

#### ST fever.

There is a dread disease among loyal Atari 8-bit owners. And it's eliminating hundreds of 800s, XLs and even XEs all around the world. Perhaps this letter will serve as a cure.

What is this plague? The new ST computers are the culprit. They've become one of the most tempting computers to purchase in recent years, so many 8-bit owners have abandoned and sold their "other" computer, and upgraded.

Of course, many ST owners, who once had only an 8-bit, still have that very computer. But, for those of you who now only have that shiny new ST, you simply don't know what you are—and will be—missing out on.

Ever since the introduction of Atari's 800 line back in 1979, the computer world was set on its ear. Here was, primarily, a video game company that put out the most powerful home computer of its time-and people recognized it as such.

There was simply not anything you couldn't do with it. Such things as speech synthesis without any extra hardware, digitized songs, sound and graphics, robot manipulation, a phenomenal array of machine language subroutine manipulation, and its graphics, sound generation and ease of use...these made it a computer unmatched by rivals.

Since that time, the introduction of the less powerful, less expensive and more advertised Commodore 64 stole a lot of the public (and software publishers) away from Atari. Soon, the C-64 was in more homes than any other computer. It wasn't easy for Atari then, but loyalty among Atari owners remained high. We've survived the Commodore invasion and, indeed, overcome it.

Ataris were selling strong again, then came another invasion: the ST. The entire Atari community was delighted and impressed, but little did we know that it would prove to be a threat to us 8-bit owners. The ST was no match for the XE line; it was never intended to go up against the XEs. But it has.

Although also infected, I survived the disease that has captured so many. The intoxication with the ST was strong in meand still is. The loss of six years with my 8-bit system was too high a price to pay for the glory of an ST. Now, my friends all have their new and fantastic STs, but not a day seems to go by that one of them doesn't drop in to recapture some good times with my 130XE.

Everyone felt the fascination of seeing what the 8-bits could do next was gone. It seemed time to move on to bigger and better things. I believe that there is still fascination growing with the 8-bits, and that it will continue for some time to come.

A new ST will one day enter my house, but it won't be pushing the XE into the closet. Both are incredible computers. Both deserve the highest attention, and I'm going to see to it that both survive equally under my roof.

So, before you put the old 8-bit up for sale, consider, not what you'll be getting with the power of an ST, but what you'll be losing.

John Patuto SYSOP, SIBBS Millburn, NJ

## 130XE or 1050 Disk Drive

THE ONE	(dick drive)	240.05
2001		
BIG D	. (disk drive)	449.95
STAR NX-10	(printer)	239.95
ATARI XM301	(modem)	39.95
MPP-1000	(modem)	34.95 79.95
SLIPPA 1200 AT	(modem)	139 95
SUPRA 1200 AT MICROPRINT	(interface)	29.95
UPRINT A-16	. (interface)	69.95
PR CONNECTION	(interface)	59.95
R-VERTER	. (interface)	39.95
10TH FRAME BOW	RE XE XE ZOP	27.95
TOP GUNNER	LIIVO	19.95
TOUCHDOWN FOO	TBALL	11.95
TOUCHDOWN FOO' WORLD KARATE CH	HAMP	22.95
SPY VS SPY I & II .		12.95
GUDERIAN		22.95
SUPER HUEY LORDS OF CONQUE	CT	22.05
OGRE	.31	27.95
OGRE	RUCTION SET	22.95
GETTYSBURG		. 34.95
PHANTASIE		27.95
WIZARD'S CROWN BOUNTY BOB STRII STAR RAIDERS II	CC DACK	24.95
STAP PAINERS II	CES BACK	17 95
ALTERNATE REALIT	Y-CITY	23.95
ALTERNATE REALIT	Y-DUNGEON	23.95
LEADER BOARD		27.95
UNIVERSE FIGHT NIGHT		58.95
TYPING TUTOP		19.95 19.95
TYPING TUTOR HAYDEN S.A.T. COI	MPLETE	27.95
ATARI WRITER PLU	5	39.95
WRITER'S TOOL		38.95
BASIC XL		32.95
BASIC XE, ACTION,	or MAC65	44.95
SYNELLE OF SYNCA	ic	32 05
SOFTWARE SPECIALS		34.33
PARTY QUIZ	tonti	14.95
PARTY QUIZ RETURN OF HERAC	LES	12.95
BOULDER DASH		7.95
BOULDER DASH MINER 2049er (w/ ENJOYSTICK (Orig.	any order) .	1.95
ENJOYSTICK (Orig.	\$35)	9.95
520ST or 1040ST SF314 DOUBLE SI		- CALL
SF314 DOUBLE SIL	DED DRIVE -	199.95

520ST or 1040ST SF314 DOUBLE SIDED DRIVE SF354 SINGLE SIDED DRIVE ST 20MEG HARD DISK ST 1MEG UPGRADE KIT	:	- CALI' 199.95 139.95 649.95 109.95
VIP PROFESSIONAL		89.95
ALTERNATE REALITY-CITY	(ST)	79.95
DUNGEON MASTER		27.95
RPV	(ST)	27.95
S.D.I. AUTODUEL	(ST)	33.95
AUTODUEL	(ST)	34.95
SKYFOX	(ST)	32.95
PIRATES OF BARBARY COAST		19.95
10TH FRAME BOWLING		27.95
CHESSMASTER 2000		29.95
HEX	(ST)	27.95
TOURNAMENT DISK	(ST)	24.95
		14.95
UNIVERSE II		44.95
JOUST	(ST)	24.95
SPIDERMAN	(ST)	9.95
DEGAS ELITE	(ST)	49.95
N-VISION (Paintworks)		29.95
THUNDER	(ST)	27.95
PERSONAL PASCAL		47.95
ST TALK	1711	17 45

#### TOLL FREE ORDER LINE

#### 1-800-443-8189

Information, inquiries or CA orders (714) 639-8189

--GUARANTEED LOWEST PRICES - CALL---SHIPPING: Software-free shipping on U.S. orders over \$100 otherwise \$2.50 U.S. \$6.50 outside U.S. Hardware -depends on weight, call for quote COD. add \$1.90 + 3%.





CIRCLE #106 ON READER SERVICE CARD



NL-10

MODEMS



A DIVISION OF MICRO PERIPHERALS, INC.

P.O. BOX 369 • KETTERING, OHIO 45409

#### HARDWARE/ACCESSORIES

HANDWANE/ACCESSORIES				
ATARI	MONITORS			
ST's Color or Mono	TEKNIKA MJ-22 RGB and Composite 279			
ST Monitor Cables	THOMSON Green W/Audio			
SF 314 Double Sided DriveCALL	THOMSON Amber W/Audio 90			
Supra 20, 30, 60 Meg Hard Disks CALL	THOMSON Composite Color CALL			
SH 204 20 Megabyte Hard Disk CALL	THOMSON, RGB and Composite CALL			
SC 1224 RGB Color Monitor CALL	SAKATA SC100			
130 XE				
65 XE				
1050 Disk Drive	EPSON			
1020 Color Printer / Plotter	LX-86 (80 col)			
Astra ''The One''	FX-85 (80 col)			
7800 Pro System & Software CALL	FX-286 200 cps (135 col)			
Power Supply 400/800/810 1050/850 15	Tractors			
Power Supply 600/800 XL, 130 XE 26				
Power Supply for Indus GT				
	ACCESSORIES			
PANASONIC	ST - COVERS, Heavy Grade Vinyl 8			

#### KX-P1080i, 120 cps, 5NLQ modes . . . . . . CALL ST - 6' Printer Cable 19 ST - Modem Cable (to Hayes, etc.) 17 19 KX-P1091i, 160 cps, new model . . . . . . CALL KX-P1092 80 col, True 180 cps ... 339 KX-P1592 136 col, True 180 cps ... 549 KX-P3131 L.O. Daisy, 80 col ... 279 ST - Monitor Stand, Swivel & Tilt . . . . . . . ST Clock Internal or Plug-In . . . . ea 41 Disk File for 3.5'' disks (holds 40) . . . . 9 KX-P3151 L.Q. Daisy, 136 col . . . . . . . . . . . . 429 Flip N File DATA CASE (holds 50) 51/4 . . . . . . COLOR RIBBONS .....11 Deluxe Power Strip w/Spike & Surge . . . . . 24 CITIZEN MSP-15 ......CALL 6' Atari Serial I/O Cable . . . STAR MICRONICS Book of Adventure Games I or II . . . . . . . . . . NX-10 (80 col) . . . . . NEW MODEL . . . . . CALL Disk Notcher Compuserve Starter Kit U.S. DOUBLER (Dbl. Density for 1050) . . . . . 49 STAR SG-10 Ribbons U.S. DOUBLER without Sparta DOS . . . . . 29 'Duplicator'' for 1050 Disk Drive . . . . .

MODEMS	
ATARI 103045	
XM-301 Direct Connect	PRINTER SUPPLIES
HAYES 1200 Smartmodem	MAILING LABELS, White, 500 pack
US ROBOTICS COURIER 2400-100% Hayes! 429	per 1000
HABA 1200 (Hayes Compatible)	Blu, Pnk, Gn, Yel, 800 pack (200 ea)
VOLKSMODEM VM 520 (Hayes Compat) 149	per 500, any 1 color
AVATEX 1200 bps Special 99	per 1000, any 1 color
AVATEX 1200 H.C. (Hayes Compatible) 149	Big Labels, 1-7/16x4", White, per 500
	PRINTER PAPER, Micro-Fine perfs, 20 lb.
INTEREACTORISTER	500 sheets, Pure White Bond
INTERFACES/BUFFERS	1000 sheets, same as above
ATARI 850	PRINTSHOP "Rainbow" Color Paper Packs
P:R: CONNECTION (100% 850 compatible) 66	Pastels (5 colors), 50 sheets of ea
CABLES - We've Got 'Em	Matching Envelopes, 20 of each
XETEC GRAPHIX AT	Brights (8 colors), 50 sheets of ea
SUPRA/MPP MICROPRINT :39	Matching Envelopes, 20 of each
SPECIAL SUPRA MICROSTUFFER (64K)59	ALL 13 colors, 50 sheets of each
SUPRA/MPP 1150 CALL	Matching Envelopes 20 of each

#### SOFTWARE

We can't list it all. . .call if you don't see it!

8-BIT SOFTWARE	War Game Const. Set 19	Time Link32
	NAM	<b>ELECTRONIC ARTS</b>
ATARI	USAAF38	Chessmaster 2000
Atariwriter Plus	OTHERSCALL	Sky Fox
Proofreader	SUBLOGIC	Ultima III
Silent Butler	Flight Simulator II	Ultima IV
Learning Phone	Scenery Disks 1-6 ea 15	EPYX
Star Raiders II	All 6 Scenery Disks 74	Summer Games 26
OTHERS CALL	SYNAPSE	Winter Games 26
ACCESS	SYN CALC	Super Cycle
Triple Pack 14	SYN CALC TEMPLATES 13	Championship Wrestling 26
Leader Board 26	SYN FILE +	World Games
Tournament Disks 14	XLENT	Rogue
ACCOLADE	Typesetter	Temple of Apshai 26
Hardball 20	Rubber Stamp	INFOCOM
Fight Night 20		All Titles CALL
BATTERIES INCLUDED	Page Designer	MICHTRON
Paperclip w/Spellpak39	Megafont II	Business Tools
Homepak	P.S. Interface	Cornerman
B-GRAPH	word Processor 20	DOS Shell
ACTIVISION	ST SOFTWARE	M-Disk
		Mighty Mail
Music Studio	ATARI	Soft Spool
Mind Shadow	1st Word	Personal Money Manager 32
ARTWORKX	DB Master One	Utilities
Strip Poker	Joust	Time Bandits
S.P. Data Disks each 13	Star Raiders	Major Motion
BRODERBUND		FIREBIRD
Championship Loderunner 18	Text Pro	
Karateka	Paint Pro	Starglider
Loderunner 23	Datatrieve	The Pawn29
Print Shop 28	Power Plan	
Print Shop Companion 24	PC Board DesignerCALL	Regent Base 67
Graphics Library 1,2, or 3 ea 16	ACCESS	Regent Word II67
DATASOFT	Leader Board 26	SIERRA-ON-LINE
Alternate Reality 27	Tournament Disks ea 14	ST ONE WRITE
Never Ending Story 21	ACCOLADE	Donald Duck's Playground 19
ELECTRONIC ARTS	Mean 18	Ultima II
Racing Destruction Set 12	Hardball CALL	Kings Quest I, II or III ea 33
Super Boulderdash 12	ACTIVISION	Spage Quest
Touchdown Football 12	Hacker	TIMEWORKS
Ultima IV	Hacker II	Data Manager ST 52
Many Other Titles CALL 12	Little Computer People 31	Swift Calc ST
EPYX	Paintworks	Word Writer ST 52
Summer Games II 26	ANTIC	UNICORN
Winter Games 26	A-CALC	Math Wizard 26
World Karate Championship 19	CAD-3D	Fraction Action
INFOCOM	Flash29	Decimal Dungeon 26
Hitchhiker's Guide 23	Expert Opinion	Read & Rhyme
Spell Breaker	ARTWORX	UNISON WORLD
All Others	Strip Poker	Print Master
O.S.S.	Bridge 4.0 20	Art Gallery I, II or III ea 19
Action	Peggammon	ST LANGUAGES
Basic XL	BATTERIES INCLUDED	MODULA 254
MAC/65	B-Graph Elite	Developer's Kit
Tool Kits for above ea 19	D.E.G.A.S. Elite	MARK WILLIAMS C
Basic XE	IS Talk	LATTICE C
SSI	Paperclip Elite CALL	GST-ASM
Mech Brigade	Thunder	ASSEM PRO
moon ongado		AGGLINI FNU

Prices Are Per Box/Pack of 10				DISKETTES				Prices Are Per Box/Pack of 10				
51/4"	GEN	ERIC	SONY	MAXELL	BON	NUS	WABASH	31/2	S0	NY	MAXELL	VERBATIM
	SS/DD	DS/DD	SS/DD	DS/DD	SS/DD	DS/DD	SS/DD	0 /2	SS/DD	DS/DD	SS/DD	SS/DD
2-5	6.95	7.95	9.50	11.95	8.95	10.95	8.50	2-5	15.00	24.00	15.00	14.00
6-10	5.95	6.95	8.50	10.95	7.95	9.95	7.50	6-10	14.00	22.00	14.00	13.00

.12 29 .10

Rainbow Colored Centech Disks (2 ea. of 10 colors per pkg) . . . . . . . . 17

"Silver" Centech Disks (20 Pack) . . .

#### TO ORDER, CALL TOLL FREE **1-800-255-**

M-F 9am - 9pm • EST • SAT 10am - 4pm Ohio Residents, Order Status or Tech, Info Call (513) 294-6236

TERMS AND CONDITIONS

<sup>•</sup> NO EXTRA CHARGES FOR CREDIT CARDS! • We do not bill until we ship • Minimum order \$20 • C.O.D. to continental U.S. only, add \$3 • Ohio residents add 6% sales tax • Please allow 3 weeks for personal or company checks to clear • Shipping/Handling: (Call for Quote). Hardware, minimum \$4; Software and most accessories, minimum \$3 • Overnight shipment available at extra charge • We ship to Alaska, Hawaii, Puerto Rico (UPS Blue Label Only), APO, and FPO • Canadian orders, actual shipping plus 5%, minimum \$5 • All defective products require a return authorization number to be accepted for repair or replacement • No free trials or credit • Returns subject to 15% re-stocking charge • Due to changing market conditions, call toll free for latest price and availability of product. FOR YOUR PROTECTION OF CREATED CARDS CAR TION, WE CHECK ALL CREDIT CARD ORDERS FOR FRAUD. CIRCLE #107 ON READER SERVICE CARD



## 8-bit news!

#### A NEW WORD PROCESSOR OUT FROM XLENT

The First XLent Word Processor by David Castell, sold through XLent Software, utilizes a joystick and icon interface. With this program, you can edit two documents simultaneously, obtain assistance from the on-line help screens, combine graphics and text on Epson or compatible printers, print double columns with XL/XE computers, customize your own

printer drivers, and print custom characters onscreen. This package is also compatible with XLent's **Megafont II+**, and it includes a print spooler for the 130XE. Two versions, for 48K and 64K, are included.

It's \$29.95; XLent Software, P.O. Box 5228, Springfield, VA 22150 — (703) 644-8881.


CIRCLE #139 ON READER SERVICE CARD

#### JAPAN ON \$19.95 A DAY

SubLogic is offering scenery disks for their 8-bit Flight Simulator II, adding new areas to explore via air. The San Francisco "Star" disk displays the Bay area in detail, for conventional visual flight and sightseeing jaunts. All the mountains, lakes and waterways are shown, in all the correct locations, as well as major buildings and many major structures in San Francisco, San Jose and Oakland.

Alcatraz Island, Fisherman's Wharf and the Golden Gate, Oakland Bay Bridge and Dumbarton bridges are all there, too. The airports are highly detailed; many include the hangars and refueling stations. All the local VOR and NDB transmitters are shown, as well.

The Japan Scenery disk supplies close-ups from Tokyo to Osaka, with both VFR and IFR cross-country navigation. Downtown Tokyo is depicted in great detail. While "touring" the city, be sure that you don't miss Tokyo Tower, the Palace grounds and the canal network. No, come to think of it, be sure to miss them; we don't want any collisions! Other tourist sights for your pleasure include Mt. Fuji, the Osaka-



San Francisco's Fisherman's Wharf.

jo castle and Shin Kansen bullet train. There are also many mountains, lakes and clearly drawn airports for the user to be view via this remarkable software.

Éach disk is packaged with a detailed sectional chart, and airport and nav-aid directories. Each is \$19.95, for use in conjunction with **Flight Simulator II**. SubLogic Corporation, 713 Edgebrook Dr., Champaign, IL 61820 — (217) 359-8482. CIRCLE #102 ON READER SERVICE CARD

#### **CHIPMUNK BACK-UP SOFTWARE**

The latest back-up software for 8-bits, this one unprotects many times when others fail. **Chipmunk** is said to work on any drive, includes copiers for any 8-bit of 48K or more—and has a special 130XE version, with one-pass capability. New parameters will continue to become available. Undelete, unlist and autorun utilities come in this package.

One interesting note on **Chipmunk**; check the disclaimer on the back. "By opening this package, you agree to be bound by the terms of this notice [referring to pirating]. If you are not willing to comply, please return the unopened program for a full refund." **Chipmunk** itself is not copy protected.

Retail is \$34.95, from Microdaft, 19 Harbor Drive, Lake Hopatcong, NJ 07849.

CIRCLE #132 ON READER SERVICE CARD

#### WRITE YOUR OWN MUSIC VIDEO

With Virtuoso, you can now generate text, graphics and music. Full-color graphics can be created via keyboard, KoalaPad or mouse. Images can be moved at varying speeds, and enlarged, reduced or rotated 360 degrees.

Music can be simultaneously added to your graphics, and coordinated with them. The speed, melody and volume can be controlled as you change the graphics.

Multiple windows are feasible, so that any graphics can be intermingled with text. Thus, words, song lyrics or a story line can be displayed to accompany the pictures. All these images and sounds can be transmitted to other **Virtuoso** owners via modem or printer.

At \$49.95. Virtusonics Corp., 123 Duke Ellington Blvd., New York, NY 10025 — (212) 316-6744. CIRCLE #155 ON READER SERVICE CARD

#### OTHER NEWS

Hard-to-find ribbons and ink rollers for your Atari printers aren't anymore. They're now available for the Atari 820, 825, 1025, 1027, ST124/SMM804 and DMM304. Along with black, you can buy them in blue, green, brown, purple, yellow and red. Contact Typerite Ribbon Mfg., Inc., 38-04 48th St., Long Island City, NY 11104 — (718) 784-3535.

CIRCLE #156 ON READER SERVICE CARD

All specially marked DataSoft packages will contain a card allowing the buyer to receive a free game of his choice through January 31, 1987. Proof of purchase must be included, along with \$4.95 for shipping and handling. Games in the promotion are Crosscheck, Gunslinger, Alternate Reality—The City, Alternate Reality—The Dungeon, Video Title Shop, 221 B Baker Street, Mind Pursuit, Mercenary—Escape From Targ, Theatre Europe and The NeverEnding Story. Details are included with the software. IntelliCreations/Datasoft, Inc., 19808 Nordhoff Place, Chatsworth, CA 91311—(818) 886-5922.

CIRCLE #157 ON READER SERVICE CARD

DataSoft has also just announced several new titles. Tobruk, a recreation of the desert battle that threatened England's presence in North Africa, is a tank simulation with arcade sequences. Bismarck puts you in command of the infamous German battleship or the Royal Navy. Swords & Sorcery is a roleplaying fantasy game, taking the player into underground corridors on a dangerous quest. In Saracen, you're a young crusader journeying through 100 mazes of increasing complexity, in an attempt to find and destroy the evil Saracen warrior. And, last, Black Magic is also a 100-screen adventure that pits good against evil. Prices on these have yet to be announced. CIRCLE #158 ON READER SERVICE CARD

OSS has announced a new line of software, **Bareware**, with prices reputed to be under \$25.00—many including source codes. **Bareware** will be supported by mail only, and all documentation will be on disk. None of the products are to be copy protected.

Authors whose programs fit this concept should send a SASE for the submissions kit. Optimized Systems Software, Inc., 1221 B Kentwood Ave., San Jose, CA 95129 — (408) 446-3099. CIRCLE #159 ON READER SERVICE CARD

## BRING IN THE NEW YEAR W

#### ATARI XL • XE • 400/800 COMPUTERS

#### **ATARI 130XE**

& 2 FREE Programs our choice \$139

This is shipped price anywhere in Continental USA

> ATARI 850 INTERFACE ONLY \$115

**SAMSUNG 14" COLOR COMPOSITE** MONITOR \$149

#### ANIMATION STATION GRAPHICS TABLET

(Software will dump to printer)

\$49.95

#### ATARI 1050

iiiiiii

Disk Drive with D.O.S. 2.5 included \$135

This is shipped price anywhere in Continental USA

> ATARI XM-301 MODEM ONLY \$39.95



iiiiiii

**NX-10 PRINTER** 8 SUPRA 1150 INTERFACE \$259

ATARI XMM801 Printer with built-in ATARI Interface \$139

Limited Supply On Hand

#### PRINTERS

NX-10 209	ND-15Call	Panasonic 1091219
NL-10	NR-10Call	Panasonic 1080i219
NP-10 Call	NR-15 Call	Panasonic 1091i 279
NX-15 Call	NB-15 Call	Citizen 120D Call
ND-10	Powertype 229	

#### PRINTER INTERFACES

...59.95 P.R. Connection ........64.95 Supra 1150 ....

#### **Buy the** EPYX 500XJ **Joystick for** \$12.95

When combined with any order purchase

**PANASONIC 1080i** 8 SUPRA 1150 INTERFACE <sup>5</sup>259

#### **MODEMS**

Prometheus 1200 299	
Maxwell 1200 229	
Supra 1200 AT 169	
Atari XM-301 39.95	
Supra 300 AT	
Avatex 1200 HC 135	

Koronis Rift . . . . . . . . 11.95 BallBlazer ........11.95 Rescue on Fractalis ...11.95

\*SUPER SPECIAL PRICES EFFECTIVE **NOW THROUGH FEBRUARY 28, 1987** 

World Karate Championship . . . . 19.95 Temple of Apshai Trilogy . . . . . . . . . . . 24.95 Summer Games . . . . 24.95

#### ATARI 800 **130 XE SOF**

7 417 4141	-
ACTIVISION	В
Designer Pencil 17.95	Ka
Cross Country Race 17.95	Pri
Hacker 17.95	Ba
Mindshadow 17.95	Pri
Music Studio 23.95	
Space Shuttle 17.95	Pri
INFOCOM	N
Deadline 29.95	Sile
Enchanter 24.95	Ac
Infidel 24.95	F-1
Planetfall 24.95	De
Sorcerer 24.95	Ke
Starcross 29.95	Cri
Suspended 27.95	Co
Witness 29.95	To
Sea Stalker 24.95	E
Cutthroats 24.95	Ar
Suspect 27.95	Ar
Hitchhiker 24.95	M
Zork I 24.95	Re
Zork II or III 27.95	M
Wishbringer 27.95	M
Spellbreaker 29.95	Pir
Ballyhoo 27.95	O
Fooblitsky 27.95	Se
Moonmist 23.95	Fir
Leather Goddess 23.95	Ra
OPTIMIZED	Su
SYSTEMS	C
Basic XE 49.95	A
MAC 65XL 47.95	To
Action 47.95	Lo
Basic XL	C
All Tool Kits 19.95	U

#### RODERBUND arateka . . int Shop . nk Street Writer rint Shop Graphics I, II or III . . . . . . . . 19.95 t. Shop Companion . . 27.95 **MICROPROSE** 23.95 crojet . . . . . 15 Strike Eagle 23.95 27.95 23.95 ecision in Desert. ennedy Approach. rusade in Europe onflict/Vietnam . 27.95 27.95 19.95 op Gunner ... LECTRONIC ARTS rchon . . . . . . rchon II . . . . . 24.95 11 95 19.95 19.95 19.95 . 11.95 fusic Construction nball Construction 11.95 11 95 29.95 inancial Cookbook . lacing Destruction . . . uper Boulderdash . . . Thessmaster 2000 . . . . 11.95 . 11.95 . 27.95 . 11.95 age of Adventure . uchdown Football 11.95 ords of Conquest ... Ogre..... Ultima I.....

Starfleet One

	DATASOFT
SYNAPSE           Syncalc         32.95           Synfile         32.95           Loderunner's Rescue         20.95           Syncalc Templates         16.95           Syncalc Templates         16.95           Essex         27.95           Mindwheel         27.95           Brimstone         27.95           XLERNT SOFTWARE         Megafort           Megafort II         17.95           Page Designer         21.95           Typesetter         24.95           Megaffier         21.95           Rubber Stamp         21.95           Print Shop Interface         19.95	DATASOFT
P.O. Box 17882, Mi ORDER LIF Mon-Fri. 11 a.m 7 p.m. CS	NES OPEN

To Order Call Toll Free

800-558-0003

For Technical Info, Order Inquiries, or for Wisc. Orders

351-2007

Flight Simulator34.95
Sargon III
Ramrod XL 69.95
Universe 59.95
Strip Poker 23.95
Micro League Baseball 27.95
Harcourt/Brace S.A.T 59.95
Ultima II
Ultima III
Ultima IV 41.95
General Mgr./MLB27.95
Fight Night 19.95
Hardball 19.95
Miniature Golf 23.95
Leader Board27.95
Battle Group 39.95
Golden Pass 23.95
Guild of Thieves 29.95
The Pawn 29.95
Tenth Frame 27.95
Phantasie 27.95
On Track Racing

Leader Board

Silent Butler . .

Atariwriter Plus . . Warship . . . . . . Access Triple Pak . .

US Doubler . . . . . Spy vs Spy 1 & 2 .

Tourn Disk/Leader Bd .

21.95

16.95

MISCELLANEOUS

331	
Carrier Force 37.9	
Wargame Constr. Set27.9	5
Cosmic Balance24.9	
Cosmic Balance II 24.9	5
Broadsides24.9	5
War in Russia 49.9	5
50 Mission Crush 24.9	5
Questron32.9	
Rails West 24.9	5
Computer Ambush 37.9	5
Computer Baseball 24.9	5
Reforger 88 37.9	5
Fighter Command39.9	
Breakthru/Ardennes 37.9	5
Field of Fire 24.9	5
Imperium Galatium 24.9	
Oper. Market Garden 32.9.	5
Kampfgruppe 37.9	5
Comp. Quarterback 24.9	5
Colonial Conquest 24.9	5
Gemstone Warrior 21.99 Six Gun Shootout 24.99	5
Six Gun Shootout 24.9	5
Battle of Antietam 32.9	5
USAAF 37.9	5
Nam 27.9	
Panzer Grenider 24.9	
Mech Brigade 39.9	5
Wizard's Crown 27.9	
Gettysburg 39.9	5
EPYX	
Rescue on Fractalus 24.9	5
The Eidolon 24.9	
Koronis Rift 24.9	
Ballblazer 24.9	
Summer Games 24.9	5
World Karate 20.9	
	_

No surcharge for MasterCard

34.95



Wargame Construction . . 20.95 MLB Box Score/Stat . . . . . 19.95 Executive Disk/Leader Bd . 16.95

ORDERING INFORMATION: Please specify system. For fast delivery send cashier's check or money order. Personal and company checks allow 14 business days to clear. School P.O.'s welcome. C.O.D. charges are \$3.00. In Continental U.S.A. include \$3.00 for software orders, 4% shipping for hardware, minimum \$4.00. Master Card and Visa orders please include card #, expiration date and signature. Wi residents please include 5% sales tax, HI, AK, FPO, APO, Puerto Rico and Canadian orders, please add 5% shipping, minimum \$5.00. All other foreign orders add 15% shipping, minimum \$10.00. All orders shipped outside the Continental U.S.A. are shipped first class insured U.S. mail. If foreign shipping charges exceed the minimum amount, you will be charged the additional amount to get your package to you quickly and safely. All goods are new and include factory warranty. Due to our low prices all sales are final. All defective returns must have a return authorization number. Please call (414) 351-2007 to obtain an R.A. # or your return will not be accepted. Prices and availability subject to change without notice.

## ATARI 520

\*Including RGB or Monochrome Monitor, Mouse, Disk Drive, Basic, Logo, Neochrome, 1st Word, TOS on ROM, and RF Modulator CALL

MONOCHROME SYSTEM

**RGB/COLOR SYSTEM** 

\*Including RGB or Monochrome Monitor, Mouse, Double-sided Disk Drive, Basic, Logo, Neochrome, 1st Word, TOS on ROM, and **Built-in Power Supply** 

**CALL FOR CURRENT PRICE** 

## \*All ST System Packages are sold with a Comput Ability... 90 day warranty.

SUPRA **20 MEG 3.5 INCH** HARD DRIVE only

\$679

ATARI SF 314 **DISK DRIVE** 

Double sided/ 1 Megabyte storage

**5100** 

**OKIMATE 20 COLOR PRINTER &** ATARI ST PLUG N' PRINT

> This is a shipped price anywhere in Continental USA

ST MODEM PACKAGE NEW AVATEX 1200HC MODEM 1200 Baud-Hayes Compatible

ST MODEM CABLE

ST TALK **TELECOMMUNICATIONS PACKAGE** 

WE RECEIVE ST PRODUCTS ON A WEEKLY BASIS. IF YOU DON'T SEE IT HERE . . .

CALL

ST ARCADE GAMES

SUPER Defender of the Crown . 31.95

MICHTRON

Calendar . . . .

Cornerman

BBS

. 34.95

. . Call . 34.95

20.95

34.95



\*ST SUPER SPECIAL PRICES EFFECTIVE NOW THRU FEBRUARY 28, 1987

#### ATARI 520 ST

NOTE: Buy Fuji Diskettes at these low prices when added to any other order.

ST ACCESSORIES

Flip n' File II-Micro . . . . 19.95 Dustcovers . . . . Call 3.5 Disk Drive Clean Kit . Call

Mouse Pad . . . . . . 8.95 Mouse House . . . . . 6.95

Noise/Surge Prot. . . . 34.95

34.95

32.95

74 95

..19.95

49.95

RCA 6 Way

Middiplay .

Right 90

Anti-Glare Screen

ST UTILITIES

Micro-Cookbook . . . .

CZ Droid . . . . . .

Macro-Manager . . .

ABACUS
Textpro
Datatrieve 37.95
Forth/MT37.95
Paintpro 37.95
Textdesigner 37.95
Assempro 37.95
PC Board Designer 169.95
Abacus Books Call
Powerplan 37.95
ST GRAPHICS
Degas 27.95
Degas Elite 52.95
Easy Draw
Paintworks
Super Graphics 33.95
New Tech Color Book 16.95
Graphic Artist 149.95
Real Cadd
Aegis Animator ST 49.95
INFOCOM ST
Forever Voyaging 29.95
Bally Hoo 25.95
Cuthroats 25.95
Deadline
Enchanter 25.95
Hitchiker 25.95
Infidel 28.95
Leather Goddess25.95
Moonmist 25.95
Planetfall 25.95
Seastalker 25.95
Sorcerer28.95
Spellbreaker31.95
Starcross
Suspect 28.95
Suspended
Trinity25.95
Wishbringer 25.95
Witness25.95
Zork I 25.95
Zork II or III 28.95
ST WORD
PROCESSORS
Final Word 89.95
Paperclip Elite 64.95
raperciip Einte

Habawriter . .

Regent Word II

Wordwriter ST

64.95

27.95 Echo . . . . . . . . . . . . . . Flipside 27.95 Goldrunner ...... Kissed .... .54.95 M-Disk 27.95 Major Motion . . . . . Mi-Term . . . . . .34.95 Michtron Utilities . . 39.95 Cards ...... The Animator 27.95 27.95 . 27.95 . 34.95 Time Bandits . . . . . . Mighty Mall . 54.95 Pinball Factor 27.95 Football Wizard . Financial Future . 27 95 Eight Ball ..... 20.95 Dot Driver 34.95 Super Conductor 49.95 Hard Disk Backup . 27.95 ST LANGUAGES Personal Pascal . Fast Basic . . . . Fast C Compiler 89 95 199.95 Fast Fortran . . Mark William's C 129.95 Metacomco Pascal Macro Assembler . 74 95 59.95 Lattice C . . . . . . Fast Cobol 199.95 Metacomco BCPL . . . Cambridge Lisp . . . . 109.95 139.95 Modula II .. Metacommco Make 49.95 Modula II/Developer Vers 104.95

ST BUSINESS Professional ..... VIP Lite 99.95 52 95 SBM Point of Sales .... Sierra One Write (ea.) Financial Cookbook ... 84.95 69.95 34.95 DAC Pavroll ..... 49.95 . . Call 52.95 Dollars and Sense . 69.95 BTS Spreadsheet . . . . . CASIO KEYBOARDS ST EDUCATIONAL Decimal Dungeon . . . . 27.95 Fraction Action . . . . . 27.95 Kinderama ...... Read & Rhyme ..... 27.95 27.95 Animal Kingdom . Teddy Bear/Rainy Day 24.95 33.95 33.95 Math Talk . . . . . . . . . 33.95

First Shapes 33.95

DESKTOP **PUBLISHING** Drawrite. EST. 1982 P.O. Box 17882, Milwaukee, WI 53217 ORDER LINES OPEN Mon-Fri. 11 a.m. - 7 p.m. CST • Sat. 12 p.m. - 5 p.m. CST

To Order Call Toll Free

800-558-0003 For Technical Info, Order Inquiries, or for Wisc. Orders

414-351-2007

**FUJI DISKETTES** SS/DD 3.5 in. (10 Pk) . . . 15.95 DS/DD 3.5 in. (10 Pk) . . 24.95 ST ADVENTURES Hacker

.33.95 Hacker II 24.95 19.95 Black Cauldron . . . Apshai Trilogy . . . Universe II . . . . 47.95 The Pawn . 29.95 Alternate Reality Coveted Mirror . . . .16.95 Golden Pass . . . . Guild of Thieves . Dungeon Master 29.95 .29.95 Tass Times . . . . . . .33.95 27.95 Ogre . . . . . . . . . . . . . . . . .27.95 Gateway 33 95

.33.95

.33.95

39.95

33 95

.27.95

King's Quest II or III Phantasie II . . . . . . ST PRINT UTILITIES

Sinbad the Sailor . . . .

Balance of Power . . .

Megafont ST . .24.95 Typesetter Elite . . . . . . . . . 32.95 ST TELECOMM PC Intercom ... 79.95 ST Talk ... 17.95 I.S. Talk ... 39.95

ST DATABASES DB Master One . . . . . .

Bridge 4.0 . . ...20.95 W/inter Games 77 95 27.95 Phantàsie 27.95 29.95 .27.95 .33.95 Brattacus . . . . . . Donald Duck . . 20.95 . 27.95 . 34.95 Flight Simulator II . . Champ. Wrestling. 27.95 World Games . . . . 27.95 Video Vegas . . . . . . Blazing Paddles ... 24.95 Strip Poker ...... Starglider ..... . 27.95 . 29.95 Alternate Reality 33.95 33 95 . . Call . . 33.95 Joust. 20.95 32.95 Chessmaster 2000 27.95 29 95 .33.95 WWF Micro Wrestling 39.95 . 32.95 . 27.95 . 20.95 Star Raiders . . . . . . . . Super Cycle . . . . . . 27 95 . . Call 27.95 . . Call . 29.95 . 27.95 Mastertype . . . . . . . . . 24.95 39.95 29.95 24.95 ST Karate . . . . . 24.95 ST Protector ...... Space Station ..... 23.95 .24.95 Psion Chess ..... Intracourse . . 69.95 Championship Baseball '86 . Call GFA Championship FootballCall

surcharge for MasterCard





ORDERING INFORMATION: Please specify system. For fast delivery send cashier's check or money order. Personal and company checks allow 14 business days to clear. School PO.'s welcome. C.O.D. charges are \$3.00. In Continental U.S.A. include \$3.00 for software orders, 4% shipping for hardware. Minimum \$4.00. MasterCard and Visa orders please include card #, expiration date and signature. WI residents please include 5% sales tax. HI, AK, FPO, APO, Puerto Rico and Canadian orders, please add 5% shipping, minimum \$5.00. All other foreign orders add 15% shipping, minimum \$10.00. All other shipped outside the Continental U.S.A. are shipped first class insured U.S. mail. If foreign shipping charges exceed the minimum amount, you will be charged the additional amount to gety outprackage to you quickly and safety. All goods are new and fulde factory warranty. Due to our low prices all sales are final. All defective returns must have a return authorization number. Please call [414] 351-2007 to obtain an R.A. # or your feturn will not be accepted. Prices and availability subject to change without notice.



Meet the crew of ANALOG Computing...From the top left, clockwise: Michael J. Des Chenes, Charles Bachand, Lee H. Pappas, Douglas Weir, Robin Levitsky, Edythe Stoddard, Patrick J. Kelley, Clayton Walnum, Connie Moore (and Garrett), and, in the center, Diane L. Gaw. You have no idea of the diatribes delivered to get these photos of our staff—holding still—for publication.

# A history of ANALOG Computing

#### And the future looks bright, indeed.

by Diane L. Gaw

STAR DATE...No, actually, that's going too far back. But the publishers of ANALOG Computing, Michael Des Chenes and Lee Pappas, did meet at a Star Trek convention in New York City in 1978. Finding that they were from neighboring towns in Central Massachusetts, they developed a comraderie based on shared interests. One of these was a love of gadgets, specifically, computers.

Although neither one really had a "background" in computers, Lee had put together a MITS Altair, the first microcomputer available, 'way back in 1975. A graduate of Worcester Polytechnic Institute, he'd taken only one computer course, in high school. Mike's first computer was a 400, but he had always been a gifted putterer, building all sorts of models, taking things apart and working on cars. Both were fascinated by computer games and the inner workings of the computers themselves.

The duo found very little information available to assist Atari owners who actually wanted to use their computers—for something other than playing games. Being tinkerers and talkers, our dynamic duo had an edge in understanding computers—and in meeting and drawing ideas from other users. So the concept for ANALOG Computing was born, at about the same time that the two decided to open an Atari

dealership just outside of Worcester, Massachusetts, in a section of Leicester called Cherry Valley (really).

Charles Bachand and Patrick Kelley had joined Lee and Mike early on in the project, during 1981. When the four weren't defending cities from enemy missiles onscreen, they were kept busy researching costs and sources for publication, and setting up and running the dealership. Charlie and Lee, with basic computer knowledge, set out to write programs and find material for the magazine, while Pat manned the Atari store and Mike became de facto business manager. It was a hectic time, but one filled with dreams and hard work.

The first issue appeared on the market in February of 1981. Called A.N.A.L.O.G. 400/800 Magazine, the acronym stood for "Atari Newsletter And Lots of Games." The dealership thrived, luring customers and browsers from paper delivery boys to Mick Jagger (who looked in during his stay at a nearby recording studio).

By the end of 1981, the A.N.A.L.O.G.ers had found that, although buyers were originally attracted to Ataris for its entertaining video games, new Atari owners soon became aware of—and curious about—the business and educational functions of the equipment. In early December of that year, Lee founded a users' group, to keep people informed about new developments and new uses for their computers.

A.N.A.L.O.G. 400/800 Magazine, natu-

rally, lead the pack in bringing out utilities and tutorials for the interested public. And there was far more interest than even Mike and Lee had suspected. From 4,000 copies of the first issue, they were up to 20,000 copies by the fifth issue, in early 1982. (Holy hackers, Batman!)

Those early editions included tips on how to get around the bugs in your machine, rumors of what was happening in the computer industry, games like Maze Rider and Maniac!, articles on the vertical blank interrupt and player/missile graphics, and straightforward reviews of all the new software—reviews that never minced words.

Springfield, Missouri's Tom Hudson was able to join the technical staff via mail for issue 2. He moved to Massachusetts as a full-timer in May of 1982. What Charlie could tell you about computer hardware. In issue 4, Jon Bell's artistic talents entered A.N.A.L.O.G.'s pages. He also moved up from Missouri, in January 1982, to be a full-time crew member. Craig Patchett was a part of the technical staff for a time in 1982, and Brian Moriarty signed on for issue 10, in 1983. The "newsletter" was gaining a staff—rapidly becoming more and more professional.

From the start, the magazine had gained a reputation for honest reporting. Whether a software publisher was an advertiser or not, readers *knew* they could depend on

## ANALOG's history continued

A.N.A.L.O.G. to tell them whether a program was worth the price or fit only for the trash can.

In issue 6, the publication's name was altered; it became the now-familiar ANA-LOG Computing, but the magazine's spirit remained the same. It was a part of the Atari adventure, a means to communicate with fellow Atari owners. It was an adventure in itself.

Those of us who worked in "real" businesses watched Mike and Lee with admiration and envy. At that time, I was the manager of the composition house which did their typesetting. My bosses thought the ANALOGers were just crazy; I (who'd been fascinated by computers and science fiction since junior high) was positive they were crazy, but I knew their timing was good. Yet how, we asked ourselves, could these two put out such a successful publication—and still be found, on occasion, playing Star Raiders?

The answer: the staff of ANALOG Computing was motivated. They would band together to get the magazine done, often working late into the night. The rest of the time, it was their job to explore, to play, to communicate with fellow users, to come up with new ideas.

When Lee was sending alien spaceships down in flames, when Tom was glued to the monitor, when Jon was attached to his KoalaPad for hours—they were all hard at work. To anyone who had worked in, say, an insurance office, it seemed as if they were playing. But Mike's and Lee's inherent business sense could be seen in the personnel they recruited and the success of ANALOG Computing.

Issue 11 brought the magazine into the world of more regular publication. It was released for April/May 1983 and included Tom's first data-checking for type-in programs, C:CHECK, as well as his Moving Missiles in BASIC and Brian's Adventure in the Fifth Dimension. Tom, a natural at photography, and Jon, with an artistic imagination, collaborated on many covers, swathing the offices with black shrouds to obtain their special effects.

With issue 15, January 1984, ANALOG Computing became a monthly. Its circulation had risen from 58,000 a month for the previous year to 70,000. The 600XL, featured on that cover, had just come out, and ANALOG Computing reviewed it to usher in the "new era" of products.

Mike and Lee were truly publishers now, contributing artistic and subject ideas, but having almost no time for actual writing. Mike's time was taken up more and more with the organizational and advertising efforts; Lee took on the work of public relations and author assignments. Jon had become Managing Editor, while Brian was now the Technical Editor, with Pat in control of distribution. Kyle Peacock and Tony Messina were frequent contributors, and

Braden Griffin began **Griffin's Lair**'s educational software reviews.

To anyone watching from outside, it was still a motley crew. . . but it was definitely a team. ANALOG Computing had found a niche in the industry. The dreamers and hackers had grown along with Atari, and had helped their readers develop and learn along with them.

Lee, Mike and Jon insisted on being first with news of the Atari community—even if that meant working late and delaying a deadline. And the magazine was the only one to tell readers exactly what was happening behind the scenes. Whither Atari? and Darkness at Noon were critical pieces which took realistic looks at that company's future—even when the truth hurt.


ANALOG Computing was first to feature the 520ST on a cover, the May 1985 issue. This was no mean feat; the ST really hadn't been released at the time of the photo. The resourceful crew managed to bring readers their first glimpse of the 16-bit machine via a mock-up. ANALOG Computing was also the first to give impressions of the 16-bit Atari, in issue 32, July 1985. It was literally snatched up at that June's CES; everyone wanted to read about the new ST. The staff was proud to see that their magazine remained the real Atari resource.

Eventually, some original staff members grew restless, eager to move on. Remember, these are people who truly want "to boldly go where no man has gone before." Brian left for Infocom, to write the impres-

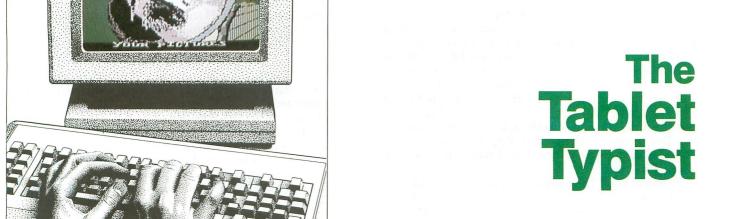
sive Wishbringer and Trinity. With his departure, I joined the group as Production Editor. Robin Levitsky came along a bit later, to help out with accounting chores for the business.

Tom, whose programming and graphic skills no reader will question, made the move into independent programming. His success with DEGAS (which started out as HUDdraw in these very offices) for Batteries Included has assured his place in that world. When Jon headed back to Missouri with Tom, I took over as Managing Editor. Edythe Stoddard was hired to help with production, and the inimitable Clayton Walnum was recruited for our technical staff. Shortly afterward, Douglas Weir came on-line to help meet the increasing demand for ST material. Connie Moore. our graphics specialist also started at that time, while Jane Sullivan helps as needed with editing and proofreading chores.

For Mike and Lee, ANALOG Computing has become a way of life. Just when they think they might like to move on to a different venture, there seems to be a new idea in the offing...like a separate magazine devoted solely to the ST computers. The publishing world never runs out of challenges to be met. It's an exciting, often controversial field, where you need all of the skills you may ever have used in a video game—and more. Dodging aliens' blasts is tame, compared to maintaining the #1 Atari magazines.







## Enter text on your illustrations, with varied fonts and colors—even multicolor.

by Matthew J.W. Ratcliff

The main problem with Micro Illustrator (as in Micro Painter, KoalaPad and the Atari Artist) is the fact that you cannot easily title your works. To sign your masterpiece, you must write freehand. To prevent fatal goofs, you must save the work before attempting this last step, because if you slip up, you'll have to reload the picture. Also, it would be nice if you could put text over some graphics screens—for VCR titling, for example. This is where The Tablet Typist comes in.

The bridge.

The **Typist** will load an "uncompacted" picture file and allow you to type in either of two font sizes on the picture. The program supports custom character sets, letting you label your picture in many different fonts on a single display. Different character colors are easily selected, and even multicolor characters can be "typed" directly onto your picture.

To prevent tedious saves and loads, this program has instantaneous (well, almost) picture backup and restore in memory. It emulates the Atari text editor (i.e., control arrow cursor positioning), regardless of which font size is in use. A joystick can be used to fine position the cursor—and subsequent characters—anywhere on your picture. The resultant "labeled" picture may be saved, then reloaded into your version of **MicroIllustrator** (**MI**) for further graphics development. It may be sent to the printer with your favorite graphics dump utility (such as Jerry Allen's **Print Wiz**), or recorded on your VCR for impressive title screens. Sound interesting?

#### Mr. D:PICTURE.

The Koala and Atari touch tablets save their picture files in "compacted" format, while the joystick version, Micro-

Painter, always saves in an uncompacted format. The Typist will load an uncompacted file called "D:PICTURE" for editing. With MicroPainter, give your save file this name. If you have a Koala or Atari tablet, you need only press the greater-than (>) key to save the picture to disk as an uncompacted file. The file created is automatically named PICTURE on drive 1. To load D:PICTURE back into either of these versions of MI, just press the less-than (<) key.

Typing It In.

The first listing is the BASIC program, The Tablet Typist. I suggest that you type it in, verify it and save it to a fresh DOS disk as D:TABLETYP.BAS. This program gets its speed and versatility from four (count 'em, four) machine language USR routines. To avoid a long initialization delay or cryptic machine language string equates, the Typist uses a "system" file. When the program is run, it looks for a file called D:TYPE.SYS, which contains three of these USR routines. (You will have to type the one in Line 180, but it's only seven characters.)

Type, verify and save Listing 2. This program creates the TYPE.SYS file when run. Now, copy all your favorite character sets to this **Typist** disk. Give them a .SET extender. The custom character set feature will be covered in more detail below.

#### The menu.

When run, the **Typist** will inform you that it's loading the TYPE.SYS file. After a few seconds, the program menu will appear. Study it before continuing. Press RETURN to exit to the graphics editing screen. Anytime you need a little "Help," just press CTRL-H. The current graphics display is automatically backed up (see below) before displaying this menu again. To continue editing, press RETURN, at which point the graphics screen and picture are restored.

## Tablet Typist continued

#### The text entry.

Loading and editing a picture is entirely optional. If you like, you can immediately begin typing text. This could be saved and have graphics added to it later, with your favorite version of **MI**. The edit screen first appears as your typical graphics mode 8+16, a blue display with a tiny flashing "cursor" in the upper left. "But I thought **MI** used a custom mode 7+ display," you say? True, just type a key. The first time you add something to the screen, a routine is called to convert the mode 8 display list to mode 7+. This is a "feature" best appreciated when you load a file (see below).

Technical note: The mode 7+ screen is a four-color one, 160 by 192. There is no GRAPHICS command for this mode on the 400/800 machines, but it's mode 15 on the XL/XEs. I used the display list modification technique for special effect and compatibility with all 8-bit Ataris.

The program defaults to font size 1, an equivalent to Atari graphics mode 1 characters. Press a key, any key. Press the Atari logo key and type inverse characters, if you like. If you make a typing error, just press BACKSPACE. To "jump over" characters, you can use the CTRL-ARROW keys. INSERT and DELETE functions are not supported, however. Press the RETURN key to move to the beginning of the next line.

Use a joystick in port 2 to move the flashing cursor. It starts slowly and speeds up as you hold the stick. This allows for fine positioning and fast moves across the screen. Since MI assumes that your tablet is in port 1, there's no need to swap tablet and joystick between programs. The stick is best used for fine positioning of characters. Once you begin typing a line of text, the CTRL-ARROW keys are better for cursor positioning.

Any typeable character can be entered and displayed anywhere on the screen. If you want inverse or control graphics characters, type them just as you would on a mode 0 display. Some control keypresses are reserved for commands. You can type these keys on the screen by pressing ESCAPE first.

#### The ins and outs.

Once in the edit mode, press the CTRL-L key to load D:PICTURE. The **Typist** will beep once, to remind you to get the disk ready. Press RETURN to execute the load. Any other keypress will abort, so you don't accidentally wipe out the current display. The file will be loaded into the "backup" buffer, "restored" to the mode 8 display, and then the mode 7+ conversion is completed. It's a quick process and an interesting special effect. Once you've typed to your heart's content, use CTRL-S to save. A double beep will be sounded as a prompt. Press RETURN to execute, or any other key to abort.

#### Quick copy.

If you really goof a picture with typing mistakes, just press CTRL-R. Zap, the screen is restored to its original form. When you have a "really nifty" display, just press CTRL-B to make a backup. Anytime you plan to try something unusual, use the backup feature. If you don't like the result, CTRL-R will repair the damage pronto. Keep in

mind that the CTRL-H and CTRL-F commands exit the edit screen to display a menu. Before this is done, a backup is executed automatically.

#### Sizing it up.

The **Typist** allows you to type in two different font sizes. The default is size 1. Press CTRL-Z to switch to the larger characters, which are "double width." Note that the small characters can be located at any pixel position, with the joystick (1 pixel resolution). When in the large font, you may notice that a character will shift a little to the left or right when typed. The USR routine for the larger characters rounds off to the nearest "byte boundary" (4 pixel resolution). Keep this in mind when using the large font, and use the backup/restore facility to best advantage.

#### Multi-fonts.

Press CTRL-F for a directory of all the fonts on drive 1. These character set files should have a .SET extender. If you don't have any custom fonts, I suggest that you get a copy of Create-A-Font by Vince Erceg. It appeared in the February 1984 ANALOG Computing (issue 16) and is one of the best public domain character set editors available. You'll have the option to enable the standard Atari font or load and enable a new one. If one was already loaded, you'll have the option to re-enable it.

If you have a favorite character set, put it on your **Tablet Typist** disk with the name D:CHARR.SET. When run, the program will look for a character set file by this name, and install it for the edit mode, if found. Since you're editing a graphics screen, the display doesn't change when fonts are changed. This allows you to type each character in a different font, if desired.

#### Digital crayons.

When you wish to change colors, first type the next character (not a space). Before typing anything else, press CTRL-C. The last character displayed will change colors. You have three distinct colors for the small font and fifteen colors and "patterns" for the large font. Keep pressing CTRL-C until the desired color is displayed, then continue typing.

The colors and patterns achieved with the **Typist** will be the same as they would appear on the **MI** display, with default colors. Experiment with the **MI** color menu on a screen full of mixed font sizes and colors. It will serve as an introduction to the **Typist** and the color schemes available. Use **MI**'s magnify feature to see how the multicolor large font characters are made up. You can use **MI**'s fill feature to change character colors, if desired.

#### **USR** information.

The **Typist** uses a modified version of Tom Hudson's BA-SIC CIO routines, in Lines 130-190. It's used for all file input and output. The string *A*\$ contains a USR routine of mine called "GTIA Textwriter," which appeared in the November 1983 issue of *Compute!* magazine. This utility puts text on any Atari graphics screen from mode 0 (goofy stuff) through mode 15. It works best for mode 11 screens. It creates the large font characters in the **Typist**. The USR call format for "Textwriter" is:

A=USR(ADR(A\$),ADR(T\$),C,LEN(T\$),Y,X)

In this, T\$ is the text to be written, C is the color, and Y,X are the coordinates. Note: That really is Y,X. This USR routine supports special defaults, thus the unusual call format. I suggest that you refer to the article for additional information. The USR routine in C\$ (and some code in page 6, Lines 1850-1860) is "Textplot II," by Mark Grebe (COMPUTE!, December 1982). It creates the smaller font. Its calling format is:

#### A=USR(ADR(C\$),A,C,X,Y)

Here, A is the ATASCII value, C is the color, and X,Y are the coordinates. The final routine is in the string MOV\$, a simple memory move utility:

#### A=USR (ADR (MOV\$), S, D, N)

S is the source address, D is the destination address, and N is the number of bytes.

#### The end.

A touch tablet and a good graphics dump utility, coupled with the **Tablet Typist**, will give you a "complete" graphics package. If you're using the **Typist** for your displays, while recording on the VCR, press the CAPS key to disable the flashing cursor. When ready to continue editing, just press RETURN.

The **Typist** always displays its graphics and text in the "default" colors used by **MI** (POKEd in Line 580). I prefer to use the sophisticated color selection menu of **MI** for making the "final version" of my pictures. If you're recording on the VCR from the **MI** display, don't forget to try the rainbow special effects.  $\blacksquare$ 

The two-letter checksum code preceding the line numbers here is *not* a part of the BASIC program. For further information, see the *BASIC Editor II*, in issue 47.

### Listing 1. BASIC listing.

```
DS 10 REM THE TABLET TYPIST, BY M. RATCLI
    FF
   20 GOSUB 1670
30 CLOSE #C1:OPEN #C1,C4,C0,"K:":GOTO
PB
    330
   40 A=USR(ADR(MOV$),ADR(PIC$),SCR,SCL):
RETURN :REM RESTORE
    50 A=USR(ADR(MOV$), SCR, ADR(PIC$), SCL):
RETURN :REM BACKUP
QQ 60 FOR W=15 TO C0 STEP -C1
        SOUND C0,40,C10,W:SOUND C1,42,C10,W
D 5
    70
        NEXT W
NS 80
   90 SOUND C0,C0,C0,C0:SOUND C1,C0,C0,C0
100 POKE C16,64:POKE 53774,64:FOR W=C1
TO 40:NEXT W
         IF PEEK (CH) <> C255 THEN POKE CH, C25
MD
    110
    5:GOTO 100
   120 RETURN
         IO=IO*C16:IOCB=832+IO:POKE IOCB+C2
JZ 130
    , CMND
    140 ADH=INT(AD/C256):ADL=AD-C256*ADH
   150 NMH=INT(NM/C256):NML=NM-C256*NMH
160 POKE IOCB+C4,ADL:POKE IOCB+C5,ADH
170 POKE IOCB+C8,NML:POKE IOCB+C9,NMH
UF
   160
         I=USR (ADR ("hhhalva"), IO) : ERR=PEEK (
RU
   180
    IOCB+C3)
PZ 190 POKE 195, ERR: RETURN
MZ 200 A=PEEK(560)+256*PEEK(561)
```

```
MI 210 SOUND C0,181,12,C5:50UND C1,185,12
    ,C5
220
          POKE A+C3,78
NO 230 FOR I=A+C6 TO A+98:POKE I,14:NEXT
EK 240 POKE A+99,78
VL 250 FOR I=A+102 TO A+198:POKE I,14:NEX
    260 SOUND C0,C0,C0,C0:SOUND C1,C0,C0,C
    270
          SCMD=C1:RETURN
   280
         XD=PEEK(XC)+C256*PEEK(XC+C1):YD=PE
    EK (YC) : RETURN
         GOSUB 60:A=A-C1:IF A<>C0 THEN 290
A=PEEK(CH):IF A=C255 THEN 300
IF A=154 THEN GOSUB 60:GOTO 300
GET #C1,A:RETURN
GOSUB 340:GOTO 560
   290
    300
    320
   330
          GRAPHICS C0:POKE 752,C1
? "** Tablet Typist By Mat*Rat **"
    340
   350
         ? :? "This utility will load a fil
CK 370 ? "created by KOALA/ATARI Touch ta
    blets"
CQ 380 ? "(saved with 'greater-than' keyp
    ress)":? "and all Micro Illustrator
XN 390 ? "Filename D:PICTURE always used.
YR 400 ? ",
          ? :? "Use the Joystick-2 or contro
BM 410
    1-11
    420
            "arrow keys to move cursor."
YT
            "Type any letters at cursor."
"Use the control key commands:"
LY 430
          ?
YW 440
          ? "^L - Load D:PICTURE (beep promp
OE 450
    t) ii
         ? "^5 - Save D:PICTURE (double bee
NF 460
    p)"
LR 470
             "AB -
                     Backup current screen"
Restore screen"
            IIAR -
XB 480
                     Font size 1, small"
Font size 2, big"
Custom Font control"
            IIAA -
DL 490
JY 500
VU 510
            MAZ
            MAF
            HAC
                      Change color of last char
UI
    520
    typed"
530 ? "AH - Help, This Menu"
540 ? :? "RETURN to BEGIN";
550 A=C1:GOSUB 290:RETURN
.15
ID 540
TI
         GRAPHICS 24:SCMD=C0:ACC=C1:REM SCR
WE 560
         MOD FLAG, ACCELERATION FLAG
CTY=C256:CCT=C1:POKE 710,C0
    EEM
    570
    580 POKE 709,202:POKE 711,40:POKE 712,
0:POKE 708,70:POKE 710,148
F5
    590 IF PCFL THEN GOSUB 60:GOSUB 40:GOS
    UB 200
IJ 600 A=PEEK (560) +256*PEEK (561): SCR=PEEK
     (A+C4)+C256*PEEK(A+C5):POKE 756,CC5
TATE A TO THE TENT OF THE T
          COLOR C3:PLOT XD,YD
COLOR A:PLOT XD,YD
S=STICK(C1):IF S<>15 THEN POKE 77,
MI 650
    660
KA
WB
    670
    CO
ZA 680 DX=(S=C5 OR S=C6 OR S=C7)-(S=C9 OR
      5=C10 OR 5=11)
    690 DY=(S=C5 OR S=C9 OR S=13)-(S=C6 OR
      5=C10 OR 5=14)
          IF
              DX+DY=C0
    700
                           THEN 770
YH 710
          XD=XD+ACC*DX:IF XD CO THEN XD=319
          TF XD>319 THEN XD=C0
YD=YD+ACC*DY:IF YD<C0 THEN YD=191
    720
730
KS
         IF YD>191 THEN YD=C0
ACC=ACC+C1:IF ACC>C16
KЦ
    740
    750
                                          THEN ACC=C16
     :REM CURSOR ACCELLERATION
```

Toll Free 1-800-452-8013 **★ ORDERS ONLY. PLEASE ★** 

CALL US AT (503)683-5361 FOR INFORMATION

Power Without the Price™

Arena

Deep Space

Hacker II ... Psion Chess

Space Station

ST Karate ... ST Protector

Starglider Star Raider

Super Cycle

World Games Winter Games

Phantasie

The Pawn

Rouge Space Quest Sundon

Two-on-Two Basketball

Flight Simulator II

**NEW ST SOFTWARE** 

**GAMES** 

**ADVENTURES** 

\$39.90

\$39.90

\$39.50 \$49.90

\$33.90

\$26.90

\$37.90

\$33.90

\$39.50

\$33.90 \$33.90

\$19.95 \$33.90 \$33.90 \$39.90

\$29.90

\$34.90

\$66.90

\$17.90

PALACE	
NEW ARRIVALS ATARI INC.	
Star Raiders II Music Painter Planetarium	\$21.95
DATASOFT Alternate Reality Mercenary Never Ending Story Cross Check	\$34.90 \$26.90 \$24.90 \$26.90
ACCESS SOFTWARE Triple Play Leader Board	\$17.90
ACCOLADE Fight Night HardBall	
ACTIVISION/INFOCOM  Music Studio BallyHoo SpellBreaker Leather Goddess of Phobos Moon Mist	\$29.90 \$31.50 \$39.50 \$29.90
BRODERBUND PrintShop Companion (64K)  EPYX World Karate Championship	
ELECTRONIC ARTS ChessMaster 2000 Racing Destruction Set Touchdown Football Super BoulderDash Lords of Conquest	\$33.90 \$19.90 \$14.95 \$14.95
MICROPROSE SOFTWARE Top Gunner Conflict in Vietnam	\$26.90 \$33.90
SUBLOGIC Flight Simulator II Scenery Disk-Texas Scenery Disk-Arizona Scenery Disk-California Scenery Disk-Washington Scenery Disk-Utah Scenery Disk-Utah Scenery Disk-Japan Scenery Disk-San Francisco	\$17.90 \$17.90 \$17.90 \$17.90 \$17.90 \$17.90
STRATEGIC SIMULATIONS U.S. A.A.F. Wizards Crown Wargame Construction Set Super Huey	\$33.90 \$26.90
SPECIALS!!  Archon Cut & Paste Music Construction Set One On One Pinball Construction Set Seven Cities of Gold Realm of Impossibility Golden Oldies	\$14.95 \$14.95 \$14.95 \$14.95 \$14.95





COVER PRICES HERE

• KEY PAD—ATARI CX85 • PRINTER—ATARI 1020 • RECORDER—ATARI 1010 7.95 EA.

8.95 EA.

COMPUTERS-400/800, 600/800/1200XL 65/130XE OISK DRIVES—ASTRA 1620 ATARI 1050 ST DRIVES
ST HARD DRIVE. INDUS GT. PERCOM 88S1/88SPD. RANA 1000
TRAK • PRINTERS—ATARI 1025/1027. AXIOM SLP/GLP OKIMATE 10 • RECORDER—ATARI 410 • MODEM—ATARI 1030

9.95 EA.

\$19.90

\$5.95

\$5.95

\$5.95

\$5.95

\$14.95

\$9.95

\$149.95

• COMPUTER—ATARI 520/1040ST • PRINTERS—ATARI 825 AXIOM 550. CITOH/PROWRITER 8510. CPA 80/EP-150 EPSON MX/RX/LX/FX80 W/ & W/O TRACTOR FEED. GEMINI/STAR SG 10/X PANASONIC 1091/1092 RITEMAN II/PLUS

12.95 EA. : MONITORS—B/W/RGB MONITOR TEKNIKA MJ-10
PRINTERS—EPSON FX 100/185

#### KIDS & THE ATARI ONLY \$19.95





This is only a partial listing of software and hardware. Please call our information line: 1 (503) 683-5361

DAC Easy Accounting Data Manager

\$59.90 \$109.90 ortran-77 Regent Base \$77.90 Regent Word II \$77.90 Word Writer Write 90 \$26 00 Zoomracks II

**PRODUCTIVITY** 

#### DRAWING/PRINTING PROGRAMS

	D.E.G.A.S. Elite														\$59.	90
ı	Graphic Artist														\$159.	90
ı	Typesetter Elite														. \$43.	90

#### **TOP PICKS**

<b>ACTION GAMES</b>	'60's Series Teams Computer Baseball
Karateka \$269. LodeRunner \$31.5 Champ. LodeRun \$26.5 LodeRunners Rescue \$25.5 Crossword Magic \$44.9 Miniature Golf \$26.9 Six Gun Shootout \$33.9 U. S. A. A. F. \$49.9 Rescue on Fractalus \$34.9 BallBlazer \$34.9 Koronus Rift \$34.9 Eidolon (64K) \$34.9 Silent Service \$29.9 F-15 Strike Eagle \$31.5 Beyond Cstl. Wolfinst \$31.5 Castle Wolf \$35.5 Castle Wolf \$35.5 Chess 70 \$59.5 Broadsides \$34.9 Combat Leader \$34.9	ADVENTION OF COMPUTED OF COMPU
	DDODLICTI

nputer Q.back .	\$34.90
<b>ADVENTU</b>	JRE
GAMES	S

Ultima IV \$49.90
Ultima III \$39.95
Ultima II \$52.50
Ultima I \$31.50
Hacker \$22.50
Temp. Apshai Trilogy . \$34.90
Return of Heracles \$28.90
Ali Baba \$28.90
Mission: Asteroid \$17.90
Wizard & Princess \$26.90
Ulysses & Gld. Fleece . \$19.90
Dark Crystal \$34.90
Questron \$44.90

#### **SPORTS GAMES**

MicroLeague B.ball	\$34.90
MicroLeag. Gen. Mgr.	\$34.95
MicroL. Stat Cp.(64K)	\$19.95
All Star Roster	.\$17.90
'85 Teams Disk	.\$17.90
'84 Teams Disk	\$17.90
'70's Series Teams	\$17.90

#### PRODUCTIVITY

1	AtariWriter Cartridge .	\$39.95
_	AtariWriter Plus	.\$44.90
5	Letter Wizard w/Spell	\$44.90
	Proofreader	\$16.95
)	Silent Butler	\$24.95
)	SynFile Plus	\$44.90
)	SynCalc	\$44.90
)	SynTrend	\$34.90



Golden Oldies

Wizard of Wor

Deluxe Invaders

Miner 2049er

TimeWise

GORF (not f/XL's)

E.T. Phone Home

Invitation to Programming 3

Volksmodem 1200 modem

**USE YOUR CREDIT CARD & CALL** Toll Free 1-800-452-8013 ★ ORDERS ONLY, PLEASE ★

There's never a penalty for using your credit card! For Information, Call (503) 683-5361 Prices subject to change without notice.

SHIPPING INFO: Minimum \$2 90 Ground. \$4 75 Air Actual SHIPPING INFO: Minimum \$2.90 Ground \$4.75 Air Actual Cost depends on weight Call (503) 683-5361 for information WARRANTY INFO: Everything that we sell is warranted by the manufacturer. If any item purchased from us tails to perform properly when you receive it. call us at (503) 683-5361 so that we can assist you. No returned merchandise accepted without authorization. Defective software will be replaced with another copy of the same program, otherwise, no software is returnable. ware is returnable

• 2 Day Air Shipping AVAILABLE •

## Tablet Typist continued

OH 760 GOTO 610 TQ 770 ACC=C1 780 A=PEEK(CH):IF A=C255 THEN 610 790 IF A=154 THEN GOSUB 60:GOTO 610:RE M DISALLOW ^3, KEY-EOF 800 GET #C1,A:IF A=27 THEN A=C1:GOSUB DG TD ИL 290:GOTO 1450 810 IF 0TO 730 A=155 THEN XD=C0:DY=C8:OYD=YD:G 820 IF A>=32 THEN 1450:REM TYPE NOW 830 IF A=28 THEN DY=-C8:OYD=YD:GOTO 73 TH 0:REM ^ARROW KEYS 840 IF A=29 THEN DY=C8:0YD=YD:GOTO 730 850 IF A=30 THEN DX=-C16\*FNT:DY=C0:OXD =(0XD+DX)\*(XD>15):GOTO 710 IQ 860 IF A=31 THEN DX=C16\*FNT:DY=C0:OXD= 870 IF A=26 THEN FNT=C2:G05UB 60:G0T0 610:REM ^A, FONT SIZE #1 880 IF A=C1 THEN FNT=C1:G05UB 60:G0T0 610:REM ^Z, FONT SIZE #2 890 IF A<>12 THEN 980:REM ^L0AD XD: GOTO 710 MC 890 IF A()12 THEN 980:REM ^LOAD 900 A=C1:GOSUB 290:IF A=155 THEN 920 UB 910 GOTO 610:REM NOT RETURN, ABORT TL 920 FLT=C4:GOSUB 1590 UN 930 IO=C2:AD=ADR(PIC\$):NM=SCL:CMND=CGE 940 GOSUB 130:IF ERR=C3 THEN 960 950 GOSUB 1620 960 GOSUB 40:IF NOT SCMD THEN GOSUB 2 00 970 PCFL=C1:GOTO 610 980 IF A⟨>19 THEN 1040:REM ^5AVE 990 A=C2:GOSUB 290:IF A⟨>155 THEN GOTO 610 1000 FLT=C8:G05UB 1590 1010 IO=C2:AD=SCR:NM=SCL:CMND=CPUT 1020 GOSUB 130:IF ERR>127 THEN GOSUB 1 DM 1030 CLOSE #C2:GOTO 610 A<>C2 THEN 1060:REM ABACKUP 1050 GOSUB 50:GOSUB 60:GOTO 610 A<>18 THEN 1080: REM ARESTORE RR GOSUB 40:GOSUB 60:GOTO 610 IF A<>C6 THEN 1360:REM AFONT 1080 1090 GOSUB 50:GOSUB 280:GRAPHICS C0 1100 CLOSE #C2:TRAP 1150 1110 OPEN #C2,C6,C0,"D:\*.SET":? "\*\* Ch aracter Set Directory \*\*":I=C1 1120 INPUT #C2,B\$:? B\$;:IF INT(I/C2)=I /C2 THEN ? :GOTO 1140 /C2 THEN ? 1130 ? "|"; 1130 I=I+C1:GOTO 1120 1140 1140 1-1761; GOTO 1120 1150 CLOSE #C2:POKE 702,64:POKE 694,C0 :REM UPPER CASE,NORM VID 1160 ? :? "[tari Font Enable" 1170 ? "[load & Enable new Font" 1180 IF CST\${\}"" THEN ? "[]e-Enable ";C 1190 A=C1:G05UB 290 1200 IF A=65 THEN CCS=CSO:GOTO 560:REM ATARI SET 1210 IF CST\$ (> "" THEN IF A=82 THEN CCS =C5N:GOTO 560:REM RE-ENABLE 1220 IF A<>76 THEN 1190:REM LOAD NEW 5 1230 ? "(REMURN only for another DIR)"
1240 ? "5et Name Only (no DEV or EXT):
":INPUT B\$
1250 IF B\$="" THEN 1100
1260 D\$="D1:":D\$(C4)=B\$:D\$(LEN(D\$)+C1) ΕO HO . SET" QU 1270 ? "Load Font file: ";D\$ 1280 CLOSE #C2:TRAP 1290:OPEN #C2,C4,C 0,D\$:GOTO 1320 1290 ? "\* I/O Error ";PEEK(195) 1300 ? "Press REMURN ";:A=C1:GOSUB 290

OC 1320 C5T\$=D\$ ZO 1330 IO=C2:AD=C5N\*C256:NM=1024:CMND=CG ET 1340 GOSUB 130:IF ERR()C3 THEN CST\$="" :? "\* Bad Font File \*":GOTO 1300 NW 1350 CCS=CSN:GOTO 560 HN 1360 IF A<>C3 THEN 1420:REM ^COLOR BU 1370 CCT=CCT+C1:IF CCT>15 THEN CCT=C1 IE 1380 IF FNT=C1 THEN IF CCT>C4 THEN CCT =C1CU 1390 IF CTY=C256 THEN GOSUB 60:GOTO 61 BH 1400 XD=OXD:YD=OYD 1410 A=CTY:GOTO 1450 1420 IF A<>C8 THEN 1450:REM ^HELP FB 1428 GOSUB 50:REM BACKUP FIRST GOSUB 280:GOSUB 340:GOTO 560 CF=C0:IF\_A<>126 THEN 1480 **MB 1430** HG 1449 1450 CF=C1:A=32 CD 1460 XD=OXD:YD=OYD B\$=CHR\$(A):CTY=A:IF CC 1470 1480 NOT SCMD THE N GOSUB 200:A=CTY:PCFL=C1 UQ 1490 ON FNT GOTO 1500,1510 ZK 1500 A=USR(ADR(C\$),A,CCT,XD/C2,YD):GOT 0 1520 DX 1510 A=USR(ADR(A\$),ADR(B\$),CCT,C1,YD,X DB AC 1520 OXD=XD:OYD=YD XW 1530 XD=XD+C16\*FNT:IF XD>311 THEN XD=C 0:YD=YD+C8:IF YD>183 THEN YD=C0 V5 1540 IF NOT CF THEN 1580 BY 1550 XD=0XD:YD=0YD GI 1560 OXD=OXD-C16\*FNT IF OXD CO THEN OXD=C0: OYD=OYD-C8: YX 1570 IF OYD CO THEN OYD=CO QP 1580 GOTO 610 QB 1590 TRAP 1620 PC 1600 CLOSE #C2:OPEN #C2,FLT,C0,"D:PICT URE" AO 1610 RETURN GOSUB 280:GRAPHICS C0:PCFL=C0
? "\* I/O ERROR ";PEEK(195);" \*"
? "Press [130][12] ";:POP NW 1620 1630 T S HA 1640 A=C3:G05UB 290:CL05E #C2 UQ 1650 GOTO 330 PK 1670 C0=0:C1=1:C2=2:C3=3:C4=4:C5=5:C6= 6:C7=7:C8=8:C9=9:C10=10:C255=255 LK 1680 XC=85:YC=84:XD=C0:YD=C0:CGET=C7:C PUT=11:C256=256:SCL=7680:C16=16
IL 1690 DIM CST\$(20),A\$(410),B\$(45),C\$(35
4),D\$(40),PIC\$(5CL),MOV\$(76)
YF 1700 CSN=PEEK(106)-C16:POKE 106,CSN:GR APHICS C0:? 'T 5Y5 file." "Initializing TABLET TYPIS HC 1710 PIC\$(C1)=" ":PIC\$(SCL)=" ":PIC\$(C 2) =PIC\$:LOD=C0 DY 1720 CS0=PEEK(756):CCS=CS0:CST\$=""
YU 1730 TRAP 1760:CLOSE #C2:OPEN #C2,C4,C "D: CHAR. SET" 0,"D:CHAR.SET" 1740 IO=C2:AD=C256\*C5N:NM=1024:CMND=CG NO 1740 IU=CZ:AD=UZ50\*UJN:NM-1024.CMBD-U ET:GOSUB 130:IF ERR(>C3 THEN 1760 WF 1750 CST\$="D:CHAR.SET":CC5=CSN WM 1760 A\$(C1)=" ":A\$(410)=" ":A\$(C2)=A\$ JF 1770 C\$(C1)=" ":C\$(34)=" ":C\$(C2)=C\$ UW 1780 MOV\$(C1)=" ":MOV\$(76)=" ":MOV\$(C2 )=MOUS NL 1790 CLOSE #C2:TRAP 1800:OPEN #C2,C4,C 0,"D:TYPE.SY5":GOTO 1810 1800 POKE 106,160:GRAPHICS CO:? "NO TY PE.SYS FILE!":END XM 1810 IO=C2:AD=ADR(A\$):NM=410:CMND=CGET :GOSUB 130:IF ERR<>C1 THEN 1800 GN 1820 IO=C2:AD=ADR(C\$):NM=354:CMND=CGET :GOSUB 130:IF ERR(>C1\_THEN 1800 YZ 1830 IO=C2:AD=ADR(MOV\$):NM=76:CMND=CGE T:GOSUB 130:IF ERR()C3 THEN 1800 5T 1840 PCFL=C0:CH=764:FNT=C1

JK 1850 RESTORE 1860:FOR I=C0 TO 21:READ

MO 1310 CLOSE #C2:CC5=C50:GOTO 560

## Tablet Typist continued

X:POKE 1536+I,X:NEXT I:GOTO 1870 1860 DATA 169,0,133,212,162,8,70,186,1 44,3,24,101,187,106,102,212,202,208,24 3,133,213,96 BK 1870 RETURN HJ 6+I,X:NEXT I:GOTO 1870

#### Listing 2. BASIC listing.

BI 1 REM Tablet Typist SYS file Loader
YV 2 REM By Matthew J. W. Ratcliff
DW 10 DATA 0,1,2,3,4,5,6,7,8,9,0,0,0,0,0,0,0,0,10,11,12,13,14,15
OU 20 DIM D\$(90),HEX(22):RESTORE 32000
OT 30 READ LASTLIN,LNLST:RESTORE 10
EB 40 FOR I=0 TO 22:READ A:HEX(I)=A:NEXT ST 50 LINE=990:RESTORE 1000:PASS=0:DONE=0 WT 60 GRAPHICS 0:POKE 752,1:? "CHECKING D ATA:" MT 70 LINE=LINE+10:LN=80:IF LINE=LASTLIN THEN LN=LNLST:DONE=1
ZC 80 POSITION 2,4:? "LINE";LINE
RO 90 READ D\$:IF LEN(D\$) \> LN THEN 500
XK 100 DL=PEEK(183)+256\*PEEK(184):IF DL \>
LINE THEN ? "LINE \> ";LINE;" MISSING": END EP 110 FOR X=1 TO LN-1 STEP 2:D1=ASC(D\$(X ,X))-48:D2=A5C(D\$(X+1,X+1))-48:B=HEX(D 1)\*16+HEX(D2) TV 120 SUM=SUM+B:IF SUM>999 THEN SUM=SUM-1000 EN 130 IF PASS THEN PUT #1,B
LT 140 NEXT X
LT 150 READ CK:IF CK<>SUM THEN 510
CR 160 IF NOT DONE THEN 70
NE 170 IF PASS THEN 210
WR 180 PASS=PASS+1:TRAP 600:CLOSE #1
EM 190 ? "GDATA GOOD!":? "PRESS RETURN
WHEN Tablet Typisi":? "DISK READY ";:I NPUT D\$: DONE=0 ON 200 SUM=0:RESTORE 1000:LINE=990:OPEN # 1,8,0,"D1:TYPE.SYS":POSITION 2,0:? "WR ITING DATA ":GOTO 70


IK 210 CLOSE #1:? "KI\* ALL DONE \*":? "ITING BE Sure to SAVE this loader"

KS 220 ? "as a backup, just in case!":GOT JW 500 ? "א⊡DATA LENGTH ERROR IN LINE ";L INE:GOTO 520
WE 510 ? "M⊡CHECKSUM ERROR IN LINE ";LINE
VQ 520 POKE 752,0:? :END
EF 600 ? "M⊡I/O ERROR ";PEEK(195);" AT LI "; PEEK (186) +256\*PEEK (187) : GOTO 520 PU 1000 DATA A5C885DFA90185DEA55485E5A555 85E3A55685E4A657A90AE0059008A914E00790 XI 1010 DATA 30AA6885D56885D4CAF031686885 DFCAF02A686885DECAF023686885E5CAF01668 DFCHF02H0000000LCN. 85E46885E3CAF0,484 JM 1020 DATA 136868CAD0FB18900BA9FD4CA4F6 A90085E385E4A5E585E9A5EF85ECA90085E6A2 080A26E606E990,245 JL 1030 DATA 071865EC9002E6E6CAD0EF85E5A5 5885D8A55985D9A5E51865D885D8A5E665D985 D9A201A557C909,208 UH 1040 DATA B007A2024AB002A203A5E365E4F0 1946E466E3CAF00546E3CAD0FBE6E918A5E365 D885D89892E6D9,128 NB 1050 DATA A5D885E0A5D985E1A90085E2A200 A90095DAE8A5DF95DA0A0A0A0AE895DA05DBE8 95DAA4E2B1D4A2,222 LZ 1060 DATA 0086EAC9809004297FC6EAAA85EC

E060B00DA940E0209002A9E01865EC85ECA908

PAGE 22 / FEBRUARY 1987

85E9A90085D7A2,695 DI 1070 DATA 080A26D706E990071865EC9002E6 D7CAD0EF85D618ADF40265D785D7A00084EBA0 0884EE18900318,671 LT 1080 DATA 90A9A4EBB1D6E6EB45EA85E8A900 85EDA90485E7A90085E9A00206E826E988D0F9 A6E9B5DAA4ED91,126 LF 1090 DATA D8E6EDC6E7D0E518A5D865EF85D8 9002E6D9C6EED0C4C6DED00160E6E218A5E069 0485E09002E6E1,863 1100 DATA 85D8A5E185D91890A66068F00AC9 04F00DAA6868CAD0FBA91685B94C40B96885C3 68C9809004297F,248 XC 1110 DATA C6C3AA8D1606E060B00FA940E020 9002A9E0186D16068D160668688D170668688D 1806C904900538,16 EM 1120 DATA E904B0F785D6C900F007A90438E5 D685D64E18064E180606D61868688D190685BA A657A90AE003F0,548 D5 1130 DATA 08A914E005F002A92885CF85BBA5 5885CBA55985CC20000618AD180665CB85CB90 02E6CC18A5CB65,243 ZI 1140 DATA D485CBA5CC65D585CCAD160685BB A90885BA200006A5D485CDADF40265D585CEA0 00A208A90085D1,494 YQ 1150 DATA 85D0B1CD45C348680A48900818AD 170605D085D0E001F00806D026D106D026D1CA D0E4689848A000,192 AZ 1160 DATA 84D784D4A6D6F0583826D7CAD0FA B1CB05D745D791CBA5D749FF85D7C8C8B1CB05 D745D791CBA6D6,860 YE 1170 DATA 06D126D4CAD0F9A00018B1CB65D4 91CBA90838E5D6AA84D446D066D4CAD0F9F002 D087A00218B1CB,801 1180 DATA 65D491CB18A5D065D1A00191CB18 9009A5D191CBC8A5D091CB68A818A5CB65CF85 CB9002E6CCC8C0,778 E5 1190 DATA 08D0CE6068F00AC903F007AA6868 CAD0FB606885D56885D46885D76885D66885D9 6885D8A6D8CAE0,753 A0 1200 DATA FFD00E86D8A6D9D00160CA86D9A0 00F00286D8A000B1D491D6E6D4D002E6D5E6D6 D0D9E6D7D0D560,407 BJ 32000 DATA 1200,80



It is springtime. Things are really starting to buzz. Birds are singing, flowers are blooming, and the sun is shining. All the animals are returning, or emerging from their winter retreats, and they're ravenous. They haven't eaten a thing in nearly four months.

Slick is no exception. He just got back from his winter snake hole in the South of France, and there's only one thing on his mind: food! Lucky for him, his swamp has an enormous supply of turtle eggs, so he can devour all he wants. However, he can't just take his time chewing his food. A growing reptile needs all the energy he can get, or he just can't keep going. So, if Slick wants to make it to adulthood, he'd better make like a snake and Slither!

Typing it in.

Listing 1 is the BASIC data used to create your copy of **Slither**. See the **M/L Editor** article on page 90 for typing instructions.

Playing the game.


Slither is a one-player game, so plug a joystick into port 0 and boot up Slither. Take a deep breath, find a comfortable seat and push the START key to begin. The idea here is to move the snake around, through the maze, using the stick to guide him as he gorges himself on turtle eggs. To complete a level, Slick must eat all the eggs in a time limit of 90 seconds (the clock counts down 5 seconds at a time). Finishing a level changes the screen (there are three in all) and increases Slick's speed.

Now, each time Slick wolfs down an egg, he grows a new segment—by holding his tail in place, while his head moves forward one space. So, the more eggs he eats, the longer and longer he becomes. This would be great—if it weren't for the fact that, if he moves backward, he kills himself, or if he runs into his body, he gets stuck and dies. The scoring is 10 points per egg and 1,000 points for the completion of a level. An extra snake is awarded for each 10,000 points. You'll soon see how quickly this game becomes difficult. We think this makes it fun—and a great test of your hand-eye coordination. Enjoy!

Steven E. Pearson learned BASIC in high school, four years ago, and took FORTRAN, Modula-2 and assembly language (which taught him nothing but binary and hex) in college. His 6502 machine language is self taught.

Paul Kohut got his first computer, an 800, six years ago, and met Steven in an assembly class. Having written software for his father's businesses, he now uses his computer to organize his own wastewater treatment company.







Listing 1.

5,166,141,224,8,248,16,198,7395
1350 DATA 141,76,25,54,160,9,169,12,14
1370 DATA 165,128,233,40,133,132,165,1
29,233,0,133,133,160,0,177,132,5043
1390 DATA 201,12,208,8,162,0,142,1,6,7
6,139,55,160,80,177,132,5043
1390 DATA 201,12,208,8,162,2,142,1,6,7
6,139,55,160,80,177,132,4491
1400 DATA 201,12,208,8,162,2,142,1,6,7
6,139,55,160,43,177,132,4491
1410 DATA 201,12,208,8,162,2,142,1,6,7
6,139,55,160,41,177,132,4541
1410 DATA 201,12,208,5,162,6,142,1,6,1
69,0,170,129,128,174,1,4006
1420 DATA 6,189,122,58,133,150,232,189
1,22,233,0,133,123,124,761,240,133,128,165,1
22,233,0,133,129,76,225,55,24,6785
1440 DATA 165,128,105,140,133,128,165,1
29,108,0,133,129,76,225,55,56,5771
1450 DATA 165,128,105,1133,128,165,1
29,133,132,129,76,225,55,24,6649
1460 DATA 165,128,105,133,128,165,1
29,133,133,149,160,0,177,148,8041
1480 DATA 165,128,105,134,133,148,165,1
29,233,0,133,149,160,0,177,148,8041
1480 DATA 165,128,105,134,148,165,1
29,233,0,133,149,160,0,177,148,8041
1480 DATA 201,12,244,55,239,56,208,7,160,30,132,160,76,31,56,160,5634
1490 DATA 177,148,201,12,208,7,160,31,132,160,76,31,56,160,41,4202
1500 DATA 165,146,233,40,133,70,73
1500 DATA 165,146,233,40,133,70,73
1500 DATA 165,146,233,40,133,70,73
1500 DATA 165,146,233,40,133,70,73
1500 DATA 165,146,233,40,133,143,165,146,105,146,105,146,105,146,105,146,105,146,105,146,105,146,105,146,105,146,105,146,105,146,105



63,0,0,63,51,48,7744 2120 DATA 48,51,63,0,0,60,51,51,51,51, 60,0,0,63,48,60,7775 2130 DATA 48,48,63,0,0,63,48,60,48,48,

48,0,0,63,51,48,7512 2140 DATA 48,63,63,3,0,51,51,63,51,51, 51,0,0,63,12,12,6466

2,42,32,42,42,42,43,8378 2840 DATA 42,42,32,42,32,32,32,43,32,3

#### **CUSTOM 810 DISK DRIVE — \$95.00** ASSEMBLED ON ACRYLIC BASE - NO CASE FULLY FUNCTIONAL — XL COMPATIBLE — INCLUDES I O CABLE & POWER SUPPLY

#### 800/400 MODULES

NEW PARTS COMPLETE WITH IC'S • 800 Main Board 50

All Modules Complete IC's

 800/400 CPU with GTIA 800 10K "B" O.S. Module • 16K RAM CX853 400 Main Board 800 Power Supply Board 400 Power Supply Board
800 XL Modulator

#### **INTEGRATED CIRCUITS**

50 •CPU .. CO14377/6502 .... CO10745 •CPU EA. CO10750 CO12296 Antic . . . ... CO12399B ·ROM ...CO12499B ROM Pokey . . CO12294 CO14795 •ROM . . . . CO14599B . . . •CPU . . . CO14806 •GTIA CO14805 · . . . CO10444 Delay CO60472

#### DISK DRIVE

**CUSTOM 810 DRIVE** 

Fully operational 810 mounted on acrylic base. No case. Includes I/O cable and 500 power supply.

#### AMERICAN

NO MINIMUM ORDER! We accept money orders, personal checks or C.O.D.s. VISA, Master/Card okay. Credit cards restricted to purchases over \$20.00. No personal checks on C.O.D. — **Shipping**: \$4.00 shipping and handling on orders under \$150.00. Add \$2.00 for C.O.D. orders. California residents include 61% sales tax. Prices subject to change without notice Prices subject to change without in the Much more! Send SASE for free price list.

\*Atan is a registered trademark of Atan Corp.

#### 810 MODULES

810 Side Board . . . . . \$29.50 810 Side with Data Sep . . . 39.50 810 Power Board . . . . \$15.00 810 Analog Board . . . . \$10.00 Data Separator . . . . . . \$12.50

#### MISC. HARDWARE

600XL 64K Upgrade . . . . \$29.95 CO21697 . . . . . . . \$10.00 Fastchip for 800/400 . . . \$15.50 1050 FDC 2793 . . . . \$19.50 850 Interface with Case . . \$120.00 Numeric Keypad . . . . . \$15.00 850 or PR Printer Cable . . . \$16.50

#### **BOARD SETS**

New Parts complete with IC's

800 4 PIECE BOARD SET Includes 800 Main, CPU, 10K ROM, and Power Board . . . . . \$28.50

#### 810 BOARD SET

Sideboard with Separator, Rear Power and Analog Boards . . . . \$57.50

#### 400 3 PIECE BOARD SET

Includes 400 Main, CPU and Power Supply Board . . . . . . \$20.00

#### MANUALS

SAM'S Service Manuals for 800 or 400 or 800XL or 130XE . . . \$19.50 ea. 520ST Service Manual . . . \$39.50 Inside Atari Basic . . . . . \$ 5.00 Pilot Primer . . . . . . . \$ 5.00 ST-Machine Language . . . \$17.50 ST-GEM Programming . . . \$17.50 ST-Tricks & Tips . . . . . . \$17.50 ST-Internal

**850 BARE BOARD** Includes Parts List, Instructions . . . . . . \$10.00 With all IC's . . . . . . \$42.50

#### CONNECTORS I/O 13PIN PC Mount . . . . \$4.50

I/O Cable Plug Kit . . . . . \$4.50 30 Pin Cart. Socket . . . . \$4.50 **EDITOR/ASSEMBLER** 

Editor/Assembler Cartridge Write your own High Speed 6502 Language Programs. Written by Atari. Works with all Atari Computers except ST. Manual not included . . . \$10.00

#### **BASIC CARTRIDGE**

Basic Rev. "A" Cartridge works with all Atari Computers except ST. Includes manual.

Cart. w/Atari Roots . . . . \$22.95

800XL Owners Note! Use this Cartridge while programming to eliminate the severe errors in the Built-in "B"

1-800-551-9995

#### **POWER PACKS**

Replacement Transformer for 800/400, 810, 1050, 1200XL 1020 . . . . . . . . . . . . \$14.50

#### ATARI ROOTS BOOK

A Guide to Assembly Language Programming . . . . . . . \$14.95

#### SOFTWARE

Atari Joystick . . . . . . \$ 7.00 O.S.S. Action . . . . . . . \$58.00 O.S.S. Mac/65 . . . . . . \$58.00 O.S.S. Basic XE . . . . . . \$58.00 O.S.S. Basic XL . . . . . \$42.00 ST-O.S. Pascal . . . . . . \$68.00 Donkey Kong Cart. . . . . \$5.00 Pac-Man Cartridge . . . . . \$5.00 Eastern Front Cart. . . . . \$5.00 Crossfire Cart. . . . . . . \$5.00 Chicken Cartridge . . . . . \$5.00 Clown & Balloon Disk . . . . \$5.00 Stratos Disk . . . . . . . \$5.00 Serpentine Disk . . . . . \$5.00 Steller Shuttle Disk . . . . . \$5.00 The Factory Disk . . . . . \$5.00 Spanish Lessons . . . . . \$7.50 Basic Cartridge . . . . . . \$10.00 Editor Assembler Cart. . . . \$15.00 Q\*Bert Cartridge . . . . . \$10.00

Popeye Cartridge . . . . . \$10.00

Kindercomp Cart. . . . . \$10.00

TOLL FREE

#### SERVICE RATES

Flat Service Rates below include Parts & Labor, 60-Day Warranty

800 . . . . 850 . . . . . . . . . . . . . \$39.50 600XI . . . . . . . . . . \$49.50 1200XL . . . . . . . . . \$49.50 810 . . . . . . . . . . . . . \$69.50 800XL . . . . . . . . . . . \$49.50 1050 . . . . . . . . . \$85.00 800 Keyboard Repair . . . \$25.00 Above units repaired or exchanged with rebuildable exchange. Include \$7.00 return shipping and insurance.

#### 10K Rev. "B" O.S. Upgrade for older 800/400's

End printer/disk drive timeouts and OTHER ERRORS. Many new programs require Rev. B. Type the following peek in Basic to see if you have Rev. B. PRINT PEEK(58383). If the result equals 56 you have the old 0.S. Three Chip ROM set with instructions . . . \$7.50. Complete 10K Rev. B module . . . . . \$9.50

#### GTIA Upgrade For 800/400

Add additional graphics modes and make your older computer compatible with the latest software. Instructions included . . . . \$4.50

#### 810 Drive Upgrade

Greatly improve the performance of your older 810. Stabilize the speed with the addition of an analog and redesigned rear board. Instructions included . . . . \$ 27.50

> IN CA CALL 415-352-3787

CIRCLE #110 ON READER SERVICE CARD

2,43,32,43,42,32,43,7930

3070 DATA 42,42,42,42,42,42,42,42,42,4
2,42,42,42,42,42,42,8782
3080 DATA 42,42,42,42,42,42,42,42,42,42,4
2,42,42,42,42,42,8792
7000 DATA 40 40 40 40 40 40 40 40 40 40
3090 DATA 42,42,42,42,42,42,42,42,42,4
2,42,42,42,42,42,8892
3100 DATA 32,32,32,32,43,32,32,32,4
3,32,43,32,32,32,43,7936
3110 DATA 32,43,32,32,32,43,32,43,32,3
2,32,42,42,32,42,42,8198
3120 DATA 42,42,42,32,42,32,42,32,42,3
2,42,32,42,32,42,32,8132
3130 DATA 42,32,42,42,42,42,42,32,42,4
2.32.43.32.43.32.42.8378
3140 DATA 43,42,43,42,43,42,43,42,43,4
2,32,42,43,42,32,42,8639
3150 DATA 32,43,32,43,32,42,42,43,42,3
2,42,32,43,32,42,32,8279
3160 DATA 42,32,43,32,43,32,43,32,42,3
2,42,43,32,32,42,32,8169
7170 DATA 40 47 40 40 70 40 47 40 70 4
3170 DATA 42,43,42,42,32,42,43,42,32,4
2,42,42,43,42,32,42,8614
3180 DATA 42,42,42,42,32,42,43,42,42,4
2,32,42,43,42,32,42,8602
3190 DATA 42,43,32,32,232,69,227,70,42
.32.32.43.32.32.42.43.1013
3200 DATA 32,32,43,32,32,43,42,32,32,4
3,32,32,42,32,32,43,8137
3210 DATA 42,42,32,42,42,42,43,42,43,4
2,42,42,42,42,43,42,8923
3220 DATA 43,42,42,42,42,42,43,42,43,4
2,42,42,32,42,42,32,8659
3230 DATA 43,32,32,32,42,32,43,32,43,4
2,43,32,32,32,43,42,8365
3240 DATA 43,32,43,32,42,32,32,32,43,3
2,42,42,43,42,42,42,8608
7000 DATA 40 40 70 40 40 70 40 70 40 4
3250 DATA 42,42,32,42,42,32,42,32,42,4
2,42,32,42,32,42,42,8532
3260 DATA 32,42,42,42,42,42,43,42,42,3
2,43,32,32,32,32,43,8356
3270 DATA 32,42,43,32,32,32,43,32,32,3
2,43,42,32,43,32,32,8147
3280 DATA 32,32,43,32,42,42,42,42,42,4
2,42,42,42,32,42,32,8625
3290 DATA 42,42,42,42,42,42,42,32,42,3

#### LET'S GAMBLE!

#### **ULTIMATE CRAPS**

- \$2,000 Limit! Double Odds!!
- · Learn to play like the pro's!
- Programmed by a Crap Dealer.
- · Over three years in the making.

U.C. was modeled after the game of Bank Craps (as played on the Las Vegas Strip), and has proven invaluable during gambling consultations! Now YoU can become an expert at Craps, BEFORE you visit the casino! Help screens explain each bet. Complete Data analysis at the end of each 'hand'. Documentation includes; complete rules, 5 betting systems, 6 Place bet methods, Smart Money Management, Craps glossary, and much more! THIS IS NO GAMBLE!! Only \$29.00

For 800/XL/XE, Disk. Add \$3 per order, foreign add \$5. NV residents add tax. Commercial quality programs wanted. Highest royalties paid! Contact:

Starwise Software 4535 W. Sahara Ave., Suite 105-327 Las Vegas, NV 89102 • (702) 362-2004

CIRCLE #111 ON READER SERVICE CARD



### P.O. BOX 116, FAIR LAWN, N.J. 07410-0116

NAME
SIREET ADDRESS
CITY STATE 7IP

CIRCLE #112 ON READER SERVICE CARD

SUPER SPECIALITY ANTIC
830 OOI EII OI FOINE: - 112 00
BILLAL ZE GIO PION PILIAE
\$12.00 IN BROWN PLASTIC CASE WITH I/O CABLE AND
BASIC POWER SUPPLY
BASIC WITH HAPPY V7.0 TILYE
A CION OF CS
215.00
Complete working 810 Less case \$120.00 (\$100.) With B&C Black Anodized Case \$140.00 (\$120.)
With Case and Happy Upgrade
For 1050, 1025, 1027, 825, 850, 800XL or 1200XL \$20 ea
Diagnostic Cartridges Computer or Disk\$25. ea 810 Happy Upgrade\$119.95
(\$) Prices in ( ) do not include I/O Cable or Power Pak
B*Computervisions 749-1003

3283 Kifer Rd., Santa Clara, CA 95051 CIRCLE #113 ON READER SERVICE CARD



## DISCOUNT 5015THALE

#### ABBY'S SUPER BUYS

### PROGRAMMER'S KIT \$995

INCLUDES:
BASIC Cartridge,
Inside Atari
BASIC Book,
BASIC Language
Reference Manual

## ARCADE CHAMP KIT \$1495

INCLUDES:
Pac Man,
Qix,
Two Joysticks
& Cartridge
Holder

ATARI XL/XE HARDWARE

130 XE Computer . . . . . . . CALL

States & Capitals (C) \$ 1.99
Invitation to
Programming #1 (C) . \$ 2.99
Conversational
French (C)\$ 9.95
Pac Man (R) \$ 5.95
Track & Field (R) \$19.95
Millipede (R) \$ 7.95
Qix (R) \$ 7.95
Ms. Pac Man (R) \$12.00
Sky Writer (R) \$12.00
Robotron: 2084 (R) \$12.00
Jungle Hunt (R) \$12.00

Pooyan (D & C) \$	5.95
Moon Shuttle\$	5.95
Star Raiders (R) \$	7.00
Missile	
Command (R)\$	7.00
(Tinka's Mazes (D) \$	5.95
Ťink's	
Adventure (D)\$	5.95
Tonk In The Land of	
Buddy Bots (D)\$	5.95
BASIC (R)\$	2.99
P.Q. Party	
Quiz\$1	4.95

CALL ON THESE AND OTHER PRODUCTS. WE CARRY A COMPLETE LINE OF SOFTWARE AND HARDWARE INCLUDING PRINTERS

#### ATARI ST HARDWARE 1040 ST CPU, Mouse & BASIC 520 ST CPU w/RF Modulator, Mouse & BASIC . . . . . . CALL SF 354 3½" SS/DD Disk Drive . . SF 314 3½" DS/DD Disk SM 124 12" Monochrome SC 1224 12" RGB Color Monitor.......CALL SH 204 20MB Hard Drive...CALL ST TOP HITS Leather Goddesses of Phobos . . . . . . . . . . . \$29 Word Writer . . . . . . . . . . . . . . . . . \$59 Baker St. Detective ......\$15 Eight Ball . . . . . . . . . . . . . . . . \$23 Pinball Factory .....\$29 Data Manager . . . . . . . . . . . . . . . . . . \$59 Chess Master . . . . . . . . . . . . \$35 Degas Elite . . . . . . . . . . . . . . . . . \$59 Winter Games . . . . . . . . . . . \$29 World Games . . . . . . . . . . . . . \$29

Thunder .....\$29

Time Bandit . . . . . . . . . . . . \$29

Music Studio ... \$39 Leaderboard Golf ... \$29

Flight Simulator .....\$39

Tournament Disk . . . . . . . . \$14

Temple of Apshai

Trilogy . . . . . . . .

#### 800 XL Computer . . . . . . . CALL 1050 Disk Drive . . . . . . . . . CALL 1025 Printer . . . . . . . . . . . . . . . CALL 1020 Printer . . . . . . . . . . \$24.00 XM 301 Modem ......CALL XL/XE TOP HITS Battle of Antietam . . . . . . \$30.00 USAAF.....\$35.00 Touchdown Football . . . . . \$11.95 Chessmaster 2000 . . . . . . . \$29.00 F-15 Strike Eagle . . . . . . . . \$25.00 Music Studio . . . . . . . . . \$27.00 Print Shop . . . . . . . . . . . . \$35.00 Graphic Library I, II & III . . . . . . . . . ea. \$18.00 Print Shop Companion ....\$28.00 Temple of Apshai Trilogy . . . . . . . . . . . \$26.00 Flight Simulator II .....\$39.00 Scenery Disk . . . . . . ea. \$16.00 Karateka . . . . . . . . . . . . . . \$24.00 Nam . . . . . . . . . . . . . . . \$29.00 Koronis Rift . . . . . . . . . . . \$26.00 Moviemaker . . . . . . . . . . . . \$39.00 Kampfgruppe . . . . . . . . . . . . \$35.00 Paperclip . . . . . . . . . . . . . \$44.00 B/Graph . . . . . . . . . . . . . \$29.00 Computer Quarterback . . . . \$24.00 Leaderboard Golf . . . . . . . . \$31.00 Tournament Disk . . . . . . \$15.00 Wargame Construction Set .....\$19.50 One on One . . . . . . . . . . \$11.95

#### **CASIO**

- MUS	SI	C	A	L	. 1	C	R	E	A	T	I	/1	Ī	Υ	_
PT-1														\$	37
CK-10.														\$	45
SK-1														\$	78
PT-82 .														\$	57
CK-500														\$2	269
MT-52														\$	84
CT-102														\$1	29
MT-100	)													\$1	44
MT-500	)													\$2	229
MT-85										٠				\$2	219
CZ 230	S													\$2	279
CZ 101														\$2	279
CZ 100	0													\$4	69
			120	250	nere c		Gell C		100			d per	200	1000	

#### RIBBONS

Atari 1025 (Black) \$2.50
Atari 1025 (Color)\$3.50
Atari 1027 Ink Rollers \$5.00
Panasonic 1091 \$8.50
Okimate 10 (Color) \$6.00
Star Gemini Black \$2.50
Star Gemini Color \$3.50
Atari 1020 Pens (Black) \$2.50
Atari 1020 Pens (Color) \$3.00

#### **DUST COVERS**

520 ST Computer					\$7.00
SF 354 Disk Drive					\$7.00
SF 314 Disk Drive					\$7.00
Mouse House					\$5.50
Mouse Mat					\$7.50
130 XE Computer					\$7.00
1050 Disk Drive					\$7.00
1025 Printer					\$7.00
1027 Printer					\$7.00
800 XL Computer					\$7.00

## **AMSTRAD**

WORD PROCESSOR WITH NLO PRINTER

CALL

ALL TITLES ON DISK UNLESS MARKED (R) FOR ROM CARTRIDGE & (C) FOR CASSETTE TAPE
Order Line WE CHECK FOR STOLEN VISA & MASTERCARD Customer Service

1-800-282-0333

ORDERS ONLY! Sales Personnel Do Not Have Information on Previous Orders or Product Specs. M-F 10 a.m.-8 p.m.; Sat. 10-3 ET

37 S. Broad Street, Fairborn, OH 45324

Customer Service & Ohio Residents 1-513-879-9699

AD # AL-027



SOFTWARE ONLY — Prepaid orders over \$50 receive free shipping via UPS in continental U.S. Please add \$2 orders under \$50. HARDWARE and all orders requiring shipment via U.S. Post Office are subject to additional freight charges. Add \$5 for COD orders. VISA/MasterCard orders add \$2 service charge. Ohio residents add 5.5% sales tax. Personal checks require a three-week waiting period. No waiting when paid by credit card, certified check or money order. All items subject to availability and price change. PLEASE CITE AD NUMBER WHEN ORDERING. ALL RETURNS MUST BE ACCOMPANIED BY AN AUTHORIZATION NUMBER.



THE LOWEST PRICES

THE BEST SERVICE

#### **ELECTRONIC ONE\***

PHONE LINES OPEN

10-6 E.S.T.

#### CALL (614) 864-9994 • P.O. Box 13428 • COLUMBUS, OHIO 43213

ATARI COMPUTER	//(ATARI	ATARI COMPUTER SOFTWARE	ATARI COMPUTER SOFTWARE	ATARI S.T.
HARDWARE		WORLD KARATE 17.99	PRINT SHOP 29.99	
65XE COMPUTER 69.99		KARATEKA19.99	WARGAME	COLOR 76800 SYSTEM
800XL COMPUTER 69.99		SUPER BOULDER	<b>CONSTRUCTION SET 18.99</b>	SYSTEM
130XE COMPUTER 119.99	ATARI COMPUTER	DASH11.99	MOON MIST 22.99	<ul> <li>KEYBOARD</li> </ul>
ATARI 1050	SOFTWARE	TOUCHDOWN	LEADER BOARD 22.99	<ul> <li>S/S DISK DRIVE</li> </ul>
DISK DRIVE 119.99	ALL ON CARTRIDGE	FOOTBALL	TRIPLE PACK 14.99	<ul> <li>COLOR MONITOR</li> </ul>
INDUS G.T	PAC MAN 3.99	RACING DESTRUCTION 11.99	SPY US SPS I & II 9.99	
	STAR RAIDERS 3.99	ARCHON11.99	TOP GUNNER 22.99	B/W EOON
ASTRA (THE ONE) 249.99	DEFENDER4.99	7 CITIES GOLD 11.99	KENNEDY APPROACH . 22.99	BW SYSTEM 59800
PRINTERS	MUSIC COMPOSER4.99	MUSIC CONSTRUCT11.99	SUMMER GAMES 22.99	SOFTWARE
STAR NX10199.99	JUMP MAN JR	ONE ON ONE	BRUCE LEE 9.99	LEADER BOARD 24.99
STAR SG15269.99	MINER 2049ER 4.99	MURDER11.99	GOONIES 9.99	MEAN 18
STAR POWER TYPE 249.99	E.T 4.99	STAR RAIDERS II 17.99	CROSS CHECK9.99	SILENT SÉRVICE 24.99
PANASONIC 1080 I 219.99	BASIC CART 4.99	HOME PLANETARIUM . 24.99	PITSTOP II	WINTER GAMES 24.99
PANASONIC 1091 I 259.99	DONKEY KONG 4.99	SYN FILE	WORLD KARATE 9.99	VIP
EPSON LX86 229.99	SUPER BREAKOUT 4.99	SYN CALC	SPRINGER 2.99	VIP LIGHT
TRACTOR (LX80) 24.99		ACTION44.99	FROGGER 6.99	PERSONAL PASCAL 44.99
ATARI 102799.99	MEGAMANIA 4.99	BASIC XL	Q-BERT 6.99	DB MAN
INTERFACES	RIVER RAID 8.99	BASIC XE	SUPER COBRA6.99	ZOOM RACKS 44.99
MPP MICRO PRINT 26.99	BASKETBALL 8.99	SILENT SERVICE 22.99	GYRUSS	MUSIC STUDIO34.99
MPP 1150	PITFALL	ULTIMA II 19.99	POPEYE 6.99	EASY DRAW99.99
XETEC39.99	PITFALL II 8.99	TEMPLE OF APSHAI 7.99	PRINT SHOP	N-VISION
ATARI HARDWARE	ROBOTRON 8.99	MICRO LEAGUE	COMPANION 24.99	DEGAS
	SUPER COBRA 8.99	BASEBALL 24.99	FROGER II 6.99	ULTIMA II
US DOUBLER49.99	SKY WRITER 4.99 ADVENTURE CREATURE 3.99	COMPUTER BASEBALL 11.99	STAR WARS 6.99	HEX24.99
P.R. CONNECTION 54.99		GAME STAR BASEBALL 17.99	MILLIPEDE 8.99	SUPER HUEY 24.99
CABLES	KINDER COMP3.99	HOME FILING MANAGER 7.99	FINAL LEGACY 12.99	STRIP POKER 24.99
	FRACTION FEVER 1.99	TIME WISE	DONKEY KONG JR. 12.99	KINGS QUEST II 29.99
XM 301 MODEM 39.99	KIDS ON KEYS 1.99	ATARI LAB	PENGO 12.99	COPY II
SUPRA 1000E MODEM .39.99	DELTA DRAWING3.99	STARTER SET 24.99	SYN TREND9.99	PRINT MASTER 29.99
850 INTERFACE 109.99 R-TIME 8	FACE MAKER	ATARI LAB LIGHT 19.99	THEATER EUROPE 9.99	AVATEC
ri-111viE 844.99	KINDER COMP3.99	ATARI WRITER 22.99	SILENT BUTLER 14.99	MODEM 7699
HOW TO OPDED. CASHIED	CHECK MONEY OPDED MASTERCA	DD+ OD VICA+ (ADD 40/ FOR CUADO		

HOW TO ORDER: CASHIER CHECK, MONEY ORDER, MASTERCARD\* OR VISA\* (ADD 4% FOR CHARGE CARDS)... NO PERSONAL CHECKS... NO C.O.D.'S... SHIPPED U.P.S... ALL ORDERS SUBJECT TO CHANGE WITHOUT NOTICE.

SHIPPING: ADD \$3.00 ON ALL ORDERS UNDER \$100.00... ADD \$5.00 ON ALL ORDERS OVER \$100.00. ACTUAL FREIGHT CHARGED ON MULTIPLE ORDERS.

INTERNATIONAL: ACTUAL FREIGHT CHARGED ON ALL ORDERS OUTSIDE THE CONTINENTAL UNITED STATES INCLUDING A.P.O.

POLICIES: NO RETURNS WITHOUT A RETURN AUTHORIZATION . . . NO RETURNS UNLESS DEFECTIVE. ALL DEFECTIVES WILL BE EXCHANGED . . . NO EXCEPTIONS. PLEASE SPECIFY . . .

CALL OR WRITE FOR FREE CATALOG



### **BBS Express!**

**ORION MICRO SYSTEMS** 2919 Ennismore Court Richmond, VA 23224 1030/XM301 or 850 version \$39.95

by Blake Arnold

BBS Express! is a new bulletin board system program written by Keith Ledbetter, the same person who wrote 1030 Express! and 850 Express! The program itself is written in compiled Action! (you don't need Action! to run it), and offers features and flexibility you won't find in any other Atari BBS set-up program. If you're already a SYSOP, you might want to take a look at some of the BBS Express! features. If you're in the market for BBS software, this definitely deserves some attention.

The documentation with BBS Express! is well thought out and carries you step by step through creating your own bulletin board system. Examples are given for almost all functions of the system editors; all you have to do is follow them. You'll

be on-line in no time.

When I first saw the claim that the board never crashes, I didn't really believe it. But, after three weeks of on-line testing, I think it's true. The documentation does admit to two crashes in six months (on 24-hour-perday boards); one was due to the power going out, and the second was due to a disk

actually going bad.

Another surprise was the speed of the board. The "userlog" searches and message bases are surprisingly fast. During my testing, I ran both the userlog and message bases off a RAMdisk and off a floppy disk -and saw very little decrease in speed when using the floppy (with Sparta-DOS and a US Doubler 1050 disk drive).

The message bases are simple to configure; it's strictly a set-and-forget operation. The bases are organized by bytes per mes-

sage and maximum number of messages in each base. Once those options are specified, you'll never have to touch the bases again, since they self-compact by deleting the oldest message when the maximum number is reached. If you've structured a base and find you need to change its size or maximum, there's a "loadbase" utility which lets you create a new base and copy all the old messages into it. In this way, you don't lose any messages. Each message base may also have its own security level, handy if you need private bases for user groups, etc. And there's a utility included to edit the security level and name of a base, should you decide to change one of those features.

The userlog configuration is about as straightforward as any you'll find. You are prompted for the number of users (which should always be padded; enter more than you think you'll need) for your userlog and a disk to create it on. Can't get much simpler than that, can you? If you do find your userlog too small, it can be extended with the userlog extender utility. One of the BBS Express! userlog's most unusual features is that it keeps track of the users' time on per day. This allows you to set a daily time limit for users. Once they've reached their limit for that day, the BBS won't let them on again until the following day.

The main data file, which the BBS uses to keep track of "housekeeping" chores, also allows you to: set the security level and time limit for new users; set an upload/download ratio for users; and specify drive locations and pathnames (if applicable) for the messages bases, userlog file, uploads and downloads, and "help" files (which I'll get to further on). It also allows you to set other variables, such as the call mode (ATASCII only, or ASCII/ATASCII), feedback mode (printer or E-Mail) and the security level for new uploads.

The help files are text files, including the BBS's menus, user status files, log-on and log-off messages, and so forth. The unusual thing about these help files is that variable tags can be placed anywhere in them. The tags are used to tell the system to display some type of information at that spot in the text file. There are a total of thirty-six variable tags, ranging from information about the number of messages on the system to the name of the last caller. Keep in mind: these tags can be placed in any text file the BBS displays. For example, you could place tags on the message board menu, telling the user how many active messages there are on the system, how much time he has left on-line and the current time.

The feature I found most unique about BBS Express! was its "prompt" dataset. This is composed of prompts the user sees: the main [0 min] Command: prompt, the message base command prompts, and the others (over 150 in all). The unique thing is that it can be fully edited. It also allows use of the variable tags in the prompts. The main command prompt is set up to display the user's on-line time with a variable tag -but if you aren't happy with that, you can edit it to show some other piece of information, or nothing at all.

A bulletin board wouldn't be complete without a section for file transfers-and BBS Express! has one of the easiest to use that I've seen. When you browse the files, you will be shown the file's name, format (BASIC, machine language, . . . ), and the



file type (game, picture, music,...). Xmodem and standard "capture" protocols are available for downloading files, while uploads can only be transferred with Xmodem. When uploading a file, you will be prompted for the type and format of the file. For the SYSOP, this takes some of the mystery out of new uploads.

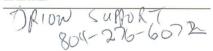
From the user's point of view, the BBS created is extremely easy to use, even for a first-time caller. Messages automatically word wrap at 40 columns, so you'll never see another broken word again. The message editor is powerful and simple. It even has a "partial save" command, useful if you've gone over the maximum number of bytes per message. The partial save holds the message up to the maximum number of bytes and places a continued next message in the original. There's also a "quickscan" command, to scan all the message boards and display new messages automatically. If you don't like switching message boards on your own, you'll get addicted to the "Q" command—fast!

The BBS does lack a few features, however. It can't be set to anything except 40column mode, and passwords are generated by the system, with no option for any changes. (There is a reason: all passwords are generated by the system and follow its format; if a user enters a password that doesn't follow the format, the program will tell them that it's invalid, without actually searching the userlog).

If you're thinking of running a BBS for the first time, or if you're a SYSOP in the market for something new, **BBS Express!** might be just the thing you're looking for. The program is well worth the \$39.95 purchase price, and I think you'd have a hard time finding an easier BBS to work with.

If you'd like to try out **BBS Express!**, call Keith's Orion Express BBS (24 hours) at 804-276-6072, or the Midnight Express (24 hours) at 804-379-4156. **□** 

Blake Arnold, a college senior, started out with an Atari 800 (which he still has) back in 1981. He currently owns a 576K 130XE and a 1-meg 520ST, both of which he upgraded himself. His Delphi name is 18LAKE



### WANT TO SUBSCRIBE?

It's worth it.

CALL TOLL FREE 1-800-345-8112

In Pennsylvania 1-800-662-2444

## **Attention Programmers!**

**ANALOG Computing** is interested in programs, articles, tutorials and hardware/software review submissions dealing with the whole line of Atari personal computers, including the new ST models. If you feel that you can write as well as you can program, then submit those articles and reviews that have been floating around in your head, awaiting publication. This is your opportunity to share your knowledge with the growing family of Atari computer owners.

All submissions for publication, both program listings and text, should be provided in printed and magnetic form. Typed or printed copy of text is mandatory and should be in upper and lower case with double spacing. By submitting articles to **ANALOG Computing**, authors acknowledge that such materials, upon acceptance for publication, become the exclusive property of **ANALOG Computing**. If not accepted for publication, the articles and/or programs will remain the property of the author. If submissions are to be returned, please supply a self-addressed, stamped envelope. All submissions of any kind must be accompanied by the author's full address and telephone number.

Send programs to: Editor, **ANALOG Computing** P.O. Box 23, Worcester, MA 01603.

## **ICD** future

## The makers of SpartaDOS and the US Doubler let us in on their plans.

66 Our new product is a multifunction parallel bus device. The MIO supplies RAMdisk from 256K to 1 meg. 99

#### by Matthew J.W. Ratcliff

That upstart little company called ICD really gained a lot of attention at the CES held last June. Tom Harker, President, and Mike Gustafson, Vice President, took the time to talk with me about their company and its products.

MR: How long have you been around?

TH: Thirty-three years.

MR: How long has ICD been in business?

**TH:** About three years now; it was incorporated three years ago, January.

MR: When did SpartaDOS come about?

MG: About a year after that.

**TH:** That's when it came out. **SpartaDOS** was supposed to be part of our first project. That's why it's called **SpartaDOS**, because Mike was still with Spartan Software. The ideas were brought out of Spartan Software. At the time, Spartan was planning on doing a 1050 archiver chip copy device. There was another partner involved, and he was all for copy devices.

**MR:** How did **SpartaDOS** do when it first came out?

**TH:** Terrible. We knew we couldn't sell a disk operating system by itself. So, we designed the **US Doubler**, which was a subset of the proposed archiver chip. It was fairly easy to do the double-density modification. Then we made **SpartaDOS** support high speed. That was how it was planned, **SpartaDOS** packaged with the **US Doubler**. The package did great.

**MR:** Did you sell many copies of the 1.1 version, the one that works with the 400/800 machines, as opposed to the newer versions that work only with the XL/XE machines?

**TH:** No, we didn't. Our plan wasn't to sell a lot of that version, but to give it away with the **US Doubler** chip. That way, we let people know there were other disk operating systems. And it was the only high-speed support for the **Doubler**, which gave people a taste of it.

MR: That's right. When I first heard of the triple-speed I/O, it blew me away. But when I saw version 1.1 at last summer's CES and found that it wasn't compatible with DOS 2.0 (except for conversion utilities), I said, "Forget it; it'll never sell." Now you have version 3.2d, which supports just about any kind of drive, density, or DOSformat disk you'd ever associate with an 8-bit Atari.

**TH:** People generally get stuck in certain patterns. It's much easier to come up with a copy product. How many clones are there of Apples, and so on? It's a lot easier to sell those than break out something completely new. The **US Doubler** gave 1050 owners the true double density they really wanted. When they got a sample of the **Ultra Speed** I/O, it caught their interest, and they began to take a serious look at the DOS. It's selling well now.

**MR:** What does the company name, ICD, stand for?

TM: Right now, it stands for "I Can't De-

## 7 ICD future continued

cide." When we formed the company, we had several meetings of the three partners. We decided originally on the name Innovative Computer Designs. But we couldn't register that name, because it was already taken in the state of Illinois, so we shortened it to ICD.

**MR:** How many people are in your company?

**TH:** There are five right now. We expect eight or nine by this fall.

**MG:** There are a lot of people doing things for us outside the company—people who lay out our boards, build our circuitry.

**MR:** Mike, you do all the design work and the software?

**MG:** Yes. Tom pretty much handles the customers, distributors and the rest of the business side.

**MR:** Tom handles the repair work that comes in, too, right?

**TH:** We supply repair service on anything for which we make products that require some modification of the hardware. We started with the 1050 disk drives, and now we work on the 800XL and 1200XL computers, since we have the **RAMBO** XL.

**TH:** A lot of problems we see are with the Atari hardware, not just improper installation of ICD products.

**MR:** Are you an authorized Atari service center?

TH: No—mainly because, to become an authorized service center, Atari wants you to service all the computers, and you have to buy a start-up kit. I feel that we probably do a better job than most authorized service centers, because we do board repair, where most service centers just do board swapping. We have a lot of knowledge about how the hardware works. We've gone through the schematics in working on our own designs—and have even found mistakes on Atari's schematics and corrected them.

**MR:** Do you think that you'll start doing such "innovative" things for the ST in the future?

**MG:** We hope to do products for the ST. We're looking at it very seriously right now. We're considering expanding the ICD staff, with people who can help us on ST software and hardware design work. I don't know how much more we're going to do

on the 8-bit. We have four new products coming out for it now. Definitely, if something else is needed, we'll create it.

**MR:** Tom, can you give me a rundown on your new products coming out for the 8-bit Ataris?

**TH:** Yes. First, the bad news—as of July 1 we're raising the price of the **P:R:** Connection (**PRC**) to \$89.95, because it cost us more to make than we expected. We have printer and modem cables for \$14.95 retail now, to connect standard modems and printers to the **PRC** or 850. Hopefully, distributors and dealers will pick those up, because I see some outrageous prices of \$30.00 and more for those cables. We're coming out with a printer-only version of the **PRC**. It's called the **Printer Connection**. This tiny circuit board will be molded right into the cable.

Then we have our new product, which we call the ICD **MIO** board. The 256K version will retail at \$199.00, the 1-meg version for \$349.00. It's a multifunction parallel bus device. The **MIO** supplies RAMdisk from 256K to 1 meg. It provides a parallel printer interface, as well as a serial printer, or modem interface, with a built-in R:

# for the Atari!

**Kyan Pascal** is a full implementation of ISO Pascal. It helps you learn Pascal and write programs at home that run on the mainframe at school. And, Kyan gives you all the power and features needed to write state-of-the-art programs.

*Kyan Pascal* includes a full-screen text editor; native code Pascal compiler; macro-assembler; 300+ page tutorial manual; Kyan's unique KIX operating environment; and more! It runs on any Atari 800, XL, or XE with 48K memory.

**Kyan Pascal is bargain priced at \$69.95.** Order yours today and see what your Atari can do with a real Pascal compiler!

Be sure to ask about Kyan's programming toolkits!!!

System Utilities and Advanced Graphics Toolkits are now available at the NEW LOW PRICE of \$39.95 each.

To Order Call: 415-626-2080

Send Check/Money Order to:

Kyan Software, Inc. Dept. 5 1850 Union Street #183 San Francisco, CA 94123

CIRCLE #116 ON READER SERVICE CARD

Enclose \$4.50 for shipping; \$15.00 outside North America; Calif. residents add 6.5% sales tax. *All Kyan products come with a 30 Day Money-Back Guarantee*. VISA/MC accepted.



Tired of always searching for the right recipe?

Are the pages of your recipe books covered with your recipe ingredients?
Fed up at guessing amounts when a recipe serves five but you want it for two?
If so then you need The Computer Gourmet.

#### With The Computer Gourmet you can:

- Easily save your favorite recipes (even give them a rating!)
- · Find any recipe you need within seconds
- Adjust for a different serving size automatically
  Print the whole recipe or just the list of ingredients

Best of all, The Computer Gourmet comes with a disk full of recipes! (With everything from main courses to desserts).

Available on disk for Atari  $^\circ$  computers (requires 48K). To order, send \$29.95 plus \$2.00 for postage (Texas residents please add 5 1/8% sales tax) to:

New Horizons Software • P.O. Box 43167 • Austin, Texas 78745 Or call (512) 280-0319

#### New Horizons Expanding Your Life

MasterCard and Visa accepted.

Please write to us for information on all of our products for Atari computers.

Dealer inquiries invited. Atari is a trademark of Atari, Corp.

CIRCLE #117 ON READER SERVICE CARD

handler. The interface acts as a printer spooler, where you can allocate as much of RAM as you want for a printer buffer. The MIO has a hard disk interface which supports both the SASI and SCSI standard hard drives. You can just plug in a hard disk with a XYBEC or similar controller, and you're ready to go. The MIO, under SpartaDOS 3.2, can support up to eight drives, with 16 meg apiece (that's really a limit of the disk operating system).

So we can support 100 meg, or more, on one 8-bit Atari. I don't really know why you'd want to, but I'm sure somebody will do it. You can put a 40-meg hard drive on there and partition it into 16-meg logical drives. There's built-in configuration software on the MIO.

You just press SELECT and hit RESET, and a menu pops up. That menu will configure all eight drives, the parallel and serial ports (including printer spooler setup), baud rates for the serial port and things like that. The serial port has a built-in 850 R: handler similar to that in the P:R: Con-

Another product we're planning is SpartaDOS in a cartridge, our new "X" cartridge. It will have some new features, such as 80-column support and Ultra Speed, with the Indus GT drives.

MR: I was going to ask if you would support the Synchromesh of the Indus GT drives; a lot of people would like that.

TH: It's not too practical in our Sparta-DOS Construction Set (disk version), but in cartridge we can do it. It will support the high speed I/O for the new Atari 31/2-inch drives that are coming out, and it will include a built-in database.

MR: The SpartaDOS X cartridge is a piggyback cartridge, similar to the RTIME, but has its own ROM?

**TH:** Yes, it controls the cartridge on top of it. The X cartridge will hold up to 64K by 8, (a 27512) EPROM. Right now, we're working on a 32K SpartaDOS X cartridge.

We're now going to be selling US Doublers, without the DOS, for people who wanted that. It will be called the US Doubler 1-4, retailing for \$39.95. The US Doubler with SpartaDOS Construction Set is still \$69.95.

We just dropped the price on the RAM-BO XL by \$10.00, due to lower manufacturing costs. As I said before, PaperClip 2.0 supports the full 256K now. They're

loading their whole spelling dictionary in there, and it works instantly.

A couple of features on the hard drive interface: you can use your floppy as any drive number in the system. You can swap drives, so basically you're loading the system to the max with that. You can run any DOS with some limitations, but Sparta-DOS gives the you the most storage and flexible support. Another feature of the MIO is that it has its own power supply, separate from the computer. You can swap the RAMdisk in as drive 1 and then reboot the computer off of that, if you want. It's sort of the ultimate hardware device for the 8-bit Atari. Another thing we're planning for the MIO device is an 80-column board that will piggyback on the MIO board, inside the case.

MR: Will that be software equivalent to Atari's 80-column card, the XEP80?

TH: Yes, you can use Atari's 80-column board if you want to. We thought we'd provide one for the MIO, to make it more complete if you want it. Atari is demoing a prototype here, while ours is still in the planning stage.

MR: The Atari 80-column card hooks into

# Now you can Atari® 800 with the new Magna 1MEG RAM-Board

- Enhanced memory capabilities
- Simple one-minute plug-in installation
- 100% Axlon® compatibility
- 288K available with Synfile + ™/Syncalc™
- Up to 1 million bytes on a single board
- Up to 8000 sectors available as a Ramdisk
- MYDOS™ Ramdisk software included
- XL/XE/ST upgrades available also call

**RAMCHARGER 256K — \$149.95 RAMCHARGER 512K — \$199.95** 

RAMCHARGER 1MEG - \$299.95

Ramchargers use custom printed circuit boards. We do not rewire your "old" Atari 16K boards as others do.

Magna Systems

"We build power"

Terms: Check, Money Order, COD Add \$4.50 shipping & handling. New York State Residents add local sales tax

MAIL TO: **MAGNA SYSTEMS** 147-05 Sanford Ave., Suite 4E Flushing, N.Y. 11355

Phone: 718-939-0908 Bulletin Board 24 hrs. - 212-828-7658

CIRCLE #118 ON READER SERVICE CARD

#### SUPER 3D PLOTTER II

By: R. Constan ¢1985

#### ★ ★ BEYOND BELIEF! ★ ★

If you have any interest in 3D computer animation and image design, get ready to watch your so-called "game machine" out-perform every 8-bit machine on the market today! SUPER 3D PLOT-TER II is a complete 3D image design, display, and animation package for your Atari computer. Thanks to some new and very powerful "natural" algorithms developed by Elfin Magic, detailed hi-res images can be rotated and maneuvered at an amazing projection rate of 3 to 6 screens per second! This is the kind of animation that was considered impossible for an Atari. Believe it!! THIS PROGRAM ALLOWS MORE REAL TIME CONTROL THAN ANY CURRENTLY AVAILABLE 3D SYS-TEM FOR ANY-8 BIT MACHINE. SUPER 3D PLOTTER II also contains two full-featured, memoryresident editors: Enter your images via numeric data, or right on the screen with a joystick! Here are just some of the truly amazing features of this package.

- UNSURPASSED 3D PROJECTION SPEED.
- TRUE HIDDEN SURFACE ELIMINATION AND SOLID (COLOR-FILL) PROJECTION
- SUPER HI-RES PRINTOUT TURNS YOUR DOT-MATRIX PRINTER INTO A PEN PLOTTER!
- PRICE: ONLY \$39.95

  N.Y. RESIDENTS ADD SALES TAX
- 2 EXTENSIVE EDITORS, PACKED WITH UTILITIES, FOR ULTIMATE DESIGN FLEXIBILITY.
- · EASY DISK FILE SAVING, LOADING AND MERGING OF IMAGES
- SCREEN "OVERLAY" AND "SAVE" FEATURES FOR INFINITE IMAGE EXTENSION, AND TOTAL COMPATIBILITY WITH MOST DRAWING PROGRAMS.

Don't be fooled by the low price! This package is usable in professional 3D C.A.D. applications, and this ad does not permit space for a fair description! Send S.A.S.E. for more info, or send check

# Elfin Magir

23 Brook Place, E. Islip, NY 11730

FOR ALL 8-BIT ATARI COMPUTERS WITH 48K AND DISK DRIVE. PRINTER OPTIONAL



#### **CIRCUIT DATABASE II**

This is an enhanced version of the electronic circuit (SCHEMATIC) drawing program I presented in the Nov. 1984 issue of ANALOG Computing. This program allows easy design and editing of electronic circuits, and storage of up to 60 complete, labeled diagrams on a single side of a disk! This new version includes several added circuit symbols, plus a special "TEXT TO H.R.ES" converter, which produces neat, vertical printouts on any dot-matrix graphics printer having a vertical printhead. The editor is so friendly, you can almost draw your circuits on screen faster than you could scribble them out with pencil and paper. And, it's written in plain, listable Atari BASIC, with full documentation on all machine language routines (USR calls), so you can use them in your own programs. CIRCUIT DATABASE II is a must for anyone concerned with the electronics field, from weekend hobbyist to professional. In fact, in today's world of fast-moving technology, it is almost unthinkable that you (or your children) will never be exposed to electronic circuits in some form. Now, you can be ready-and at a price you can't resist.

ONLY \$12.95!

OR SEND S.A.S.E. FOR MORE INFO AND SAMPLE PRINTOUTS!

CIRCLE #119 ON READER SERVICE CARD

# **?!** ICD future continued

the system as an E: device. Will yours work the same way?

**TH:** Yes. **SpartaDOS** in its present form will run 80 columns, so long as you don't use any of our menus. **SpartaDOS** X talks to an E: device. It will also be designed for 80-column support, including all the menus. One thing I've noticed in talking to an E: device is that it slows things down a little bit. What else would you like to see?

MR: A review copy?

**TH:** When we get a little closer, we'll see.

**MR:** What gave you guys the idea to develop the **MIO** board?

**MG:** I don't know; that's tough to say. Long before we heard of the Supra hard disk interface, I'd been playing around with trying to add a memory interface. Then we started doing some other projects, and that got put on the back burner. Finally, we just decided—what the heck, let's go ahead and try to put everything on there we can think of.

**TH:** It was a learning project, also—learning how to use that parallel bus interface.

# 66 The Tramiel Atari is a lot more organized, as well as more decisive. 99

MG: Particularly with the Atari, in the sense that it isn't exactly an easy system to try to add an external memory onto. There are RAM refresh problems. The board has to refresh its own RAM, and has to figure out when to do it and when not to. The computer refreshes its own RAM, but the RAM on the MIO board is in a window that never gets touched by the computer.

**MR:** Okay, you also have a UART on there that's a more standard RS232 interface than anything Atari does. Will that go to 19,200 baud?

MG: Yes.

**MR:** So it will run twice as fast as what anyone else has.

MG: Right. Of course, modems won't support that, but some printers will run at that speed. The capability is there if you want to do it. That's the whole concept of the board. There's a lot of overkill, but there's always somebody who wants extra. I mean, you can add eight hard drives. I don't think anyone's going to go do it, but you could have over 100 megabytes of hard disk storage on an XL/XE Atari.

MR: Your box is to hook into the system

through the parallel bus interface, which is supported by the XL/XE operating system, right?

MG: Right.

**MR:** So, if someone's converted their XL/XE back to an old 400/800 operating system with some sort of hardware modification, the **MIO** box won't work for them?

**TH:** The MIO board will not work with replacement operating systems like the Newell chips. If they have a "dual operating system," where the XL OS is switch-selectable, then it will have to be switched in the XL mode.

**MG:** What the **MIO** needs is the parallel bus I/O software in the ROM of the computer.

**MR:** Did you see the series of articles in Antic on "The Parallel Bus Revealed"? Did you use that for reference when you designed the *MIO*?

**MG:** Actually, we built the interface and had it working, and then I remembered the articles on it. I went back to see how they did it. So, we learned how to do it and then compared our results with theirs.

**MR:** Did Atari provide any useful documentation on that? As far as I know, Atari never published any documentation on the parallel bus.

**TH:** Yes, that, along with other support. We've signed confidential nondisclosure agreements with them. They supplied us with all the schematics and things that we needed.

**MR:** So Atari was very cooperative in your development.

**MG:** Atari provided the information we needed: the listing of the operating system and the schematics of the computers. I could look at them and see how the parallel bus was designed to work.

**MR:** Was it the Tramiel Atari that was most helpful, as opposed to Warner Atari?

**TH:** Warner Atari was also helpful. The Tramiel Atari is a lot more organized, as well as more decisive.

**MG:** We really never had any problems with getting cooperation from Atari.

**TH:** The key to it is that we don't give out copies of schematics or documentation, or source listings. That keeps Atari cooperative

**MR:** What's the official name for this new board?

**TH:** It's called the ICD Multi I/O Board, also known as MIO.

MR: It will be out when?

MG: It will be out in August of this year.

TH: I'd like to clarify that it's not really called a hard disk interface. The MIO is called a parallel device, because it really has four or five functions, depending on how you use it.

**MG:** Yes, most people will probably not use hard drives. They love the RAM, the 1 megabyte of RAM. It will be used mostly for RAMdisk and printer buffer.

**MR:** Will you make a version with CMOS RAM and battery backup?

**MG:** Well, the RAM refreshes on its own, even if the power to the computer is shut off.

**MR:** But you still have to provide power to that box.

MG: Right. You have constant refresh on dynamic RAM, which requires a lot of power. I think maybe some hacker could run it on a pair of 12-volt car batteries, regulated down to 5 volts and 15 volts.

66 There are plans for a 10- or 20-megabyte hard drive, with controller, case and power supply. 99

MR: Battery backup is something a lot of SYSOPs would like to see for their system disk—in this case a RAMdisk—so that, in the event of a power outage, their system wouldn't go down.

**MG:** With static RAM, you could use battery backup. Static RAMs are very expensive and take up a lot of real estate.

**MR:** If you get bored, and you have a little extra room on the *MIO* board, you could put a 1200-baud modem in there and make it R2: or something.

**TH:** They have 1200 baud on a chip right now, for about \$30.00. If you go through normal channels, it would add about an extra \$100.00 to the final product cost.

**MG:** I'm a firm believer in external modems, anyway, because then you can use them on different computers.

**MR:** One thing that might be interesting, since you have a UART on the **MIO** board which doesn't need concurrent I/O...

**MG:** A UART is concurrent I/O, in hardware?

**MR:** Right...then someone might like to write software to run a two-line BBS system.

**MG:** That's feasible, with the right software.

**MR:** Will you add an XIO command to your handler, so you can use the UART in the *MIO* at 19,200 baud?

**MG:** The 19,200 baud will be set with the current XIO 36-baud rate command. We'll just use the duplicate 9600-baud rate that's never used to request 19,200.

**MR:** Are you looking toward supplying a hard drive to sell with the **MIO**?

**TH:** There are plans for a 10- or 20-megabyte hard drive, with controller, case and power supply.

**MR:** Are you considering a version with tape backup?

**MG:** We'll probably be looking at tape backup units. You'll be able to plug in one, but it's a matter of finding one that's reasonably priced, and writing the software to perform the backup and restore functions.

**TH:** It's a matter of what's practical, too. It's probably just as cheap to have a second hard drive for backup, and it wouldn't require any extra software.

**MR:** The *SpartaDOS X* cartridge is currently being built on version 3.2?

MG: For demonstration purposes of the cartridge hardware, we've thrown version 3.2 in there, to show we can do it. When we actually put SpartaDOS X in, it will have an integral database. It will have the Indus high-speed I/O support and handle the 3½-inch drive from Atari. Basically, all the things people have been wanting. We get calls constantly for enhancements, and we'll put as much in as possible.

The other thing—one of the key things—is we're going to build the menu on the command processor. When you execute a command from the menu, the actual commands you would enter into the command processor are displayed as it's executed, similar to a batch file. This will help you learn the command processor, which is faster than using a menu. It won't lack in features, or power, because of the menu.

MR: You said that pressing RETURN on an empty line toggles the menu on and off?
MG: Right, just hit a RETURN, and the menu will come up. You'll be able to put the cartridge in and use the menu right off the bat, without any documentation.

**MR:** Looking at the current version of *SpartaDOS* 3.2d, how many of its associated command files will be incorporated into the cartridge?

MG: We plan to put the most commonly used functions in the cartridge. For example, the INIT function and the sector copier, SCOPY. We will put in the UNERASE and TREE commands. We'll try to put as much as possible in the cartridge, making them internal commands. We have to see what we can put in the 32K that we have to play with. We currently have a 13K DOS, so we have a lot of room to work with.

**MR:** It'll be the world's fastest DOS then, right?

**MG:** Well, I don't know how fast, considering disk accesses for certain commands, but the commands built into the cartridge will be instant access. They'll come up fast, like TOS in ROM on the ST.

**MR:** It'll save you 32K of disk space, as well—in any instance where you want a full-blown system disk, too.

**MG:** That's right; you won't have to put DOS on a disk. Another thing we're going to improve upon: the batch files. You'll have parameter passing, like the IBM PC's DOS.

**MR:** Yes, I often find myself entering "C: filename", as you would on an IBM PC, instead of D1: just because **SpartaDOS** has so many of the same features.

**MG:** That was something we thought about at the time we started designing the DOS. But it wasn't the Atari standard, and we had to support *D1*:, *D2*: and so on (for compatibility).

# 66 There's going to be a database in the SpartaDOS X cartridge. 99

**MR:** The only complaint I still have about *SpartaDOS* is that, if you use a comma to separate two filenames (because that's the way all other Atari DOSs do it) it botches your source file when doing a COPY.

MG: The comma is going to be just as valid as a space. That's something we're going to put in the cartridge's command processor. The X version will do a lot more checking, so that you can't create duplicate files, for example. (In Atari DOS, you can rename a file to match another file that already exists, which creates some nasty problems.) Also, with the COPY, you won't be able to copy something onto itself and inadvertently destroy a source file. We can afford to put more features in it, because of the room we have in the cartridge.

**MR:** Because of the bank switching and the way the DOS is designed to run in independent modules of code (such as the .COM files)?

**MG:** Yes, and the other key item is that there will be a database in the **SpartaDOS** X cartridge.

MR: What will the database be like?

MG: It's a binary type of database, which means that the lookups on 100,000 records should be in the neighborhood of five seconds or so. It will be extremely fast, faster than DBASE II. You create your records in a manner similar to that on DBASE II. But, with this, we have key files that keep everything in order automatically and prevent segmentation of your data.

**MR:** Then this will be like a built-in application?

**MG:** You'll have to use XIO commands to read records, add records, and so on.

**MR:** You're adding it to the DOS then, making it accessible from BASIC, or any other language on the Atari that can handle XIO commands.

**MG:** It isn't a database management system. It has calls that add records, look up records, position record pointers, and so on. It's more like DBASE II, but extremely fast. It doesn't get bogged down doing sorts on very large files.

**MR:** ICD has its own bulletin board. What is its primary function, technical support?

**TH:** Technical support basically and to let the computerists know we're there. We also provide them with update files for **Sparta-DOS**.

**MR:** You put up the command files, but not the actual *SpartaDOS* itself then?

**TH:** Right. We try to provide fixes and updates whenever they're needed.

MR: You guys update software faster than any company I've ever dealt with—that's why you got two reviews of SpartaDOS in ANALOG Computing. The SpartaDOS review, then the R-TIME 8 cartridge and the SpartaDOS enhancements coverage, as well (issue 39 and 45).

**TH:** We just keep updating it. One of the problems with that is keeping the documentation up to date. We have a lot of little DOC files up on our bulletin board, explaining what the changes are.

**MG:** Since **SpartaDOS** is designed to be expandable, we can just keep adding commands. Right now, we're on version 3.2.

**MR:** Do you have a projected retail price for the *SpartaDOS X* cartridge?

MG: It will be \$79.95.

MR: When do you think it will be out?

**MG:** September, we hope. Making all the software changes takes a long time—and then getting the manual rewritten...

**TH:** With the original **SpartaDOS**, we spent maybe a month on the manual. Then when we went to the **SpartaDOS Construction Set**, we both worked 14-hour days for two or three weeks on the manual exclusively.

**MR:** So you have the *P:R:* Connection, the *MIO*, the *Printer Connection*, and the *SpartaDOS X* cartridge now. All of those will be out before the end of the year, correct?

TH: Yes.

**MR:** Then, when you guys get some sleep, what are you going to do next?

MG: I don't know, we have a few ideas.

**MR:** Is **SpartaDOS** selling really well now?

**TH:** It's really catching on like a landslide. That's why we're selling the **US Doublers** separately from the **SpartaDOS** now, because people are actually buying the DOS now. Before, they were buying the **SpartaDOS Construction Set** to get the **US Dou-**

# **71** ICD future continued

bler. But, now that they've gotten a taste of it, and it's received some really good reviews, people want to buy the DOS.

MG: Anyone who's been on an IBM PC and has used MS DOS can use SpartaDOS and suddenly get a new view of the Atari. The Atari DOS 2.5 menus are just not for some people. Anyone who's really into system design or programming, in general, and who likes that command processor type of DOS, it's ideal.

MR: Have you gotten any technical information on the Atari 31/2-inch drives, so you can support them?

MG: We're well aware of what's going on with the new Atari drives.

MR: So SpartaDOS will continue to be drive-smart at all times, then? No matter which drive you're talking to, what kind of disk you put in the drive, SpartaDOS can handle it.

MG: Right.

MR: That's what I find is the most unique feature of SpartaDOS; it supports all the popular disks and disk formats on the Atari at one time.

MG: Yes, it takes a different structured DOS to handle that. You couldn't put that



is an exciting new computer program and stress management system that ef-

fectively works on your subconscious mind. Since stress can undermine your health and energy, reducing stress will make you healthier and more energetic.

It's been shown that your self-image can either limit or enhance your performance. With THE MIND TUNER you tune up your self-image to make it work for you. So you improve all aspects of your life. THE MIND TUNER works on your health, money, relationships, creativity, sex life, relaxation and communication skills. Or you can program any of your own personal goals into it. THE MIND TUNER includes a 42 page booklet which fully explains the psychology, and a full money back guarantee. It is enjoyable and effective. We guarantee it!

\$24.95 U.S. plus \$2.00 ship. (or \$36.95 Canadian) Ontario res. add \$2.59 tax.

MIND LINK COMMUNICATIONS INC. Box 488, 36 Adelaide St. East Toronto, Canada M5C 2J6

For 8 bit ATARI computers (48K) ATARI is a trademark of ATARI, Inc.

CIRCLE #120 ON READER SERVICE CARD

### ICD is continuing to support the 8-bits with "totally killer hardware."

on DOS 2.0. You'd really have to kludge it, to make it support different formats, disk types, and so on.

MR: I found something interesting while I was working on a program that would diagnose what drives you have on the system, so that you wouldn't try to talk to nonexistent drives. With Atari DOS, OSS DOS XL and similar DOSs, you could just check to see which drive buffers were enabled. On SpartaDOS, you enable all the drive buffers.

MG: Yes. There are no drive buffers in SpartaDOS; that has no meaning. There's a totally different scheme, where it just keeps vectors to buffers in memory. These can change at any time, in which case, SpartaDOS needs only to change its vec-

FULLFILLING THE PROMISE

YOU CAN ACTUALLY SAVE HOURS EACH MONTH BY LETTING YOUR COMPUTER PRINT YOUR CHECKS WHILE IT AUTOMATICALLY BALANCES YOUR CHECKBOOK.

PRINTING
PRINTS COMPLETE CUSTOM FORMATTED CHECKS ON
TYPE OF CONTINUOUS CHECK FORM WITH FAST S:
ENTRIES.

ENTRIES.
AUTOMATICALLY CONVERTS AND PRINTS A DIALOG
VERSION OF THE NUMERICAL CHECK AMOUNT.
PRINTS ADDRESS LABELS PRESELECTED DURING CHECK
ENTRY.
PRINTS DETAILED ACCOUNT STATUS AND LIST OF
CHECKS. VENDORS AND

PRINTS ALPHABETICAL LIST OF CREDITORS.

ADDRESS LIST
MAINTAINS AN ON-LINE DATABASE OF NAMES,
ADDRESSES AND TELEPHONE NUMBERS OF YOUR
VENDORS AND CREDITORS. TYPE NAMES AND ADDRESSES ONLY ONCE

FOREVER !!

EASILY ADD, DELETE, CHANGE AND SAVE ADDRESS RECORDS.

ACCOUNT BALANCING
AUTOMATICALLY UPDATE YOUR CHECKING ACCOUNT
BALANCE WITH EACH CHECK YOU ERTER.
ENTER DEPOSITS AND HISCELLANEOUS WITHDRAWALS.
DISPLAY THE BANK NAME AND YOUR ACCOUNT NUMBER.
COMPLETE ELECTRONIC FILING SYSTEM SAVES AND
RETRIEVES ALL DATE GENERATED DURING ANY
PREVIOUS ENTRY SESSION.

FOR THE INCREDIBLE PRICE OF \$ 24.77
PLUS \$2.50 SHIPPING & HANDELING

REQUIRES ATARI 400, 500, XL or XE WITH 45K, 50 COLUMN PRINTER, DISK DRIVE AND ANY CONTINUOUS CHECK FORMS

SEND CHECK OR MONEY ORDER TO

XENTECH
P.O. BOX 220218, EL PASO, TX 79913
VISA OR MASTERCARD CALL
24 HOURS/DAY, SEVEN DAYS/WEEK
915/541-6584
CIRCLE #121 ON READER SERVICE CARD

tors. In fact, SpartaDOS could handle up to eight drives, with only one drive buffer. It would slow down, but it would still work

MR: What do you think about this year's CES?

TH: I think Atari deserves a lot of credit for this CES show. They gave us fairly major exposure, and there were no charges for us. They gave us space in their booth in a major traffic area.

MG: It benefits both of us. It really helps us sell our products. But it also helps Atari sell their computers, because the public sees all these vendors supporting Atari products. People will look much more seriously at the 8-bit Atari, when they see that they can hook up a hard drive to it.

MR: It's nice to know that Atari is encouraging you, even though some of what you're doing is in competition with what they're developing—their XEP80, for example, and your 80-column hardware in development for the MIO board.

TH: I don't think we're in direct competition, because theirs is a stand-alone device. where ours is part of a more expensive multipurpose device. We feel we have advantages to the way we're doing it, as opposed to the way Atari is doing it. We've also found from experience that Atari's markets are much different from ours. They're going through the mass merchandisers, people who want slick packages on the shelves, and a product you can just plug in and use. Our products are a little more technically oriented than that, for the more sophisticated user.

MR: Have you considered the mass mar-

TH: We've tried the mass market, but the mass market buyers haven't responded at

MR: I think there's room in the mass market, for the P:R: Connection, especially.

TH: I definitely agree with you; it's just a matter of making the marketing connections.

ICD is continuing to support the 8-bit machines with "totally killer hardware" that enables you to do more than many sophisticated high-end computer systems costing ten times as much. If you have an idea for some really neat techno-stuff for the 8-bit Atari, let ICD know. They may design it, "just because somebody wants to do it."



# **Starlanes**

# A game of galactic wheeling and dealing.

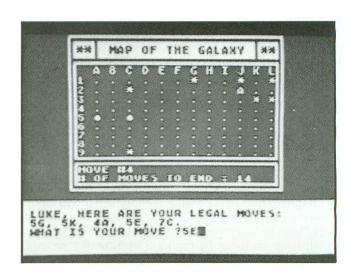
by Darin L. Delegal

Starlanes is a game of interstellar stocks and bonds. In it, you and up to three other people will buy and sell stock in five different shipping companies. During the course of the game, these companies will grow and merge, and the stock values will change accordingly. The five companies are called: Altair Starways, Betelguese Ltd., Capella Freight, Debola Shippers and Erni Expediters.

To start the game, type in Listing 1, save it, and then run the program. After a short initialization time, the title screen will show, and you'll be asked for the number of players. The display list interrupt for the screen colors was developed using the Multicolor Screen Generator program from ANALOG Computing issue 12. Once you've entered the number of players, their names and the number of turns in the game, the computer will decide who is to go first. He or she will be put at the "Galaxy Map" screen.

The Galaxy Map screen shows a graphic representation of the universe where the shipping companies will be. It is divided into rows 1 through 9, and columns A through L. The asterisks are stars, and the dots are open space. You will also be presented with five legal moves. The computer will wait for your response, which will be based upon the following criteria.

If you choose a place next to a star or an unattached outpost (discussed later), you will form a new company. As a reward for forming the company, you'll be given five free shares in that company. If you choose a space which is not adjacent to anything else, you'll form an unattached outpost. This isn't part of any shipping company, but can be merged in at a later date. If you choose a space next to an existing company, the chosen space will be added to that company, and the company's stock value will go up accordingly. If that space happens to be adjacent to an-



unattached outpost, the outpost will also be taken over by the company and added to the stock value.

The only other choice you'll be presented with is that of a space adjacent to two or more different shipping companies at the same time. This will cause a merger between the two companies, and the larger one will take over the smaller. Also, if the space is adjacent to an unattached outpost, the outpost will be added to the new company. During the merger, you'll be placed at a so-called "Special Notice" screen.

The Special Notice screen will show each player's name, how much stock the player had in the old company, how much it has been converted to in the new company and the bonus paid on the stock. The old stock is converted into new stock, two for one, and the bonus is the actual value of the old stock. When a merger has occurred, the company that's been merged out can be restarted somewhere else on the board, if someone gets the proper space in his choices.

Once a legal move has been selected, you'll be placed in the "Stock Portfolio" screen. This is the screen where actual buying and selling of stock is done. The display will show each of the active companies, the current price per share, the number of shares you own and the total number of shares owned in each company.

By comparing your holdings to the total holdings, you can see how well you're doing in relation to other players. This screen will also show which player's portfolio is being displayed. At the bottom of the screen, there will be a message telling you what your current cash is, what company you're currently working with, the company's stock price and how many shares you own in the company. The program will wait for you to input the number of shares you wish to buy or sell.

The buying loop automatically skips any companies in which you can't afford to buy stock on that turn. In order

to acquire stock in a company, just enter the number of shares you wish to buy, and the proper amount will be deducted from your cash. If you don't want to buy stock in the current company, you may pass to the next company by hitting RETURN.

Once you've gone past a company, you can't go back, so be sure that you want to pass before you do so. To sell stock in a company, you must enter a negative number when asked how many shares you want to buy. The proper amount will be added to your cash on hand. You can't sell stock in a company whose stock you cannot buy, because it will be skipped automatically.

Once you've made all your transactions, the program will return to the Galaxy Map screen, where it will be the following player's turn. While you're looking at either the Stock Portfolio screen or the Galaxy Map screen, you can switch between them, by typing S or M at any prompt. This can be useful when you're trying to decide which move to make.

The game continues for however many turns you had selected at the beginning, and then it flips to the "Game Over" screen. The final screen of the game, this will show the totals for each player. The value of each player's stock will be totaled, then added to the player's cash on hand, to give the final net worth. The player with the highest net worth at the end is the winner.

Darin L. Delegal founded the Gainesville Atari Group (GAG). He's been working with computers since 1978, and has had his Atari 800XL for over four years. He's working toward a computer engineering degree.

The two-letter checksum code preceding the line numbers here is *not* a part of the BASIC program. For further information, see the *BASIC Editor II*, in issue 47.

### Listing 1. BASIC listing.

```
5Z 110 TRAP 110:POSITION 1,14+I:? "☐PLAYE R ";I;" WHAT IS YOUR NAME ";:INPUT P$ IH 120 IF P$="" THEN 110 QF 130 IF I=1 THEN P1$=P$
RJ 140 IF I=2 THEN P2$=P$
5N 150 IF I=3 THEN P3$=P$
TR 160 IF I=4 THEN P4$=P$
     170 NEXT I
    180 TRAP 180:POSITION 1,20:? "D# OF MO
VES BEFORE GAME ENDS ";:INPUT EN:POKE
XG
    752,1
190 EN=EN*P1:? :? "NOW I WILL DECIDE W
HO GOES FIRST...†":GOSUB 1590:? "\(\text{O}''\);
200 P=INT(CINT(CP1*25)*RND(1))+1)/25)+
1:GOSUB 1480:? " WILL GO FIRST.":GOSUB
1590:K=0:P=P-1
KX
NT 210 K=K+1:IF K>=EN+1 THEN 1600
BJ 220 P=P+1:IF P=P1+1 THEN P=1
NU 230 FOR I=1 TO 5
     240 R(I)=INT(9*RND(1)+1):C(I)=INT(12*R
     ND (1)+1)
    250 FOR J=I-1 TO 0 STEP -1:IF R(I)=R(J)
3 AND C(I)=C(J) THEN 240
260 NEXT J:IF M(R(I),C(I))>1 THEN 240
270 FOR J=1 TO 5:IF Q(J)=0 THEN 390
280 NEXT J:A1=M(R(I),C(I)+1):A2=M(R(I)
AS
     290 A3=M(R(I)+1,C(I)):A4=M(R(I)-1,C(I)
LF
     300 IF A1>3 OR A2>3 OR A3>3 OR A4>3 TH
     EN 390
VW 310 IF
                A1=2 AND A2 < 4 AND A3 < 4 AND A4 < 4
     THEN 240
320 IF A2
                A2=2 AND A1 4 AND A3 4 AND A4 4
       THEN 240
     330 IF A3=2 AND A1 4 AND A2 4 AND A3 4
       THEN 240
UA 340 IF
                A4=2 AND A1 4 AND A2 4 AND A3 4
       THEN 240
     350 IF A1=3 AND A244 AND A344 AND A444
       THEN 240
WI 360 IF A2=3 AND A144 AND A344 AND A444
    370 IF A3=3 AND A144 AND A244 AND A444
THEN 240
     380 IF A4=3 AND A1<4 AND A2<4 AND A3<4
THEN 240
HT
    UFS:
DJ 410 FOR I=1 TO 5:? R(I); CHR$(C(I)+64);
", ";:NEXT I:? "(4.";:?
PN 420 ? "WHAT IS YOUR MOVE ";:POKE 752,0
:INPUT R$:POKE 752,1:IF R$(1,1)="M" TH
EN GOSUB 890:GOTO 400
     430 IF R$(1,1)="5" THEN GOSUB 1320:GOT
     0 400
     440 R=ASC(R$(1,1))-48:C=ASC(R$(2,2))-6
4:FOR I=1 TO 5:IF R=R(I) AND C=C(I) TH
     EN 460
HF 450 NEXT I:? :? "THAT SPACE WAS NOT ON
THE LIST";: GOSUB 1590: GOTO 480

YB 460 TRAP 40000: A1=M(R-1,C): A2=M(R+1,C): A3=M(R,C+1): A4=M(R,C-1)

LB 470 IF A1<=1 AND A2<=1 AND A3<=1 AND A

4<=1 THEN M(R,C)=2: GOTO 750

YN 480 IF A1<4 AND A2<4 AND A3<4 AND A4<4
       THEN 610
GĐ
     490 IF A1>3 AND A2>3 AND A2<>A1 THEN 9
     60
    500 IF A1>3 AND A3>3 AND A3<>A1 THEN 9
     60
JA
    510 IF A1>3 AND A4>3 AND A4<>A1 THEN 9
     60
    520 IF A2>3 AND A3>3 AND A3<>A2 THEN 9
     60
K5 530 IF A2>3 AND A4>3 AND A4<>A2 THEN 9
```

# Software Discounters f America

S.D. of A

For Orders Only-1-800-225-7638 \$100 in continental USA PA Orders - 1-800-223-7784

Free shipping on orders over

No surcharge for VISA/MasterCard

Customer Service 412-361-5291 • Your card is not charged until we ship

	00,710
ABACUS BOOKS	BRODERBU
ST Gem Prog. Ref.	Karateka (D)
ST Graphics & Sound CALL	Print Shop (
ST Internals FOR	Print Shop
ST Machine LOW	Library #1,
Language PRICES	P.S. Compai
ST Midi Programming	CENTRAL P
ST Peeks & Pokes	Copy 2 ST .
ST 3-D Graphics	
ST Tricks & Tips	CBS
ABACUS SOFTWARE	Success w/l
Assem/Pro ST \$39	Addition/Su
Data Trieve ST\$33	Decimals: A
Forth/MT ST\$33	Decimals: M
Paint Pro ST\$33	Fractions: A
Text Pro ST\$33	Fractions: M
ACADEMY	Multiplication
Typing Tutor ST\$23	CDA
	America Coo
ACCESS	American S
Leader Board (D) \$25 Leader Board Golf ST \$25 L.B. Tourn. Disk #1 ST \$14	Chinese ST
Leader Board Golf ST \$25	
L.B. Tourn. Disk #1 ST \$14	French ST
L.B. Tourn. Disk #1 (D) \$14	Italian ST
Tenth Frame ST \$25 Triple Pack: BH1, BH2, Raid	
Over Moscow (D)\$14	
ACCOLADE	
Fight Night (D)\$19	
Hardball (D) \$19	
Mean 18 Golf ST \$25	
Mean 18 Famous	1
Course Disk #1 ST\$14	
ACTIVISION	1
Great American Cross	
Country Road Race (D) \$16	
Hacker (D) \$16	
Hacker 2 ST	
Music Studio ST \$39	
Music Studio (D) \$23	
Portal ST	
Shanghai ST\$29	
Tass Times in	
Tonetown ST\$33	
AMERICAN EDUCATIONAL	DESCRIPTION OF THE PARTY OF THE
COMPUTER	
Biology (D) \$14	
French (D) \$14	THE REAL PROPERTY.
Grammar (D) \$14	
Science: Grades 3/4 (D) .\$14	1
Science: Grades 5/6 (D) .\$14	
Science: Grades 7/8 (D) .\$14	
Spanish (D) \$14	
ARTWORX	Mexican ST
Bridge 4.0 (D)\$16	DATASOFT

Bridge ST Hole in One-Golf ST

Thai Boxing ST . . . Female Data Disk 1

Male Data Disk 2 . . Female Data Disk 3

Spy vs. Spy 1 & 2 (D) ...\$
BATTERIES INCLUDED

Isgur Portfolio System ST\$129

Paperclip w/Spell 130XE \$36

Mail List ST

AVANTAGE

B-Graph (D)

Degas Elite ST I\*S Talk ST

Paperclip (D)

Thunder ST . Time Link ST

BAUDVILLE

Video Vegas ST

Degas ST

Strip Poker (D) Strip Poker ST

### BRODERBUND  Karateka (D)	Super Boulder Dash (D) . \$9.88 Touchdown Football (D) . \$9.88 ELECTRONIC ARTS  Archon 2: Adept (D) . \$23 Battle of Chickamauga (D) \$25 Chessmaster 2000 (D) . \$26 Chessmaster 2000 ST . \$29 Lords of Conquest (D) . \$28 Movie Maker (D) . \$28 New Tech . \$14 Rommel Battles
	for Tobruk (D) \$26 Skyfox ST \$29 Star Fleet I (D) \$33 Star Fleet 1 ST \$33 EPYX
CDA         America Cooks Series:         American ST       \$9.88         Chinese ST       \$9.88         French ST       \$9.88         talian ST       \$9.88	Champ. Wrestling ST \$23 Rogue ST \$23 Super Cycle ST \$23 Temple Apshai Trilogy (D) \$23 Temple Apshai Trilogy ST \$23 Winter Games ST \$23

Super Boulder Dash (D) \$9.88 Touchdown Football (D) \$9.88 ELECTRONIC ARTS
Archon 2: Adept (D) \$23 Battle of Chickamauga (D) \$23
Chessmaster 2000 (D)\$26 Chessmaster 2000 ST\$29
Lords of Conquest (D)\$23 Movie Maker (D)\$23
New Tech Coloring Book ST \$14
Rommel Battles for Tobruk (D) \$26
Skyfox ST \$29 Star Fleet I (D) \$33
Star Fleet 1 ST\$33
Champ. Wrestling ST \$23 Rogue ST \$23
Super Cycle ST \$23

8	Party Ware (D) \$9.88	
8	INFOCOM	
	Ballyhoo (D) \$23	
3	Enchanter (D)\$23	
3	Hitchhiker's Guide	1
6	to the Galaxy (D) \$23	
9	Leather Goddesses (D) . \$23	, 1
3	Moonmist (D)\$23	3
3	Planetfall (D) \$23	1
	Sorcerer (D)	-
4	Spellbreaker (D)\$29	٦
	Trinity ST	
6	Wishbringer (D)\$23	-
9	Zork 1 (D) \$19	
3	Zork 2 or 3 (D)\$25	1
3	* All titles in stock for	
	520 ST—Call for prices	5
3	MASTERTRONIC	
3	Action Biker (D) \$6.88	•
3	Elektraglide (D \$6.88	
3	Magnum Joystick \$12	i
3	Ninja (D)\$6.88	i
3	Speed King (D) \$6.88	-

Decision in Desert (D) \$25
F15 Strike Eagle (D)\$23
Kennedy Approach (D) \$16
Silent Service (D)\$23
Silent Service ST\$25
Top Gunner (D) \$16
MILES COMPUTING
Harrier Strike Mission ST . \$33
MINDSCAPE
Balance of Power ST\$33
Bank St. Music Writer (D)\$9.88
Brattacus ST\$33
Crossword Magic (D)\$33
MINDSCAPE CINEMAWARE
Defender of the
Crown ST Call
S.D.I. ST
Sinbad: Throne of
the Falcon ST Call
The King of Chicago ST Call
MONOGRAM
Dollars & Sense ST \$65



PERSONAL CHOICE INFOCOR



.....\$9.88

\$25

\$19

.\$33

\$9.88

Alt. Reality: City (D) Alt. Reality: City ST

Mercenary (D) .

Mercenary ST

DAVIDSON

Math Blaster (D)

M.U.L.E.(D)

ELECTRONIC ARTS

Archon (D) ......\$9.88 Mail Order Monsters (D) \$9.88

\$23 Seven Cities of Gold (D) . \$9.88

\$14

\$25

\$9.88

Alt. Reality: Dungeon (D) \$25

Never Ending Story (D) . \$19 Theatre Europe (D) . Video Title Shop (D)

World Champ. Karate (D) \$19

\$29

\$25

\$6.88

World Games ST

Golden Path ST The Pawn ST

Star Glider ST

First Shapes ST

FIRST BYTE

Kid Talk ST

Math Talk ST

GAMESTAR

Computer SAT (D) HI-TECH EXPRESSIONS

Card Ware (D)

HAYDEN

Speller Bee ST

Dungeonmaster ST . . . R.P.V. ST . . . . Sundog ST

Champ. Baseball '86 ST . \$29 Champ. Basketball ST . \$29

Sargon 3 (D) . . . . . . \$25

FIREBIRD

The Last V8 (D). \$6.88 ORIGIN Vegas Poker Autoduel ST \$33 & Jackpot (D) \$6.88 Ogre (D) \$26 MICHTRON Ogre ST \$26 BBS 2.0 ST \$49 Ultima 3 ST \$39 Corner Man ST \$33 Ultima 4 (D) \$39 Karate K (d II ST \$25 Major Motion 520 ST \$25 Action (R) \$47
& Jackpot (D)         \$6.88         Ogre (D)         \$26           MICHTRON         Ogre ST         \$26           BBS 2.0 ST         \$49         Ultima 3 ST         \$39           Calendar ST         \$19         Ultima 3 (D)         \$32           Corner Man ST         \$33         Ultima 4 (D)         \$39           Karate Kid II ST         \$25         OSS
& Jackpot (D)         \$6.88         Ogre (D)         \$26           MICHTRON         Ogre ST         \$26           BBS 2.0 ST         \$49         Ultima 3 ST         \$39           Calendar ST         \$19         Ultima 3 (D)         \$32           Corner Man ST         \$33         Ultima 4 (D)         \$39           Karate Kid II ST         \$25         OSS
MICH HOW         Ogre ST         \$26           BBS 2.0 ST         \$49         Ultima 3 ST         \$39           Calendar ST         \$19         Ultima 3 (D)         \$32           Corner Man ST         \$33         Ultima 4 (D)         \$39           Karate Kid II ST         \$25         OSS
BBS 2.0 ST \$49 Ultima 3 ST \$39 Calendar ST \$19 Ultima 3 (D) \$32 Corner Man ST \$33 Ultima 4 (D) \$39 Karate Kid II ST \$25 OSS
Calendar ST       \$19       Ultima 3 (D)       \$32         Corner Man ST       \$33       Ultima 4 (D)       \$39         Karate Kid II ST       \$25       OSS
Corner Man ST \$33 Ultima 4 (D) \$39 Karate Kid II ST \$25 OSS
Karate Kid II ST\$25 OSS
84 1 84 11 800 00 000
M-Disk Plus ST \$25 Action Tool Kit (D) \$19
Mighty Mail ST \$33 Basic XE (R) \$47
Personal Money Mgr. ST .\$33 Basic XL (R)\$37
Pinball Factory ST \$25 Basic XL Tool Kit (D) \$19
Pro Football Wizard ST .\$25 MAC 65 (R)\$47
The Animator ST\$25 MAC 65 Tool Kit (D)\$19
Time Bandit ST \$25 Personal Pascal ST \$49
MICROLEAGUE PCA
Baseball (D)\$25 The Graphic Artist ST .\$129
Box Score Stats (D)\$16 REGENT
Constal Manager (D)
1985 Team Data Disk \$14 Regent Word 2 ST \$49
1986 Team Data Disk\$14 SIERRA
WWE Wreetling ST Cell
MICROPROSE Black Cauldron S1\$25
Conflict in Viet Nam (D) . \$25 Donald Duck's
Crusade in Europe (D) . \$25  Playground ST \$16

Kings Quest 2 ST\$3	33
Space Quest ST	33
Winnie the Pooh ST \$* SPINNAKER	16
Adventure Creater (D) ec	38
Alphabet Zoo (R) \$6.8 Delta Drawing (R) \$6.8 Facemaker (R) \$6.8 Fraction Fever (R) \$6.8 Kids on Keys (R) \$6.8	38
Delta Drawing (R)\$6.8	38
Fraction Fever (P) \$6.6	38
Kids on Keys (R)\$6.8	38
Story Machine (R) \$6.8	38
SSI	
Battalion Commander (D) \$3	25
Battle of Antietam (D)\$3 Colonial Conquest (D)\$3	25
Gettysburg (D)\$	37
Gettysburg (D)	37
Phantasie (D)\$	25
Phantasie (D)	25
War Game Const. Set (D)\$	19
SUBLOGIC	25
Flight Simulator 2 (D) \$:	32
Flight Simulator 2 (D) \$1 Flight Simulator ST \$2 F.S. Scenery Disks Co	33
F.S. Scenery Disks Ca	Ile
Jet ST	all
Syn-Calc (D) \$	33
Syn-Calc (D) \$3	33
IDI	
Modula 2 ST \$4 Modula 2 (Dev.) ST \$5	19
TIMEWORKS	95
Data Manager ST\$	49
Outstandards	
Swiftax ST\$	49
Swiftcalc ST	49
TRONIX	
S.A.M	19
UNICORN	
Decimal Dungeon ST \$	25
Fraction Action ST \$ Kinderama ST \$ Math Wizard ST \$	25
Math Wizard ST\$	25
Math Wizard ST \$ Read & Rhyme ST \$ UNISON WORLD	25
ONISON WORLD	10
Art Gallery 2 ST \$	19
Print Master ST	25
VALUE TIME	
Calendars & Stationary ST\$9.	88 9.0
Greeting Cards ST \$9.8 Signs & Banners ST \$9.8	88
Art Library 1 or 2 ST \$9 88 F	a.
XLENT First Xlent W.P. (D)\$	
Page Designer (D)	19
P.S. Interface (D) \$	19
Page Designer (D) \$ P.S. Interface (D) \$ Rubber Stamp (D) \$ Rubber Stamp ST \$ Typesetter (D) \$	19
Rubber Stamp ST\$	25
Typesetter (D)	33
Write 90° 51\$	19
ACCESSORIES	
Anchor VM 520 300/1200	20
Baud Modem ST . \$13 Bonus 5 4 SS, DD . \$5.99E Bonus 5 4 DS, DD . \$6.99E Bulk Disks 3 4 Ca	Bx
Bonus 5 1/4 DS, DD . \$6.998	X
Bulk Disks 3½ Ca	III
Compuserve Starter Kit . \$1 Epyx 500XJ Joystick . \$5 MPP300AT/1000E . \$3	14
MPP300AT/1000E \$3	34
Supra 20 meg ST Drive . Ca	all
Wico Boss\$	12

Wico Bat Handle

#### P.O. BOX 111327—DEPT. AN—BLAWNOX, PA 15238

\$6.88 Crusade in Europe (D)

Please Read The Following Ordering Terms & Conditions Carefully Before Placing Your Order: Orders with cashiers check or money order shipped immediately. Personal & Com pany checks, allow 3 weeks clearance. No C.O.D.'s! Shipping: Continental U.S.A.—Orders under \$100 add \$3; free shipping on orders over \$100. AK, HI, FPO, APO—add \$5 on all orders. Canada & Puerto Rico—add \$10 on all orders. Sorry, no other International orders accepted! PA residents add 6% sales tax on the total amount of order including shipping charges! Prices subject to change without notice. REASONS FOR CALLING CUSTOMER SERVICE—412-361-5291 (1) Status of order or back order (2) If any merchandise purchased within 80 days from S.D. of A. is defective, please call for a return authorization number. Defective merchandise will be replaced with the same merchandise only. NO CREDITS! After 60 days please refer to the manufacturers warranty included with the merchandise & return directly to the manufacturer. Customer service will not accept collect calls or calls on S.D. OF A.'s 800# order lines! REGULAR HOURS: Mon.-Fri. 9AM-5:30 PM, Sat. 10AM-4PM Eastern Time. Have you seen our on line catalog of 1000 software titles for Commodore, Atari, Apple, IBM and Amiga? It's on Compuserve's Electronic Mall—just type GO SDA and shopping for software will never be the same again!

```
CR 970 F2=A2-3:IF F2<0 THEN F2=0 FA 980 F3=A3-3:IF F3<0 THEN F3=0 HJ 990 F4=A4-3:IF F4<0 THEN F4=0
           60
 MI 540 IF A3>3 AND A4>3 AND A4<>A3 THEN 9
            60
 AN 550 IF M(R,C)>3 THEN 600
MA 560 IF A1>3 THEN I=A1-3
NG 570 IF A2>3 THEN I=A2-3
                                                                                                                                                                          IX 1000 T=Q(F1):T1=F1:IF Q(F2)>T THEN T=Q
                                                                                                                                                                                      (F2):T1=F2
                                                                                                                                                                          TA 1010 IF Q(F3)>T THEN T=Q(F3):T1=F3
KY 1020 IF Q(F4)>T THEN T=Q(F4):T1=F4
JZ 1030 IF F1=T1 OR A1<4 THEN 1050
 OM 580 IF A3>3 THEN I=A3-3
P5 590 IF A4>3 THEN I=A4-3
 ZM 600 Q(I)=Q(I)+1:51(I)=51(I)+100:GOTO 6
                                                                                                                                                                           FQ 1040 X=F1:G05UB 1120
            50
                                                                                                                                                                                                     IF F2=T1 OR A2 4 THEN 1070
                                                                                                                                                                                   1050
 KF 610 FOR I=1 TO 5:IF Q(I)=0 THEN 630 NG 620 NEXT I:IF M(R,C) (3 THEN M(R,C)=2:G
                                                                                                                                                                                    1060 X=F2:G05UB 1120
                                                                                                                                                                                                     IF F3=T1 OR A3 4 THEN 1090
                                                                                                                                                                           RH 1070
OTO 750

RL 630 GOSUB 1440:? "A NEW SHIPPING COMPA
NY HAS BEEN FORMED!";:? " ITS NAME
IS: ";M$(I*15-14,I*15);"."

GD 640 $(I,P)=$(I,P)+$:Q(I)=1:GOSUB 1590
EM 650 IF A1=3 THEN $1(I)=$1(I)+500
EX 660 IF A2=3 THEN $1(I)=$1(I)+500
FI 670 IF A3=3 THEN $1(I)=$1(I)+500
FI 680 IF A4=3 THEN $1(I)=$1(I)+500
KX 690 IF A1=2 THEN $1(I)=$1(I)+500
CT)+1:M(R-1.C)=I+3
            OTO
                        750
                                                                                                                                                                           GU 1080 X=F3:G05UB 1120
                                                                                                                                                                                   1090
                                                                                                                                                                                                     IF F4=T1 OR A4<4 THEN 1110
                                                                                                                                                                           GH 1100 X=F4:G05UB 1120
                                                                                                                                                                                   1110 GOTO 460
1120 POKE 82,0:GOSUB 1450:? M$(X*15-14
                                                                                                                                                                           RG
                                                                                                                                                                                     , X*15);"
                                                                                                                                                                                                                   HAS JUST BEEN MERGED":? "INTO
                                                                                                                                                                                  1130 ? M$(T1*15-14,T1*15);"!":? "PLEAS
E NOTE THE FOLLOWING TRANSACTIONS:"
1140 ? " OLD STOCK = ";M$(X*15-14,X
*15):POSITION 39,7:? " NEW STOCK =";
1150 ? " ";M$(T1*15-14,T1*15):POSITION
                                                                                                                                                                           TI
                                                                                                                                                                           MP
           Q(I)+1:M(R-1,C)=I+3
700 IF A2=2 THEN 51(I)=51(I)+100:Q(I)=
           Q(I) +1:M(R+1,C)=I+3
710 IF A3=2 THEN 51(I)=51(I)+100:Q(I)=
Q(I)+1:M(R,C+1)=I+3
720 IF A4=2 THEN 51(I)=51(I)+100:Q(I)=
Q(I)+1:M(R,C-1)=I+3
770 IF 51(I)-7000 THEN TAXABLE TAXA
                                                                                                                                                                                        150 ?
39,8:? "||
                                                                                                                                                                           QD
 FU
                                                                                                                                                                                   1160 ? "|PLAYER
ONUS PAID|
                                                                                                                                                                                                                                                 OLD
                                                                                                                                                                                                                                                                  NEW
                                                                                                                                                                                                                                                                                    TOTAL
                                                                                                                                                                                                                                                                                                                         В
 UB.
           730 IF 51(I)>=3000 THEN T1=I:GOSUB 130
                                                                                                                                                                          00 1170 FOR I=1 TO P1:GOSUB 1530:POSITION 9,11+1:? 5(X,I):POSITION 14,11+1:? IN T((5(X,I)/2)+0.5)

FX 1180 POSITION 20,11+1:? 5(T1,I)+INT((5(X,I/2))+0.5):T1=0:FOR I1=1 TO P1:X1=X
 PR 740 M(R,C)=I+3
JA 750 ? "K":GOSUB 1320:FOR I=1 TO 5:B(P)
JA 750 ? "K":GOSUB 1320:FOR I=1 TO 5:B(P)
=B(P)+INT(0.05*5(I,P)*51(I)):NEXT I:FO
R I=1 TO 5:IF Q(I)=0 THEN 880
RM 760 TRAP 760:IF B(P) <51(I) THEN 880
RZ 770 POSITION 1,18:? "XXXXXYYOUR CURREN
T CASH = $";B(P)
UT 780 ? "+HOW MANY SHARES OF ";M$(I*15-1
4,I*15):? "AT $";51(I);" EACH?":? "YOU
NOW OWN ";S(I,P);
AK 790 POKE 752,0:INPUT R$:POKE 752,1:IF
R$="" THEN 880
TK 880 IF R$(1.1)="M" THEN GOSUB 890:GOTO
                                                                                                                                                                                   1+5(X,II):NEXT II
1190 POSITION 30,11+I:? "$";INT(10*(C
5(X,I)/XI)*51(X))):POSITION 39,11+I:?
                                                                                                                                                                         MO 1200 NEXT I:? "+ ":FOR I=1 TO P1:S(T1, I)=S(T1, I)+INT((S(X, I/2))+0.5)

XB 1210 B(I)=B(I)+INT(10*((S(X, I)/X1)*S1(
 TK 800 IF R$(1,1)="M" THEN GOSUB 890:GOTO
                                                                                                                                                                                    X))):NEXT I
                                                                                                                                                                          JY 1220 FOR I=1 TO 9:FOR J=1 TO 12:IF M(I
,J)=X+3 THEN M(I,J)=T1+3
RU 1230 NEXT J:NEXT I:Q(T1)=Q(T1)+Q(X):51
 QN 810 IF R$(1,1)="5" THEN GOSUB 1320:GOT
            0 760
 SB 820 J=VAL(R$):IF J(0 AND ABS(J))S(I,P)
THEN ? "YOU MAY NOT SELL MORE THAN YO
U HAVE!";:GOTO 850
UN 830 IF J*S1(I) (=B(P) THEN 860
EC 840 ? "YOU ONLY HAVE $";B(P);" - TRY A
                                                                                                                                                                                      (T1)=51(T1)+51(X):IF 51(T1)>3000 THEM
                                                                                                                                                                                     G05UB 1300
                                                                                                                                                                         GOSUB 1300
BA 1240 S1(X)=100:Q(X)=0:FOR I=1 TO P1:S(
    X,I)=0:NEXT I:POKE 82,1
MM 1250 F1=A1-3:IF F1<0 THEN F1=0
PA 1260 F2=A2-3:IF F2<0 THEN F2=0
R0 1270 F3=A3-3:IF F3<0 THEN F3=0
UC 1280 F4=A4-3:IF F4<0 THEN F4=0
UQ 1290 I=T1:GOSUB 1590:RETURN
UM 1300 GOSUB 1440:2 " THE STOCK OF ":M$
 UN 830 IF
EC 840 ?
            GAIN";
 JR 850 GÓSUB 1590:GOTO 760
CO 860 IF J=0 THEN 880
BB 870 S(I,P)=S(I,P)+J:B(P)=B(P)-(J*S1(I)
                                                                                                                                                                         NU 1300 GOSUB 1440:? " THE STOCK OF ";M$
(T1*15-14,T1*15);" HAS":? "
SPLIT 2 FOR 1!";:51(T1)=INT(51(T1)/2)
ZH 1310 FOR II=1 TO P1:5(T1,I1)=2*5(T1,I1
VK 880 NEXT I:TRAP 40000:GOTO 210
AB 890 POKE 82,6:? "K":FOR LINE=0 TO 17:P
OKE COLTAB+LINE,132:POKE LUMTAB+LINE,1
40:IF LINE=0 THEN GOSUB 1700
ER 900 NEXT LINE:FOR LINE=18 TO 23:POKE C
OLTAB+LINE,140:POKE LUMTAB+LINE,130:NE
                                                                                                                                                                                  ):NEXT I1:GOSUB 1590:RETURN
1320 POKE 82,0:? "":FOR LINE=0 TO 3:P
OKE COLTAB+LINE,196:POKE LUMTAB+LINE,1
96:IF LINE=0 THEN GOSUB 1700
1330 NEXT LINE:FOR LINE=4 TO 15:POKE C
            XT LINE
               18 ? "1
"|**| MAP OF THE GALAXY |**|UT?
                                                                                                                                                                                    OLTAB+LINE, 204: POKE LUMTAB+LINE, 192: NE
                                                                                                                                                                                    XT LINE
                20 ? "|| A B C D E F G H I J K L||":F0
L=1 T0 9:? "||";L;:F0R M=1 T0 12:? "
                                                                                                                                                                         KZ 1340 FOR LINE=16 TO 23:POKE COLTAB+LIN
E,200:POKE LUMTAB+LINE,192:NEXT LINE
                                                                                                                                                                         E,200:POKE LUMIND: LINE 1350 POSITION 0,4:? " POSITION 29,
05 930 ? L$(M(L,M),M(L,M));:NEXT M:? """:
NEXT L:? ""
CE 940 ? ""||MOVE #";K:? ""|# OF MOVES TO EN
D = ";EN-K:POSITION 32,14:? ""|":POSITI
ON 32,15:? """
LP 950 ? ""
                                                                                                                                                                        5:? "HOLDINGS: "":POSITION 29,
1360 POSITION 5,6:? "STOCK";:POSITION
17,6:? "PRICE/SHR";:POSITION 27,6:? "Y
OURS/TOTAL "";
1370 ? ""
KE 82,1:? :RETURN
AI 960 F1=A1-3:IF F1<0 THEN F1=0
                                                                                                                                                                                                            " ";
                                                                                                                                                                         FJ 1380 FOR L=1 TO 5:IF 51(L)=100 THEN ?
```

#### :GOTO 1410 AR 1390 ? M\$(L\*15-14,L\*15):POSITION 18,7+ L:? "\$";\$1(L):POSITION 28,7+L:? \$(L,P) \$R 1400 POSITION 34,7+L:J=0:FOR M=1 TO 4: J=J+5(L,M):NEXT M:? J UU 1410 POSITION 39,7+L:? "||";:NEXT L STOCK CHART FOR:";:GOSUB 1420 RF 1480: POSITION 39,14 THE POSITION 1,18:? "THE TURN 1,18:" 1430 ? " 0 THEN GOSUB 1700 1460 NEXT LINE:? SPECIAL N CY **B** 5 IF P=4 THEN ? P45; DI 1510 1520 RETURN THEN P\$=P1\$ 1530 IF I=1 OP 1540 IF I=2 THEN P\$=P2\$ PZ 1550 IF I=3 THEN P\$=P3\$ RJ 1560 IF I=4 THEN P\$=P4\$ IF THEN P\$=P2\$ IF LEN(P\$) (6 THEN P\$ (LEN(P\$)+1,7) OI 1570 XV 1580 ? P\$(1,6);:RETURN QK 1590 FOR D=1 TO 300:NEXT D:RETURN RO 1600 GOSUB 1450:? :POKE 82,0:? " THE G AME IS OVER----":? "HERE ARE THE FIN AL STANDINGS:":? 1610 ? MT |PLAYER|STOCK VAL.|TOTAL CAS HINET WORTH 1620 ? " "::FOR I=1 TO P1:? " (++ "; : N EXT I ? " 1630 WL. 1640 FOR I=1 TO P1:FOR J=1 TO 5:Q(I)=Q(I)+(S1(J)\*S(J,I)):NEXT J:NEXT I:FOR I =1 TO P1:POSITION 1,9+I:GOSUB 1530 1650 POSITION 8,9+I:? "\$";Q(I):POSITION 19,9+I:? "\$";B(I):POSITION 30,9+I:? JM "\$"; Q(I)+B(I):NEXT 1660 POSITION 0,20:END 1670 ? "K":RESTORE 1710:FOR D=0 TO 99: READ X:POKE 1664+D,X:NEXT D:COLTAB=171 2:LUMTAB=COLTAB+24 1680 D=USR(1693):POKE 512,128:POKE 513 1600 D-USK(1673); PURE 512,120; PURE 513 ,6:X=PEEK(560)+256\*PEEK(561) 1690 FOR D=X+6 TO X+28:POKE D,130:NEXT D:POKE X+3,194:POKE 54286,192:? "N" 1700 POKE 710,PEEK(COLTAB):POKE 709,PE EK (LUMTAB): RETURN 1710 DATA 72,138,72,174,156,6,189,176, 6,141,10,212,141,24,208,189,200,6,141, 1720 DATA 208,238,156,6,104,170,104,64 ,25,104,169,7,160,168,162,6,32,92,228, 96 KD 1730 DATA 169,1,141,156,6,76,98,228,13 0,130,130,130,130,130,130,130,130,130, 130,130 JR 1740 DATA 130,138,130,142,140,138,136, 130,136,130,136,130,14,14,14,14,14,

# COMPUTER CREATIONS

### YOUR ATARI 8-BIT SUPPORT CENTER



ACCOLADE				
Hardball	20	DATASOFT		OSS
Fight Night ACTIVISION	20	Alternate Reality	26	Action 49
Cross Cty Road Race	17	Mind Pursuit	20	
Ghostbusters	20	Mercenary Never Ending Story	20	Basic XL 38 Basic XL Tool Kit 19
Mindshadow	17	Crosscheck	20	Dos XL 19
Music Studio	23	Theatre Europe	22	Basic XE 49
Star Bowl Football Star League Baseball	17	221 B Baker St.	20	→ Mac 65 49
Hacker	17	Bruce Lee	20	Mac 65 Tool Kit 19
On Track Racing	17	Zorro Gunslinger	20	PEACHTREE Accounts Payable 42
ARTWORX			20	Accounts Payable 42 Accounts Receivable 42
Bridge 4.0		EPYX		General Ledger 42
Compubridge Strip Poker	16	Ballblazer	26	SIERRA
ATARI	20	Eidolon Koronis Rift	26	Homeword 20
Atariwriter Plus	39	Rescue on Fractalus	26	Ultima II 39
Proofreader	14	Summer Games		STRATEGIC SIMULATIONS
Star Raiders II	15	World Karate Champ.	20	U.S.A.A.F. 41
Learning Phone		HAPPY		Computer Quarterback 27
Silent Butler	19	Happy Enhancement	135	
ATARI HARDWARE	129	HAYDEN	200	Colonial Conquest 27
	129	Sargon II	14	
301 Modem	39		34	Others Call SUBLOGIC
BATTERIES INCLUDED	0,5	SAT Verbal	15	
Paperclip w/Spellpak		SAT Math	15	
Homepak	15	HI-TECH		Scenery-Japan 15
B-Graph	26	Cardware	7	Scenery #1 thru #6 15
BLUE CHIR		Heartware		SUPRA
Millionaire BRODERBUND	14	Partyware	11	
Printshop	29	Warewithal	11	Microprint 29 Supra 300 AT Modem 39
Printshop Companion		ICD		Supra 1200 AT Modem 149
Printshop Graph.		U.S.Doubler w/o	. 1	XETEC RI HOGEIN 143
Library 1,2,3	17		29	Super Graphix
Syncalc (130XE)	33			Printer Interface 35
Syncalc (800)	19		29	X-LENT
Synfile+ Syncalc Template	33		23	Typesettet
Syntrend	28		29	Rubber Stamp 19 Page Designer 19
Karateka	20	R-Time 8	49	Hegafont II 17
Mindwheel	27	P:R:Connection	65	P.S. Interface 19
Champion.Loderunner	20	INFOCOM	0.0	First X-lent Word
ACCESS	26:	Moonmist Leather Goddesses	23	FLOCESSOL
Leaderboard Golf Tournament Disk	15		23	Miniature Golf + 19
Triple Pack	15		Call	ACCESSORIES Gemstick Joystick(1) 6
ELECTRONIC ARTS		KYAN		Atari Paddles 13
Golden Oldies	20	Kyan Pascal	54	Atari Joysticks(Pair)13
Lords of Conquest	22	System Utilities	34	MSX Quickshot I 5
Starfleet I	32	Atari Advance	34	
Chessmaster 2000	28	MICROLEAGUE Baseball	26	MSX Quickshot IV 13
Archon II: Adept	24	General Manager	26	nonitor stand
Financial Cookbook	28	Team Player Disk	14	
Racing Destruct.Set Pinball Construction				Economy Prntr Stand 6
Seven Cities of Gold	11	Silent Service	27	Disk Coupler 6
Super Boulder Dash	11	F-15 Strike Eagle	23	Epyz 500 XJ Joystick 15
Ultima III	36	Kennedy Approach	23	Micromate Paper (500)10
Ultima IV	42	Conflict in Vietnam		800XL Power Supply 19
Dr. J & Larry Bird -		Crusade in Europe	26	1050 Power Supply 15
One on One	11	Top Gunner	17 26	CABLES
Moviemaker Realm/Impossibility		Decision in Desert MINDSCAPE	20	P:R:Connect/Printer 15 P:R:Connect/Modem 15
Touchdown Football			20	P:R:Connect/Modem 15 Interex #5/Monitor 7
	-	Halley's Project	20	Null Modem ST/8-Bit 19
	-		min - S	

# To order call **TOLL FREE**1-800-824-7506

ORDER LINE ONLY

For information, order inquirites, or for Ohio orders (513) 435-6868 order Lines Open 9 am. to 9 pm. Mon.-Fri., 10 am. to 4 pm. Sat. (Eastern Standard Time) Minimum \$15 per order. C. O. (2dd \$3.00). Please specify computer system. Call toll free number to verify prices and availability of product. Prices and availability are subject to change without notice. We ship C. O.D. to Continental U.S. addresses only! Please include 4% shipping on all Hardware orders (min \$4.00). Software and accessories add \$3.00. shipping and handling in Continental U.S. Actual freight will be charged outside U.S. to include Canada. Alaska. Hawaii. Puerto Rico and APO. Ohio residents add 6% sales tax. Canadian orders 5% shipping. (Min. \$10). All other foreign orders, please add 15% shipping. (Min. \$10). For immediate delivery send cashier's check, money order or direct bank transfers. Personal and company checks allow 3 weeks to clear. School purchase orders welcome. Due to our low prices, all sales are final. NO CREDITS. All defective returns must have a return authorization number. Please call (513) 435-6868 to obtain an RA# or your return will not be accepted for replacement or repair.

CIRCLE #123 ON READER SERVICE CARD





# SUPER VALUES

### **COMPUTER DIRECT**

A DIVISION OF PROTECTO ENTERPRIZES



# SINGLE SIDED/DOUBLE DENSITY DISKS .29 ea.

100% Certified 5¼" floppy disks. Lifetime Warranty, automatic lint cleaning liner included. 1 Box of 100 \$29.00 List \$1.99 ea. SALE \$.29 ea.

# ATARI WRITER WORD PROCESSOR SALE \$ 49.95 List \$99

Write papers, reports, schoolwork, ect. quickly and efficiently with the No. 1 Atari word processor with spelling checker. Make changes with preview modes. Features included: full screen editing, double column printing, page no.s, headers-footers, centering, condensed, elongated, margin setting, underling search and replace and much more. (Disk) List \$99.00 SALE \$49.95

# JOYSTICK SALE SALE \$ 16.95 List \$24.95

This Pro 5000 with microswitches has been rated No. 1 in joysticks. Arcade Quality. List \$24.95 SALE \$16.95

# FLIP—N—FILE SALE \$ 14.95 List \$24.95

Everyone needs a floppy disk secretary. Dust and dirt can hurt your disks. Proper filing and protection of you disk collection will reduce unnecessary wear and tear. Flip-N-File holds over 70 disks in one easy to find, protective filer. List \$24.95 SALE \$14.95

### SOFTWARE

ACCESS	
ACTION PACK (D)	.95 .95
ACCOLADE	
FIGHT NIGHT (D)         18.           HARDBALL (D)         18.	.95 .95
ACTIVISION	
ON TRACK RACING (D)	.95 .95 .95 .95 .95 .95
PAPER CLIP (D)	95
The state of the s	
PRINT SHOP (D)       \$25,         PRINT SHOP COMPANION (D)       22.         GRAPHICS LIB. 1,2 or 3 (D).       15.         KARATEKA (D).       18.	95 95

	DIVISION OF PROTECTOENTERP
	COSMI
1	CAVERNS OF KHAFKA (D)
	CAVERNS OF KHAFKA (D)       \$12.95         TALLADEGA (D)       12.95         BEYOND FORBIDDEN FOREST (D)       12.95
1	MASTERS OF TIME (D) 12.95
	MASTERS OF TIME (D) 12.95 AZTEC CHALLENGE (D) 4.95
	4.95 E FACTOR (D) 4.95 CRYPTS OF PLUMBOUS (D) 4.95 SPIDER INVASION (T) 4.95
e	SPIDER INVASION (T)
r	DATA SOFT
	MR. DO (D)
	PAC-MAN (D)
ı	DIG DUG (D) 9,95 POLE POSITION (D) 9,95
	CONAN (D) 9.95 NEVER ENDING STORY (D) 18.95 MERCENARY (D) 18.95
ı	MERCENARY (D) 18.95
١	MERCENARY (D). 18.95 221 B BAKER STREET (D). 18.95
1	ELECTRONIC ARTS
-	ONE ON ONE (D)
i	MUSIC CONSTRUCTION (D)
	MUSIC CONSTRUCTION (D).         9.95           RACING DESTRUCTION (D)         9.95
i	AGE OF ADVENTURE (D) 9.95 SUPER BOULDERDASH (D) 9.95 SEVEN CITIES OF GOLD (D) 9.95
e	SEVEN CITIES OF GOLD (D)
S	M.U.L.E. (D) 9.95 GOLDEN OLDIES (D) 19.95
1	MOVIE MAKER (D)
,	OGRE (D)
í	OGRE (D)       26.95         CHESSMASTER (D)       26.95         LORDS OF CONQUEST (D)       22.95
i	EPYX
1	DITCTOR II (D)
	PITSTOP II (D)         \$5.95           DRAGONRIDERS OF PERN (D)         9.95           BALL BLAZER (D)         12.95           RESCUE ON FRACTULUS (D)         12.95           THE EIDOLON (D)         12.95           JUMPMAN (D)         14.95
ľ	BALL BLAZER (D)
	THE FIDOLON (D)
ı	JUMPMAN (D) 14,95 WORLD KARATE CHAMP (D) 18,95 SUMMER OLYMPIC GAMES (D) 22,95
	WORLD KARATE CHAMP (D)
ı	GAMECTAD
1	ON TRACK RACING (D).       \$15.95         STAR LEAGUE BASEBALL (D)       15.95         STAR BOWL FOOTBALL (D)       15.95
1	STAR LEAGUE BASEBALL (D)
ı	STAR BOWL FOOTBALL (D)
ı	HAYDEN
1	SARGON II (D)\$9.95
	SAT WATH MODULE (D)
8	SARGON II (D)         \$9.95           SAT VERBAL MODULE (D)         14.95           SAT MATH MODULE (D)         14.95           SAT PRACTICE TEST (D)         14.95
	HI—TECH EXPRESSIONS
	CARD WARE (D)       \$7,95         HEART WARE (D)       7,95         PARTY WARE(D)       9,95         WARE WITH ALL KIT (D)       9,95         JINGLE DISK (D)       5,95         HOLIDAY PRINT PAPER (D)       7,95
ı	PARTY WARE(D)
1	WARE WITH ALL KIT (D)
ı	JINGLE DISK (D)
ı	INFOCOM
B	MOONMIST (D)
ı	BALLYHOO (D)
ı	BALLYHOO (D)
	S.S.I.
;	BATTLE OF ANTIETAM (D) \$32.95 GETTYSBURG (D)
•	MECH BRIGADE (D)
ı	NAM (D)
	U.S.A.A.F. (D)       34.95         KAMPFGRUPPE (D)       34.95         SIX GUN SHOOTOUT (D)       23.95
۱	SIX GUN SHOOTOUT (D). 23.95
-	CARRIER FORCE (D)
	FIELD OF FIRE (D). 23.95 IMPERIUM GALATUM (D) 23.95
	BROADSIDES (D)         23.95           COMPUTER QUARTERBACK (D)         23.95           COLLABUTER DACK (D)         23.95
	COUMPUTER BASEBALL (D)
	COLONIAL CONQUEST (D)
	COMPUTER AMBUSH (D)32.95
	XLENT
	TYPESETTER (D)       \$21.95         RUBBER STAMP (D)       18.95         PAGE DESIGNER (D)       18.95         P.S. INTERFACE (D)       18.95         IST XLENT WORD PROCESSOR (D)       18.95         MEGAEDRIA (D)       18.95
	PAGE DESIGNER (D). 18.95
	P.S. INTERFACE (D)
	MEGAFONT (D)
	PEACHTREE
	GENERAL LEDGER (D)         \$37.95           ACCOUNTS RECEIVABLE (D)         37.95
	ACCOUNTS RECEIVABLE (D)
	ACCOUNTS PAYABLE (D)

DIOLOGY DI OMO IN:	UTE			
BIOLOGY FACTS (D).  BLEMENTARY SCIENCE FACTS (D).  U.S. GEOGRAPHY FACTS (D).  U.S. GOVERNMENT FACTS (D).  U.S. HISTORY FACTS (D).  WORLD GEOGRAPHY FACTS (D).  WORLD HISTORY FACTS (D).  FRENCH VOCABULARY SKILLS (D).  FREADING COMPREHENSION (D).  FREADING COMPREHENSION (D).  BESIGNWARE  SPELLAKAZAM (D).  TRAP-A-ZOID (D).  SPELLAGRAPH (D).  MATH MAZE (D).  CRYPTO CUBE (D).  SPELLICOPTER (D).  MISSION ALGEBRA (D).  BLUE CHIP TYCOON (D).  BLUE CHIP MILLIONAIRE (D).				9. 9. 9. 9. 19. 19. 19. 19. 19. 14.5
FISHER PRICE BI				
LINKING LOGIC (C) DANCE FANTASY (C) MEMORY MANOR (C). LOGIC LEVELS (C)		• • •	• • •	9.9
MINDSCAPE				
MINDSCAPE				
BANK STREET WRITER (D)				\$25.9
BANK STREET WRITER (D) CROSSWORD MAGIC (D). THE HALLEY PROJECT (D)	 			. \$25.9 29.9 22.9
BANK STREET WRITER (D) CROSSWORD MAGIC (D). THE HALLEY PROJECT (D)	ו צע	G	ET	1 FRE
BANK STREET WRITER (D) CROSSWORD MAGIC (D) THE HALLEY PROJECT (D).  SPINNAKER  DELTA DRAWING (C). FACEMAKER (C). KIDS ON KEYS (C).	ו צע	G	ET	1 FRE
BANK STREET WRITER (D) CROSSWORD MAGIC (D) THE HALLEY PROJECT (D).  SPINNAKER  DELTA DRAWING (C). FACEMAKER (C). KIDS ON KEYS (C). DELTA DRAWING (C).	JY 1	GI	ET	29.5 22.5 1 FRE \$9.5 9.5 9.5 9.5 9.5 9.5
BANK STREET WRITER (D) CROSSWORD MAGIC (D). THE HALLEY PROJECT (D).  SPINNAKER  DELTA DRAWING (C). FACEMAKER (C). KIDS ON KEYS (C). DELTA DRAWING (C).  SYNAPSE  MINDWHEEL (D). ESSEX (D). SYNCALC (D).	JY 1	GI	ET	29.5 22.5 1 FRE \$9.5 9.5 9.5 9.5 9.5 9.5
BANK STREET WRITER (D) CROSSWORD MAGIC (D). THE HALLEY PROJECT (D)  SPINNAKER  DELTA DRAWING (C). FACEMAKER (C) KIDS ON KEYS (C). DELTA DRAWING (C).  SYNAPSE  MINDWHEEL (D) ESSEX (D) SYNCALC (D). SYNCALC TEMPLATES (D).		GI	ET	29.5 22.5 1 FRE \$9.5 9.5 9.5 9.5 9.5 14.5 14.9 14.9 14.9

BEST SERVICE IN THE
U.S.A. • 90 DAY
REPLACEMENT
WARRANTY • ONE DAY
EXPRESS MAIL • 15 DAY
FREE TRIAL • OVER 500
PROGRAMS • A CUSTOMER
LIST OF OVER 3,000,000
LARGEST IN THE U.S.A.

CALL FOR FREE CATALOG WITH \$2.00 OFF COUPON!

#### PHONE ORDERS

8 a.m. - 8 p.m. C.S.T. Weekdays 9 a.m. - 12 noon C.S.T. Saturdays

(312) 382-5244

Add \$3.00 for shipping, handling, and insurance. Illinois residents please add 6½% sales tax. Add \$6.00 for CANADA, PUERTO RICO, HAWAII, ALASKA, APO-FPO orders. All orders must be in U.S. Dollars. WE DO NOT EXPORT TO OTHER COUNTRIES EXCEPT CANADA. Enclose Cashier Check, Money Order or Personal Check. Allow 14 days for delivery, 2 to 7 days for phone orders, 1 day express mail. Prices & Availability subject to change without notice. Hardware shipping prices vary according to weight. Please call for amount. (No APO-FPO for monitors)

VISA—MASTER CARD—C.O.D.

C.O.D. on phone orders only.

#### OUR COMPANY WARRANTY

All of our products carry a minimum 90 day warranty. If anything fails within 90 days from the date of purchase, simply send your product to us via United Parcel Service prepaid. We will IMMEDIATELY send you a replacement at no charge via United Parcel Service prepaid. This warranty proves that We Love Our Customers.



# SUPER DEALS (312) 382-5244 TO ORDER





ATARI 130XE 152K COMPUTER SALE \$134.95 List \$249

This 128K Ram, 24K Rom computer has a redesigned keyboard for easier use. Features 256 colors, 4 special function keys, and more. List \$249.00 SALE \$134.95

1050 DISK DRIVE WITH 127K
SALE \$159.95 List \$299

You can instantly store and retrieve information and programs 5 times faster than the Commodore 1541. Contains its own microprocessor and ROM. DOS 2.5 included.List \$299.00 SALE \$159.95

**BIG BLUE PRINTER** 



APPLE® COMPATIBLE SYSTEM SALE

SALE \$ 499.00 List \$1227

Marvelous! Save over \$700! Included are: Laser 128 Computer, Big Blue Printer, 12'' Samsung Green Monitor, Interface, Magic Window IIe Word Processor, Magiccalc Spreadsheet, Magic Memory Data Base and 2 Paper Rolls. List \$1227.85 SALE \$499.00

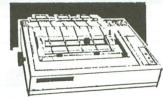
ATARI SYSTEM SALE SALE \$ 299.95 List \$361

Here are the fantastic items you'll receive: Atari 130XE, Atari 1050 Drive, Big Blue Printer, Atari Interface, and 2 Rolls of Paper. Save over \$60 off the sale prices! List \$361.75 SALE \$299.95

# THE REAL PROPERTY OF THE PARTY OF THE PARTY

This is the affordable printer you have been waiting for! This 8½" letter size, 80 column dot matrix, heat transfer printer features upper and lower case, underline, graphics, word processing, and much more. List \$199.00 SALE \$39.95

PREMIUM QUALITY
150-170 CPS COMSTAR
AERO 160 PRINTER
SALE \$199.00 List \$499



The Comstar Aero 160 gives you a 10" carriage, 150-170 CPS, 9x9 dot matrix with double strike capability for 18x18 dot matrix (\*near letter quality), high resolution bit image (120x144 dot matrix), underline, back spacing, left and right margin setting, true lower descenders with super and subscripts, prints standard, block graphics and special characters. It gives you print quality and features found on printers costing twice as much! (Centronics Parrallel Interface) List \$499.00 SALE \$199.00 (\*with Xetec interface)

# PRINTER/TYPEWRITER COMBINATION SALE \$199.95 List \$299

Superb Silver Reed letter quality daisy wheel printer/typewriter combination, just a flick of the switch to interchange. Extra large carriage, typewriter keyboard, automatic margin control, compact, lightweight, drop in cassette ribbon! (90 day warranty) Centronics Parallel Interface is built in. List 299.00 SALE \$199.95


# COMSTAR 1000 PRINTER SALE \$199.95 List \$349

This is the best values today. Print letters, documents, ect. at 100 characters per second and has Near Letter Quality mode. Features are dot addressable graphics, adjustable tractor and friction feed, margin settings, pica, elite, condensed, italics, super & subscript, underline, bold, and double strike. Centronics interface included. (please specify Atari) List \$349.00 SALE \$199.95

### 12" 80 COLUMN MONITOR

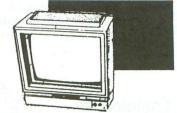
SALE \$ 89.95 List \$129

Super High Resolution green screen monitor. 80 columns x 24 lines, easy to read, plus easy to adjust control knobs. Supreme Quality. Fantastic value. List \$129.00 SALE \$89.95



14" COLOR MONITOR SALE 159.95 List \$329

This premium quality monitor comes with speaker and audio hook up, High Resolution, clear screen, 40 columns x 24 lines, front panel controls and more. Can also be used with VCR. One year warranty. (cable \$9.95) List \$329.00 SALE \$159.95



14" RGB & COMPOSITE COLOR MONITOR SALE \$237.00 List \$399

Must be used to get 80 columns in color with 80 column computers (C128 - IBM - Apple) (RGB cable \$19.95) Add \$14.50 shipping. List \$399.00 SALE \$237.00

TV TUNER SALE \$ 49.95 List \$130

This tuner has dual UHF/VHF selector switches, mute, automatic fine tuning and computer/TV selector switches. Hook it up between your computer and monitor! Inputs included for 300 ohm, 75 ohm, and UHF. List \$129.95 SALE \$49.95

CALL BEFORE YOU ORDER:
OUR PRICES MAY BE LOWER
& AND WE OFFER SPECIAL
SYSTEM DEALS

# ATTENTION COMPUTER CLUBS • DEALERS

We offer big volume discounts!

CALL TODAY

# COMPUTER DIRECT

A DIVISION OF **PROTECTO ENTERPRIZES** • We Love Our Customers

22292 N. Pepper Rd., Barrington, Illinois 60010

(312) 382-5244 TO ORDER

### • Famous National Brand •

15 Day Free Trial-Satisfaction or Your Money Back 90 Day Immediate Replacement Warranty

Fantastic Price



Super Print Quality

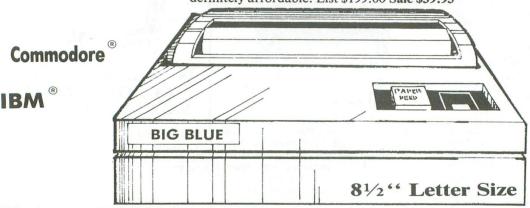
80 Column Printer • 81/2" Letter Size

We Like this Printer so much
We Bought Out the Factory

SALE \$3995 SALE

List \$199.00

Now you can have a full fledged 8½" letter size 80 column printer for less than the cost of a large box of paper. This printer uses advanced dot matrix, heat transfer technology to print upper and lower case (with true lower descenders), underline, enlarged, all points addressable graphics plus More. Print out pictures, program listings, wordprocessing pages, graphics and more. Perfect for the homeowner or student and definitely affordable. List \$199.00 Sale \$39.95



Atari

Apple®

This printer was made by Canon® for the IBM PC and PCjr. The Big Blue printer comes ready to hook up to the serial port of the IBM®PC jr. Plus with low cost adapter cables you can connect the Big Blue printer to the Apple® II,IIe,IIc, Apple Compatibles, Atari®, Commodore® 64,128, SX-64, Vic 20, Plus 4, IBM®PC, IBM®XT, IBM®AT, IBM Compatibles, TI-99, Tandy 1000, plus many more.

IBM, Apple, Canon, Commodore, Atari are trademarks of International Business Machines, Apple Computer, Canon Inc, Commodore Business Machines, Atari Inc. Respectively.

Add \$7.50 for shipping, handling, and insurance. Illinois residents please add 6½% sales tax. Add \$6.00 for CANADA, PUERTO RICO, HAWAII, ALASKA, APO-FPO orders. All orders must be in U.S. Dollars. WE DO NOT EXPORT TO OTHER COUNTRIES EXCEPT CANADA. Enclose Cashier Check, Money Order or Personal Check. Allow 14 days for delivery, 2 to 7 days for phone orders, 1 day express mail. Prices & Availability subject to change without notice.

VISA — MASTER CARD — C.O.D.

C.O.D. on phone orders only.

### **COMPUTER DIRECT**

A DIVISION OF **PROTECTO ENTERPRIZES** • We Love Our Customers 22292 N. Pepper Rd., Barrington, III. 60010

312/382-5244 to order

# Famous Comstar National Brand 10" Printer Scile

**Centronics Compatible Parallel Interface** 

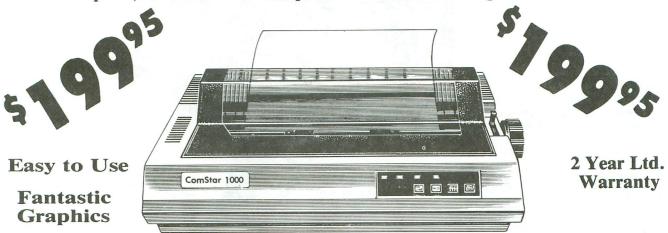
Near Letter Quality

Atari

Near Letter Quality

# Best Value in the USA

• 100 CPS draft/20CPS near-letter quality • Dot Addressable Graphics • Adjustable Tractor and Friction Feed • Automatic Paper Loading • Right and Left Margin settings • Pica, Elite, Condensed, Italics • Superscript • Subscript • Underline, Bold print, Double Strike • Superb NEAR LETTER QUALITY



The Comstar 1000 is one of the best values in the United States today. Print your letters, documents, programs, pictures, and more at a blazing 100 Characters Per Second or 20 cps in the Near Letter quality mode. (Looks just like it came from a typewriter.) Plus, choose your printing mode (NLQ, Draft) from your wordprocessor or by simply pushing the controls on the front panel. Fantastic Quality at a Fantastic Price. List \$349.00 SALE\$199.95.

#### **Print Method**

Serial impact dot matrix (9 pin)

#### **Print Speed**

Draft- 100 CPS NLQ- 20 CPS

#### **Character Sets**

96 ASCII Characters, Symbols (includes italic font)

VISA — MASTER CARD — C.O.D.

#### Ribbon (Life exp.)

Black: cassette (2.5 million characters)

#### Dimensions

 $15.4 (W) \times 10.9 (D) \times 4.7 (H) inch$ 

#### Weight

Approx. 10 lbs

#### **Character Spacing**

Fixed

#### **Line Spacing**

1/6, 1/8, 7/72, and 1/216 inch

#### Paper Feed

Adjustable tractor and friction feed

#### **Printing Direction**

Bi-directional

#### Copies

2 plus original

#### Interfaces

IBM \$59.00 • Apple \$59.00 • Atari \$49.95 • Commodore \$49.95 • Laser 128 \$19.95

Add \$10.00 for shipping, handling, and insurance. Illinois residents please add 6½% sales tax. Add 20.00 for CANADA, PUERTO RICO, HAWAII, ALASKA, APO-FPO orders. All orders must be in U.S. Dollars. WE DO NOT EXPORT TO OTHER COUNTRIES EXCEPT CANADA. Enclose Cashier Check, Money Order or Personal Check. Allow 14 days for delivery, 2 to 7 days for phone orders, 1 day express mail. Prices & Availability subject to change without notice.

# COMPUTER DIRECT

A DIVISION OF PROTECTO ENTERPRIZES • We Love Our Customers 22292 N. Pepper Rd., Barrington, Illinois 60010 312/382-5244 TO ORDER

CIRCLE #125 ON READER SERVICE CARD



Reviews of the latest software

#### by Steve Panak

We preempt our regularly scheduled introduction to bring you the following special message.

On occasion, I receive criticisms from our readers—reviews of my reviews, as it were. I rarely respond, not because I don't care, but due to time and space limitations. However, I recently received a letter which compels me to vindicate myself. The topic was my review of a number of bargain games, which ran in issue 48 (I'll not mention the manufacturer again, since I was a bit rough on its games—I'm not a sadist, popular belief to the contrary).

Item 1: my opinions on the games I review...these are strictly my own. I would find it surprising (indeed, frightening) if someone out there agreed with everything I said. I feel I'm relatively accurate—first, because of the sheer bulk of games I play and evaluate (I know what's out there and what can be done on these machines); second, because I get comparatively few complaints (although this very statement is apt to produce more).

Item 2: I'm a very hard person to please . . . guilty as sin. I'm probably the hardest person to please. That doesn't mean I dislike all games (although I can and do find a fault in nearly every game—nothing's perfect, including myself). Anyone who follows my column knows that I do praise games, as well as pan them.

Item 3: I go out of my way to choose the weakest games a company puts out...on the contrary, I don't go out of my way to choose *any* of the games whose reviews ap-

pear in these pages.
They're obtained from a local supplier, or sent to me by the company that wants them reviewed. This particular company sent me four games; I reviewed all of them.

What you read here are guidelines—my opinions, not Federal laws. If you don't agree with them, that's your privilege. If you want to write and point out the error of my ways, feel free. But a better thing to do would be to write the companies and tell them what you like. Or, even better, cast your vote with the almighty dollar. Come to think of it, one of the games that follow could be your next "ballot."

#### Chessmaster 2000 SOFTWARE COUNTRY 9713 Santaonica Blvd., Suite 204 Beverly Hills, CA 90210 48K Disk \$39.95

I've reached the conclusion that, if there is one board game which has been "computerized" more often than any other, that game would have to be chess. Each year seems to bring a couple more computer chess games, a few more improvements. I lack the space to summarize (once again)

the currently available programs, so those of you who have been with me for a while should refer to issues 35, 36 and 45. Those who have just joined our fold will be relieved to hear that these, as well as many other back issues, are still available.

To summarize: as of the last time I looked, the best chess game was Colossus Chess. From The English Software Company, imported for us by Big Ben Games, 1765 Maple Street, Northfield, H. 60003, et the price of

Northfield, IL 60093, at the price of \$9.95 (now \$19.95), it offers all the options and difficulty levels one could want, at a price everyone can afford. It is the game to be matched by this new contender.

Created by Software Country and distributed by Electronic Arts, the **Chessmaster 2000** is billed as the finest chess program in the world. Before I address that claim, a couple of revelations about such programs.

Realistically, every commercial chess program is going to defeat about 99 percent of the chess-playing population, regardless of its number of difficulty levels. This is because the things just do not make mistakes, while most players do. So, what we really want to look at are the additional features a program has. And this one is full of them.

Perhaps the most distinctive is its screen display. Every other program I've seen dis-

NOT ALL MAIL ORDER FIRMS ARE CREATED EQUAL



# COMPUTER

MARKETING & CONSULTANTS INC.

#### 1080 I

THE 1080I PUTS QUALITY DOT MATRIX PRINTING WITHIN REACH EVEN FOR A TIGHT-BUDGET. SO FOR A RELIABLE PRINTER AT AN AFFORDABLE PRICE, THE 1080I IS ALWAYS A SMART CHOICE.





ATARI COMPUTERS 520 ST

Color System

with Panasonic 1080I \$999

**PRINTERS** 

130 XE..... CALL 65 XE..... CALL

#### **PRINTERS**

### **EPSON** LX86 | 229 | FX85 | 359 | DX10 | 149 | EX800 | 499 | EX1000 | 699 | HS80 | CALL | FX286 | 470 | LOROD LQ1000

#### **TOSHIBA**

٥,	< 1	-	10	•												41
3	51	s	he	96	et	f	е	e	d	e	r					52
P	34	41	P													66
P	34	41	S	ĺ.												69
P	35	51	+													99

#### **PANASONIC**

1080	١												199
1091	١												269
1092	١												279
1592													419
1595													
3131													
<b>3151</b> 108 A	F	1	1	ċ								S.	AVE 239

#### BROTHER HR-15XL-P. 3:49 1509 . . . . . . 409

### DIABLO D25 549 P-32 CO1 699 635 1029 D-80 1F 2395

#### SEIKOSHA

SP-1000 A centronics 18
SP-1000 VC (E-64) 16
SP-1000 IBM18
SP-1000 AS AS-232 18
SP-1000 AP, APIIc 18
BP-1300 46
BP-520064
BP-542099
Color Kit
BP-5420 ribbon
SP-1000 ribbon 8.5

#### JUKI

Juki 6100							
Juki 5510							CALL
Juki 6300							CALL
RS-232 se							

#### **OKIDATA**

Oki	n	a	ίe	•	2	0	5	3	Т					10
292														44
293														59
120	1	11	_(	2										22
182				,										21
192	+	-												36
193	+						•							55

		l,	b	:(	G	il	ľ	A	Į,	J			
308.													159
1080													
1380													
1385													289

#### SILVER REED

EXP	420	P													20
EXP	600	Р													48
EXP	800	P													64
EXP	770														74
	110		•	•	•	•	•	•	•	•	•	•	•	•	•

#### STAR MICRONICS

NX 10	C												219
LV12-	1(	0	(	٨	le	٧	V)	١.		,			175
NL-10													
NX10													209
<b>NB15</b>													939
SG-15	٠.											. (	CALL
SD-15	,												389
SR-10	١.		ı,										39

#### CITIZEN

120-D	179
MSP-10	285
MSP-15	385
MSP-20	325
MSP-25	485
Premier 35 (	CALL
"While they last!"	

#### INTERFACING

Microprint	39.95
XETEC AT	
Atari 850	
DD: Connection	CALL

#### DRIVES

											179
Ata	ri	10	5	0	١.						129
SF	31	4								ě	219
SF	35	54									159

#### MODEMS

ATARI XM 301 39.95
Supra 300 39.95
Supra 1200 149.95
U.S. Robotics 1200 189
Avatex 1200 89

#### **MONITORS**

CALL FOR AVAILABLE MODELS FOR YOUR SYSTEM!

#### 1040 Mono System with SP-1060 A printer \$975.00

#### DISKETTES

MAXELL	51/4	3.5
SSDD	9.99	16.99
DSDD	12.99	23.99
BONUS SSDD DSDD	6.99 7.50	=

### SKC

8.50 14.99 SSDD DSDD 9.50 19.99 DSHD 96TP1 19.50

#### **DUST COVERS**

#### ATARI 6.99

# 1000 9½x11 white lazer 19.95 200 9½x11 white lazer 5.95 3000 9½x11 white 29.95 1000 9½x11 white 16.95 1000 Mailing labels 1x3 6.95

#### **ATARI**

520 ST	m	10	n	o								CALL
520 ST	C	ol	0	r								CALL
SHD 20	)4	2	0	n	ne	2	g					NEW
1040 S	Τ.											CAIL
130 XE												
65 XE.												CALL
1050												CALL
SF-354												
SF-314												CALL

### **SUDLOGIC**

Flight	5	Si	in	n	u	la	ıt	0	r					29.7
Jet					×						٠.			34.7

#### MieroProse

Silent Service 22.75
F-15
Conflict in NAM 24.75
Kennedy approach 22.75 Top Gunner 3 games . 19.75
Top Gunner 3 games . 19.75
Cumple:

#### SSI

Wizards crown		24.75
Gettysburg		34.75
Gemstone healer		24.75
Phantasie		24 75

#### \*\*\* Broderbund

Print shop	24.75
Graphics Lib. EA	15.75
P.S. Companion	CALL
Karateka	17.75

### ACTIVISION

Hacker			
Ghostbusters			
Great AM Race			
Music Studio			22.7

#### EDYX

Karate champ Apshai Trilogy 20.75

IN PA 717-494-1030 CUSTOMER SERVICE 717-494-1670

or send to Lyco Computer P.O. Box 5088 Jersey Shore, PA 17740



VISA

#### **HOURS**

Mon-Thur 9 AM-8 PM Fri 9 AM-6 PM Sat 10 AM-6 PM

Risk Free Policy

In-stock items shipped within 24 hrs of order. No deposit on C.O.D. orders. Free shipping on prepaid cash orders within the continental U.S. Volume discounts available. PA residents add sales tax. APO, FPO and international orders add \$5.00 plus 3% for priority mail. Advertised prices show 4% discount for cash, add 4% for Master Card and VISA. Personal checks require 4 weeks clearance before shipping. We cannot guarantee compatibility. We only ship factory fresh merchandise. Ask about UPS Blue and red label shipping. All merchandise carried under manufacturer's warranty. Return restriction applicable. Return authorization required. All items subject to change without notice.

plays the board using a flat, top-view perspective. In **Chessmaster**, the board is presented in a 3-D perspective, and can be rotated and viewed from four angles. In the early part of a game, this view of a crowded board makes play difficult, but the situation improves in the end game, when few pieces remain. Fortunately, you can switch to and from the more conventional 2-D view. This is only the most obvious in a long list of features.

Twenty levels of play—including an infinite level, in which the program searches for the best move until you stop it-will defeat all who accept the challenge. In addition to the usual save game and board set-up features, the program can print out games on your printer, give you hints and teach you, act as a referee between two human opponents, and allow complete control over varying colors of the display. A separate games disk contains one hundred classic games for you to replay and analyze. I could go on, but suffice it to say that this program has all the features anyone will need, each easily initiated through a CONTROL-key sequence.

Unfortunately, the program falters slightly when it comes to entering your moves. Rather than using the joystick, the input method I prefer, you must enter information with the keyboard, using chess notation. This means you must hunch over the keyboard in order to play, rather than being able to simply lean back and enjoy the game. The on-screen coordinates available when using the 2-D view simplify this matter somewhat.

The documentation is superb. Inside the record-album-cover container are a manual and reference card which set new standards for clarity and completeness. Following an illustrated description of the rules of chess is a 7-page history of the game. Next comes a summary of the one hundred games available on the Chessmaster disk, as well as six chess problems and a bibliography. The reference card provides you with hardware-specific information on the game's operation.

I think I can fairly state that Chessmaster 2000 is the best chess program available in its price range. It offers the multiple levels of play necessary to crush all but the greatest players on this planet, along with more features than most of us will ever use. And it should be out in an ST version, with unbelievable graphics and (I hope) mouse input, by the time you read this. Check out Chessmaster 2000, mates.


Top Gunner Collection
by Sid Meier, Andy Hollis & Al Duffy
MICROPROSE
120 Lakefront Drive
Hunt Valley,D 21030
48K Disk \$24.95

This newest release from MicroProse,

undisputed leader in the field of arcadewar simulation computer gaming, takes the company back to its roots, down to the very solid foundation on which they have built their expertise and refined their skills. Unfortunately, **Top Gunner Collection** is not the game you might think that you'll be getting.

The Top Gunner Collection is not a new game, but, rather, a repackaging of three of MicroProse's separate games, on both sides of a single disk, at a special price (which happens to be less than any one of these games sold for previously). Top Gunner is not a war simulation, as are most of this company's other recent offerings. Top Gunner is a group of three dated arcade action games, which, while perhaps strong in their time, lack even the minimum government-recommended daily level of graphics action now. The three games in the collection are: MiG Alley Ace, Air Rescue and Hellcat Ace. And each of the three are distinctly different.

In MiG Alley Ace, you're the pilot of an F-86 Sabre Jet, in an aerial dogfight against the MiG 15s of the Red Chinese. The unique aspect of this game is its ability to let two players either fight against each other, or unite against the common enemy. This is accomplished through the clever use of a split-screen display. There are five scenarios in this game.



In Hellcat Ace, you again battle enemy airplanes, but this time in one of fourteen historical scenarios. Up to four players may take turns shooting down enemy aircraft. You can choose from four difficulty levels, the object being the achievement of five victories in a row, plus the attainment of the title, World's Greatest Fighter Pilot.

Air Rescue is the oddball of the three programs. In this game, you attempt a dar-

ing helicopter airlift rescue of a stranded archeological team. They're trapped in a vast gorge, which contains the remains of a long dead, but technologically advanced civilization. Numerous offensive and defensive systems thwart all your efforts to carry out this mission.

Control in each of these games is really quite good. Using the joystick, you dive and climb, turn and bank your aircraft—much like the real thing. Unfortunately, MiG Alley and Hellcat utilize both joysticks, which is very clumsy for the solo player (the second joystick's function may be performed with the keyboard in MiG Alley). All games pause with the SPACE BAR. I found each responsive to the controls, although their realistic simulation of flight makes them a bit hard to learn.

Let's move on to the screen displays, my main area of complaint. The graphics are very dated, resembling early 8-bit images (which is, of course, precisely what they are). But, although plain and very low-res, they do jam a lot of information onto the screens, and the action does move fast. MiG Alley and Hellcat have representations of the cockpit, complete with gauges and rearview mirrors. Air Rescue gives us a more traditional side view of the craft's movement.

The manual is superb, containing all of the information necessary to play the three games, with numerous charts, diagrams and maps. Scenarios are well explained, so that you know—at least, roughly—what you are expected to do. Additional flight information explains to you the difference between a loop, a split S and an Immelmann Turn, as well as how to accomplish these tricky aerial maneuvers and survive, without the benefit of a safety net.

So, while this package is most definitely a bargain, it might not be what you bargained for. If, however, you purchased or played one of these games in the past, enjoyed it and want more of the same, then, by all means, buy the **Top Gunner Collection**.

This ended up being another good month, with no games I really dreaded testing. Any one of these would be a nice addition to your collection.

The author wishes to thank The Magic One Computer Shop of Barberton, Ohio for their loyal support in the creation of this chronicle.



# Keyboard Buffer

# Now your Atari can accept "type ahead" commands.

#### by Nancy A. Durgin

As a long-time user of various mainframe systems, I've found that one of the mainframe features I miss when using my Atari is a user keyboard buffer. A keyboard buffer allows the user to "type ahead" commands while the computer is processing the last request. It's a handy feature, especially for an experienced user or programmer who knows in advance what sequence of commands he wants to use

For example, suppose you want to load a program and then list it to the printer. Instead of waiting for the computer to finish loading, you can type the LIST"P:" command ahead of time, sit back and watch the computer do the work.

#### An overview.

The Atari operating system (or OS) provides a one-key buffer called CH, that's used on a First-In, First-Out (FIFO) basis. This "buffer" only remembers the last key pressed. The key code for the last key pressed is placed into CH (location 764 or \$02FC) by a keyboard interrupt routine (PIRQQ), located at 65470 (\$FFBE). Before processing a key-code, PIRQQ checks for keyboard bounce. It also sets various flags, such as the ATTRACT mode timer at location 77 (\$4D) and the CTRL-1 screen stop/start logic.

The PIRQQ function we're interested in is the transfer of the key code to CH. The OS routine simply moves the key code value to CH, overwriting the old contents. Once the key code is in CH, it can be accessed by the screen editor (E:) handlers, where further processing, including the actual echo of the typed character to the screen, is done.

We don't need to worry about what the screen editor will do with the key code, except we know that, when the editor accepts a key code from CH, it writes a flag value of 255 (\$FF) into that location, to indicate that it's empty. This provides us with a means of communication between the editor and the keyboard interrupt routines not normally taken advantage of by the Atari OS.

The vector address that directs the Interrupt Request (IRQ) handler to PIRQQ is called VKEYBD, and is at locations 520 and 521 (\$0208 and \$0209) in RAM. The address in these locations can be changed, so control will pass to a user-written routine whenever a keyboard interrupt occurs.

#### What the buffer does.

The new keyboard interrupt routine will perform all the same functions as the OS routine, except that, instead of moving the key code directly into location CH, it will check to see whether there are other key codes already waiting in the buffer to be processed. If there are, it will place the key code value into the buffer area until the previous keys have been processed.

Once the key code is in the buffer, we need a way to take it out when the editor is ready to process it. This is accomplished through the use of a Vertical Blank (VB) interrupt routine. During each VB interval, the routine will check to see whether CH contains the value 255, which would indicate that the editor has finished processing the last key code. If CH is 255, then the routine will move the next value out of the buffer into location CH, for the editor to process.

In order to implement a keyboard buffer on the Atari, then, we need three separate routines: a keyboard interrupt routine that moves the code for the last key pressed into the buffer; a VB interrupt routine that moves key codes out of the buffer into CH; and an initialization routine that sets up the proper system vectors to the other routines and initializes the buffer pointers.

The two interrupt routines make use of page 0 locations



to tell them where the buffer is located, and to keep track of the buffer pointers. The routines themselves are fully relocatable, since the only absolute addresses they must use are either OS locations, or page 0 locations. The initialization routine needs to use the absolute addresses of the other routines and of the buffer, so it cannot be relocatable, but it could easily be modified to reflect any change in the locations of the other routines.

Listing 3 shows a complete assembly listing of the **Keyboard Buffer** routines. This particular version uses a 60-character buffer and is set up to reside on page 6 of user RAM. It must be called once from BASIC, using X=USR (1536) to execute the initialization routine. A BASIC loader program to poke the routines into memory and then call the initialization routine is shown in Listing 1.

#### Using the Keyboard Buffer.

Once the **Keyboard Buffer** interrupt routines are loaded into memory, they sit innocuously in the background, without affecting the normal operation of your computer. Anytime you hit a key before the editor is done processing the last key code (typically during I/O or program execution), the value of the key will be stored in the buffer until the editor is ready to process it.

If the buffer is full, the keyboard interrupt routine will ignore your keystrokes until there's room in the buffer, in order to avoid writing over any previous commands.

There are several things you should keep in mind when using the keyboard buffer. First, the auto-repeat feature is disabled whenever the buffer is not empty. You can't fill the buffer with As simply by holding the A key down.

Second, a CTRL-0 key combination (which is normally ignored by the OS) can be used to clear out the buffer and location CH, and reset the buffer pointers. This can be especially useful if you realize you've typed an incorrect and potentially damaging key sequence into the buffer. Last, remember that *all* of the keys you type will be interpreted by the OS just as they would be normally. Certain keys, such as the BREAK key and the special function keys (OPTION, START, etc.) do not cause keyboard interrupts, and they do not affect the buffer in any way.

#### Using the Buffer with BASIC.

In order to use the **Keyboard Buffer** routines with Atari BASIC, simply type in the program shown in Listing 1. When run, it installs the buffer interrupt routines in page 6 and executes the initialization routine.

The routines will remain in memory until they're written over, or until you turn the computer off. Hitting SYS-TEM RESET will disable the buffer routines, because the OS replaces the vectors to the keyboard interrupt and VB routines with the normal OS vectors. You can restart the keyboard buffer routines by typing X=USR(1536).

After you've run the program in Listing 1, try the following to test out the buffer: in immediate mode, type FOR  $X=1\ TO\ 3000:NEXT\ X$ , then hit RETURN. While the computer is running this loop, type something else, such as  $HI\ THERE!!$  Nothing will seem to happen, but, in reality, all the keystrokes are being recorded in the buffer. When the loop is completed and the computer returns to the

screen editor mode, your message will appear (complete with the accompanying "click" for each keystroke) as the buffer empties out.

#### Moving the buffer off of page 6.

The advantage of placing the keyboard buffer routines on page 6 is that the keyboard buffer will work in immediate mode, as well as during program execution. You can load in new BASIC programs without affecting the keyboard buffer, as long as you don't try to use page 6 for anything else.

If you want to use page 6 for some other machine language subroutines, it's still possible to use the **Keyboard Buffer** within a specific applications program. This is because the buffer interrupt routines are fully relocatable. They can be anywhere in memory, including the memory reserved by a BASIC program for string variables.

Listing 2 shows how the **Keyboard Buffer** can be implemented within a BASIC program by storing the routines in strings. KEYINT\$ contains the keyboard interrupt routine, KEYVB\$ contains the VB routine, and BUFFER\$ contains the actual buffer area. In this program, the initialization is done directly from BASIC, instead of using the machine language INIT routine.

In Listing 2, Lines 30000-31240 contain the machine code data and a routine to place the routines in KEYINT\$ and KEYVB\$, and initialize the buffer. Lines 10-999 contain a short driver program that can be used to demonstrate the **Keyboard Buffer**. The program accepts a user input and inserts a pause, during which the user can "type ahead" any message he wants to. The contents of the buffer (up to the next RETURN character, which terminates an input line), will then appear as the input to the next prompt, which will be accepted by the program.

Note that, when **Keyboard Buffer** routines are placed in program string variable memory, the routines will work normally within the program environment. But if the program is terminated, weird things can happen, since the routines are still active in memory, but the memory space where they're located isn't "safe," as page 6 is. Before you attempt any system commands (such as LOAD or SAVE), be sure to hit SYSTEM RESET to disable the **Keyboard Buffer**.

#### Modifications to Keyboard Buffer routines.

The assembly program for the INIT, KEYINT and KEY-VB routines is shown in Listing 3. The listing is from the Atari Macro Assembler, so some minor modifications are necessary to use it with the Assembler/Editor cartridge. As written, the **Keyboard Buffer** routines and the buffer itself just barely fit in one page (they take 253 bytes). The 60-byte buffer length was chosen rather arbitrarily, so that the whole modification would fit onto page 6. If you want to put the routines somewhere else, then the length of the buffer can be increased or decreased, as desired.

The initialization routine is written to be called as a subroutine from BASIC. If you want to load the buffer routines using the binary load (L) option in DOS, then the very first opcode in the INIT routine should be removed (or changed to NOP). This PLA command pulls the value for the number of arguments passed from BASIC off of the

stack, and discards it. This is unnecessary if the routine is not being called from BASIC.

The **Keyboard Buffer** can be a useful addition to any programming application that involves many user inputs of a predictable nature. One application which comes to mind immediately is in text-oriented adventure games. Once the player becomes familiar with the opening sequences of the game, it can be very annoying to have to sit and wait for the computer to process the last command-before you can type in the next one.

The buffer is also useful for program development applications. The programmer can type commands to list and save a program to various devices all at once, instead of having to wait for the computer to finish processing the last command.

One of the nicest things about the **Keyboard Buffer** is that, once it's implemented, it is available if the user needs it. But if he doesn't want to "type ahead," it doesn't interfere with normal keyboard operations.

Nancy A. Durgin is a graduate student of physics at Columbia University, with degrees in Physics and Computer Science from Michigan State University. A computer enthusiast for many years, Nancy uses her personal computers for everything from playing **Star Raiders** to solving differential equations.

The two-letter checksum code preceding the line numbers here is *not* a part of the BASIC program. For further information, see the *BASIC Editor II*, in issue 47.

# Listing 1. BASIC listing.

```
18 REM KEYBOARD BUFFER INITIALIZATION
   PROGRAM
   20 REM POKES MACHINE CODE INTO PAGE 6
   AND CALLS INITIALIZATION ROUTINE TO IMPLEMENT KEYBOARD BUFFER
   30 REM Written by Nancy A. Durgin
100 READ STARTLO,STARTHI,LASTLO,LASTHI
110 START=STARTLO+256*STARTHI
        LAST=LASTLO+256*LASTHI
   120
HX
   140
        FOR I=START TO LAST
   150
        READ X
       POKE I,X
HY
   160
GF
   170
   190
        X=USR (START)
AF
   200 END
   10010 DATA 0,6,193,6,104,169,0,133
10020 DATA 205,133,206,169,194,133,203
MD
    169,6,133
   10030 DATA 204,169,156,141,34,2,169,6,
   141,35
10040 DATA 2,169,36,141,8,2,169,6,141,
  10050 DATA 2,96,152,72,173,9,210,205,2
FB
WR 10060 DATA 208,5,173,241,2,208,96,173,
  10070 DATA 201,159,208,10,173,255,2,73
    255,141
IX 10080
          DATA 255,2,176,79,201,178,208,13
   10090 DATA 133,205,133,206,169,255,141
   ,252,2,176
```

```
ON 10100 DATA 62,141,242,2,169,3,141,241,
   2.169
QW 10110 DATA 0,133,77,165,205,197,206,24
0,12,164
MY 10120 DATA 205,200,152,197,206,240,36,
   165,205,16
ZE 10130 DATA 15,173,252,2,201,255,208,8,
   173,9
FC
  10140 DATA 210,141,252,2,176,17,173,9,
   210,164
   10150 DATA 205,145,203,200,152,201,60,
   208,2,169
   10160 DATA 0,133,205,169,48,141,43,2,1
   04,168
   10170 DATA 104,64,165,205,197,206,240,
  29,169,48
10180 DATA 141,43,2,173,252,2,201,255,
   208,17
   10190 DATA 164,206,177,203,141,252,2,2
   00,152,201
  10200 DATA 60,208,2,169,0,133,206,76,9
```

### Listing 2. BASIC listing.

UR 18 REM DEMO PROGRAM - USES KEYBOARD BU

FFER

```
YB
    20 REM Written by Nancy A. Durgin
50 DIM MES$(60)
QA
SM 100 GOSUB 30000
    130 PRINT
                     CHR$(125)
    140 PRINT "
MO":PRINT :PRINT
150 PRINT "Type something on the keybo ard during this pause. Hit RETURN to t arminate your input line."
                                      KEYBOARD BUFFER DE
    140
          PRINT
    ard during this pause. Hit REIDEN to terminate your input line."
160 PRINT "You can store as many separate inputs in the buffer as you want."
:PRINT :PRINT "EXPERIMENT!!"
170 FOR X=1 TO 5000:NEXT X
210 PRINT :PRINT "INPUT ";:INPUT MES$
220 PRINT :PRINT "YOU TYPED :";MES$:PRINT :PRINT :PRINT
            :PRINT
    230
          PRINT "(Type ahead during this pau
     se)"
    240 FOR X=1 TO 3000:NEXT X
           GOTO 210
MM
    250
    999
          END
     30000 REM ROUTINE TO SET UP KEYBOARD B
VK
     UFFER
               DIM BUFFER$(60), KEYINT$(120), KEY
     VB$ (38)
    30005 REM POKE ROUTINES INTO MEMORY
    30010 RESTORE 31000:POS=0
30020 READ BYTE:IF BYTE=-1 THEN 30100
RM
              POS=POS+1:KEYINT$(POS,POS)=CHR$(
    30030
MO
     BYTE)
    30040
              GOTO 30020
    30100 RESTORE 31200:POS=0
30110 READ BYTE:IF BYTE=-1 THEN 30200
             POS=POS+1:KEYVB$(POS,POS)=CHR$(B
ШΨ
    30120
     YTE
    30130 GOTO 30110
30200 REM INITIALIZE THE KEYBOARD BUFF
MS
    30210 BUFIN=205:BUFOUT=206:BUF=203:VVB
     LKI=546: VKEYBD=520
    30220 POKE BUFIN,0:POKE BUFOUT,0
30230 HI=INT(ADR(BUFFER$)/256):LO=ADR(
     BUFFER$)-256*HI
    30240 POKE BUF, LO: POKE BUF+1, HI
30250 HI=INT(ADR(KEYINT$)/256):LO=ADR(
     KEYINT$)-256*HI
```

### ATARI 800XL



Order No. AA800XL

#### ATARI 130XE



Order No

#### ATARI 65XE



Order No. AA65XE

### **EPSON HOMEWRITER 10**

80 Column Dot Matrix



w/purchase of "PIC"

**ATARI 1020** 

**ATARI 1050 DISK DRIVE** 

DOS 3.0 Included



\$699 with drive purchase

**ATARI 1025** 

**Dot Matrix Printer** 

Order No. AA1050

10 VERBATIM DISKETTES

Order No. IADD

10 VERBATIM DISKETTES \$699 with drive purchase

INDUS GT

DISK DRIVE

**ATARI 1027** LETTER QUALITY PRINTER

Order No. AA1027

0900

#### Order No. AAXM801

ATARI 835 CONNECT DIRECT MODEM

SUPRA MODEM

Model 1200AT

ATARI XM801

DOT MATRIX

**GRAPHICS PRINTER** 

Order No. AAB835

\$7499

**COLOR PRINTER** Order No. AA1020

ATARI XM301 **300 BAUD MODEM** 

Order No. AAXM301

### MULTI-TECH

13" Color Coposite Monitor

Order No MO131

Order No.

AA1025

#### AXLON

C.M.O. Exclusive 32K RAM Boards ...... \$2499 48K RAM Boards ...... \$4999 128K RAM Disk.......\$11999

Order No. SJ1200AT

### **New Factory-Sealed** ATARI ROMS YOUR CHOICE

- Missile Command
- Star Raider
- Defender
- Asteroids
- Oix
- Pac Man
- Music Composer
- . E.T. Phone Home
- Music Painter (Disk).....\$1499
- Paint (Disk).....\$1499
- Timewise (Disk).....\$499

#### INTERFACES

ICD PI	R Connection	\$ <b>64</b> <sup>99</sup>
Supra	1150/1151	\$4499
Atari 8	50	\$10000

#### DISKETTES

DISKLITES
SONY 51/4" SS/DD (10)\$995
MAXELL 51/4" SS/SD (10)\$1099
GENERIC SS/SD (10)\$995
AMARY 51/4" Disk Tub. Holds 50 .\$845

LOOSE UNBOXED ATARI ROM CARTS

5 for \$1499

- Video Easel
- Space Invaders
- Star Raiders
- Missile Command
- Asteroids
- Galaxian
- Defender
- E.T. Phone Home
- Eastern Front
- Robotron
- Qix
- 3-D Tic, Tac, Toe
- Music Composer Super Breakout
- Basketball
- Donkey Kong
- Pac Man
- Centipede

# When you want to talk computers. When you want to talk price.



COMPUTER MAIL ORD

In the U.S.A. and Canada

Call toll-free: 1 800 233-8950 Corporate, Educational and Institutional Organizations call 1 800 221-4283

Outside the U.S.A. call 717 327-9575 Telex 5106017898 CMO. 477 East Third Street, Dept. B702, Williamsport, PA 17701 All major credit cards accepted.

POLICY: Add 3% (minimum \$7.00) shipping and handling. Larger shipments may require additional charges. Personal and company checks require 3 weeks to clear. For faster delivery use your credit card or send cashier's check or bank money order. Pennsylvania residents add 6% sales tax. All prices are U.S.A. prices. Canadian orders are subject to tariffs and currency fluctuations. All prices are subject to change and all items are subject to availability. Delective software will be replaced at our discretion within the terms, and limits of the manufacturer's warranty. We cannot guarantee compatibility. All sales are final and returned shipments are subject to a restocking fee

30260 POKE UKEYBD,LO:POKE UKEYBD+1,HI 30270 HI=INT(ADR(KEYUB\$)/256):LO=ADR(K TD EYVB\$)-256\*HI 30280 POKE VVBLKI, LO: POKE VVBLKI+1, HI 30999 RETURN 31989 REM DATA FOR KEYBOARD INTERRUPT aa ROUTINE 31050 DATA 152,72,173,9,210,205,242,2 31060 DATA 208,5,173,241,2,208,96,173, 31070 DATA 201,159,208,10,173,255,2,73 255,141 31080 DATA 255,2,176,79,201,178,208,13 169,0 31090 DATA 133,205,133,206,169,255,141,252,2,176 31100 DATA 62,141,242,2,169,3,141,241, 31110 DATA 0,133,77,165,205,197,206,24 0,12,164 31120 DATA 205,200,152,197,206,240,36, 165,205,16 31130 DATA 15,173,252,2,201,255,208,8, 31140 DATA 210,141,252,2,176,17,173,9, 210,164 31150 DATA 205,145,203,200,152,201,60, 208,2,169 31160 DATA 0,133,205,169,48,141,43,2,1 04,168 31170 DATA 104,64 31180 DATA -1 31198 REM DATA FOR VERTICAL BLANK ROUT INE 31200 DATA 165,205,197,206,240,29,169, 31210 DATA 141,43,2,173,252,2,201,255, 208,17 31220 DATA 164,206,177,203,141,252,2,2 00,152,201 31230 DATA 60,208,2,169,0,133,206,76,9 31240 DATA -1

Listing 3. Assembly listing.

# THE AMAZING VOICE MASTER.

#### THE FINAL FRONTIER OF MAN-TO-MACHINE COMMUNICATIONS

There is nothing else like

it. Voice Master gives

most common peripherals.

**ENTER** 

WRITE MASTED
HIGH AND ARISE PROCESSOS

OTHER STATE OF THE STATE OF THE

both speech output and voice recognition with this single hardware product! Your voice controls programs, or home appliances, robots, and more with spoken commands. Verbal response back gives status, verifies, or requests your reply! Speech output and recognition patterns are recorded in with your voice. Or use the voice of your friend, boss, teacher, mother, even the family pet! Programming is simple with new commands added to BASIC. A music bonus program lets you write and compose musical scores simply by humming the tune. Unlimited applications for fun, education, and commercial use. Design your own programs for profit. Speech and recognition quality unsurpossed by even the most sophisticated machines. Only Covox provides this high-tech marvel at a price less than

The Covox Voice Master comes complete with all hardware and software for only \$89.95. (Add \$4 shipping and handling for USA, \$6 Canada, \$10 overseas.) Available for Commodore 64/128, Apple II, II+, IIc, IIe, Atari 800, 800XL, 130 XE. Specify when ordering. Visa, MasterCard phone orders accepted.



Call or write for FREE Voice Master Infopak and special combination package offers.

# COVOX INC., DEPT. AG

675-D Conger Street • Eugene, Oregon 97402 • U.S.A. Area Code (503) 342-1271 • Telex 706017 (Av Alarm UD)

CIRCLE #128 ON READER SERVICE CARD

	EOR :	HSFF	:Reverse flag status
		SSFLAG	Store new flag value
		EXIT	Don't process key
NCTRL1		HCTRLO	:See if it is a CTRL-0
MUINLI		NCTRLO	Skip if not
		#\$00	;Purge buffer
		BUFIN	:Reset IN pointer
		BUFOUT	Reset OUT pointer
		#\$FF	reset our pointer
		CH	:Reset CH
		EXIT	Don't Process key
NCTRLO		CHI	:Update last key pressed
MUIKLU		#\$03	Jupdate last key pressed
		KEYDEL	:Reset debounce timer
		#\$00	tkezer deponice cimel.
		ATRACT	:Reset attract mode timer
		BUFIN	;Load IN pointer
		BUFOUT	;Subtract OUT pointer
		EMPTY	;IN=OUT> Buffer is empty
		BUFIN	
		DALTM	;See if buffer is full
	INY		;Add 1 to IN and see if it = OUT
	TYA		
		BUFOUT	
		EXIT	;IN=OUT-1> Buffer is full
		BUFIN	Get IN pointer
F140 711		PUTBUF	15kip this next part
EMPTY		CH	;Get key code
		#SFF	;See if last code has been used
		PUTBUF	Skip if CH has keycode in it
		KBCODE	;Get key code
		CH	istore at CH
		EXIT	Jump to exit
PUTBUF		KBCODE	;Get key code
		BUFIN	;Get IN pointer
	STA	(BUF), Y	
	INY		;Increment pointer
	TYA		mann and annual district above
		#BUFLEN	
		STORIN	;Skip if not at end
		#\$00	; Set to 0
STORIN		BUFIN	
EXIT		#\$30	Tankaran a Tankaran A
		SRTIMR	;Reset auto-repeat timer
	PLA		
	TAY		
	PLA		
	RTI		

* key ha * the no * The ap * If the * is dis	as been p ext data ppropria e buffer	byte is te point is not	FF, which would mean the current d. If it has been processed, then moved out of the buffer into CH. ers are updated. empty, then the auto-repeat feature a 350 in location SRIIMR.
* KEYVB	LDA CMP BEQ	EXIT2	;Get IN pointer ;Subtract OUT pointer ;IN=OUT> buffer is empty
	LDA STA LDA CMP	#\$30 SRTIMR CH #\$FF	;Reset auto-repeat timer ;Get value at CH ;See if it is 255
	BNE LDY LDA	EXIT2 BUFOUT (BUF),Y	Skip this if it isn't  Get OUT pointer  Get character from buffer
	STA INY TYA	CH	Store character at CH Increment OUT pointer
	CMP BNE LDA	STOROUT #\$00	;See if pointer is at end ;Skip if not at end ;Set to 0
STOROUT EXIT2	JMP	SYSUBU	Jump to system VBLANK vector
* RESERV	JE BUFFER	SPACE	
BUFFER *	DS	BUFLEN	
* END			
	END		

# TURBO -

\*
\* UBLANK ROUTINE

#### 3 TIMES FASTER! 60 NEW COMMANDS

TURBOCHARGE YOUR XL/XE WITH THIS COMMERCIAL QUALITY, PUBLIC DOMAIN INTERPRETER. ATARI BASIC COMPATIBLE. INCLUDES COMPLIER, DOCUMENTA-TION AND DEMOS.

- 1030/850 EXPRESS
- AMODEM
- TSCOPE

#### UTILITIES

- EXTBASIC
- WEDGE
- TOOLBOX

• 10 MORE!

### GRAPHICS

MICROPAINT

**ALL 3 MAGAZINES** 

· MAGIC

ANY YEAR

1983-1986

 ANTIC ANALOG

COMPUTE!

- FONTEDIT

ALL ARE SPECIALLY

• FADER

**EASYFIND** 

COMPLETE SUMMARY OF

EVERY PROGRAM, ARTICLE,

FIND FORGOTTEN ARTICLES

LETTER, REVIEW AND TIP.

AND PROGRAMS FAST!

SELECTED PUBLIC DOMAIN SOFTWARE

### SIERRA SERVICES

P.O. BOX 40454 Bellevue, WA 98004 (206) 881-0512

Check, MasterCard or Visa \$1.50 Shipping, \$2.00 C.O.D. Wash. Residents Add 8.1% Tax

CIRCLE #129 ON READER SERVICE CARD

HERE'S HOW - JUST SEARCH THRU THE ADS OF THIS ISSUE, PICK THE ITEM

### SIDE-LINE WILL MATCH THE PRICE!

Send a CERTIFIED Check or MONEY ORDER (Sorry no COD or CREDIT CARD) mentioning the page of the ad you want price matched, to -

# SIDE-LINE

86 Ridgedale Avenue Cedar Knolls, NJ 07927 (201) 455-7844

Orders shipped FREE within 24 hours

FULL Exchange on DOA defects **FULL Manufacturers Warranties Apply** SORRY - we do not have close-outs, obsolete or discontinued products

APO & FPO add \$5.00 HANDLING Charge

CIRCLE #130 ON READER SERVICE CARD



# THE BBK Monitor

# A machine language monitor for your Atari.

#### by Bryan Schappel and Barry Kolbe

Many microcomputers have a built-in monitor which the user can call up to examine memory, disassemble memory, or even write simple machine code. This is available on the Atari only as a cartridge. So, one must switch back and forth between the BASIC cartridge and some assembler cartridge. Until now, that is. Enter the **BBK Monitor** (we'll call it **BBK**, for brevity). This is a 100 percent machine language monitor, residing "permanently" in memory (\$2000-\$30AE).

Typing it in.

Listing 1 is the BASIC data to create your copy of the BBK Monitor. Please refer to M/L Editor on page 90 for typing instructions. You should create the program file under the name BBKMON.COM.

The assembly language source code for **BBK** is available on this month's disk version, or on the **ANALOG Computing** Atari Users' Group on Delphi.

To load BBK from Atari DOS 2.0s, go to DOS and type:

#### L [RETURN] BBKMON.COM [RETURN]

BBK will load and run automatically.

To load BBK with OS/A+, go to the command processor and type:

#### BBKMON [RETURN]

Again, BBK will load and run automatically.

#### Monitor functions.

BBK performs the following general functions: assembly, disassembly, disk management, number base conversions and memory dumping.

To get **BBK** up and running, you have two choices—to use it with or without a cartridge.

Without a cartridge.

Insert a disk with a copy of BBKMON.COM on it into

drive 1 and power up your computer. When you get to DOS, follow the loading instructions described above to load BBK. The message BBK MONITOR will appear on a green screen with a > for a prompt.

With a cartridge.

Boot up your computer and exit to DOS. When you get to DOS, load **BBK**. The program will load and initialize itself, then return control to the cartridge.

To enter the monitor, type DOS and hit RETURN. The BBK MONITOR message will appear on a green screen.

#### Monitor commands.

(1) Assemble.

To enter this mode, type *A\$nnnn*, where *\$nnnn* is a hexadecimal address of one to four hexadecimal digits. All assembly must be done in hex. This is a mini-assembler. That means no labels. All assembly is done directly to memory.

Since the assembler actually stores opcodes and arguments in memory, this brings up the problem of finding free RAM. For example, the following program is "poked" into memory at \$4000:

#### A\$4000 [RETURN]

\$4000: PLA \$4001: LDA#\$4 \$4003: STA \$600 \$4006: RTS \$4007: [RETURN]

This results in memory locations \$4000-\$4006 being filled with these numbers (represented in hex):

\$4000: 68 (PLA) \$4001: A9 (LDA#) \$4002: 04 (\$04) \$4003: 8D (STA) \$4004: 00 Low byte of \$0600 \$4005: 06 High byte of \$0600 \$4006: 60 (RTS)

Obviously, a BASIC program residing from \$30AF to



\$5000 would be somewhat flawed after typing in the above program!

So where is there free memory? Well, we left you page 6 (\$600-\$6FF). We also left you free use of \$CB-\$CE, for indirect addressing. The monitor occupies \$2000-\$30AE. Without the BASIC cartridge, you have from \$30AF to the bottom of screen memory—see Figure 1, below.




Figure 1. — Memory map.

With the BASIC language in operation, but no BASIC program in memory, you have from \$30AF to the bottom of screen memory. Be warned, though: BASIC will use \$30AF-\$31AF as a buffer for tokenizing lines! We would recommend starting at \$3200.

With a BASIC program in memory, the situation is more complicated. The bottom of the BASIC program will be at \$30AF, and the top can be found by determining the contents of MEMTOP, \$90,91 (144,145 in decimal). Use the memory dump to do this. For example, type: M\$90 and RETURN. The result might look like this:

#### \$0090: 30 54 A3 42 61 84

Then, \$5430 would be the current top of the BASIC program. Above the BASIC program is the runtime stack. This is where BASIC keeps track of line numbers for GOSUBs and FOR-NEXT loops. MEMTOP changes from program to program, and also changes while the program is running. Any place between MEMTOP and screen memory is suitable for assembling. We would stay 1 or 2K above MEMTOP, just to be safe.

You can also use the memory dump or disassembly functions to find a block of free memory. To leave the assembler mode, just hit RETURN.

Some error checking is performed. For example, typing  $AND\ 3$  results in an error;  $AND\ \$3$  would be accepted;  $PHA\ \$3200$  is taken as PHA, ignoring the \$3200; and  $STA\ \$\$23$  is taken as  $STA\ \$23$ .

All branch instructions are checked for legal ranges.

(2) Disassemble.

Type D\$nnnn[,P] to disassemble memory at \$nnnn. For

example, D\$A000,P will disassemble the cartridge to the printer. Press any key to pause. Hit RETURN to exit at any time, even while paused. All disassembly is in hex. Disassembler format:

#### \$A000: LDA \$A023,Y B9 23 A0

#### Addr Mnemonics Op Lo Hi bytes

(3) Number base conversions.

Type ?ddd or ?\$nnn to convert from decimal to hex or hex to decimal.

(4) Change memory.

Type C\$nnnn<mm,mm,mm,...) to change a range of memory addresses. The mms are hex numbers. A maximum of 40 bytes (including the End-Of-Line or EOL) are allowed for input. This allows about ten locations to be changed per input line.

(5) Exit to cartridge.

Type Q and RETURN. The monitor's still resident, however. Type DOS to re-enter the monitor; entering the monitor will not destroy your BASIC code.

(6) Exit to DOS.

Type X and RETURN. Doing this removes  $\mathbf{BBK}$ , loads DUP. SYS and, most likely, will erase your BASIC code.

(7) Disk functions.

- (a) F,n. Gives the directory for drive number n.
- (b) L>D: filespec. Locks specified file. Wild cards are allowed.
  - (c) U>D:filespec. Unlocks file(s).
- (d) E>D:filespec. Erases file. Be sure you want to do this; you're not asked if you're sure.
- (e) R>D:filespec1,filespec2. Renames first file with the second name.
- (f) S>D:filespec,start,end. Saves a single-stage binary file, from start to end. Note that *start* and *end* must be of the form \$nnnn.
- (g) B>D:filespec. Loads any binary file into memory. If the file is not binary (\$FF headers) the message *Not a binary file* is displayed. If it is a binary file, then the message *Loading at \$nnnn* is displayed. (8) Memory dump.

Type M\$nnnn. Each generated line has this format:

#### \$nnnn: 00 00 00 00 00 00 .....

#### Addr Hex bytes ATASCII

First is the address of the line; next, the values of the contents in that memory (in hex); then the ATASCII characters for that memory. The only exception is \$9B (EOL). This is replaced by \$1B or ESCAPE. We use CIO to print all these characters, by placing a nonzero in location 766 before printing. After the print, store a 0 in 766 to let special control characters perform their normal functions.

Pressing any key will pause the screen. Press any key to resume screen scrolling. Hitting RETURN or BREAK will abort this function.

#### Technical notes.

**BBK** resides in the low memory from \$2000-\$30AE. It is "protected" from erasure by the SYSTEM RESET process. We use a variable called WHICH? to determine if RESET was pressed while using BASIC or **BBK**. So, if you

press RESET in BBK, you're returned to BBK. Likewise, from BASIC you're returned to BASIC.

BBK takes up little more than 4K, leaving around 27K in which to program.

Originally, we designed BBK to reside just below RAM-TOP, with screen memory below BBK. Even though we lowered RAMTOP 16 pages, SYSTEM RESET (depending upon screen size) wiped out up to 128 bytes of our program. We moved our program up 128 bytes (it wasn't 4K at that time; fine. . . right?) No. For some reason, SYSTEM RESET cleared out 960 bytes (one graphics 0 screen size) below old RAMTOP. At this point, we threw up our hands in despair!

The main reason for putting BBK in high memory was so we could go to DOS to perform binary saves and loads. Well, we tried. So we lengthened BBK by doing our own binary saves and loads, and adding a memory dump.

We hope you find this program useful at some time. It's come in handy once in a while for us. Happy programming.

Barry Kolbe is a mathematics teacher in Madison, WI. He uses the Atari to demonstrate graphing in his classroom. His former student, Bryan Schappel, is studying Computer Science at the University of Wisconsin.

#### Listing 1.

Listing 1.

1000 DATA 255,255,0,32,172,48,32,255,2
55,32,254,32,169,0,133,12,5482
1010 DATA 169,32,133,13,169,103,133,10
1620 DATA 2,169,48,141,232,2,173,47,36
,240,6,32,238,32,76,119,4587
1030 DATA 32,96,165,12,141,1,32,165,13
,141,2,32,165,10,141,225,3985
1040 DATA 32,165,11,141,226,32,169,103
,133,10,169,32,133,11,169,0,3286
1050 DATA 133,12,169,32,133,13,169,173
,141,231,2,169,48,141,232,2,6891
1060 DATA 32,254,32,165,62,08,3,76,119
,32,108,250,191,216,162,127,9811
1070 DATA 181,128,157,0,5,202,16,248,1
69,1,141,47,36,32,254,32,4195
1080 DATA 169,228,141,198,2,169,0,133,12,169,32,133,13,169,0,141,3545
1090 DATA 254,2,32,36,33,32,173,33,32,75,33,32,106,33,162,13,9683
1100 DATA 173,148,5,221,205,35,240,5,2
02,16,248,48,20,138,10,170,5767
1110 DATA 189,219,35,141,185,32,189,22
0,35,141,186,32,160,1,76,255,8075
1120 DATA 255,136,32,195,33,76,135,32,185,148,5,201,155,208,243,32,103,12,173,2
,32,133,13,173,225,32,133,11,76,255,2
1140 DATA 10,173,226,32,133,11,76,255,2
1150 DATA 256,169,0,141,47,6286
1150 DATA 161,173,226,32,133,11,76,255,2
1149,128,202,16,248,169,148,9443
1160 DATA 141,198,2,96,162,0,169,12,14
1,66,3,32,86,228,162,0,3262
1170 DATA 169,247,141,68,3,169,35,141,66,3,3,169,35,141,66,3,169,39,12,11
100 DATA 12,141,74,3,142,75,3,76,86,2
1170 DATA 169,247,141,69,4141
1190 DATA 169,247,141,69,3169,99,141,66,3,169,40,141,72,3,1366
1200 DATA 12,141,74,3,142,75,3,76,86,2
1170 DATA 169,247,141,69,3169,99,141,66,3,169,40,141,72,3,1366
1200 DATA 12,141,74,3,142,75,3,76,86,2

73,3,169,50,141,72,3,1462
1220 DATA 169,148,141,68,3,169,5,141,6
9,3,32,86,228,48,226,96,5169
1230 DATA 162,0,189,148,5,201,155,240,3,232,16,246,224,0,240,46,9510
1240 DATA 134,133,162,0,189,148,5,201,32,240,4,201,62,208,18,138,6942
1250 DATA 168,185,149,5,153,148,5,200,196,133,208,245,198,133,76,126,1457
1260 DATA 33,232,228,133,208,222,173,148,5,201,155,240,1,96,104,104,8961
1270 DATA 76,135,32,169,36,160,35,32,40,33,32,36,33,169,62,76,444
1280 DATA 191,39,169,5,160,148,76,40,33,185,148,5,201,155,208,5,6434
1290 DATA 153,149,5,169,32,9,128,153,148,5,162,0,189,1,36,32,1453
1300 DATA 170,141,1,210,169,9,183
1310 DATA 170,141,1,210,169,9,183,1310 DATA 170,141,1,210,169,0,133,20,165,20,201,3,208,250,162,0,7107
1320 DATA 153,208,250,162,0,7107
1320 DATA 153,208,250,162,0,7107
1320 DATA 153,29,36,16,20,7107
1320 DATA 142,1,210,96,160,1,185,148,5,201,36,208,61,200,185,148,9446
1330 DATA 5,201,155,208,3,76,188,32,16
0,2,32,56,39,165,150,133,4756
1340 DATA 153,29,36,16,248,41,127,153,29,36,200,169,35,151,133,213,32,170,217,32,230,216,160,255,200,177,243,6592
1350 DATA 153,29,36,16,248,41,127,153,29,36,200,169,155,153,29,36,5349
1360 DATA 169,36,160,28,32,40,33,76,13
5,32,169,1,133,242,169,148,6858
1370 DATA 169,36,169,5,133,244,32,0,2
16,32,210,217,32,163,35,160,7830
1380 DATA 169,36,141,29,36,185,191,3
1,53,2,69,91,133,242,169,148,6858
1370 DATA 169,36,141,29,36,185,191,3
1,53,29,36,200,192,5,208,6574
1390 DATA 169,36,141,29,36,185,191,3
1,53,29,36,200,192,50,39,165,55,507
1400 DATA 169,36,141,29,36,185,191,3
1,53,29,36,200,192,50,39,165,169,6804
1400 DATA 169,36,160,620,60,201,50,6004 

1610 DATA 16,219,96,63,70,88,67,76,85,69,82,68,81,65,83,66,1996
1620 DATA 77,254,33,190,34,194,32,110,34,56,35,60,35,64,35,68,437
1630 DATA 35,224,39,227,32,50,36,161,42,207,43,175,44,69,58,155,5047
1640 DATA 68,49,58,42,46,42,155,69,114,114,111,114,62,32,32,32,1268
1650 DATA 32,155,48,49,50,51,52,53,54,55,56,57,65,66,67,68,9874
1660 DATA 69,70,61,32,32,32,32,32,155,66,66,75,32,77,79,78,620
1670 DATA 73,84,79,82,155,0,153,100,20
0,32,56,39,165,169,240,5,6517
1680 DATA 201,5,144,4,136,76,188,32,165,150,133,170,165,151,133,171,525
1690 DATA 32,134,39,32,75,33,32,106,33,160,0,185,148,5,201,155,5486
1700 DATA 208,3,76,135,32,162,0,134,156,160,0,185,148,5,221,108,7147
1710 DATA 45,208,20,232,200,185,148,5,221,108,45,240,20,160,0,230,156,165,156,201,56,208,1064
1730 DATA 3,76,233,38,24,10,101,156,170,208,208,166,156,189,23,46,8516
1740 DATA 133,149,166,156,224,8,144,3,76,74,37,169,0,133,157,133,5697
1750 DATA 158,133,157,133,158,7700
1760 DATA 201,35,208,4,169,2,133,157,185,148,5,201,46,208,21,33,157,133,157,1

#### The MicroFlyte JOYSTICK



Increase your flying enjoyment with the Micro Flyte Joystick—the ONLY fully proportional continuously variable joystick control for Flight Simula-

Only \$59.95 (+ \$4 shipping)

#### **OUR USERS SAY IT ALL:**

"...it transforms an excellent program into a truly realistic flight simulation system." B.A.C.E.

"FSII flies like the real thing with your joystick and software driver! Congratulations on bringing a superior product to the market." D.F.

"Simply put the MicroFlyte Joystick helps you 'fine tune' your flying." ANTIC

Driver Disk	for F1	now	available	for	\$9.95.	
-------------	--------	-----	-----------	-----	---------	--

Dilver Dis	available for \$9.	
NAME		40 -2
ADDRESS_	1 4 2 1 2 4 2 4 2 4 2	2011-37
CITY/STATE	E/ZIP	
	& EXP. DATEemark of Sublogic, F15 is a trademark of	f Microprose
SEND TO: M	licroCube Corp., P.O. Box 488, Leesbur (703) 777-7157	rg, VA 22075

CIRCLE #131 ON READER SERVICE CARD

,32,56,39,165,169,240,4,201,9360
1780 DATA 5,144,3,76,233,38,165,157,24
0,3,76,246,38,185,148,5,7552
1790 DATA 201,155,208,16,165,151,208,5
,230,157,76,246,38,169,3,133,8677
1800 DATA 157,76,15,39,201,41,208,7,16
9,4,133,157,76,246,38,201,8199
1810 DATA 44,208,18,165,158,240,3,76,2
46,38,165,151,208,10,169,5,7523
1820 DATA 133,157,76,246,38,76,233,38,
200,185,148,5,201,89,208,7,8489
1830 DATA 169,6,133,157,76,15,39,201,8
8,240,3,76,233,38,165,151,7978
1840 DATA 208,7,169,5,133,157,76,246,3
8,169,7,133,157,76,15,39,4355
1850 DATA 166,156,224,33,176,3,76,45,3
9,162,0,134,151,134,150,134,6734
1860 DATA 157,166,156,224,48,144,10,22
4,56,144,3,76,233,38,76,145,6589
1870 DATA 38,138,56,233,33,133,156,185
,149,5,201,65,208,18,165,156,9128
1880 DATA 201,4,144,3,76,233,38,170,18
9,95,46,133,149,76,45,39,4990
1890 DATA 166,156,189,56,46,133,149,20
8,185,148,5,201,35,208,44,208,9069 

2170 DATA 202,16,248,48,37,134,154,6,1
50,38,151,6,150,38,151,6,3761
2180 DATA 150,38,151,6,150,38,151,24,1
65,150,101,154,133,150,165,151,9774
2190 DATA 105,0,133,151,200,230,169,76,64,39,132,153,96,24,138,101,6993
2200 DATA 170,133,170,165,171,105,0,13
3,171,76,74,36,169,36,32,191,6137
2210 DATA 39,165,171,74,74,74,74,74,32,18
2,39,165,171,41,15,32,182,5006
2220 DATA 39,165,170,74,74,74,74,74,32,18
2,39,165,170,41,15,32,182,5001
2230 DATA 39,165,170,74,74,74,74,74,32,18
2,39,165,170,41,15,32,182,5001
2230 DATA 39,165,18,32,191,39,169,32,3
2,191,39,96,9,48,201,58,4048
2240 DATA 144,3,24,105,7,134,147,162,0,142,72,3,142,73,3,162,3799
2250 DATA 32,111,35,76,135,32,185,148,5,201,36,208,12,200,32,56,5548
2270 DATA 32,111,35,76,135,32,185,144,4,136,76,188,32,165,150,133,171,169,0,13
3,168,32,101,35,164,153,185,148,9478
2290 DATA 5,201,44,208,35,200,185,144,4
5,201,80,208,27,133,168,162,271
2300 DATA 32,169,3,157,66,3,169,48,157,69,3,169,109,157,68,3,4069
2310 DATA 165,160,153,148,5,596
2320 DATA 165,161,153,148,5,200,9567
2330 DATA 200,165,161,153,148,5,165,170,32,254,40,200,165,161,153,148,5,109,9567
2330 DATA 200,165,160,153,148,5,165,170,32,254,40,200,165,161,153,148,5,165,170,32,254,40,200,165,161,153,148,5,109,9567
2330 DATA 200,165,160,153,148,5,165,170,32,254,40,200,165,161,153,148,5,109,9567
2330 DATA 200,165,160,153,148,5,165,170,32,254,40,200,165,161,153,148,5,109,9567
2330 DATA 200,165,160,153,148,5,165,170,32,254,40,200,165,161,153,148,5,165,170,32,254,40,200,165,161,153,148,5,109,9567
2330 DATA 200,165,160,153,148,5,165,170,32,254,40,200,165,161,153,148,5,109,9567
2330 DATA 164,164,76,129,40,134,164,184,189,250,461,133,159,140,48 2360 DATA 134,164,76,129,40,134,164,18
9,146,47,170,160,7,189,108,45,7881
2370 DATA 153,148,5,232,200,192,10,208
,244,166,164,189,250,46,133,159,4009
2380 DATA 32,53,41,165,149,32,254,40,1
65,161,160,19,153,148,5,200,8755
2390 DATA 165,160,153,148,5,165,159,10
,170,189,42,48,141,192,40,189,8737
2400 DATA 43,48,141,193,40,32,255,255,
169,5,160,148,32,40,33,165,7169
2410 DATA 168,240,38,169,32,141,176,5,
141,177,5,162,32,169,9,157,659,3,169,148,
157,68,3,169,40,157,72,5541
2430 DATA 66,3,169,5,157,69,3,169,148,
157,68,3,169,40,157,73,3,3,2,86,228,3
2,65,45,176,3,76,50,2591
2440 DATA 40,76,135,32,72,41,15,170,18
9,12,36,133,160,104,74,74,4879
2450 DATA 47,74,170,189,12,36,133,161,
96,132,162,160,0,177,170,32,7859
2460 DATA 254,40,164,162,165,161,153,1
48,5,160,22,153,148,5,164,162,8749
2470 DATA 200,165,160,153,148,5,160,23,153,148,5,165,171,105,0,133,17
1,96,132,162,160,0,177,170,32,8382
2490 DATA 133,170,165,171,105,0,133,17
1,96,132,162,160,0,177,170,32,8382
2490 DATA 254,40,164,162,165,161,153,1
48,5,160,25,153,148,5,164,162,200,15
3,148,5,76,53,41,169,35,160,6684
2510 DATA 10,153,148,5,200,169,36,153,148,5,200,32,1
9,41,96,32,121,41,169,44,3354
2530 DATA 160,11,153,148,5,200,169,88,
153,148,5,96,169,36,160,11,153,148,5,200,32,1
9,41,96,32,121,41,169,44,3354
2530 DATA 160,14,153,148,5,200,169,88,
153,148,5,96,169,36,160,11,62,22
2540 DATA 153,148,5,160,14,32,19,41,16
0,12,32,67,41,96,32,150,1840
2550 DATA 41,169,44,160,16,153,148,5,200,169,88,
153,148,5,96,169,36,160,11,62,22
2540 DATA 41,169,44,160,16,153,148,5,200,169,88,
153,148,5,96,169,36,160,11,62,22
2540 DATA 41,169,44,160,16,153,148,5,200,169,88,
153,148,5,96,169,36,160,11,62,25
2540 DATA 41,169,44,160,16,1533,148,5,200,169,88,
153,148,5,96,169,36,160,11,62,25
2540 DATA 41,169,44,160,16,1533,148,5,200,169,88,
153,148,5,96,169,36,160,11,62,25

2560 DATA 168,41,160,17,169,89,153,148,5,96,32,137,42,160,13,32,3486
2570 DATA 19,41,160,15,169,44,153,148,5,169,88,200,153,148,5,169,8518
2580 DATA 41,200,153,148,5,96,32,196,4
1,160,15,169,41,153,148,5,5602
2590 DATA 200,169,44,153,148,5,200,169,89,153,148,5,96,169,27,141,1
76,5,169,28,141,177,5,160,6967
2610 DATA 0,177,170,133,167,160,22,32,19,41,165,170,133,207,165,171,485
2620 DATA 133,208,165,167,48,58,24,101,207,133,207,165,161,153,148,5,8817
2640 DATA 200,165,161,153,148,5,8817
2640 DATA 200,165,161,153,148,5,165,20
8,32,254,40,160,12,165,161,153,368
2650 DATA 148,5,200,165,160,153,148,5,165,20
8,32,254,40,160,12,165,161,153,368
2650 DATA 148,5,200,165,160,153,148,5,160,11,169,36,153,148,5,96,6375
2660 DATA 165,208,233,0,133,208,76,46,42,96,32,137,42,160,15,32,3620
2680 DATA 165,208,233,0,133,208,76,46,42,96,32,137,42,160,15,32,3620
2680 DATA 19,41,160,13,32,67,41,160,17,169,41,153,148,5,96,133,27
2700 DATA 169,89,153,148,5,96,96,32,10
1,35,160,1,185,148,5,96,160,5566
2710 DATA 68,240,3,76,188,32,200,185,148,5,201,58,208,244,240,6,192,16,20

#### AND IMPROVED

# Chipmunk **Atari Backup Utility**

**BACKS-UP** PROTECTED SOFTWARE

NO HARDWARE REQUIRED



To order, please send a check or money order made out to Microdaft. Por a list of software programs that Chipmunk unprotects, send a stamped, self-addressed #10 envelope.

#### microdaft

19 Harbor Drive Lake Hopatcong, NJ 07849

(201) 663-0202 CIRCLE #132 ON READER SERVICE CARD

2730 DATA 148,5,201,36,208,221,200,32,56,39,165,169,240,213,201,5,1591
1740 DATA 144,3,76,188,32,165,150,133,170,141,114,48,165,151,133,171,894
2750 DATA 141,115,48,185,148,5,201,44,208,232,200,185,144,55,213,56,39,165,169,240,216,201,5,176,212,165,150,3887
2770 DATA 133,152,141,116,48,165,151,133,153,141,117,48,133,153,197,171,1657
2780 DATA 240,5,176,9,76,197,43,165,151,133,153,141,117,48,133,153,197,171,1657
2780 DATA 240,5,176,9,76,197,43,165,152,2615
2790 DATA 229,170,133,172,165,153,229,171,133,173,230,172,208,2,230,173,5631
2,197,170,144,247,56,165,152,2615
2790 DATA 229,170,133,172,165,153,229,171,133,173,230,172,208,2,230,173,5631
2800 DATA 162,32,169,3,157,66,3,169,15
5,164,168,153,148,5,169,5,7427
2810 DATA 157,69,3,169,149,157,68,3,16
9,8,157,74,3,169,0,157,5110
2820 DATA 75,3,32,86,228,16,6,32,111,3
5,76,44,35,162,0,189,3335
2830 DATA 112,48,32,160,43,232,224,6,2
08,245,162,32,165,172,157,72,1545
2840 DATA 3,165,173,157,773,3,169,11,15
7,66,3,165,176,157,68,3,5536
2850 DATA 165,171,157,69,3,32,86,228,16,6,32,111,35,76,44,35,1364
2860 DATA 3,165,173,157,73,3,169,11,15
7,66,32,111,35,76,44,35,1364
2860 DATA 165,171,157,69,3,32,86,228,16,6,32,111,35,76,135,32,134,154,72,169,11,162,32,157,66,3,4595
2870 DATA 169,0,157,72,3,157,73,3,104,32,86,228,16,6,32,111,35,76,135,32,134,154,72,169,11,162,32,157,762,3,157,73,3,104,32,86,228,166,135,32,134,154,72,169,11,162,32,157,66,3,4595
2870 DATA 165,173,157,76,335,32,134,154,72,169,11,162,32,157,66,3,4595
2870 DATA 169,0,157,5170,157,73,3,104,32,86,228,166,6,32,111,35,76,135,32,32,101,35,16 33,172,165,153,229,171,133,173,230,660
4
2970 DATA 172,208,2,230,173,32,163,35,
160,0,162,12,185,192,3,157,7978
2980 DATA 118,48,232,200,192,4,208,244
,169,48,160,118,32,40,33,162,8322
2990 DATA 32,165,172,157,72,3,165,173,
157,73,3,169,7,157,66,3,4944
3000 DATA 165,170,157,68,3,165,171,157,69,3,32,86,228,16,3,32,3486
3010 DATA 111,35,32,101,35,76,135,32,1
69,7,162,32,157,66,3,169,4994
3020 DATA 0,157,72,3,157,73,3,32,86,22
8,48,1,96,104,104,32,3432
3030 DATA 111,35,76,135,32,200,32,56,3
9,165,169,240,4,201,5,144,7996
3040 DATA 4,136,76,188,32,165,150,133,
170,165,151,133,171,32,134,39,9302
3050 DATA 169,32,162,44,157,148,5,202,
16,250,160,0,162,20,177,170,9434
3060 DATA 201,155,208,2,169,27,157,148,5,232,200,192,6,208,239,169,3641
3070 DATA 155,157,148,5,160,0,132,153,
132,152,177,170,133,212,32,163,1431
3080 DATA 35,160,2,185,192,3,166,153,1
57,148,5,232,200,185,192,3,1395
3090 DATA 141,254,2,165,5,160,148,32,4
0,33,169,0,141,254,2,165,7316
3110 DATA 170,24,105,6,133,170,165,171

,105,0,133,171,32,65,45,176,7152
3120 DATA 3,76,199,44,76,135,32,173,25
2,2,201,12,208,7,169,255,906
3130 DATA 141,252,2,56,96,201,255,208,
2,24,96,169,255,141,252,2,1583
3140 DATA 173,252,2,201,12,240,231,201,255,240,245,169,255,141,252,2,7871
3150 DATA 208,231,65,68,67,65,78,68,67,77,80,69,79,82,76,68,3586
3160 DATA 65,79,82,65,83,66,67,83,84,6
5,65,82,75,67,76,67,3074
3170 DATA 67,76,68,67,76,73,67,76,86,6
86,982,75,76,67,3074
3170 DATA 68,989,73,3378
3180 DATA 78,88,73,78,89,78,79,80,80,7
2,65,80,72,80,80,76,3658
3190 DATA 65,80,76,3658
3190 DATA 83,89,76,365,83,527
3200 DATA 83,69,73,84,65,88,84,65,89,84,83,88,84,88,65,84,4190
3210 DATA 83,83,84,89,65,65,83,76,76,83,82,82,79,76,82,79,76,82,79,76,82,79,76,82,79,76,82,79,76,82,79,76,82,79,76,82,79,76,82,79,76,82,79,76,82,79,76,82,79,76,82,79,76,82,79,76,82,79,76,82,82,79,77,80,67,83,69,68,3527
3200 DATA 82,68,69,67,73,78,67,83,84,88,65,84,4190
3210 DATA 66,67,67,66,66,67,67,68,83,84,89,66,73,84,49,66,73,84,89,66,73,84,89,66,73,84,89,66,73,84,89,66,73,84,89,66,73,84,89,66,73,84,89,66,73,84,3956
3220 DATA 82,68,69,67,73,78,67,83,84,88,63,84,89,66,73,84,3956
3230 DATA 74,83,82,74,77,80,67,80,88,67,83,84,89,66,73,84,43956
3240 DATA 65,166,11,1225,129,0,24,216,88,184,202,136,232,200,234,72,4056,86,83,191,191,191,197,33,193,9259
3260 DATA 65,166,11,1225,129,0,24,216,88,184,202,136,232,200,234,72,4056,322,200,234,20,24,28,8,166,86,67,66,67,66,67,66,67,66,67,66,68,33,191,191,191,191,191,193,233,193,134,132,356,32,766,224,192,162,160,144,176,240,4562
3290 DATA 83,102,118,112,0,44,8,12,16
3300 DATA 24,4,20,12,25,129,0,24,216,88
3100 DATA 41,133,149,141,157,153,129,145,100,148 3380 DATA 132,148,140,36,44,32,76,108, 224,228,236,192,196,204,162,166,5866 3390 DATA 182,174,190,160,164,180,172, 188,144,176,240,48,208,16,80,112,1930 3400 DATA 0,1,2,3,4,5,6,7,0,1,2,3,4,5, ,4,9,3974 3490 DATA 9,9,9,9,9,9,13,0,0,0,0,0,0 ,0,0,3846

3500 DATA 3,3,3,3,3,3,3,6,6,6,6,6,6,6,6, 48 3570 DATA 120,120,123,123,126,129,129, 132,132,132,135,135,135,138,138,138,17 3580 DATA 138,138,141,141,141,141,141, 144,147,150,153,156,159,162,165,168,45 

5,0,0,0,0,76,111,97,100,5780
3640 DATA 105,110,103,32,97,116,32,36,
48,48,48,48,155,65,100,100,4136
3650 DATA 114,101,115,115,32,114,97,11
0,103,101,32,101,114,114,111,114,7242
3660 DATA 155,78,111,116,32,97,32,98,1
05,110,97,114,121,32,102,105,6229
3670 DATA 108,101,155,226,2,227,2,44,3
2,0,0,0,0,0,0,0,7375

#### Finally! A Practical Use For Your Atari 800. MAKING MONEY!

- B.O.S.S. BBS software allows 4 MPP Modems to be online at once. With up to 5 users in a "real time conference"
- B.O.S.S. is set up to be run as a business. With users paying a minimal online charge. The Atari does all the record keeping.
- Full Remote Sysop access.
- Written entirely in Machine Language.
- Average over 300 calls per day.
- Conference Area Commercials that can be sold to Local Businesses.
- B.O.S.S. #1 is online and making a profit in Edmonton.
- With B.O.S.S. software being continually updated. A B.O.S.S. system in your town can do even better.
- Running a B.O.S.S. system means PROFIT!
- B.O.S.S. software is not for sale. It CAN be rented from Canoe Computer Services for \$55 per month.
- Renting Guarantees that you will have the ONLY B.O.S.S. system in your area. We will rent only 1 system in a local calling area.
- Contact us today about setting up a B.O.S.S. system in your area. Before someone else

RAMCART Prices: 256K - \$149.95 (US) 512K - \$199.95 (US) 1 MEG - \$299.95 (US)

Make all cheques payable to: CANOE COMPUTER SERVICES 11006 - 155 St.

Edmonton, AB T5P 2N3 Free Shipping in USA and Canada Phone (403) 486-0166 Compuserve ID# 74746, 2406

Credit card orders welcome.



CIRCLE #134 ON READER SERVICE CARD

#### FOR THE ST COMPUTER SBM ST \$ 99.95

SBM ST is a Point of Sale, Inventory Control program. Produces purchase orders, invoices, statements, quotes, mailing labels, sales and account reports, plus much more.

Unlimited Inventory Items Unlimited Vendors Unlimited Accounts

#### 256 K XL Now Only \$ 69.95

Get 256K Ram for your 800/ 1200 XL at this unheard of new low price. This even includes the Mydos Dos and manual.

Without Ram

\$39.95

Contact . . .

Newell Industries 602 E. Hwy 78 Wylie, Texas 75098 (214) 442-6612

for a complete list of products for Atari computers. Dealer and Distributor inquiries welcome. 

CIRCLE #135 ON READER SERVICE CARD

#### ARTMASTER GRAPHICS

Be ready to create your graphic masterpiece, with one of the most complete graphics & art packages available for the 8 bit Atari\*.

features

- \* USE ANY GRAPHIC MODE 3 through 11
- \* USE JOYSTICK, KOALA PAD \* CURSOR KEYS
- \* TEXT MODE WITH A LIERNATE FONTS
- \* OBJECT EDITOR-load/ save/invert/copy/reverse \* USE 4 DRIVES-single or double density
- \* RESIDENT MINI DOS
- \* GTIA MODE SCREEN DUMP IN 16 SHADES
- \* 3 FILL ROUTINES
- \* LINE, OVAL BOX, & DIAMOND MODES

AND MUCH MORE \* \* \*

only \$29.95

Add 2.50 for shipping & handling Ohio Residents add 6% sales Tax VISA & MASTERCARD ORDERS Add 6% Personal checks, allow 2 weeks to clear DEALER INQUIRIES WELCOME

#### EXANIMO PRODUCTS

323 Overdrive S.E. Newark, OH 43055 [614] 323-0434

CIRCLE #136 ON READER SERVICE CARD



# The Great American Cross Country Road Race

ACTIVISION
Drawer 7288
Mountain View, CA 94039
(800) 227-9759
48K Disk \$24.95

#### by David Plotkin

The Great American Cross Country Road Race (or GACCRR) combines fast action with smooth control, superior graphics and realistic conditions, to produce a playable simulation/arcade game.

The object of GACCRR is to race from one of several cities on the West Coast to one of a selection of East Coast cities. You have many routes to choose from, say San Francisco to Washington or Los Angeles to New York, as well as a U.S. grand tour. At the beginning of each game, you select the route and what time of day to start. You race against a field of competing drivers, who differ for each of the routes. If you complete the race ranking in the top ten, you may save the race results to disk.

Once you've charted your overall course, you select how you want to travel. A map of the U.S. appears at the beginning of the race and every time you enter a city. Use the joystick to choose the next city on your route. Weather conditions are also shown on this map, so you can try to avoid snow, fog and other poor weather. You must try to reach the next city before the time is up on your clock. When time runs out, the game is over. If you complete one segment with time left, however, your extra time is added to the clock for the following segments.

Your view of the road is from above and behind your car, which steers right and left using the joystick. You also shift gears, accelerate and slow down via joystick. Shifting gears can be little tricky: do it too soon and the car won't accelerate; do it too late and you'll overrey, which can cause your engine to blow up. Luckily, the sound of your engine and the dashboard's tachometer will help you get the hang of shifting gears. Also present on the dashboard are

a fuel gauge, speedometer, odometer (this actually measures miles to the next city) and a radar warning indicator. The radar warning will give you advance notice of speed traps, so you can either slow down or try to outrun the cops. Getting caught costs you a thirty-second penalty and cuts your speed to zero.

Your primary task in GACCRR is to maneuver your car down the animated road, speeding up and slowing down as necessary, steering as the road bends and avoiding other cars. While hitting another car doesn't destroy you, it does cause you to skid to the edge of the road and come to a halt. Considerable time is lost in getting back up to speed, so a more moderate rate with fewer crashes is a wiser strategy.

Peroidically, you'll need to stop for gas. You receive warning of approaching gas pumps, and to fill up, you'll have to slow down, pull to the side of the road at the pump and wait while the tank is filled. Obviously, you'll lose a lot of ground while doing this, but that's preferable to running out of gas, which will cause you to pound the joystick button, to "push" the car to the next pump.

Weather conditions make a tremendous difference. Driving in fog keeps you from seeing approaching cars till they're almost upon you, while icy roads cause a marked loss of steering response.

Some excellent touches are included in GACCRR, which put it a cut above average. The first: a lot of attention is paid to realism. Roads become more crowded as you approach the East Coast and as you enter each city. It's a good idea to try to make your best time across the long open stretches of the Midwest. The number of cars goes down during the night sequences and during foggy conditions, as the more prudent drivers stay home.

The detailed graphics also lend a nice

touch. Smooth scrolling of the scenery in the distance, and well-done sunrises and sunsets, all contribute to realism. The best effect, however, occurs as a city rises from the horizon upon your approach. Not only does the look of the city depend on weather conditions, but the cities themselves are different: the Statue of Liberty is clearly visible in New York; the Capitol buildings can be seen on your approach to Washington; St. Louis even has its arch!

My complaints with **GACCRR** are minor. Its instructions are fairly sketchy, especially those concerning exactly what's saved when you save a field of race results. Waiting for thirty seconds with the siren wailing, when you're caught in a speed trap, is annoying. It might have been better to simply subtract the time penalty from the clock. Also, the long introduction means waiting quite a few minutes before you can get down to business and play the game. And it would be nice to be able to bypass the Activision title screen and the game's opening screens. I do recommend a good quality joystick (I use a WICO); shifting and braking can be pretty tough on your stick in the heat of the race.

In all, the Great American Cross Country Road Race is a lot fun to play; I highly recommend it. Be prepared to spend fifteen minutes or so for each race. . . It is not a quickly played game. But then, most of us tired of this class of game long ago. So, if you're a road-racing buff, or just want to get the thrills without the risk, this is the game for you.

David Plotkin is a Chevron U.S.A. Project Engineer, with a Master's in Chemical Engineering. He got his Atari in April 1980, and is primarily interested in programming and game design, and in word processing. His work has been seen here and in Antic. COMPUTE! and Softside.



# An introduction to the Vertical Blank Interrupt

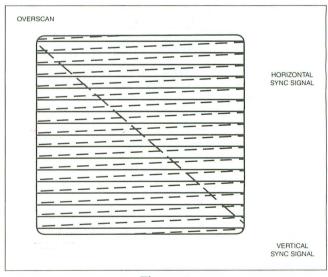
#### by Allan E. Moose and Marian J. Lorenz

Most of the sound and graphics features of the Atari personal computers are, to some degree, accessible from BASIC. Yet, often, the most satisfactory implementation of sound or graphics comes through the use of machine language routines. For example, you can use BASIC to play music. But if you want to play music and simultaneously have action on-screen, you'll need to use a machine language routine that runs during the vertical blank.

The vertical blank routines of the Atari operating system (the OS) are one of the most powerful and versatile features of these computers. However, taking advantage of this feature requires some knowledge of what goes on during the TV vertical blank and of machine language. In this series of articles, we'll discuss how to make use of the vertical blank for page flipping, scrolling and music. In the course of discussion, we'll present a number of useful machine language utilities you may want to incorporate into programs. This time, we'll focus on the vertical blank process and give an example of its use with a page-flipping program.

#### Basic concepts.

Picture Generation: The TV's electron beam creates an image 60 times a second, by starting at the top left-hand corner of the TV and sweeping across the screen. When the beam reaches the right-hand side of the screen, it is turned off, returned to the left and concurrently moved down a line. This tracing is repeated 262 times, until the beam reaches the bottom of the screen. There, it is turned off and returned to the top left-hand corner.



 $\begin{array}{c} \textbf{Figure 1.} \\ \textbf{A representation of TV scanning.} \end{array}$ 

Vertical Blank: The period of time during which the electron beam is turned off and returned to the top left screen corner is known as the vertical blank (VB). The VB is so short—1400 microseconds—that it's imperceptible to the human eye. However, to the CPU, the VB is a long time. . .time enough to carry out housekeeping chores and run a user's machine language program.

Non-Maskable Interrupts (NMIs): The computer hardware responsible for creating a picture on the screen also produces a vertical blank synchronization pulse, used to generate an interrupt signal to the CPU. Non-maskable interrupts cannot be disabled by the 6502 processor. There are three NMIs in the Atari system: (1) display list interrupts (DLIs), (2) vertical blank interrupts (VBIs), and (3) resets. DLIs and VBIs can be disabled by ANTIC through the NMIEN (Non-Maskable Interrupt ENable) register at location 54286.

Vector: Machine language programs often perform jumps to subroutines. Just as a BASIC GOTO must have a target address specified, a machine language JSR (Jump to Sub-Routine) must either specify the address, or where to find the address, of the subroutine. When the address of the subroutine is stored in a particular memory location, that memory location is called a pointer or a vector. For example, memory locations 546 and 547 store the starting address of the OS's immediate VBI routine. Thus, 546 and 547 are called the Vector to Vertical BLank Immediate (VVBLKI).

#### The process.

There are three ways in which a programmer can link a machine language routine into the OS vertical blank process. To find out what they are, let's look at what the OS does during the vertical blak.

When the CPU receives an interrupt signal, the OS tests

to see if the interrupt is a DLI, reset or VBI. Assuming it's a VBI, we see from the flowchart (see Figure 2) that the system jumps to the location pointed to by VVBLKI (546,547). Normally this is the vertical blank immediate routine at 58463 (Stage 1). This is the first place you can insert your own machine language routine by "stealing the vector."

What this means is that the starting address of an alternate routine can be placed in 546,547. Depending on the intent, the alternate routine should end with a JMP to 58463, or to XITVBL (eXIT Vertical BLank). During the immediate VB routine, the OS increments the real-time clock, decrements system timer one and performs color attracting.

Once this is done, memory location 66 (CRITIC) is checked. If a time critical code section is being executed, CRITIC will be a value other than 0, and the program jumps to XITVBL. If the code is not critical, then Stage 2 is processed. During Stage 2, the following tasks are carried out: (1) system timers are decremented; (2) color registers are updated; (3) graphics registers such as CHBASE, PRIOR, CHACTL and DMACTL are updated; (4) keyboard utilities are processed; and (5) game controller data is read from hardware to RAM.

#### SOUTHERN SOFTWARE

### 205-956-0986

CALL OR WRITE FOR FREE CATALOG

SOFTWARE 30% OFF LIST PRICE OVER 2000 TITLES INCLUDED CALL FOR PRICING

PRICES LISTED FOR MAIL ORDER ONLY - ADD 10% ON PHONE ORDERS

SOFTWARE TITLES NOT LISTED		SOFTWARE RUBER STAMP		HARDWARE	
TITLES NOT LISTED	CALL	RUBER STAMP	19.95	PRINTERS ALL BRAN	DS CALL
3-D HELECOPTER	29.97	SILENT SERVICE	20.97	1CD M. I. O. 1 MEG	
3-D HELECOPTER ACRO JET ACTION CART ATARI WRITER + BASIC XE BASIC XL	20.97	SPARTA DOS CONST			159.95
ACTION CART	49.95	ST COMPILERS ST COPY ST TALK SUMMER GAMES TIMELINK TOP GUNNER TYPESETTER TYPESETTER TYPESETTER	CALL	LIGHT PEN	49.95
ATARI WRITER +	24.95	ST COPY	29.95	MODEM/PRINT CABLE	15.00
BASIC XE	49.95	ST TALK	12.00	NEWELL 256K U.G.	34.95
BASIC XL	39.95	SUMMER GAMES	24.00	NUMERIC KEYPAD	39.95
BEACH HEAD II	20.97	TIMELINK	29.97	NUMERIC KEYPAD OMNIVIEW XL/XE P.R. CONNECTION R-TIME CARTRIDGE	49.95
COMPULSIVE COPIER	29.95	TOP GUNNER	17.97	P.R. CONNECTION	59.95
COMPUTER GORMET	24.95	TYPESETTER	22.95	R-TIME CARTRIDGE	49.95
COPY II ST	29.95	TYPESETTER ST	24.95	RAMBO XL UPGRADE	29.95
DISKWIZ II	24.95	ULTIMA IV	35.97		279.95
EXPRESS LETTER	34.95	USAAF	35.97	RAMCHARGER 512K	179.95
COMPUTER GORMET COPY II ST DISKWIZ II EXPRESS LETTER GATO	25.97	VIP LITE	69.95	RAMCHARGER 512K RAMROD BOARD	34.95
		VIP PROFESSIONAL	99.95	RAMROD XL	59.95
H&D BASE	69.95	ULTIMA IV USAAF VIP LITE VIP PROFESSIONAL WARP SP DOS XL	24.95	SF 314 DISK DRIVE	
HALEY PROJECT	17.97		24 97	SF 354 DISK DRIVE	
H&D BASE HALEY PROJECT HAPPY ARCHIVER	32.95	WORLD GAMES WORLD KARATE CHAM	18 97	STAR PRINTERS	CALL
HOMEPAK	29.99	HONED KINDLIE ONA		STAR PRINTERS TOUCH TABLET	49.95
HAPPY ARCHIVER HOMEPAK KARATEKA LEADER BOARD MAC/65 ASS CART MAC/65 TOOL KIT MEGAFONT II MODULA-2 P.S. COMPANION PAGE DESIGNER PAPERCLIP PAGE DESIGNER PAFERCLIP PAGE DESIGNER PAFERCLIP PAGE DESIGNER PAFERCLIP PAGE DESIGNER PAGE DESIGNER PAGE DESIGNER PRINTINGOP PRINT	17.97	HARDWARE		U.S. DOUBLER UPRINT	34.95
LEADER BOARD	24.97	HARD DISK DRIVES	CALL	UPRINT	59.95
MAC/65 ASS CART	59.95	1027 LO PRINTER	99.95	UPRINT 64K	89.95
MAC/65 TOOL KIT	26.95	1040 ST		XL-EXPANDER	249.95
MEGAFONT II	19.95	1050 DISK DRIVE	124.95	UPRINT 64K XL-EXPANDER XL/XE BOS	49.95
MODULA-2	48.97	1050 W/HAPPY INST	200 05	XM 301 MODEM	39.95
P.S. COMPANION	20.97	128K RAMDISK 130 XE 520 ST SYSTEM 850 INTERFACE 8K OMNIMON	149.95		0,,,,
PAGE DESIGNER	19.95	130 XE	119.95	ATARI REPAIR	
PAPERCLIP	35.97	520 ST SYSTEM	CALL	1050 DISK DRIVE	69.95
PASCAL	59.95	850 INTERFACE	119.95	130 XE	79.95
POINT OF SALE	69.95	8K OMNIMON	39.95	520 DISK DRIVE	89.95
PRINTSHOP	26.97	AVATEX 1200 MODEM	CALL	520ST 800 XL	139.95
PRINTWIZ	24.95	CHIP/ARCHIVER 810	69.95	800 XL	49.95
PROLOG	69.95	EPROM BURNER	97.97	RSO INTERFACE	40 05
RACING DEST SET	19.99	EPROM BURNER EZ RAM 520	169.95	ATARI PRINTER	79.95
REGENT WORD	34.95	HAPPY 1050 ENHANC	129.95	ATARI PRINTER COLOR MONITOR	129.95
PROLOG RACING DEST SET REGENT WORD ROGUE	22.97	HAPPY 810 ENHANCE		MONO MONITOR POWER SUPPLY	89.95
RUBBER STAMP ST					

ADD \$5 FOR SHIPPING AND INSURANCE. MOST ORDERS SHIPPED SAME DAY. FOREIGN ORDERS WELCOME WITH SUFFICIENT POSTAGE INCLUDED. ALABAMA RESDENTS ADD 7% SALES TAX. ADD 6% FOR VISA. ADD \$5 FOR AIRMAIL ADD \$15 FOR OVERNIGHT SHIPMENT

#### SOUTHERN SOFTWARE 1879 RUFFNER ROAD BIRMINGHAM, AL 35210

CIRCLE #137 ON READER SERVICE CARD



Now you can finally use your ATARI home computer to conveniently create, store and recall programs that can be loaded into the X-10 POWERHOUSE to control lights, appliances and other devices hooked up to X-10 Control modules throughout your home.

The X-10 POWERHOUSE control system provides a new dimension in home security, safety and energy savings.

Each interface kit includes an X-10 POWER-HOUSE, a special ATARI interface adaptor and the Power Manager software disk. Works with all 8 bit Atari home computers with at least 48K of RAM.

Suggested List \$119.95 VISA/MC/COD Add \$3.50 for shipping.

Available at your local computer dealer or from Terrific Peripherals



17 St. Mary's Court Brookline, MA 02146 (617) 232-2317

Power Manager is a registered trademark of Terrific Corp. Atari is a registered trademark of Atari Corp. X-10 and Powerhouse are registered trademarks of X-10 Corporation.

CIRCLE #138 ON READER SERVICE CARD

Following the processing of the Stage 2 routine, the OS jumps to the location specified in 548,549. Normally, this vector points to XITVBL. However, this is the second place from which you can steal the vector and make it point to an alternate routine.

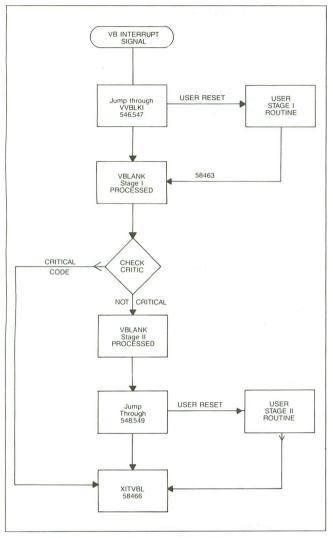


Figure 2. — Flowchart for VBI routine.

#### VBI procedures.

Besides the vector stealing mentioned above, the other two ways to link a subroutine to the VB are to use system timer 2, or to use one of the software timers. The use of timers to link the VB with a subroutine will be discussed in the scrolling and music portions of this series. For now, let's turn our attention to vector stealing.

Step 1: Decide whether your routine is to be executed in Stage 1 or Stage 2. General considerations that should enter into your decision are: (a) if your routine must be mixed with time critical I/O, use Stage 1; (b) if your routine reads from or writes to OS shadow registers, use Stage 2; and (c) if your routine uses more than 3000 machine cycles, use Stage 2.

Step 2: Make sure your routine ends with a jump to: (a) 58463 for a Stage 1 routine (this allows the OS to continue its normal VB routines); or (b) 58466 for a Stage 2 routine. This allows the CPU to exit from the VBI.

Step 3: Place the routine in memory. It may be stored in page 6, but keep in mind that cassette I/O may use the first 128 bytes of page 6.

Step 4: Initialize any timers or memory locations necessary for the implementation of your routine.

Step 5: Link your routine to the proper stage by a short machine language program that stores the routine's starting address at: (a) 546,547 for a Stage 1 routine; or (b) 548,549 for a Stage 2 routine.

The last step requires a little additional explanation. The vectors listed are 2-byte addresses. If you were to use BA-SIC POKE statements to reset these vectors, there is the potential for an interrupt to occur before both locations are updated. This would crash the system. Consequently, linking a user routine to the OS involves a call to either of the two machine language routines listed in Figure 3. These two programs make use of an OS subroutine called SETVBV (SET Vertical Blank Vectors), which will safely install the addresses in the proper locations.

	Routine to be	linked to Stage 1	
PLA	104		
LDY ADDRLO	160,ADDRLO	Load Y with Lo-Byte of your routine's start address	
LDX ADDRHI	162,ADDRHI	Load X with Hi-Byte of your routine's start address	
LDA #6	169,6	Load accumulator with the number 6	
JSR SETVBV	32,92,228	Jump to OS SETVBV routine	
RTS	96	Return from subroutine	
	Routine to be	linked to Stage 2	
PLA	104		
LDY ADDRLO	160,ADDRLO	Load Y with Lo-Byte of your routine's start address	
LDX ADDRHI	162,ADDRHI	Load X with Hi-Byte of your routine's start address	
LDA #7	169,7	Load accumulator with the number 7	
JSR SETVBV RTS	32,92,228 96	Jump to OS SETVBV routine Return from subroutine	

Figure 3. — VB linking routines.

#### Using the VBI.

Most home computers set aside a limited number of static blocks of RAM for screen memory. This is not the case with the Atari, where you can use any available section of RAM for screen memory. Flexibility of this nature allows for creative programming. It's this type of flexibility that permits page flipping.

The basis of page flipping is to reserve two or more sections of RAM for screen memory, and flip from one section to another by changing screen memory addresses in ANTIC's LMS instruction. The result is that, to the viewer, the screen display will appear to change instantaneously. You can flip whole screens or parts of screens, depending on where the LMS instruction is placed in the display list.

# An Introduction to the VB Interrupt continued

There are a few things to consider concerning page flipping:

(1) Every screen you draw uses memory, even when it's not being displayed.

(2) You probably won't use it with the map modes. For example, in graphics 8 with nearly 8K of RAM per screen, you can use up memory in a hurry! Consequently, page flipping is most often used with the more memory-efficient character modes. However, on the 130XE, this shouldn't be too much of a concern—there being an additional 64K allotted for the screen memory.

(3) Although page flipping is accessible through BASIC, the results are not too satisfactory. Because BASIC is not fast enough, unsightly flickering results. Therefore, transitions between screens occur more smoothly if the LMS address bytes are changed during the vertical blank.

The BASIC program (Listing 1) uses a vertical blank routine to flip the display back and forth between two different areas of screen memory every thirtieth vertical blank (every one-half second). This flipping back and forth between screens gives the appearance of a bunny popping out of a magician's hat. To accomplish this, you need to: (1) set up a reserved space; (2) clear out screen memory; (3) move and redefine the character set; (4) set up screen 1 (hat); (5) set up screen 2 (bunny); and (6) flip back and forth between screens.

#### Program variables.

EMPTY\$ — routine that clears out the area allocated for screen memory.

TRAN\$ — routine that moves the character set from ROM to RAM.

CHANGE\$ — routine that changes standard character set into a hat and a bunny.

HAT\$ — new characters.

VB\$ — this links the page flipping routine to the Stage 1 VB.

Clearing out screen memory, moving the character set and redefining the character set are all routine programming tasks that are most efficiently carried out with machine language subroutines. It is our preference to store these subroutines and the new character set as strings (see Lines 50-70), because this technique has several advantages. These are: (1) avoiding memory management problems—the problem is turned over to BASIC, which locates a safe place; and (2) the size of your routine is not limited, as it would be with page 6 storage.

#### Memory usage and program organization.

By lowering RAMTOP 8 pages (Line 130), we reserve more than enough space for the redefined character set and screen memory 2. Space for screen memory 1 is provided by the OS with the GRAPHICS 18 instruction (Line 140).

Lines 150 through 260 are devoted to using the machine language routines. In this section of the program, you'll see that page 0 locations 203 through 206 are utilized repeatedly to store addresses needed by the machine lan-

guage routines. Page 0 locations, which are used for various addressing modes, are at a premium in the Atari, because most of them are assigned to the OS or BASIC. However, locations 203 through 209 are free. If you hunt through a memory map, you'll find other locations (such as 251) that are used sparingly. Location 251 is the degree/radian flag, and if your program doesn't need trig functions, borrowing this location should not present any real problems.

The addresses for screen 1, screen 2 and ANTIC's display list must be available for the VB routine. These addresses are POKEd into memory locations 203 through 208 (Lines 280-360).

Finally, before reading the VB routine (shown in Figure 3) into page 6, it's necessary to put the displays into screen memory. There are two ways to do this. One is to POKE the character codes directly into memory. In general, this can be troublesome because it requires calculating the proper memory location for each character code.

The second way is to use OS procedures with PRINT #6; instructions. Note that when the redefined characters are printed into screen 2, memory locations 88 and 89 must be changed, so the OS will know where to store the character codes. Putting the displays in memory (Lines 410-770) before the page flipping routine is read into memory insures that there's something on the screen while BA-SIC reads in the machine language routines. Once this is completed, Line 910 links in the page flipping routine, which goes into action shortly thereafter.

Next month, we'll learn how to perform vertical and horizontal scrolling using VBIs.  $\blacksquare$ 

Allan Moose is an Associate Professor of Mathematics and Physics at Southampton College in New York. He's been using home computers for research and recreation for five years, and has co-authored a book on assembly programming for Atari computers with Marian Lorenz.

Marian Lorenz is in charge of the Central Islip Public School's preschool program for handicapped children. A twenty-six-year teacher, she's been interested in computers for about four years. She's also learning the ins and outs of the ST.

The two-letter checksum code preceding the line numbers here is *not* a part of the BASIC program. For further information, see the *BASIC Editor II*, in issue 47.

# Listing 1. BASIC listing.

NF 1 REM RABBIT-IN-A-HAT
FV 2 REM BY ALLAN MOOSE/MARIAN LORENZ
NF 3 REM 1985
KO 4 REM PAGE FLIPPING DURING THE
VK 10 REM \*\* VERTICAL BLANK \*\*
UN 20 REM \*\* DIM STRINGS THAT STORE ML \*\*
ZN 30 REM \*\* AND CHARACTER SET \*\*
BQ 40 DIM TRANS\$(20),CHANGE\$(14),EMPTY\$(1
8),VB\$(11),HAT\$(160)
MY 45 REM READ VALUES INTO STRINGS
NS 50 RESTORE 1000:FOR X=1 TO 20:READ A:T
RANS\$(X)=CHR\$(A):NEXT X:FOR X=1 TO 13:

READ A: CHANGE\$ (X) = CHR\$ (A) : NEXT X 60 FOR X=1 TO 18:READ A:EMPTY\$(X)=CHR\$
(A):NEXT X:FOR X=1 TO 11:READ A:VB\$(X) TG =CHR\$(A):NEXT X 78 FOR X=1 TO 168:READ A:HAT\$(X)=CHR\$(A):NEXT X HE 125 REM SET UP RESERVED SPACE AND CLEA 130 POKE 106, PEEK (106) -8 140 GRAPHICS 18: POKE 712, 192: POKE 752, PM 150 POKE 203,0:POKE 204,PEEK(106) 160 EMPTY=USR(ADR(EMPTY\$)) UΩ 170 REM MOVE CHARACTER SET/REDEFINE CH YB ARACTER SET 180 POKE 205,0:POKE 206,224 185 POKE 203,0:POKE 204,PEEK(106) 190 MOVE=USR(ADR(TRANS\$)) RK MI WF 200 Q=ADR (HAT\$) MI XR 210 HIQ=INT(Q/256) ÜВ LOQ=Q-HIQ\*256 220 POKE 205,LOQ:POKE 206,HIQ POKE 203,24:POKE 204,PEEK(106) CHANGE=USR(ADR(CHANGE\$)) 230 240 D1 JD 250 260 POKE 756, PEEK (106) AH 280 REM FIND AND STORE ADDRESS OF SCRE HK EN 1 Q=256\*PEEK (561) +PEEK (560) CI 285 POKE 203, PEEK (Q+4): POKE 204, PEEK (Q 290 TB 451 REM\_STORE\_ADDRESS OF SCREEN 2 300 POKE 205,0:POKE 206,PEEK(106)+4 REM STORE ADDRESS OF DISPLAY LIST uI 310 05 320 350 POKE 207, PEEK (560) : POKE 208, PEEK (5 FP 61) REM PUT HAT IN MEMORY OF SCREEN 1 UF 400 410 POSITION 5,6:PRINT #6;"578"
420 POSITION 6,7:PRINT #6;"58"
430 POSITION 6,8:PRINT #6;"58"
440 POSITION 4,10:PRINT #6;"41 YE AB REM PUT RABBIT IN MEMORY OF SCREEN 710 715 POKE 88,0:POKE 89,PEEK(106)+4
720 POSITION 7,2:PRINT #6;"+,"
725 POSITION 7,3:PRINT #6;"-." UD 6,4:PRINT #6;"/01" 6,5:PRINT #6;"234" JN 730 POSITION 735 POSITION POSITION 5,6:PRINT #6; #5)6'"
POSITION 6,7:PRINT #6; "0'8"
POSITION 6,8:PRINT #6; "0'8" 740 750 POSITION AK 760 BC POSITION 3,10:PRINT #6;"IT IS MAGE OF 770 C ! ... 800 REM LOAD IN THE VERTICAL BLANK PAG E FLIPPING ROUTINE OQ 810 RESTORE 840:FOR I=0 TO 59:READ ML 820 POKE 1536+I,ML 830 NEXT I ĞĒ 839 NEXT I
839 REM DATA FOR VBI ROUTINE
840 DATA 166,209,202,240,5,134,209,76,
98,228,162,30,134,209,166,251,224,1,24
0,18,169,1,133,251,160,4
860 DATA 165,203,145,207,200,165,204,1
45,207,76,98,228,162,30,134,209,162,0,
134,251,160,4,165
870 DATA 205.145,207,200,165,206,145,2 PE AQ AB 870 DATA 205,145,207,200,165,206,145,2 TB 07,76,98,228 880 REM INITIALIZE COUNT 890 POKE 209,2 900 REM INVOKE FLIPPING BY LINKING IN THE ROUTINE 114 VBSTSRT=USR(ADR(VB\$)) 910 920 GOTO 920 999 REM DATA FOR TRANS\$
1000 DATA 104,162,4,160,0,177,205,145,
203,200,208,249,230,206,230,204,202,20 XY 8,242,96 1009 REM DATA FOR CHANGES UN 1010 DATA 104,160,0,177,205,145,203,20

### **ULTIMATE STORAGE**

Organize your **ANALOG Computing** library with sturdy, custom-made binders and files in deep blue leatherette with embossed silver lettering, labels included. One binder or box file holds 12 issues (1 year).



The ANALOG Computing binder opens flat. Priced at only \$9.95 each—3 binders for \$27.95 or 6 binders for \$52.95, postage paid.

The ANALOG Computing file is compact, with easy access. Only \$7.95 each—3 files for \$21.95 or 6 files for \$39.95, postage paid.

I enclose my check/money	order in the a	amount of \$_	
Send me: ANALO	OG files	_ ANALOG	oinders.
PLEASE PRINT.			
Name:			
Address:	0.25		
City:	State:	Zip:	
Mail to: Jesse	Jones Indi	ustries	
DEPT. ACOM, 499 Ea	st Erie Ave., P	hiladelphia, F	A 19134
Call Toll Free 1-80		7 days, 24 h	ours
	00-972-5858 —	7 da	
Satisfaction	guaranteed or mon	ey refunded.	

# USED COMPUTER PRODUCTS

"EXPOSURE TO OVER 250,000 ATARI® USERS"

PRINTERS • INTERFACES
• DISK DRIVES • MODEMS • MONITORS
• COMPUTERS and much more!

To **BUY** or **SELL** used computer products or for information, contact:



#### COMPUTER REPEATS, INC.



646 Quince Circle Boulder, CO 80302 (303) 939-8144

OPEN 7 days, 10-10 Pacific Time

# An Introduction to the VB Interrupt continued

### Assembly Language Program Bunny-In-A-Hat


Register	Use:	Count:	209	- used	to co	ount	off	VB'S	as	they	
				occur						_	
		Screen	1 ad	dress:	203(	Lo-By	te),	204	Hi-	Byte)	
		Screen	2 ad	dress:	205(	Lo-By	te),	206	Hi-	Byte)	
		Display							(Hi	-Byte)	
		Flag: :	251 -	keeps	traci	k of	scre	ens			

	MNEMONIC	DATA	COMMENT
	LDX COUNT DEX BEQ STX COUNT JMP XITVBL LDX #30 STX COUNT	166,209 202 240,5 134,209 76,98,228 162,30 134,209	Get count value Subtract 1 Test if zero. Yes then flip Not zero then store new count and exit vertical blank Reset count
	LDX FLAG CPX #1 BEQ OTHER	166,251 224,1 240,18	Load flag and test to see Which screen we're showing If flag = 1 then flip screen 1 to screen 2
	LDA #1 STA FLAG	169,1 133,251	If flag was 0 reset it to 1
	LDY #4 LDA SCN1LO STA (207),Y INY	160,4 165,203 145,207 200	Load Y with offset we're on scr 2 so get scn 1 addr Lo-Byte and store it in LMS instruction Increment offset
	LDA SCN1HI STA (207),Y JMP XITUBL	165,204 145,207 76,98,228	Get screen 1 address Hi-Byte and store it in LMS instruction Exit the vertical blank
OTHER	LDX #30 STX COUNT	162,30 134,209	Reset count
	LDX #0 STX FLAG	162 0 134,251	Reset flag for next pass through
	LDY #4 LDA SCN2LO STA (207),Y INY	160,4 165,205 145,207 200	Load Y with offset Get SCN2 address Lo-Byte and store in LMS instruction Increment offset
	LDA SCN2HI STA (207),Y JMP XITVBL	165,206 145,207 78,98,228	Get 5CN2 address Hi-Byte and store in LMS instruction Exit the vertical blank

Table 1.







# System Rerun Button

Childproof Atari programs by turning RESET into RERUN.

# by C.F. Fogarty III

Did you ever write a BASIC program for a small child, only to discover that he or she had a special knack for finding the SYSTEM RESET button? And all of your beautiful graphics and colorful sound effects came screeching to a halt? Did you ever wish for a simple routine to eliminate this problem? Well, here it is!

### Overriding System Reset.

There's no way to ignore the SYSTEM RESET key, short of disconnecting it from your keyboard. To compound the problem, most of the reset process takes place before you can even get at it. There is, however, a vector called DOSI-NI, which you can change to point to a new routine. That's where The System Rerun Button takes over.

System Rerun "steals" DOSINI and another vector called DOSVEC. DOSVEC is used when you issue the DOS command from BASIC, and is closely related to DOSINI.

By "stealing" these two vectors, it's possible to "trap" SYSTEM RESET and add a short machine language routine before returning to BASIC.

# How it works.

The program is started by the X=USR(A+256\*B) from Line 9 of the BASIC program. When this statement is executed, System Rerun steals DOSINI and DOSVEC, and saves them for later reference. Then, it points DOSINI to the new entry point for **System Rerun** and sets up DOS-VEC to handle a DOS call from BASIC.

System Rerun only steals these vectors once, during the initial USR call. It modifies its own code with these values,

using the same locations your own DOS uses. Therefore, it will work with a variety of system configurations and different brands of DOS. I've tested it with DOS 2.0S, DOS XL, Mach-DOS and DOS 3.0. It should work just as well with any DOS that follows these same steps during initiali-

System Rerun actually performs the entire SYSTEM RE-SET, then adds two changes before returning to BASIC. First, it prints GOTO 10 on the TV screen, and, second, it starts the "dynamic cursor mode" by POKEing 842,13. Then, when BASIC takes control, it acts as if you typed in GOTO 10 and pressed RETURN. Don't forget to POKE 842,12 on Line 10, to deactivate the "dynamic cursor," or you'll never regain control of your computer.

Those of you with OS B (or later) ROMs, can add POKE 566,215:POKE 567,6 to Line 10, to disable the BREAK key. This points BRKKY (the BREAK key interrupt vector) to a PLA, RTI sequence included in System Rerun, which will effectively disable its function.

Once System Rerun takes over, the only way to get out of a BASIC program is to call DOS under program control. Remember, once running, you can't stop the program to type in direct commands. Probably the best way to set up an exit to DOS is with a console-key/CTRL-key/regularkey keystroke combination. (i.e., IF PEEK(53279)=6 AND KEYPRESS=4 THEN DOS).

Thus, to exit to DOS, you would simultaneously press START, CTRL and the letter D. Sooner or later, little fingers will even find that combination, so, if you don't mind shutting off the computer, just omit any reference to DOS!

One note of caution: if you don't disable the BREAK key,



don't type RUN more than once. SYSTEM RESET will "steal" its own location from DOSINI and lock up your computer. If you want to rerun the program, just press the System Rerun Button!

### Notes and conjecture.

It seems to me that **System Rerun** could easily be adapted for use with other programming languages. Most of the process is controlled by DOS, rather than by the language, so there are only two things to be changed.

First, alter the information in GOTO10 and the corresponding buffer length:

# GOTO10 .BYTE "K+++GOTO 10+++" BUFRLEN=14

Change the GOTO 10 to the RUN or GOTO command for the language you're using, but don't delete the arrows (for positioning the cursor). Next, count the number of bytes (characters) and set BUFRLEN to that number.

Second, change the address where you assemble System Rerun:

### **\*=\$0680**

Assemble **System Rerun** in a safe area of RAM. Page 6 in BASIC is not affected by SYSTEM RESET. You'll need a similar area available to the language you're using. A good memory map will give you this information.

C.F. Fogarty is a full-time software programmer with Aetna Life & Casualty, EBD and Vice President of Compu-Concepts Consulting in East Hartford, Connecticut.

The two-letter checksum code preceding the line numbers here is *not* a part of the BASIC program. For further information, see the *BASIC Editor II*, in issue 47.

# Listing 1. BASIC listing.

```
DU 0 REM The SYSTEM RERUN BUTTON.

HF 1 REM By : C.F.Fogarty III

ZO 2 REM FOR: ANALOG Magazine.

JK 4 DATA 128,6,230,6,104,165,10,141,213,6,165,11,141,214,6,165,12,141,158,6,16

5,13,141,159,6,169,149,133,12,169,6

IF 5 DATA 133,13,33,264,21,169,202,133,10,169,6,133,11,162,0,169,8,141,66,3,169,217,141,68,3,169,6,141,69,3,169,14

DB 6 DATA 141,72,3,142,73,3,32,86,228,169,13,141,74,3,96,173,158,6,133,12,173,1

59,6,133,13,76,159,23,104,64

UA 7 DATA 125,29,29,29,71,79,84,79,32,49,48,28,28,28

JD 8 READ A,B,C,D:FOR X=A+256*B TO C+256*D:READ C:POKE X,C:NEXT X

P X=USR(A+256*B)

KZ 10 POKE 842,12:POKE 566,215:POKE 567,6

:CLR

EZ 20 ? "K":LIST 0,3

US 30 ? :? :? :? "BYSTEM RESET and IBREAK OF COMMAN SERVICE O
```


E #1:DOS TS 90 GOTO 70 NG 100 REM You only need lines 4-10 in yo ur own program(s).

# Listing 2. Assembly listing.

```
0100 ; SYSTEM RERUN
      ;By: C.F.Fogarty III
0110
0130
      ; Version: 1.0
0150
0420
            *= $0680
0430
0440
      DOSVEC = $0A
                            ;DOS Adr. from
0445
                            BASIC
0450
      DOSINI = $0C
                            ;Disk Boot Init.
0455
                            address
0460
0470
      iccom =
                $0342
                            ; IOCBØ
                $0344
0480
      ICBAL
0490
      ICBAH =
                 $0345
0500
      ICBLL =
                 $0348
                 $0349
0510
      POKE842 = $034A
0520
0530
0540
      CIOV =
                 $E456
                            :Central I/O
0550
      WRITE = $08
                            ;ICCOM Write Cmd
0560
0570
      BUFRLEN = 14
                            ;Length of GOT010
0580
0590
            PLA
      Steal DOSVEC and DOSINI then...
0600
0610
0620
0630
            LDA DOSVEC
0640
            STA VECDOS
           LDA DOSVEC+1
STA VECDOS+1
0650
0660
0670
0680
            LDA DOSINI
            STA DOS
0690
            LDA DOSINI+1
0700
0710
            STA DOS+1
0720
0730
      ; Point them to this routine.
0740
0750 ÉNTRY LDA #ENTRY&255
0760 STA DOSINI
0770 LDA #ENTRY/256
0770
0780
            STA DOSINI+1
0790
      Continue initialization process; and reload the "D:" device; to the Handler Table.
0800
0805
0810
      This is where the stolen DOSINI
0820
      ;would normally go.
0825
0830
0840 .BYTE $20
0850 DOS .WORD $1540
                           ; JSR DOS
0860
      Then reset the address to JMP; to when DOS is called from BASIC. This allows you to ex; BASIC to DOS.
0870
0875
0880
                 This allows you to exit
0885
      Otherwise, you would have shut off the computer to
0890
0895
      get out of the BASIC program; that is running.
0900
0905
0910
0920
           LDA #DVECTR&255
0930
           STA DOSVEC
0940
           LDA #DVECTR/256
0950
           STA DOSVEC+1
0960
```

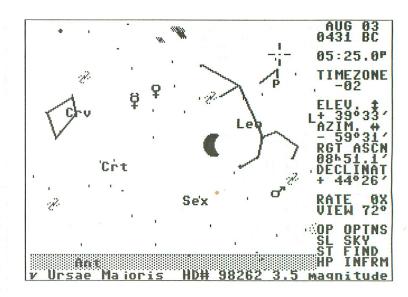
```
0970 ;Now Clear the screen,
      ;Move the cursor down 3 lines,
;Write "GOTO 10" to the screen,
0990
1000
      ; Move the cursor up 3 lines...
1010
            LDX #0
1020
1030
           LDA #WRITE
            STA ICCOM
1040
           LDA #G0T010&255
1050
1060
            STA
                ICBAL
1979
            LDA #G0T010/256
1080
            STA
                ICBAH
1090
           LDA #BUFRLEN
                ICBLL
ICBLH
1100
            STA
1110
            STX
1120
            JSR CIOV
1130
     ;...start the dynamic cursor...
1140
1150
           LDA #13
STA POKE842
1160
1170
1180
      ;...and return control to BASIC.
1198
1200
1210
           RT5
1220
      Control goes here when DOS is called from BASIC.
It resets the pointers to DOS and allows you to exit from
1230
1235
1240
1250
      BASIC.
1255
```

```
1260 ;
1270 DVECTR LDA DOS
             STA DOSINI
LDA DOS+1
1280
1298
1300
             STA DOSINI+1
1310
       Now JMP to where DOSVEC should
have gone if it wasn't stolen.
and DOS will take control.
1320
1325
1330
1340
       .BYTE $4C ; JMP DOSVEC VECDOS .WORD $179F
1350
1360
1370
1380
        POKE 566, BREAK $255 and POKE
       ;567,BREAK/256 then,
;Control goes here when [BREAK]
1385
1390
       ; is pressed.
1395
       ;These 2 commands disable the
;[BREAK] key for 05 'B' ROMS.
1400
1405
1410
      BREAK PLA
RTI
1420
1430
1440
       The information that you print
1445
       ;to the screen follows:
            10 .BYTE "¼+++GOTO 10+++"
1450
      GOTO10
1460
1470
```



We ship UPS COD, Prepaid or MC/Visa. Add shipping (minimum \$5.)

# **Atari Planetarium**



ATARI CORP. 1265 Borregas Avenue Sunnyvale, CA 94086 \$24.95

### by Bruce Frumker

Another magazine's recent review of Atari Planetarium stated that "Planetarium, though fun, has a somewhat limited appeal. It is probably most useful for amateur astronomers." From my experience with this program, I can emphatically say that's not true! In fact, I feel this wonderful new release from Atari will delight and inform anyone who has looked at the sky and wondered, "what am I looking at?" This program succeeds at both informing and stimulating a sense of wonder—a desire to experiment with the sky.

That's the power Atari Planetarium puts in your hands. On-screen, you're presented with a planetarium that can take you from 9999 B.C. to 9999 A.D. You may look at any part of the sky, from any place on Earth, at whatever time you choose. Planetarium depicts our solar system—planets, the Sun and our moon. It shows the location of over 1200 stars, in different sizes to suggest apparent brightness.

All 88 constellations are displayed, and 14 of the most important are portrayed with lines connecting the stars (if you so choose). More than 300 deep-sky objects (distant nebulae, galaxies and clusters outside our own galaxy) are also available. The

1985-86 appearance of Halley's Comet is also available.

The terms available and if you so choose are important here. Atari Planetarium lets you choose just what you want to see on the screen, and in what way. This is a most accommodating program.

One of the best things about Planetarium is its 115-page Owner's Manual. This is very helpful in telling you how to access and use all the features of the program. There's even a quick reference command-key table. Next, the manual gives a basic description of what's happening in the sky; it teaches what's moving where, and why. This "Guided Tour of the Universe" explains the sky and helps you learn by performing various experiments on the screen to let you see the results. This is a far better way to learn than by trying to visualize from a written description.

This on-screen experimental approach for new concepts is carried into the next section of the Owner's Manual, "Astronomy." Here, you get to view eclipses as they occur (not only do you see the Sun being covered, but the sky darkens, too). Learn about precession (our present North Star, Polaris, was not always the "North" Star), by actually going back in time and looking at an ancient sky.

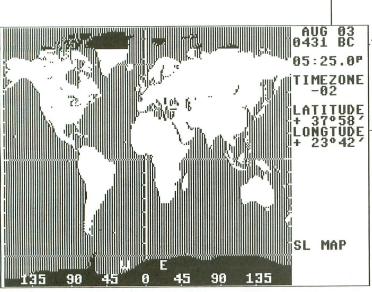
My favorite part of the Owner's Manual

is this historic view. You can watch the solar eclipse reported by the Greek historian Thucydides, on August 3, 431 B.C., from Athens. You're able to look up a shaft in the Great Pyramid in 2700 B.C. and see the North Star. With a joystick, you can move over any object in the sky and get an onscreen description. You'll discover that the North Star seen through the shaft in the Great Pyramid was Thuban, not Polaris as it is today. This on-screen description can identify all displayed objects with names and astronomical catalog numbers. The description includes brief data on distance, size and object classification.

If you'd like a printout of your screen, Epson and Atari XMM801 printers are directly supported. I found my Gemini Star SG-10 worked perfectly with the XMM801 setting.

Atari Planetarium has many more capabilities. You can display the sky as your eyes see it, or, instead, show a conventional astronomical sky chart. The "slices" of sky you view can be changed from a viewing angle of 72° to 9°. Under the "higher magnification" of the 9° setting, more detail may be resolved (separation of double stars will show). You can look at the sky frozen in time, or moving. The speed of motion can be from 1x (as the sky appears in real time) to 64× faster or slower. You





UMA

Dra

-02

ELEU. \$
+ 37°58'
AZIM. \$
+ 00°00'
RGT ASCN
19524.9'
DECLINAT
+ 90°00'
RATE 0X
VIEW 72°
Ce OP OPTNS
SL CHART
ST FIND
HP INFRM
North Celestial Pole... (use RETURN)

05:25.0P

can use the 64x faster setting to speed up events you'd like to see quickly or study (run eclipses at this speed). You could have Planetarium running at the 1x speed near where you're watching the sky with either the naked eye, binoculars or a telescope. The sky on your screen will change at just about the same rate as the real sky, and you can keep track of what happens. The Atari Planetarium recalculates positions, then it is smooth as a real planetarium, but it does cost \$50,000 to \$5,000,000 less—and a real planetarium won't fit in your home.

You can have **Planetarium** find any object or constellation for you and place it in the center of the screen. You can have it track that object or constellation across the sky, through time. You can look directly north, south, east or west, or, with the joystick, change your point of view to anywhere else. You can look overhead, down to the clearly shown horizon, then you can continue looking down through a transparent Earth.

The location on Earth from which you're stargazing can be changed in the "map mode." Here, you can set longitude and latitude from the manual's table, or move a cross hair over a map of the world. The "set mode" lets you set date and time of observation. Atari Planetarium automati-

cally makes the appropriate conversions for Julian and Gregorian calendar dates. However, you can override the conversion, if you desire.

The excellent manual concludes with technical notes for those users with a greater background in astronomy. Here, Atari Planetarium accuracy is discussed, along with screen updating intervals and the size exaggeration factor in the display.

The only problem with **Planetarium** is that it requires an Atari XL or XE computer and, also, a 1050 disk drive. If you've done any "funny" modifications to your drive or computer, you may not be able to run the **Planetarium**. Be aware of this before you buy.

Instead of going on, let me urge you to try out Atari Planetarium. If you notice a bright star in the sky and want to know what it is, just set up the date, time and location, and find out what you were seeing. Was it really a star (and if so, which one), or Jupiter, or what?

If you want to "play" with the sky, to see if you can visualize why planets go into retrograde motion now and then, just set up the **Atari Planetarium** and follow the planets. This is what's so wonderful about the program: it encourages you to explore and discover, to play and learn. Amateur astronomers will love **Atari Planetarium** 

(so do several professionals I know), and they'll want to set it up next to their telescopes.

But I think Atari Planetarium offers a special joy to those who've looked up and wondered—with no way to really find out what they were seeing. Now, not only can they find out, but they can learn, as well. This is a truly splendid program.

Bruce Frumker, President of Atari Computer Enthusiasts of Cleveland, authored *Memory Match* for APX and has had programs published in COMPUTE! and Creative Computing, as well as book reviews in InfoWorld. Professionally, he works at the Cleveland Museum of Natural History, where he's been developing an interactive laser video disk exhibit, which is driven by an Atari 130XE.



# **MicroNet**

SUPRA CORPORATION 1133 Commercial Way Albany, OR 97321 (503) 967-9075 \$199.95

# by Matthew J.W. Ratcliff

**MicroNet** is a hardware device from the Supra Corporation, which "networks up to eight Atari computers," allowing multiple computers to share a common set of peripherals.

To test MicroNet, I threw a computer party, asking several friends to come over with computers, monitors and serial I/O cables. I removed the I/O cable from my 130XE and connected it to the rear of MicroNet. Then we each took one of the other eight I/O ports for our computer and monitor. We took turns booting our machines with different programs and DOSs, with no problems—at first. The fun began when more than one person attempted to access a peripheral at the same time, as you'll see below.

MicroNet comes with a modified Atari DOS 2.5. It is designed to automatically retry I/O operations after a timeout error 138. The idea here is that a computer might have the serial bus tied up talking to a disk drive, for example, while another computer is "on hold," waiting for disk access. Under normal conditions, the second computer would get a timeout error.

This is misleading, however. Although not advertised or mentioned in the meager documentation, you immediately get the impression that **MicroNet** automatically handles "contention" problems for the disk, printer and other peripherals. Wrong! MicroNet serves one very elementary purpose; it acts as a "bus splitter," isolating multiple computers from one another. This allows them to talk to the same set of peripherals.

MicroNet's most sophisticated networking "feature" is to deny serial bus access to a computer if another is using it. MicroNet does not keep track of open and closed files. This is where the real danger lies.

For example, say computer 1 opens file D1:DAN for writing a file to disk. A little later, computer 2 opens file D1:JIM for reading. During any file I/O, there's always a short pause between the record (sector) transfers (for disk head positioning and memory buffering). During this brief "dead time" between writing records for computer 1, computer 2 gains control of the drive and repositions the disk head to read its file. Just then, computer 1 comes along to write the next record, assuming the disk head to be where it left it. Then D1:DAN's write process clobbers D1:JIM. One—or both—computers may lock up (a BREAK sometimes recovers here), and a disk file may be wiped out, as well.

MicroNet functions as advertised, since it doesn't promise to do anything beyond allowing multiple computers to share the same peripherals, but handshaking must be used in the literal sense. Before using the disk or printer, you must be certain no one else is doing any I/O.

It seems that **MicroNet** was designed primarily for the 130XE. Each user boots his or her system in turn, moving all work files to the RAMdisk, where all subsequent work is done. Since this is completely internal to each computer, no serial bus contention problems will occur. At the end of a computing session, each user would take turns copying files from the RAMdisk to a floppy. A similar round-robin process would be needed for printer use. A printer buffer would minimize wait time here.

MicroNet would work nicely for a "game night" at the local user group meeting. It would also work well for the 130XE scenario mentioned above. However, this box does not truly network eight Ataris (as is stated in the documentation), but allows them to take turns using common peripherals. It is up to the human interface to make it work successfully.

The author thanks Supra for the loan of *MicroNet* for review, and Dave, Jim, Dan, Terry and the rest of the gang for hardware and their assistance in the testing of this product.



# by Karl E. Wiegers

We've spent three months on a sojourn into the realm of player/missile graphics, the heart of Atari animation. The crux of the matter was to overlay bit patterns in some section of memory (the players) on top of a background display of the usual screen graphics in some other part of memory (the playfield). By manipulating the player RAM independently of the playfield RAM, we could make objects move around the screen.

So far, **Boot Camp** has limited its playfield displays to the sort of things you can make by using the POSITION/PRINT and PLOT/DRAWTO commands in BASIC, or their assembly language equivalents. But the Atari has another graphics trick lurking up its silicon sleeve, the ability to redesign characters printed on the screen. You say you don't need a capital Q in your program, but you sure would like a little happy face? No problem. You may be familiar with the method in BASIC, and this month you'll learn how to do it in assembly language.

So, get ready to explore the powerful techniques of character set manipulations. Along the way, we'll add yet another item to your input/output toolbox. This is the ability to read data files from disk into whatever part of memory you want, using the sequential (as opposed to random, or direct) access method. Now, let's get started with our usual tutorial...

### Character set fundamentals.

You don't need a lot of computer expertise to recognize a character on the monitor screen when you see one. A character is basically anything you can put on-screen by pressing one or more keys on the keyboard. The Atari, like most computers, lets you create 256 unique characters. Since you spotted the magic computer number of 256, you

won't be surprised when I tell you that these characters are numbered from 0 through 255.

The folks who made computers in the first place realized that it would be nice if there were some standards for representing characters in all computers and computer peripherals, such as printers. Well, they didn't quite cover all computers (IBM mainframes are a notable exception), but all of the personal computers I know of adhere to the ASCII (American Standard Code for Information Interchange) standard.

There are really only 128 standard ASCII characters, numbered 0 through 127. Characters 0 through 31 are the control characters you get by holding down the CONTROL key while pressing a letter. Control characters usually don't print anything recognizable, but the Atari designers chose to make these the block graphics symbols. ASCII characters 32 through 127 are the usual upper- and lowercase letters, numbers, punctuation marks and the other special symbols.

Characters 128 through 255 can be anything the computer designer chooses. On the Atari, these are the inverse video representations of characters 0 through 127. The complete ASCII character set with the Atari modifications is called the ATASCII set.

So, what is a character, really? Nothing more than a pattern of dots in an 8×8 grid. That's 8 pixels horizontally by 8 television scan lines vertically. Recalling the Atari pixel resolution of 320 by 192 leads us to the inescapable conclusion that the Atari screen display can show 24 lines of 40 characters each. I imagine these numbers are familiar to you.

You may have read somewhere that graphics 0  $(40\times24$  characters) is really the same mode as graphics 8  $(320\times192$  pixels). The difference is that graphics 0 is a "charactermapped" mode, while graphics 8 is a "bit-mapped" mode.

# Boot Camp continued

This has important implications for memory usage. A full screen of graphics 0 requires  $40\times24=960$  bytes, since any one of the 256 available characters is referenced by a single byte value. However, a full screen of graphics 8 consumes eight times as much memory—almost 8K of RAM. If you could change the shapes of the characters in graphics 0, you could achieve all the same displays you can get in graphics 8. You gain both the advantage of much lower RAM consumption and much quicker displays (printing is faster than drawing). Besides, you could use these new characters in the color text modes, graphics 1 and 2, and even in the multicolor character modes known as ANTIC 4 and 5 (graphics 12 and 13 on the XL machines).

### Memory usage.

The dot pattern in each character forms the shape you see on the screen in graphics 0. To define the shape of a character you need 8 bytes of RAM, 1 for each scan line. The first byte corresponds to the top scan line in the character and the eighth byte to the bottom scan line. Within a byte, the bit pattern translates into the horizontal 8-pixel dot pattern that appears on the screen in a single scan line. Bits which are set (1) appear as dots, while bits which are cleared (0) show the background color.

Even though there are 256 ATASCII characters, there are only 128 unique dot patterns. This is because characters 128 through 255 are the inverse video incarnations of the characters 0 through 127. So we need to store dot patterns for 128 characters at 8 bytes per character. . . 128×8=1024, which just happens to equal 1K, which just happens to equal four pages (1 page=256 bytes) of memory. Pretty convenient, eh? (You probably never thought you'd reach the point in your life where something like 1024 qualified as a "round number.")

The standard ATASCII character set resides in ROM, beginning at address \$E000 and continuing through address \$E3FF. Unfortunately, the 128 characters are not stored in contiguous ATASCII sequence. Table 1 shows the actual order of storage. The reason for this oddity: in graphics 1 and 2, you only have access to half of the character set at a time (64 characters). The peculiar grouping Atari engineers selected lets you use either the uppercase letters, numbers and punctuation marks, or the lowercase letters and control characters. (Not both. Unless we get tricky. Display list interrupts. Remember?)

ROM Address	ATASCII Values	Principal Contents
\$E000	32-63	numbers, punctuation marks
\$E100	64-95	capital letters
\$E200	0-31	control characters
\$E300	96-127	lowercase letters

Table 1. — ROM character set storage sequence.

But wait! I told you the standard character set was in ROM. That's Read-Only Memory, and we can't change anything in it. Whatever shall we do? No problem. We'll simply copy the standard character set from ROM into RAM, and then do anything we want to it.

We must set aside four pages of RAM for our new character set, starting on a page boundary that's evenly divisible by 2. Addresses like \$4000 are nice. Oh, and let's not

forget to tell the computer where to find our new characters. Location \$2F4 (756 decimal, known as CHBAS) must be loaded with the high byte of the starting location of our RAM character set, then all characters are taken from the byte patterns in the reserved block of RAM. You can have as many different character sets in RAM as you like, at 1K apiece. Just load CHBAS with the right value to use whichever set you want.

Incidentally, CHBAS is the shadow register for a hard-ware character set pointer at address \$D409, CHBASE. You can store your RAM character set address directly into CHBASE in a display list interrupt (or DLI) routine, to use multiple character sets on the screen at once. We'll discuss this more, later on.

In graphics 1 and 2, the contents of CHBAS tell the computer which half of the character set to use. Loading CHBAS with the high byte of the actual starting address of the whole set causes the computer to use the first half of the character set (uppercase letters, etc.) This is the default condition, with CHBAS containing \$E0 for the ROM set. To use the upper half of the set, store the high byte plus 2 into CHBAS (\$E2 for the ROM set).

Please turn now to the example program in Listing 1. In keeping with the philosophy of structured program design discussed last time, I've written several subroutines you can use in your own programs to perform specific tasks. Listing 1 includes a subroutine called MOVECHAR, which copies the entire ATASCII character set from ROM into RAM. The desired address for the new character set is specified in the equates list as RAMSET (\$4000 in Listing 1), while the original location is termed ROMSET (always \$E000).

Another subroutine in Listing 1 is called PRINT. This begins in Lines 1120-1130, by pointing to the RAM character set. Following this are the familiar instructions for performing a put record operation to IOCB #0, a procedure also referred to as printing a line of text on the screen. As written, you can print a line up to 512 characters long with subroutine PRINT. (Do you see why?) The line to be printed is called TEXT (Line 1300), and just shows five characters (ABCDE) we'll use to illustrate how a redefined character set works. Now, how about that third subroutine tantalizingly named REDEFINE?

### Redefining the character set.

You can create a custom character set in two ways. One is to copy the ROM set into RAM, then modify selected characters by actually changing the contents of RAM, byte by byte. This is the approach we're employing in Listing 1. The second method is to generate a complete new character set, with up to all of the 128 dot patterns changed. The latter technique is easiest when you use one of the many character set editor programs available commercially, and in magazines and books.

These editors usually let you change dot patterns using a joystick, and allow you to view characters in different graphics modes (sometimes in groups, handy when you're building large images that are mosaics of several redefined characters). Character set editors usually let you save the complete character set, with whatever changes you made, in a disk file. These disk files are nine single-density sectors long—1024 bytes again. Once you have such a disk file (let's call it a "font" file), you can simply load it from disk into the block of RAM you reserved for your character set, and off you go. The simplest way to do this is to read the disk file sequentially, using our old friend CIO, the Central Input/Output system. The example in Listing 2 uses this method, and we'll get there shortly.

In Listing 1, we're simply modifying the alphabet's first five capital letters (A through E, in case you're fuzzy tonight) to be a little different from the standard Atari representation. I drew out some dot patterns I found pleasing on graph paper, using the 8x8 grid. Figure 1 shows what the A looks like. Going across each scan line, I drew the dot pattern as a binary number, with 1 representing a dot, and 0 a blank. The top line of the A came out as 00111100 in binary, which corresponds to \$3C hex or 60 decimal. Thus, the byte of my RAM character set that corresponds to the first byte of the capital letter A should be loaded with the value of decimal 60. I repeated this procedure for all eight scan lines of my five characters to get a group of forty numbers that must be stored in RAM in place of the standard byte contents for these characters. The values appear in decimal form in Listing 1, in the table named NEWCHAR (Lines 950-1040).

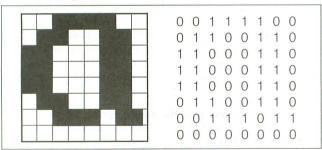


Figure 1.

So, where do I stuff these numbers? Your Atari BASIC manual tells you that the letter A is stored as character number 33 in ROM, even though its ATASCII number is 65. This means there are 264 bytes of character data between the start of the character set and the first byte of A. Remember that we start counting at 0, and you can compute that the 8 bytes defining the shape of an A are found at address RAMSET+264 through RAMSET+271. The data for the other four characters immediately follows the data for the A.

The purpose of subroutine REDEFINE in Listing 1 is now clear. It loads those forty data values into RAM, starting at address RAMSET+264. This substitutes my own dot patterns for the original letters A through E. (Yes, I know that Lines 830-880 really load the data beginning at RAMSET+264+39 and going backwards, but it's shorter to code that way.) Now, whenever we print one of those letters (after telling the Atari to use our RAM character set, rather than its own ROM set), we'll see my concepts of the letters. Assemble Listing 1 and run it, and you'll see what I mean. Notice that all capital letters A through E on the screen are modified, not just the ones printed after we

created the new character set. Press RESET when you wish to return to the normal display.

You can use this method to redefine any number of characters. It's most convenient when you want to use the majority of the hardware character set intact, but with a few alterations. It works fine, for example, if you just wish to generate some terrain shapes for a game's playing field. However, if you want to create a lot of new characters, it's easier to use a character set editor that creates a disk file, and read it into RAM. This is appropriate if you want a whole new font, like a computer-style alphabet, or a fancy Gothic font for a medieval adventure game. Now let's learn how to read disk files.

### Sequential disk access with CIO.

Think back to issue 43, if you were with us then. The theme for that month was performing floating-point arithmetic operations in assembly language. One of the operations discussed involved accepting keyboard input in the form of a string of characters typed by the user. The GET-REC (GET a RECord) operation of CIO came to our aid.

Sequential disk I/O involves the same kind of PUTREC (for writing) and GETREC (for reading) operations as does screen I/O. In fact, that's the whole point of having the CIO subsystem available: one sequential device behaves the same as another, be it a screen editor, keyboard, printer, or a cassette or disk file. (Of course, it's hard to read from the printer or write to the keyboard.)

Today we want to read an existing disk file of character font information, placing the 1024 bytes right into our reserved block of RAM for the redefined character set. I'm assuming that you have access to a character set editor and have a redefined font file. My example refers to a disk file called FANCY.FNT (as in "font"). However, you can actually read any disk file this way, substituting the name of the file where I have FANCY.FNT. Of course, anything besides genuine font data will give you relatively bizarrelooking characters.

The program in Listing 2 shows the necessary techniques. Again, notice the subroutine-oriented structure of the program. The "main" program is merely a few instructions in Lines 430-550. Listing 2 is identical to Listing 1 in Lines 10-360 and, also, Lines 1110-1260 (the PRINT subroutine again), so you need not type everything in all over again.

Listing 2 has three new subroutines to perform, in a general way: the three operations involved in reading a disk file. These may be familiar to you from BASIC. First, the subroutine OPENIOCB opens the IOCB (Input/Output Control Block) of your choice. Next, subroutine READFILE actually reads the file and transfers the contents to our desired location in RAM. Finally, subroutine CLOSEIOCB closes the IOCB we opened in the first place. Each of these subroutines is written in such a way that you must load the 6502's X-register with a number which equals 16 times the IOCB number you wish to use before the JSR instruction is executed. Notice that Lines 430, 500 and 520 all load X with 16, for IOCB #1.

The command bytes for the OPEN, GETREC and CLOSE operations are in the equates list (Lines 110-140). OPEN-

# **Boot Camp** continued

IOCB needs to specify the OPEN command (Lines 660-670), and point to the device name. The device name (at label *FNAME*, Line 1470) includes both a disk drive number and the complete filename, D1:FANCY.FNT, followed by the end-of-line (EOL) character. Finally, Lines 720-730 specify that we wish to open the file in read access mode by storing a 4 in auxiliary byte 1,ICAX1. A JSR to the CIOV entry point actually carries out our instructions (Line 740).

Other disk file opening options are 6 (read the disk directory), 8 (write a new file over the existing file), 9 (write by appending to the existing data in the file) and 12 (read and write, starting with the first byte in the file). Notice, please, that opening in access mode 8 destroys the existing file!

You might accidentally try to open a disk file that doesn't exist. This, and other illegal operations, would trigger an error condition from CIO. Upon returning from the JSR CIOV instruction, the error number is in the Y-register. Since error numbers are all negative numbers (bit 7 is set), this also sets the negative flag in the processor status register. To check for an error, then, we just need to test the negative flag.

Lines 450-480 in Listing 2 check for the negative flag being set. If not, control branches to label NOERR1, and

# SCHEDULED ATARI FAIRS

FEBRUARY 28 & MARCH 1, 1986 DENVER, COLORADO Holiday Inn, Northglenn Interstate 25 and 120 Avenue For times and further information, call the EXPO BBS at 303-452-9594

MARCH 14 & 15, 1987 ALLENTOWN, PENNSYLVANIA The Hilton Hotel & Conference Center 904 Hamilton Mall, Allentown 10:00 AM to 9:00 PM, Saturday 11:00 AM to 5:00 PM, Sunday

### **UPCOMING SHOWS**

Additional information will be published in the following months.

APRIL 1987 BUFFALO, NEW YORK APRIL 1987 SALT LAKE CITY, UTAH MAY 1987

DALLAS, TEXAS MAY 1987

SEATTLE, WASHINGTON JUNE 1987

BOSTON, MASSACHUSETTS JULY 1987

CHICAGO, ILLINOIS AUGUST 1987 DETROIT, MICHIGAN

Planned events with no set date. NEW YORK CITY, NEW YORK ST. LOUIS, MISSOURI execution continues. Otherwise, subroutine OPENERROR is called. This routine, in Lines 1510-1660, simply prints an appropriate error message on-screen and returns. Then Lines 470-480 perform an unconditional branch to the infinite loop at label *END*, terminating execution of the program. In real life, you'd want to trap for all possible errors and take appropriate action. For now, this simple trap will hold us. We'll talk more about disk I/O and error messages in a future issue.

Now to fish some stuff out of the file. The READFILE subroutine issues a GETREC command. We need to tell the OS where to put data from the disk. Again, we want to store it at address RAMSET (\$4000), so that's our buffer address (Lines 850-880). Next, we tell CIO how many bytes of data to get. We know the file contains 1024 bytes, so we set the low byte of the buffer length to 0 and the high byte to 4 (Lines 890-920). The JSR through CIOV transfers the character set data from disk to RAM.

Unless you anticipate doing more I/O operations from the disk file, it is a good practice to close it. This frees up the IOCB for another use and also prevents you from inadvertently accessing the wrong file. Subroutine CLOSE-IOCB (Lines 1000-1040) is a concise way to tidy up after ourselves.

And there you have it! The only other thing Listing 2 does is display most of the standard characters on-screen, using the long strings at the label TEXT (Lines 1340-1420). This is so you can examine what you've loaded from the disk. You can actually type anything you want in Lines 1350-1410, but don't omit the EOL character. I hope you were able to find a real font file. Again, press RESET to kill this display.

# Now you do some work.

Are you up for a challenge? Try modifying Listing 2 to include a DLI that changes the character set pointer (CH-BASE) from the ROM set to your own RAM set partway down the screen. Print the same text lines above and below the DLI mode line. You may wish to refer to the **Boot Camp** columns in previous issues for help. Issue 41 showed how to print text at any position on the screen. Listing 1 in issue 46 described how to enable a DLI at a particular mode line in a graphics 0 screen. The issue 46 routine called DLI2 in Listing 2 illustrated a character set change using a DLI.

This DLI technique is used in many character set editors, so you can simultaneously see the original ROM set, along with the RAM set you're editing. If you can write a program to these specifications, you've really tied together a lot of concepts. Treat yourself to an ice cream cone with sprinkles.

# Colored characters in graphics 0.


You may have heard about "color artifacting" in graphics 8. This refers to the phenomenon of seeing colored vertical lines in what is, nominally, a monochrome graphics mode. The colors are different, depending on whether the line is drawn on an odd- or even-numbered point.

Since graphics 0 is really the same as graphics 8, you can also see artifacting. You don't see it in the ROM char-

# The

Atari ST Software

# Line Up



WRITE 90° \$29.95 This package turns spreadsheets, text and screen output on their ear by allowing vertical formatted files to be printed sideways using continuous or single sheet paper. Incredibly useful for those over sized spreadsheets or flow chart style programs. Five character sizes are available. WRITE 90° is GEM based and supports Epson FX, SMM804, NEC, PROWRITER and compatible printers.

TYPESETTER ELITE \$49.95 Is a GEM based desk top publishing package that integrates text, graphics and DEGAS like drawing tools and allows for a full layout page preview and a what-you-see-iswhat-you-get print out. TYPESETTER ELITE can handle custom fonts and icons; and ASCII files can be loaded into TYPESETTER ELITE pages. You'll be impressed with the high resolution and clarity of your printer output when it is driven by TYPESETTER ELITE.

RUBBER STAMP ST \$39.95 A utility that lets a user manipulate pictures from DEGAS and other popular graphics programs. RUBBER STAMP ST is useful for creating icons and printing out repititious full screen pictures. graphic address labels, index, Rolodex or other card sized output. RUBBER STAMP ST can add text to pictures in multiple sizes and styles and can load in fonts from DEGAS and MEGAFONT ST.

MEGAFONT ST \$39.95 Soup-up your printer output by designing your own fonts with GEM based MEGAFONT ST. Mix font styles to indicate italics or to provide emphasis. Arrange, space, position and size text and graphics in a document with MEGAFONT ST's click through "GEM" menus. MEGAFONT ST embeds graphics, text and fonts in the same file. Compatible with DEGAS, NeoChrome and the XLEnt Line Up of ST software, MEGAFONT ST also has a built in font editor. MEGAFONT supports SMM804, NEC, PROWRITER and EPSON compatible printers.

PM INTERFACE \$29.95 Is a GEM based driver that will enhance the utility of Print Master, PM INTERFACE allows Print Master to be integrated with DEGAS and the XLEnt Line Up of ST Software. You can use PM INTERFACE to create new Print Master graphics and borders using stored portions of DEGAS and other picture files. PM INTERFACE converts Print Master graphics into icons that can be manipulated by the XLEnt ST software utility Line Up.

ST MUSIC BOX \$49.95 A MIDI utility that lends graphics support and other administrative tweaking support to your composing. Allows for changing key and time signatures inserts, deletes and copies measures. Prints high quality sheet music with the option of lyric and graphic notation. Compatible with an ST console or a MIDI synthesizer. ST MUSIC BOX is another MIDI progression from the authors of the Abacus book, Introduction to MIDI Programing for the Atari ST.

P.O.Box 5228 Springfield, Virginia 22150 (703) 644-8881 Order Number (703) 569-8881 Customer Service TELEX 269728 XLENT UR



XLENT Software [U.K.]LTD 516 Alum Rock Road Alum Rock Birmingham B8 5HX United Kingdom (021) 327-6110 TELEX 265871 (MON REF G)



# Make the connection!

ANALOG Computing on Delphi puts you on-line with the world.



Delphi, an on-line, full-service information network, offers news and sports from the Associated Press, weather reports, movie reviews, shopping services, travel information, and more.



the #1 magazine for Atari
owners, brings you the Atari
Users' Group on Delphi. We offer
a message forum and an extensive
database for up- or downloading—all from
as little as 10 cents per minute from most U.S.
cities, with no additional telephone charges and no
extra charge for 1200 or 2400 bps. We'll use the group's
conference feature for electronic meetings with well known
Atarians and, of course, ANALOG staff. Bring on your toughest
questions!



Subscribers to **ANALOG Computing** or **ST-Log** may join without charge, and will receive a free lifetime Delphi membership, a Delphi Command Card and \$5.00 of line-time credit applicable to their account. If you purchase the *Delphi Handbook*—the highly detailed manual on using the whole Delphi system—for \$29.95, you will get an additional \$20.00 of line-time credit. And you can subscribe to either **ANALOG Computing** or **ST-Log** directly, while on-line, to be eligible for these bonuses.

### How to connect

First, select a data communications network: Telenet or Tymnet (in the U.S.), or DataPac (in Canada). In the Boston area, dial Delphi direct (617-576-0862). To determine your local Telenet number, dial 800-TELENET or 703-689-5700 (in Alaska, 907-264-7391). To obtain a Tymnet number, call 800-336-0149. If you have difficulty, call Delphi at 800-544-4005 (in Massachusetts, 617-491-3393). Current subscribers to **ANALOG Computing** or **ST-Log** should type *JOINATARI* when asked for user name. When asked for a password, type *ANALOG*. Those who wish to subscribe to either magazine on-line should, instead, type *SUBSCRIBE* at the password prompt. Once on Delphi, you'll find our group on the "Groups & Clubs" menu. To get there, just type *GR ATARI* from the main menu prompt.

THE #1 MAGAZINE FOR ATARI: COMPUTER OWNERS

acter set, because all those characters have at least two adjacent horizontal pixels lit in any vertical segment. This gives the pure foreground color you expect. However, if you redefine some characters to have vertical lines (as in an l) only 1 pixel wide, you'll see different colors. You can use this technique to produce colored characters in graphics 0, but at a loss in resolution. Try it.

# Aliens reprise.

You probably thought I had forgotten about "Attack of the Suicidal Road-Racing Aliens," but you're wrong. Another nice application of redefined character sets is in our graphics programs. We can transform a letter A into a tree shape, and print it in graphics 2 as dark green on a light green background. Or we can make some little figures, using the two multicolored text modes, and supplement our limited player supply for animation, or create highly detailed scenery. Virtually all the arcade-style games you've seen make heavy use of custom character sets, and there's no limit to the visual effects you can produce.

I suggest you get your hands on a character set editor and hack away. Just imagine the vivid screen displays you can create with a custom display list, a creatively modified character set, some animated players and some DLIs for additional seasoning. For extra flair, consider adding a vertical blank interrupt routine to create some pulsing color effects. You might try your hand at designing a playing screen for ". . . Aliens"—I haven't come up with a good one yet.

# Yet to come...

Your toolbox of Atari graphics techniques is getting pretty crowded, but there's more to come. We haven't even touched on horizontal and vertical scrolling techniques yet. And, sometime soon, I'll take a break from graphics and talk about the macro part of macro assemblers. If you have any preferences for topics or techniques covered in future issues, please drop me a line.

# Listing 1. Assembly listing.

```
10 ; Listing 1 for Character Set
   Redefinition Examples
30
40
   ; by Karl E. Wiegers
60
           .OPT OBJ, NO LIST
70
   ;
¡Equates for IOCB operations
0100
0110 OPEN =
0120 GETREC = $05
0130 PUTREC = $09
0140 CLOSE = $0C
0150 EOL =
0160
0170
      ;pointer to character set
0180
0190
     CHBAS = $02F4
0200
0210
      ; equates for IOCB addresses
0220
0230 ÍCCOM = $0342
0240 ICBAL = $0344
0250 ICBAH = $0345
```

```
0260 ICBLL =
                 $0348
                  $0349
$034A
       ICBLH =
       ICAX1
       ICAX2 = $034B
 0290
 0300
       CIOV
 0310
 0320
       redefined character set will
       start at $4000 and go to $43FF
 0330
 0340
 0350
       RAMSET = $4000
 0360
       ;ROM character set starts at
;$E000 and goes to $E3FF
 0370
 0380
 0390
 0400
       ROMSET = $E000
 0410
 0420
       0430
               PROGRAM BEGINS HERE
       BAAB
 0450
 9469
             *= $5000
 0470
             JSR MOVECHAR
 MARA
 8498
             JSR REDEFINE
 0500
             JSR PRINT
 0510 END JMP END
0520
 0530
       0540
              SUBROUTINES BEGIN HERE
       XXXXXXXXXXXXXXXXXXXXXXXXXXXXXXXXXXXX
0550
0560
       subroutine to copy entire ROM;
character set into RAM at your;
designated address (RAMSET)
0570
0580
0590
0600
0610 MOVECHAR
0620
            LDX #0
0630 CHLP1
            LDA ROMSET, X
8648
            STA RAMSET,X
LDA ROMSET+$0100,X
0650
0660
            STA RAMSET+$0100,X
0670
            LDA ROMSET+$0200,X
STA RAMSET+$0200,X
0680
0690
            LDA ROMSET+$0300,X
0700
0710
            STA RAMSET+$0300,X
0720
            INX
0730
            BNE
                 CHLP1
0740
0750
0760
       ;subroutine to redefine selected
      ;group of characters in the RAM
;set; in this case, 5 characters
;totalling 40 bytes; replaces
;characters 33-37 in RAM set
0770
0780
0790
0800
0810
0820
      REDEFINE
0830
            LDX #39
0840
      RDLP1
0850
            LDA NEWCHAR, X
            STA RAMSET+264,X
0860
0870
            DEX
0880
            BPL RDLP1
0890
            RTS
0900
      table of byte data for the new characters, 8 bytes per char.
0910
0920
0930
0940
           .BYTE 60,102,198,198
.BYTE 198,102,59,0
.BYTE 62,99,99,99
.BYTE 126,99,126,0
.BYTE 60,99,96,96
.BYTE 96,99,62,0
.BYTE 60,99,99,99
.BYTE 99,102,124,0
0950
0960
0970
0980
0990
1000
1010
1020
1030
            BYTE 60,98,96,124
```

```
1040
              .BYTE 96,127,60,0
1050 ;
1060 subroutine to print a string of
1070 ;text on the screen (up to 512
1080 ;characters long), using the RAM
1090 ; character set
1100
1110 PRINT
             NT
LDA #RAMSET/256 ;point to
STA CHBAS ;RAM charset
LDX #0 ;IOCB #1
LDA #PUTREC ;operation is
STA ICCOM,X ;PUT a RECord
LDA #TEXT&255 ;point to the
STA ICBAL,X ;text string
LDA #TEXT/256
1120
1130
1150
1160
1170
1199
1200
              STA ICBAH, X
              LDA #0 ;print up to
STA ICBLL,X ;2*256=512
1210
1220
              STA ICBLH,X
1230
1240
1250
               JSR CIOV
                                 ;go do it!
1280 ;string being printed on screen
1300 TEXT .BYTE "ABCDE".EOL
```

# Listing 2. Assembly listing.

```
10 ;Listing 2 for Character Set 20 ;Redefinition Examples
40 ;by Karl E. Wiegers
50 ;
           .OPT OBJ, NO LIST
80 ;
90 ;equates for IOCB operatios
0100 ;
0110 OPEN =
                 $03
0120 GETREC = $05
0130 PUTREC = $09
0140 CLOSE = $0C
0150 EOL =
0160
0170
      ;pointer to character set
0180
0190 CHBAS = $02F4
0200
0210
      ; equates for IOCB addresses
0220
0230 ÍCCOM = $0342
0240 ICBAL = $0344
0250 ICBAH = $0345
0260 ICBLL = $0348
0270 ICBLH = $0349
0280 ICAX1 = $034A
0290 ICAX2 = $034B
0300 CIOV = $E456
0310
      ;redefined character set will
;start at $4000 and go to $43FF
0320
0330
0350 RAMSET = $4000
0360
0370
      ; ***************
      PROGRAM BEGINS HERE
0390
0400
0410
           *= $5000
0420
BAZB
           LDX #16
0440
           JSR OPENIOCB
```

```
BPL NOERR1
JSR OPENERROR
    0460
    9479
                    CLC
                    BCC END
   BARB
 0490 NOERR1
   0500
                    LDX #16
                    JSR READFILE
    8518
   0520
                    LDX #16
                    JSR CLOSEIOCB
   0530
0540 JSR PRI
0550 END JMP END
                    JSR PRINT
 0600
   0610 |subroutine to open an IOCB for
0620 |read access - need to load
0630 |with IOCB# * 16 first
   0640
   0650 OPENIOCB
                   LDA #OPEN ;operation is to

STA ICCOM,X ;OPEN an IOCB

LDA #FNAME&255 ;point to

STA ICBAL,X ;name of disk

LDA #FNAME/256 ;file to open
   0660
   0670
   9689
   0690
   0700
                    STA ICBAH,X
LDA #4
   0710
                   JSR CIOV 190 do 111
   0720
   0730
   0740
   0750
                    RTS
   0760 ;
   0770 ;subroutine to read 1024 bytes
0780 ;from open IOCB and put in RAM
0790 ;at address RAMSET. IOCB# * 16
0800 ;must be in X-register first.
   0810
   0820 READFILE
                   LDA #GETREC ;operation is

STA ICCOM,X ;GET a RECord

LDA #RAMSET&255 ;will store

STA ICBAL,X ;at address

LDA #RAMSET/256 ;RAMSET
   9839
   0840
   0850
   0860
   0870
   0880
                    STA ICBAH, X
                   LDA #0 ; want to get
STA ICBLL,X ; 4*256=1024
LDA #4
   0890
   0900
                   JSR CIOV ; go do
   0910
   0920
   0930
                                       ;go do it!
   0940
                    RTS
   0950 ;
   0960 ;subroutine to close an IOCB.
0970 ;X-register must contain the
0980 ;IOCB# * 16 first.
   0990
   1000 CLOSETOCB
                   LDA #CLOSE
STA ICCOM,X
JSR CIOV
   1010
   1020
   1030
   1040
                   RTS
   1050
   1060
   1070
   1080 ;same PRINT subroutine that we
1090 ;used in Listing 1
   1100
  1110 PRINT
                  NT
LDA #RAMSET/256
STA CHBAS
LDX #0
LDA #PUTREC
STA ICCOM,X
LDA #TEXT&255
STA ICBAL,X
LDA #TEXT/256
STA ICBAH,X
LDA #8
STA ICBLL,X
   1120
   1130
   1140
   1150
   1160
   1170
   1180
   1190
   1200
   1210
   1220
```

```
1230
            LDA #2
            STA ICBLH,X
JSR CIOV
1240
1250
1260
1270
      print this long text string so you can see what the characters you loaded from the disk file look like (actually, type anything you want in 1350-1410)
1280
1290
1300
1310
1320
1330
1340 TEXT
            .BYTE "ABCDEFGHIJKLM"
1350
            BYTE "NOPORSTUVWXYZ"
1360
            .BYTE "abcdefghijklm"
1370
            .BYTE "nopqrstuvwxyz"
1380
            .BYTE "1234567890"
1390
            .BYTE "!#$X&'@() <>"
.BYTE "-=+*_|\^,./[]?"
1400
1410
            BYTE EOL
1420
1430
1440 ;complete name of the file with
       your character set data
1450
1460
      FNAME .BYTE "D1:FANCY.FNT", EOL
1470
1480
       subroutine to handle open error
1490
1500
1510 ÓPENERROR
                             ;print message on
            LDX #0
LDA #PUTREC
STA ICCOM,X
1520
1530
                             ;screen
1540
```

```
LDA #0ETEXT&255 ;error text
1550
            STA ICBAL,X ;to print
LDA #OETEXT/256
1560
1580
                ICBAH, X
            STA
                #80 ;80 chars, or
ICBLL,X ;EOL, whichever
#0 ;comes first
1590
            LDA #80
1600
            STA
            LDA #0
1610
                ICBLH, X
            STA
1620
            JSR CIOV
1630
1640
            RTS
1650 OETEXT
1660
            .BYTE "Error on open", EOL
```

# **ATARI USERS' GROUPS**

Redding Atari Computer Enthusiasts (RACE) 8 bit: 20780 Oak St., Cottonwood, CA 96022 ST. P.O. Box 818, 1553 Main St., Cottonwood, CA 96022 Meetings; BBS; newsletter. President 8-bit group: Timothy Winters. President ST group: Michael Farrar.

Atari Federation

P.O. Box 5367, Vandenberg AFB, CA 93437 Meetings; SIGs; Public domain library; newsletters. (805) 734-2451 President: Shirl A. Dellinger.

ST Information Group (STING) c/o Dave Stambaugh, 109 Florida Ave., Washington, IL 61571 Meetings; newsletter. Serves the Peoria area.

ST-NERDS

c/o Dave's Computer World, The Wynkoop Bldg., 107-109 West Third St., Brookston, IN 47923 (317) 563-3504 Meetings; BBS. Contact: Dave Alm.

Ol' Hackers Atari User Group 3376 Ocean Harbor Dr., Oceanside, NY 11572 Meetings; BBS; newsletter. President: Alex Pignato.

Atari Computer Enthusiasts of Syracuse 238 East Seneca Tuunpike, Syracuse, NY 13205 Meetings; BBS; newsletter. President: Ken Benson.

The Atari Peekers (TAP)
2055 Revely, Lakewood, OH 44107
Meetings; BBS; newsletter. President: Claudette Tischler.

The Atari Computer Enthusiasts of Cleveland 1705 Lee Rd., Cleveland Hts., OH 44118 Meetings; BBS; newsletter: *The Cleveatari Newsletter*. President: Bruce Frumker.

Portland Atari Club (PAC)
P.O. Box 1692, Beaverton, OR 97005
Meetings; newsletter. President: Vern Vertrees.

Pittsburgh Atari Computer Enthusiasts (PACE) P.O. Box 13435, Pittsburgh, PA 15243 Meetings; BBS; newsletter: *Keeping Pace*. President: John Babson.

Randolph Area Atari Users Group (RAAUG)
P.O. Box 2611, Universal City, TX 78148
Meetings; BBS; newsletter. President: Dale Johnson.
Greater Richmond Atari Support Program (GRASP)
1420 Yale Ave., Richmond, VA 23224
Meetings; BBS; newsletter: GRASP Gazette.
President: Jack Richford.

Atari Users' of Frederiction (AUF) Comp. 146, Site 22, SS#2, Frederiction, N.B. Canada E3B 5W6 Meetings; BBS; newsletter. President: David J.R. Courchesne.

Atari Bit Byter User Club E.V.
c/o Wolfgang Burger
Wieschenbeck 45, D-4352 Herten
West Germany
Newsletter published on diskette; the group wishes
contact with US-based Atari users.

# ATTENTION USERS' GROUPS

If you would like your organization to be listed here, send information (and newsletter, if appropriate) to **ANALOG Computing** Group Listing, P.O. Box 23, Worcester, MA 01603. **ANALOG Computing** is not responsible for errors.

# The End User

THIS MONTH:

A farewell to the full coverage of *Infoworld*, and video games re-viewed. by Arthur Leyenberger

Over the years, I've found that many (if not most) Atari users are interested in the general developments of the computer industry. Before its demise, I fervently read Creative Computing each month, to learn as much as I could about the state of computing. News about what Commodore, Apple—and, at the time, others like Tandy and Coleco—was as important as the news about Atari. Creative Computing was excellent, in that it gave us some machinespecific columns as well as more general or philosophical material.

Another publication read by many of us regularly was (is) Infoworld. This journal is published by CW Communications, the same folks who give us MacWorld, Amiga-World and Popular Computing. Over the years, InfoWorld had a tabloid format, a slick magazine format and now it's once again in newspaper format. Until recently, it was called "The Newspaper of the Microcomputing Community." Now it's called simply "The PC News Weekly."

And it used to be excellent. Not only did it have outrageous columnists like John Dvorak, who saw through the haze clouding the computer industry, but it covered the entire realm of computers. In it, we read about Commodore's ups and downs. We read about the exciting saga of Coleco's Adam. And we often read about Atari, in good times and bad.

February 27, 1984's Infoworld featured as a headline the query "Is Atari Going Down the Tubes?" James Morgan (who?) was pictured on the cover. Another, published in August of the same year, showed CEO Jack Tramiel on its cover and asked, "Tramiel Moves In: Can He Save Atari?" Still another, from January 28, 1985, proclaimed, "Atari Unveils its 'Jackintosh.'"

Infoworld was the microcomputer news weekly. It was usually well written, often contained insights into the companies and their leaders, and was always eagerly greeted at the mailbox. Occasionally, an article didn't quite get the facts straight—or didn't have the correct perspective when it came to Atari—but those were, basically, the exceptions.

It seems the *Infoworld* we all knew and read is changing. No longer is there any coverage of Atari. No longer do in-depth articles discuss the future of home, personal or microcomputers. In the words of Jonathan Sacks, *Infoworld* Editor-in-Chief, it is, essentially, "published for multiunit buyers of microcomputers and microcomputerrelated products." Their readers are based "...primarily in large- and medium-size businesses, as well as in government and higher education."

Infoworld, unfortunately, has turned into just another IBM PC (and compatible) rag. They're no longer interested in the part of the industry that sells to the home market. They're now aimed at the boring, corporate side of the microcomputer business. So the Atari ST and the Commodore Amiga will not be covered in their pages.

That's too bad. I'll miss what used to be the best computer industry publication around. I'll miss coverage of new products, from whatever company. I'll miss coverage of ST developments. It looks like it's time to find another publication to fill the shoes Infoworld once wore.

Arthur Leyenberger is a human factors psychologist and free-lance writer living in New Jersey. He's been writing about computers for four years and continues to be an Atari enthusiast. When not computing, he enjoys playing with robotic toys.

CompuServe — 71266,46 Delphi — NJANALOG

# **520ST COMPLETE SYSTEM PACKAGE**



Monochrome System: \$56900

Color System: **\$77900** 

Package includes: 520ST computer with modulator, disk drive, mouse, logo, Basic and monochrome or color monitor.

# ATARI 20 Mb HARD DRIVE

Order No. AA51620 \$689<sup>00</sup>

# ATARI 314 1Mb DISK DRIVE

Order No AA314 \$**219**00

# ATARI 354 SS/DD DISK DRIVE

Order No AA354 360K UNFORMATTED \$149°°

# **ATARI 1224 14" MONITOR**

Order No.

ST COLOR

\$34900

# **SUPRA 30 Mb Hard Drive**

Order No. SJHD30ST \$79900

# **ANCHOR 520ST MODEM**

Order No. AN520 DIRECT CONNECT 300/1200 BAUD \$14900

# **SUPRA 1200ST MODEM**

Order No. SJ1200ST \$15900

# **ATARI XM804 PRINTER**

Order No.

DOT MATRIX GRAPHICS \$18900

# **1040ST COMPLETE SYSTEM PACKAGE**

Monochrome System:

\$**819**00

Package includes: 1040ST, with 1 mb RAM with 3½" drive built-in, 192K ROM with TOS, Basic, Logo, ST language, power supply and color or monochrome monitor.



# CITIZEN MSP-10 (80 col.). \$299.00 MSP-15 (132 col.) \$419.00 MSP-20 (80 col.) \$349.00 MSP-25 (132 col.) \$519.00 Premier 35 \$499.00

**C.ITOH**Prowriter 1550......\$269.00
Prowriter 8510SP......CALL

# **PRINTERS**

Homewriter 10 (w/PIC)	\$99.99
LX-86, FX-85, FX-286	Call
EX-800, EX-1000, RX-100	Call
LQ-800, LQ-1000	Call
JUKI	
6000 Series Letter Quality	Call
5510 Dot Matrix	Call
5510C Color Printer	Call

**EPSON** 

ELF360 Spinwriter......\$389.00
3000 Series Spinwriter.....\$779.00
Pinwriter 560, 660, 760......Call

OKIDATA
Okimate 20....\$129.00

	OK	IDATA
Okimate	20	\$129.00
ML-182,	ML-192,	ML-193Call
ML-292,	ML-293.	Call

### 

Access	
Leaderboard2999	
Activision	
HackerII3999	
Borrowed Time	
Batteries Included	
DEGAS3499	
Thunder3499	
Cygnus	
Starfleet 13999	
Ditek	
STA Accounts18900	
Electronic Arts	
Chacemacter 3/199	

Ерух	
Winter Games	2999
Championship Wrtestling	
Haba	
HabaWriter	4499
Hippo-C	4499
HabaDex Phone Book	.2999
Infocom	
Infidel	. 3499
Hitchhiker's Guide	.2999
Wishbringer	.2999
Unicorn	
Hex	. 2999
PC Intercom	

	Hippopotamus	
Backg	ammon	2999
	Mitchtron	
Major	Motion	2999
	Microprose	
Silent	Service	2999
	Mirage Concepts	
Expre	ss	349
	<b>Optimized Systems</b>	
	nal Pascal	
	Strategic Simulations	
Phant	asie	, 299
	VIP Technologies	-
Profes	sional	999

BLANK DISKETTES	& ACCESSORIES
SONY	MAXELL
(10) 31/2" SS/DD\$17.99	(10) 31/2" SS/DD\$17.99
(5) 3½" DS/DD\$9.99	(10) 31/2" DS/DD\$29.99
AMAI	RAY
Disk Tub 31/2"	\$9.99

# CURTIS SUPPRESSORS & ACCESSORIES Emerald \$39.99 Safety Strip \$19.99 Ruby \$59.99 Sapphire \$49.99 Diamond \$29.99 Universal Printer Stand\$14.99

# When you want to talk computers. When you want to talk price.



COMPUTER MAIL ORDER

Call toll-free: 1 800 233-8950


Corporate, Educational and Institutional Organizations call 1 800 221-4283 Outside the U.S.A. call 717 327-9575 Telex 5106017898 CMO. 477 East Third Street, Dept. B702, Williamsport, PA 17701

All major credit cards accepted.

POLICY: Add 3% (minimum \$7.00) shipping and handling. Larger shipments may require additional charges. Personal and company checks require 3 weeks to clear. For faster delivery use your credit card or send cashier's check or bank money order. Pennsylvania residents add 6% sales tax. All prices are U.S.A. prices. Canadian orders are subject to tariffs and currency fluctuations. All prices are subject to change and all items are subject to availability. Defective software will be replaced with the same item only. Hardware will be repaired or replaced at our discretion within the terms and limits of the manufacturer's warranty. We cannot guarantee compatibility. All sales are final and returned shipments are subject to a restocking fee.




# We have the software you've been looking for!




# ST DataTrieve

Data management was never this easy. Online help screens; lightningfast operation; tailorable display; userdefinable edit masks; up to 64,000 records. Supports multiple files. Includes RAM-disk programs. Complete search, sort and file subsetting. Interfaces to TextPro. Easy yet powerful printer control. Includes five common database setups.




### ST TextPro

Wordprocessor with professional features and easy-to-use! Full-screen editing with mouse or keyboard shortcuts. High speed input, scrolling and editing; sideways printing; multi-column output; flexible printer installation; automatic index and table of contents; up to 180 chars/line; 30 definable function keys; metafile output: much more. \$49.95



### ST PaintPro

Friendly, but powerful design and painting program. A *must* for everyone's artistic and graphics needs. Up to three windows. Cut & paste between windows. 36 user-defined fill patterns; definable line patterns; works in himed- & lo-res; accepts GDOS fonts. Double-sized picture format. \$49.95 PaintPro Library #1 5 fonts, 300+ electronic, architectual, borders & clip art designs.



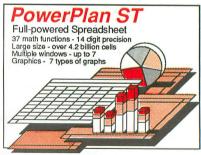
### ST Forth/MT

Powerful, multi-tasking Forth for the ST. Professional developer's package macro assembler. 1500+ word library. GEM and complex arithmetic.



### ST AssemPro

A complete, 32-bit implementation includes editor, two-pass interactive based on Forth-83 standard. Develop- assembler with error locator, online help ment aids: full screen editor, monitor, including instruction address mode and parameter information, TOS/LINEA commands. Floating point monitor-debugger, disassembler and \$49.95 68020 simulator, more.



# PowerPlan ST

Powerful analysis package. Large spreadsheet (65536 X 65536 cells), built-in calculator, notepad, and integrated graphics. 37 math functions, 14 digit-precision. Seven windows to show one of seven types of charts or another \$59.95 section of your spreadsheet.

ST and 1040ST are trademarks of Atari Corp.

Other software and books also available. Call or write for your free catalog or the name of your nearest dealer. Or order directly using your VISA, MC or Amex card. Add \$4.00 per order for shipping and handling. Foreign orders add \$10.00 per item. 30-day money back guarantee on software. Dealers inquires welcome-over 1500 dealers nationwide.



P.O. Box 7219 Dept. N2 Grand Rapids, MI 49510 Phone 616/241-5510 • Telex 709-101 • Fax 616/241-5021

# The End User continued

### Return of the video games.

Video games are back! Although it may seem like something out of the "Twilight Zone," three companies have new home video game machines for sale. It's predicted that this holiday season will show the best video game sales in several years. But has the fun really returned?

Turn the wayback machine to 1982. Ray Kasser was President and CEO of Atari, a division of Warner Communications. At the start of the year, Atari had risen to \$2 billion in revenue. Toy companies, entrepreneurs and the like were rushing to produce games, in order to get a piece of the action. But, by the end of 1982, consumers had become bored—or perhaps discovered disco. The market simply dried up.

Retailers were left holding unwanted inventories of games; many companies went belly up; and Atari dumped truckloads of cartridges in a Southwestern landfill. No more "wacka-wacka" sounds in millions of American households. No more "teeeoooo, teeeoooo" noises as asteroids were disintegrated. And, fortunately, no more **Revenge** of the Beefsteak Tomatoes.

ANALOG Computing last reported on an Atari video game machine, the 7800 ProSystem, in August of 1984. Atari CEO James Morgan was attempting to turn his beleaguered company around with a new video game and such products as Mind Link (a "revolutionary" product that would let you play video games by moving your forehead muscles).

As the August ANALOG hit the newsstands, Jack Tramiel was buying Atari... That was the end of the 7800, its expansion interface for "future video game technologies," and the optional \$100.00 "full-stroke" keyboard that turned the machine into a 20K, \$250.00 8-bit computer. Yes, those were heady times.

It does seem like déjà vu. Here it is, 1987, and you can buy an Atari 65XE computer for about \$75.00. And you can get a Nintendo for about \$150.00, or a Sega video game machine for about \$130.00. You can also spend \$5.00 more than the 65XE to buy the "new" 7800.

According to Nintendo, the kids who are just now coming of age weren't around for the first game phenomenon. Sega thinks that video games will be an ongoing product category. Atari Corp. says that over a million 2600s were sold in 1985, convincing them that there's still a strong demand for video game entertainment. The slogan in their new advertisements: "the fun is back"

However, no one is predicting that the new video games will be the fad they were in 1981 and 1982. Manufacturers predict 2 million game machines and 10 million cartridges will be sold this time around—compared to the 8 million machines and whopping 75 million cartridges sold back in 1982. Still, the two Japanese companies

will battle it out with Atari for dominance in the market.

Video games aren't new to the Japanese. They've been leaders in the arcade market for several years. Games such as **Space Invaders**, **Donkey Kong** and **Pac-Man**, just to name a few, are familiar to almost all Atarians. On the other hand, home video games are one consumer electronics product the Japanese haven't yet dominated.

The video game leader in Japan is Nintendo. This company test-marketed a video game machine in the New York City area during Christmas of 1985. After selling over 100,000 in New York and later in Los Angeles, they've decided to compete nationally. At the most recent Consumer Electronics Show held in Chicago in June, Nintendo was proudly showing off their new products. Their basic machine costs \$100.00, plus another \$80.00 for the robot and gun.

Sega, the other Japanese competitor, is also hoping to clean up in the new video game market. Their strategy seems to depend on cartridges which can contain as much as 125,000 bytes of ROM memory. Their games come in two flavors: a somewhat familiar-seeming cartridge, plus a credit-card size "game card." Sega's machine costs \$120.00 (\$150.00 with its gun). Both Nintendo's and Sega's machines come with more advanced accessories. Each of the companies offers a gun to shoot at the screen, and Nintendo has a robot which responds to what's on-screen.

Instead of offering new accessories or large-memory game cartridges, Atari is giving us a choice of two products. Their 2600 game machine is a smaller, lighterweight version of the venerable 2600VCS that's been on sale for almost ten years. Its \$40.00 price tag includes one joystick.

The 7800 costs \$80.00 and is, essentially, the same machine the old Atari unveiled two years ago. The major difference is that the "new" 7800 comes with **Pole Position** II as a cartridge, rather than built in. The 7800 offers better sound and graphics than the 2600, but can use all of the 2600 game cartridges without an adapter.

How do all these video game machines compare with one another? The 2600 is definitely old technology, compared to the other three. Graphics, sound and game options just can't compete. As far as sound and graphics go, the Nintendo, Sega and 7800 are quite similar. The Nintendo and Sega have the advantage of gun controllers to use with shooting-type games. The Sega seems to have a slight edge on graphics, but lacks the robot accessory of the Nintendo. And, with the ten or so 7800 games plus the hundreds of 2600 games, the 7800 can play the most software.

A more important question for the Atari computer user is: how do these machines compare with existing 8-bit and ST computers? Clearly, there's no comparison with



Time Bandit.

the Atari's 16-bit computer. Rainbird's **The Pawn**, MichTron's **Time Bandit** and FTL's **Sundog** are examples of the superior sound and graphics possible on the ST. The 8-bit Atari computer games can be either better or worse. Some of the Lucasfilm games, from Epyx, have better graphics than I've seen on any of the three game players. On the other hand, a mediocre 8-bit game is not as good as say, Sega's **Hang On**, a sort of motorcycle **Pole Position**.

Your decision to buy one of these new game-playing machines will depend on individual taste. The best advice is to try all of them out before you buy. I favor either the Sega or the Nintendo, because of the guns that work with the screen. On the other hand, the amount of game cartridges for these is far less than that available for the Atari 2600 or 7800.

Although some say Atari is really not committed to selling video games, Atari CEO Jack Tramiel's philosophy has always been to sell whatever the customer wants. If the public wants video games, Atari will gladly sell them. And a healthy Atari is good for all of us.



# M/L Editor

# For use in machine language entry

# by Clayton Walnum

M/L Editor provides an easy method to enter our machine language listings. It won't allow you to skip lines or enter bad data. For convenience, you may enter listings in multiple sittings. When you're through typing a listing with M/L Editor, you'll have a complete, runnable object file on your disk.

There is one hitch: it's for disk users only. My apologies to those with cassette systems.

Listing 1 is **M/L Editor**'s BASIC listing. Type it in and, when it's free of typos, save a copy to disk, then run it.

On a first run, you'll be asked if you're starting a new listing or continuing from a previously saved point. Press S to start, or C to continue.

You'll then be asked for a filename. If you're starting a new listing, type in the filename you want to save the program under, then press RETURN. If there's already a file by that name on the disk, you'll be asked if you wish to delete it. Press Y to delete the file, or N to enter a new filename.

If you're continuing a file, type in the name you gave the file when you started it. If the program can't find the file, you'll get an error message and be prompted for another filename. Otherwise, M/L Editor will calculate where you left off, then go on to the data entry screen.

Each machine language program in ANA-LOG Computing is represented by a list of BASIC data statements. Every line contains 16 bytes, plus a checksum. Only the numbers following the word *DATA* need be considered.

M/L Editor will display, at the top of the screen, the number of the line you're currently working on. As you go through the line, you'll be prompted for each entry. Simply type the number and press RETURN. If you press RETURN without a number, the default is the last value entered.

This feature provides a quick way to type in lines with repetitions of the same number. As an added convenience, the editor will not respond to the letter keys (except *Q*, for "quit"). You must either enter a number or press RETURN.

When you finish a line, M/L Editor will compare the entries' checksum with the magazine's checksum. If they match, the screen will clear, and you may go on to the next line

If the checksums *don't* match, you'll hear a buzzing sound. The screen will turn red, and the cursor will be placed back at the first byte of data. Compare the magazine listing byte by byte with your entries. If a number's correct, press RETURN.

If you find an error, make the correction. When all data's valid, the screen will return to grey, and you'll be allowed begin the next line.

Make sure you leave your disk in the drive while typing. The data is saved continuously.

You may stop at any time (except when you have a red screen) by entering the letter Q for byte #1. The file will be closed, and the program will return you to BASIC. When you've completed a file, exit M/L Editor in the same way.

When you've finished typing a program, the file you've created will be ready to run. In most cases, it should be loaded from DOS via the L option. Some programs may have special loading instructions; be sure to check the program's article.

If you want the program to run automatically when you boot the disk, simply name the file AUTORUN.SYS (make sure you have DOS on the disk).

That's M/L Editor. Use it in good health.

The two-letter checksum code preceding the line numbers here is *not* a part of the BASIC program. For further information, see the *BASIC Editor II*, in issue 47.

Listing 1. BASIC listing.

AZ 10 DIM BF(16),N\$(4),A\$(1),B\$(1),F\$(15),F1\$(15)
,F1\$(15)
BN 20 LIME=1000:RETRN=155:BACKSP=126:CHK5
UM=0:EDIT=0
G0 30 GOSUB 458:POSITION 10,6:2 "Start or Gontinue?";:GOSUB 500:? CHR\$(a)

ZG 40 POSITION 10,8:? "FILENAME";:INPUT F \$:POKE 752,1:?"

FE 50 IF LENGF\$) (3 THEN POSITION 20,10:?
 "";GOTO 40

MF 60 IF F\$(1,2) (>"D:" THEN F1\$="D:":F1\$(
 3)=F5;GOTO 80

KL 70 F1\$=F\$

TN 80 IF CHRS(A)="5" THEN 120

FD 90 TRAP 430:OPEN #2,4,0,F1\$:TRAP 110

40 100 FOR X=1 TO 16:GET #2,A:NEXT X:LINE
 =LINE+10:GOTO 100
 #M 10 CLOSE #2:OPEN #2,2,0,F1\$:GOTO 170

VT 120 TRAP 160:OPEN #2,2,0,F1\$:GOTO 170

VT 120 TRAP 160:OPEN #2,2,0,F1\$:GOSUB 440
 :POSITION 10,12:? "FILE ALREADY EXISTS
 !!":POKE 752,0

UI 130 POSITION 10,12:? "FRASE II? ";:GOS
 UB 500:POKE 752,1:? CHR\$(A) -"n" THEN
 CLOSE #2:GOTO 30
 CLOSE #2:GOTO 30
 CLOSE #2:GOTO 30

MF 160 CLOSE #2:OPEN #2,8,0,F1\$

IE 70 GOSUB 450:POSITION 10,1:? "COLMOIM
 IF CHR\$(A) (>"Y" AND CHR\$(A) (>"y" THEN 130

MF 131: ";LINE:CHRSUN=0

MF 130 IF CHR\$(A) (>"Y" AND CHR\$(A) (>"y" THEN 130

MF 131 ";LINE:CHRSUN=0

MF 130 IF CHR\$(A) (>"Y" AND CHR\$(A) (>"y" THEN 130

MF 170 L20

MF 170 IF CHR\$(A) ("Y" AND CHR\$(A) ("")

MF 170 IF CHR\$(A) ("")

MF 349 IF ((A=RETRN AND NOT EDIT) OR A=B ACKSP) AND L=0 THEN 320 350 IF A=RETRN THEN POKE 752,1:? " ":R ETURN DM \$50-TF A=RETRN THEN PORE 752,1:? ":R

GG 360 FF A\BACKSP THEN 400

50 370 FF A\BACKSP THEN 400

60 FF A\BA



# **Family History**

DIRECT LINES SOFTWARE 4755 Bamboo Way Fair Oaks, CA 95628 48K Disk \$39.95 plus shipping

by Jan A. Iverson

In 1983, a couple of magazines printed letters from Atari owners who pleaded to know if any genealogical software existed for the Atari 8-bit machines.

Genealogy is the study of an individual's or group's familial descent—and it's one of the most popular hobbies in the world. There have been attempts to create genealogical software for the Atari, mainly to arrange "pedigree" charts, but most of these have been somewhat limited. One of the complaints has been that Atari doesn't have an 80-column screen.

In 1984 and 1985, Direct Lines Software began marketing a genealogical software package for the Atari, which rivals those put out for the "big guys."

Family History can print "Pedigree" or "Family Group" charts to your screen, or to the printer. The lack of an 80-column screen doesn't hamper Family History, because you can toggle back and forth between three Input/Update screens.

The main menu has the following options: File Manager, Print/View, Pedigree Chart, Utility and Sortdex. Each of these options contains a copy of the main menu, so you return to it without reloading.

Your first step is to choose the Utility section, to format and initialize disks. You are then asked for the name of the data file, as well as the name of the index.

The real key to organization of the program is left to you. You can either choose to set up your own identification pattern, or let the computer generate one for you.

I highly recommend that you choose the former option.

An eight-character field is open to set up your identification number. Let's say you choose A001 for yourself. For your father, you might select B001, and, for your mother, C001. You could continue this by assigning your grandfather on your father's side, B002, and his wife. B003. Your maternal chart could continue the "C" series. The program allows up to fifteen children per record, so you could use (for yourself) A001A as the first child, and so on. For your father, the children would be B001A and so on (be sure to include yourself in the right order as A001).

The input/update screens are easily accessed from the File Manager, and consist of three screens which you may flip back and forth, by pressing OPTION to go forward, or SELECT to go backward.

The first screen starts with the identification number you've selected for the individual you're working with. The => cursor is positioned at the top line, and when you press RETURN, all of your data is entered at the bottom of the screen: the complete name of the individual, birth information, and statistics covering marriage through death.

The next screen contains data you may enter for place buried, and the identification numbers for mother, father and up to three spouses. Also, the screen has room for the identification numbers of three children. The final screen contains the rest of the children (up to fifteen) and a comment line

At any time, you may use the < key to

move the => cursor up a line or the > key move down a line, either to enter new or replace existing data. When you are satisfied that the information is correct, press START. The record is then ready to save. After this, you're prompted to input or update any other records.

A real savings in disk space is gained by using the "compress" feature of the Utility section. If you have deleted any records or have any blanks in your record, this part of the program selects by index only those records which are appropriate, and writes them to another disk.

Multiple disk drives are supported. I would recommend at least two, since a certain amount of disk swaps are needed if you only have the one drive.

The Print/View and Pedigree Chart options from the main menu work in this way . . .When one of the programs is loaded, you're prompted from its menu to enter the identification number of the individual you wish to print out—in the cases of the Family Group or the Pedigree Charts, the individual you wish to start with. The program accesses the Identification Index and buildd the charts from data you've typed in and saved to disk. If you have no information for that individual, the information line prints a question mark (?). Again, you have the choice of printing to the screen

The Sortdex option allows you to choose an alphabetical sort by last name, or a sort on the identification number. You can then print this out, to keep track of your identification number assignments.

I thought Family History easy to work



with, but found a couple of things annoying. When entering data, my fingers decided to do "their own thing," and I hit the BREAK key. The program trapped the mistake all right, but I lost all the new information and had to start over again. Also, the program only has a two-character field for state. That's okay for the United States, but when you get into other countries, it doesn't work well.

I called the author and learned that he's fixing the BREAK key problem. It will be alleviated in the next update. The state/country dilemma is a little more difficult, and the solution at hand is to produce an authorized two-character state code and country code in the appendix. The author has agreed to include those updates in the next user documentation.

The disk is unprotected. The author recommends you make a backup disk right off and put the original in a safe place, using the backup as your primary disk.

If you'd like to see how Family History works, there's a demo disk available for \$5.00. This takes you through the screen input/update and sorting of the index.

All in all, I think Direct Lines Software should be commended on producing such a professional—and sorely missed by some—work for the Atari computer.

Jan A. Iverson works for Chevron as a Computer Programmer, and has been programming for fifteen years. Having bought his first Atari in 1983, he now has a 130XE and a 520ST. He's president of the Delta Atari Computer Club in Antioch, California.

# Renting Software, Five years ago, we were ahead of our time. Haven't You Caught Up Yet? Call toll-free outside Texas: 1-800-433-2938 - Inside Texas call: 817-292-7396 WEDGWOOD RENTAL 5316 Woodway Drive Fort Worth, Texas 76133

CIRCLE #133 ON READER SERVICE CARD

# **MOVING? DON'T MISS** A SINGLE ISSUE Let us know your new address right away. Attach an old mailing label in the space provided below and print your new address where indicated. 19043 New subscription. Please allow 4 to 8 weeks for your label to insure prompt and proper extension YOUR SUBSCRIPTION? subscription. Please include a current PA 625, HOLMES, to the U. This rate limited BOX poxes

copy to be mailed. Check the appropriate Payment enclosed. \$28.00. ST-LOG, Renewal address | first QUESTION IS NOT HANDY, PRINT OLD ADDRESS IN THIS SPACE. ATTACH LABEL HERE State Street Address (IF LABEL



by Winston Douglas Wood SSI 1046 N. Rengstorff Avenue Mountain View, CA 94043 ST Disk \$39.95

by Steve Panak

When it comes to role-playing games, unless one has something special to offer, each tends to blur into the next. The attributes of the games—the battles, the riches and the quests—are so similar that it's often difficult to tell them apart. What SSI's newest derivative, **Phantasie**, offers us is enough originality to rise above the vast pool of similar games, and enough value to make it a required volume in any serious gamer's library.

The plot and action are familiar. You begin by creating characters with randomly generated attributes: strength, intelligence, dexterity, constitution and charisma. After naming each person in your band of up to six characters (strength in numbers), you find yourself in the town of Pelnor. Here, as is possible in each of the towns you enter, you can learn skills and spells, divide your treasures, rest, or consult the mystic. You could even delete, create and add new characters, should some of your warriors have fallen upon hard luck (or a knife) in that last encounter.

What is a role-playing game without battles? One might just as well ask, what is the computer without the monitor? Both are necessities, and **Phantasie**, again, does not let us down. As your alter-egos grow in power, so do your foes increase in number, strength and frequency of encounters with you.

The battles are graphic. An encounter

screen replaces the typical map. Your valiant band of warriors occupies the bottom of the display, while the top is filled with creatures of every description. In rotation (unless you—in a cowardly move—chose to flee), each person takes his turn wielding weapon or magic. And, as with all hits game's control operations, the mouse is the input device of choice.

This was my favorite part of Phantasie. Using the mouse was effortless, as pulldown menus contained each of the many (and varied) options, both in battle and in town. Need to know about a party member's health? Click on that option, then on the member's name. Need to orchestrate a battle? Click on the member's name, then on one of the fight options. If you click on cast, a submenu opens up with that character's available spells. To complete the incantation, simply click on the spell of your choice. Even moving about is mouse controlled: click on the compass, or ahead of your party in the direction you'd like to move. I have never played another adventure game so effortlessly.

One important aspect of this type of entertainment is the uncertainty of venturing into new territory. Going hand in hand with this is the creation and upkeep of the maps. Phantasie corrects the shortcomings of many computer fantasies in these areas. Most of its vast sixteen-screen area is hidden from view (blacked out) when you enter it. As you move along, the area around you becomes visible, and this visible territory remains in view even after you leave

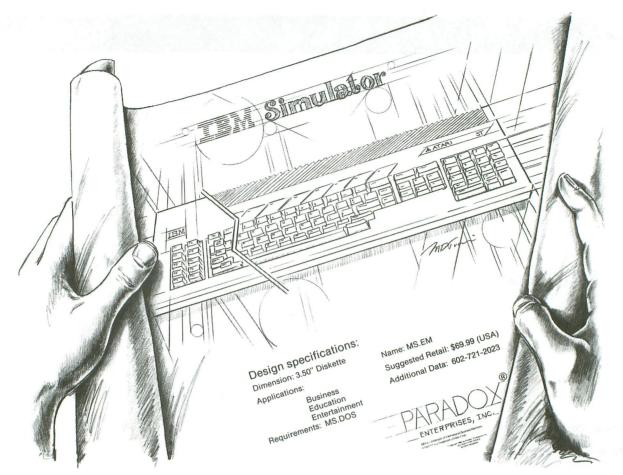
and return. The same thing occurs in the many dungeons of **Phantasie**, where secret doorways and passages abound.

The manual is in line with SSI's usual standards—superb. The 28-page booklet covers the rules quite nicely, though I was a bit confused by the section on machine-specific information. But, after just a few minutes in the kingdom, I became an expert. Other sections explain the adventurer characteristics, as well as adventures, encounters, magic and treasures. Those familiar with role-playing will easily adapt to this system, while those unfamiliar with the genre will quickly learn.

On the down side, there are a lot of disk accesses, which slow the game, but I'm used to that in adventures. Also, while I tested the ST software, an 8-bit version is promised, as well as a sequel, though neither is available yet. Still, if they're anything like this game, I can see we adventurers have a lot to look forward to.

Phantasie is fantastic.

The author wishes to thank The Magic One Computer Shop of Barberton, Ohio for their assistance.



CIRCLE #155 ON READER SERVICE CARD

# ATARI ST BEST SELLERS!













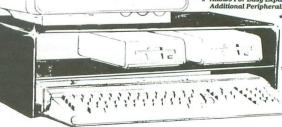
Over 30 quality titles. Send for our latest catalog. Dealer inquiries welcome.



THE COMPLETE DESKTOP COMPUTER CENTER

FOR **ATARI 1040 and 502ST** 

- \* Improved Drive Cooling
- All System Components Are Organized In An Easy To Use Order
- Cabling Is Safely And Efficiently Placed Behind The Stand
  - Allows For Easy Expandability Of Additional Peripherals



Attractive Styling Allows "The Last Stand"" To Blend Into Surrounding Decor High Impact Ac

# Specifications:

12" Deepx21" Widex7" Tall DIMENSIONS:

MATERIAL: COLOR: CAPACITY:

High Impact Acrylic Smoke Gray

1 Keyboard, 2 Floppy Drives, Modem, Monitor, and Hard Drive.

suggested retail ONIX \$44.95

DEALERS INVITED CALL (619) 471-2040

O&R

165 N. Balboa St., C-14 San Marcos, California, 92069

# The Atari ST's first full-function MIDI multi-track recording studio MIDISOFT STUDIO

- Fast real-time record, playback, overdub
- 32 independent tracks
- 30,000+ notes per song
- Designed for ease-of-use
   No commands to memorize
   Mouse, menu, graphics-oriented
   Tape recorder-style controls
- Flexible region editing:
   Insert, Delete, Erase, Paste
- Selectable time-signature
- Uses all MIDI signals, including pitch bend and keystroke velocity
- Full disk-storage filing system
- Step record for note-by-note entry
- Real-time tempo change and track mixing
- Optional metronome, or pulse set by drum machine
- Manual included

Hardware required: Atari ST and MIDI instrument

# MIDISOFT STUDIO \$99

INTRODUCTORY PRICE (demo disk-\*10) 30-day money back guarantee



P.O. Box 1000, Bellevue, WA 98009

CIRCLE #143 ON READER SERVICE CARD

# **Good Stuff!**

• Free Shipping •
• Free Order Line •
• Newsletter •
• Money Back Guarantee •
• Ouick Service •

Looking for good low cost software for your Atari-ST as well as discount prices on supplies, hardware and 100's of software packages, you've found it!

Call or send for our Get Acquainted Variety Disk, it's only \$10 postpaid and contains 10 quality programs ready to run. With your order you will receive our newsletter and catalog!

Over 50 disks of public domain software as low as \$4 a diskette, each with dozens of programs! The closest thing to free software. Call or send for list!!!

Call our ST bulletin board!!! (517) 628-2943 6pm-8am EST

# COMPUTER SOLUTIONS NORTHWEST

P.O. BOX 192 BENZONIA, MI 49616 (616) 325-2540

CIRCLE #144 ON READER SERVICE CARD



ARTWORX 1844 Penfield Road Penfield, NY 14526 ST Disk \$39.95

by Steve Panak

Well, up till now, I thought I'd seen just about everything. I mean, shooting flying saucers against a phosphor star backdrop, devouring little multicolored ghosts with a flap-flap-trapping yellow mouth; somehow, I can accept these as "normal." But now. . .well, they've just gone too far.

Strip Poker needs practically no explanation. I've never run across a game which was so simple, so straightforward. In keeping with the spirit of the program (leaving nothing to the imagination), I'll describe it to you as well as possible, given the constraints of good taste (of which this game has not a whit).

If you know how to play poker, you know how to play the game. This is five-card stud, with three raises allowed. You can draw up to five cards. There's nothing wild—this is not a game for wimps.

Entries are entirely through the mouse. First, you select your opponent. The game disk comes with two female opponents, Suzi and Melissa. Suzi is a slightly inferior player. Should you require additional adversaries, more data disks can be obtained with both female and male strippers, at a modest cost. This game is completely nondiscriminatory.

The upper two-thirds of the screen is taken up by your reclining opponent; the bottom, by your cards. In the border between the two are seen your various options, such as raise, bet, draw, call or drop. Click on these to make your plays. Smart remarks also appear in this area, meant to

give each stripper his or her own, distinct personality. Usually, the remarks are merely stupid, but they fail to distract from the overall object of the game.

Ah yes...the graphics. By now, all of you should be pretty much excited, quite ready to hear about the graphics. Well, as compared to the girlie magazines available at your local convenience store, they're obviously inferior. However, they are -also obviously-nude individuals, anatomically correct (although slightly exaggerated) in every detail. The game is not for the prudish, although the HELP key should prevent embarrassment (press it, and the screen display blacks out until it's hit again). The unclothed opponents are billed as original works of art, not digitized images, as if to add a touch of class to an otherwise tasteless affair

The manual is a slight sheet of paper, which explains the game fully. As for value, I can tell you that we had a great time playing it. Melissa was a formidable opponent—it took about a week to beat her. But, once both had been beaten, there was little left to do in the game—the conquest was complete.

It's still a nice little program to be able to bring out at a party. The whole game is rather lighthearted—the display reads Click when done looking after you've managed to deprive the girls of their last shred of clothing.

The author wishes to thank The Magic One Computer Shop of Barberton, Ohio for their assistance.

# C CODE FOR THE ST

source code, of course

	45						
<ul> <li>light-weight processes from C functions</li> </ul>							
Coder's Prolog in C	45						
<ul> <li>basic Prolog inference engine</li> </ul>							
Translate Rules to C	30						
<ul> <li>C programs from if-then-else rule sets</li> </ul>							
	25						
<ul> <li>parser generator for LALR(1) grammars</li> </ul>							
	25						
<ul> <li>lexical analyzer generator</li> </ul>							
tiny-c interpreter & shell	20						
<ul> <li>includes tiny-c shell and book</li> </ul>							
C Tools	315						
<ul> <li>grep, roff, hash, pp, exception macros, etc.</li> </ul>							
771 A 44 C 1 777 1							

The Austin Code Works 11100 Leafwood Lane Austin, Texas 78750-3409 (512) 258-0785

Free shipping on U.S. prepaid orders CIRCLE #145 ON READER SERVICE CARD No credit cards

# Megamax C

# Atari ST

# **Featuring**

- One pass Compile In-Line Assembly Smart Linker
- Full Access to GEM routines Register Variable Support • Position Independent Code • and much more...

# System Includes:

- Full K&R C Compiler (with common extensions)
- Linker Librarian Disassembler C Specific Editor
- Code Improver Documentation Graphical Shell

Benchmark	Compile Time	Execute Time	Size
Sieve	70	2.78	5095
"Hello, world"	63	N/A	4691
*Times in se	conds. Siev	e with regis	ster variables.

\$199.95 For more information, call or write:

CIRCLE #146 ON READER SERVICE CARD

Megamax, Inc

Box 851521 Richardson, TX 75085 (214) 987-4931

VISA, MC, COD ACCEPTED





# MODULA-2



- FULL interface to GEM DOS, AES
- and VDI

  Smart linker for greatly reduced
- code size Full Screen Editor linked to compile locates and identifies all errors.
- True native code implementation
- (Not UCSD p-Code or M-code)
   Sophisticated multi-pass compiler allows forward references and code optimization
- Desktop automates
   Edit/Compile/Link cycle
   FileSystem, Real InOut, LongInOut, InOut, Strings, Storage, Terminal
- Streams, MathLib0 and all standard modules
- Directory search pathsSupports real numbers and transcendental functions ie sin cos tan, arctan, exp, In, log, power, sqrt

  3d graphics and multi-tasking
- demos
- CODE statement for assembly code
- 370-page manual
   Installs on Hard disk and RAM disk
- No royalties or copy protection
- Phone and network customer support provided

Pascal and Modula-2 source code are nearly identical. Modula-2 should be thought of as an enhanced superset of Pascal. Professor Niklaus Wirth (the creator of Pascal) designed Modula-2 to replace Pascal.

### Added features of Modula-2 not found in Pascal

- CASE has an ELSE and may contain Dynamic strings that may be any subranges
- Programs may be broken up into
- Modules for separate compilation ■ Machine level interface Bit-wise operators

Direct port and Memory access Absolute addressing Interrupt structure

- Multi-tasking is supported
   Procedure variables
- Module version control
  Programmer definable scope of
- objects
- Open array parameters (VAR r: ARRAY OF REALS;)
   Elegant type transfer functions

Ramdisk Benchmarks (secs)	Compile	Link	Execute	Optomized Size
Sieve of Eratosthenes:	6.2	4.3	3.5	2600 bytes
Float	6.4	4.8	8.3	4844 bytes
Calc	5.5	4.2	3.3	2878 bytes
Null program	5.1	3.2	_	2370 bytes

Sieve; Size = 8190; FlagRange = [0..Size]; FlagSet = SET OF FlagRange; MODULE FlagSet = SET OF FlagRange;

AR FlagSet;

i: FlagRange;

Prime, k, Count, Iter: CARDINAL;

FOR Iter:= 1 TO 10 DO

Count:= 0;

FlagSet: FlagSet(); (' empty set ')

FOR i = 0 TO Size DO

IF (i IN Flags) THEN

Prime:= (i '2) + 3; k:= i + Prime:

WHILE k <= Size DO

INCL (Flags, k): INCL (Flags, k); k:= k + Prime; END: Count:= Count + 1: END; END; END: **END Sieve** 

MODULE Float; FROM MathLib0 IMPORT sin, In, exp, sort, arctan; sqrt, VAR x,y: REAL; i: CARDINAL; BEGIN (\*\$T-,\$A-,\$S-\*) x:= 1.0; FOR i:= 1 TO 1000 DO y:= sin (x); y:= ln (x); y:= exp (x); y:= sqrt (x); y:= arctan (x); x:= x + 0.01;

MODULE calc; VAR a.b.c; REAL; n, i: CARDINAL; BEGIN (\*\$T.,\$A-,\$S-\*) n:= 5000; a:= 2.71828; b:= 3.14159; c:= 1.0; FOR i:= 1 TO n DO c:= c\*a; c:= c\*b; c:= c/a; c:= c/b; END; END calc.

### **Product History**

The TDI Modula-2 compiler has been running on the Pinnacle supermicro (Aug. '84), Amiga (Jan. '86) and will soon appear on the Macintosh and UNIX in the 4th Qtr. '86.

Regular Version \$79.95 Developer's Version \$149.95 Commercial Version \$299.95 The regular version contains all the features listed above. The developer's version supplies an extra diskette containing a symbol file decoder – link and load file disassemblers – a source file cross referencer – symbolic debugger – high level Windows library Module – Ramdisk and Print Spooler source files – Resource Compiler. The commercial version contains all of the Atari module source files.

Other Modula-2 Products

Contains full source plus \$15 connect time to Compuserve Examples – Many Modula-2 example programs to show advanced programming techniques

Sophisticated multi-key file access method with over 30 procedures to access variable length records.

\$49.95

\$29.95

\$24.95

SOFTWARE, INC.

10410 Markison Road Dallas, Texas 75238 (214) 340-4942 Telex: 888442 Compuserve Number: 75026,1331 Telex: 888442

# ST Color Tuner

# by James Luczak

If you've used **NEO-Chrome** or have seen some of the animated pictures created with it, you may have wondered how picture files are animated. Or you may have wanted to learn how to change colors from within a program, instead of having to use the control panel desk accessory.

This article will show you how to change the ST 's color palette and how to rotate colors to achieve interesting "animated" effects. It's very easy to do and takes only a few lines of code. This tutorial is accompanied by a program demonstrating color rotation from ST BASIC. It runs in low resolution only.

### Colors and the 520ST.

The 520ST can display sixteen colors in low resolution, four in medium, and two in high (black or white). The colors displayed are contained in a set of registers referred to as the "color palette." Each of the colors in the palette is selected from the ST's 512 total possible colors, and is made up of a combination of various intensities of the ST's three basic colors: Red, Green and Blue (RGB).

On the 520ST, each basic color can have one of eight intensities, ranging from 0 (low) to 7 (high). Since each basic color can have eight intensities and every color that can be displayed is made up of a combination of the three basics, the total number of different colors the 520ST can display is the product of the number of intensities of each of the three basics: that is, 8×8×8, or 512 colors in all.

### Tuning the color palette.

The color palette is a set of sixteen registers containing the values of the colors to be displayed. Each register is 16 bits long. Figure 1 shows the layout of a color register. Bits 0, 1 and 2 control the intensity of blue; bits 4, 5 and 6 control the green intensity, and bits 8, 9 and 10 control the intensity of red. Figure 2 shows how to derive a decimal from a binary number.

To construct a color, determine the intensity for each of the basic colors (a decimal number between 0 and 7 for red, green and blue) and use the following formula to derive the value to be placed in the register:

 $(Red \times 256) + (GREEN \times 16) + Blue = Color Value$ 

Figure 1. — Color Register Layout.

15	14	13	12	11	10	9	8	7	6	5	4	3	2	1	0
						RED			G	REE	N			BLUE	

Figure 2. — Binary to Decimal.

BINA	ARY	DECIMAL
0 0	0	0
0 0	1	1
0 1	0	2
0 1	1	3
10	0	4
1 0	1	5
11	0	6
11	1,	 

In ST BASIC, colors are referred to by the numbers 0 through 15, which are used with the COLOR command (refer to the ST BASIC Sourcebook). The ST BASIC color number does not match the color register that it controls. Figure 3 (default color settings) shows the relationship between the ST BASIC color number and the color register that it controls. If, for example, you want to change the color of

\$134.77 CALL

\$ 8.97 \$ 7.97

\$ 6.97

\$ 19.50 \$ 24.00

\$ 47.77

\$124.77

\$ 5.77 \$139.77

\$ 59.79

\$ 25.90

1-800-233-6345 ORDERS ONLY

Tholesalers, Inc.
WHOLESALE TO THE PUBLIC WHOLESALE TO THE PUBLIC OST!
BUY BELOW DEALER COST!

Plug-N-Play

STAR MICRONICS NX 10. **\$239.90** LU 1210. **\$199.77** 

DISKETTES

**MONITORS** 

BRODERBUND

Memorex DSDD 5¼"

Precision DSDD 5¼"

Bonus by Verball

Bonus by Verbatim DSDD 5¼"

Sony 3½" DSDD

Sony 3½" SSDD

Winners 3½" DSDD

Samsung 12" Green.....

Nec 1225 Color.

Printship

Companion .

Goldstar 12" Color..... Monitor Cable...... Samsung 14" Color... Sentrek 12" Amber...

ATARI	HARDWARE	

130XE Computer	\$134.90
65XE Computer	.\$ 87.90
800 XL Computer	.\$ 79.90
1200 XL Computer	.\$ 69.90
1050 Disk Drive	.\$134.90
1027 Printer	\$ 99.90
XMM801 Printer	\$199.90
XM801 Modem	\$ 37.90
XC11 Data Cassette	\$ 37.90
Atari Light pen	.\$ 37.77
Atari Touch Tablet	
800 XL Power Supply	.\$ 29.77

# EPSON PRINTERS

LX	80	٧	W	П	r	a	C	to	10							\$259.90
FX	85.															\$379.90
FX	268															\$504.90

### PANASONIC PRINTERS

KXP 1080
KXP 1091\$249.00
KXP 3131 Daisy Wheel \$279.00
Panasonic Ribbons \$ 8.77
Parallel Printer Cable \$ 18.70

### ST SOFTWARE

	Gr State
Hitchhikers Guide to Galaxy \$	
Infidel	
Leather Goddesses of Phobos\$	23.97
Moon Mist\$	23.97
Planetfall \$	23.97
Sea Stalker\$	23.97
Sorcerer	26.97
Spellbreaker\$	29.97
Starcross\$	29.97
Suspect	26.97
Suspended \$	29.97
Trinity	23.97
Wishbringer \$	23.97
Witness	
Zork I\$	
Zork II\$	
Zork III\$	
Final Word\$	87.00
Hex\$	23.97
PC/Intercomm	74.40
F-15 Strike Eagle\$	23.97
Gunship \$	23.97
Silent Service\$	
Soft Spool\$	
Time Bandits\$	
Your Financial Future\$	
A Mind Forever Voyaging \$	
Ballyhoo	
Cutthroats	
Deadline\$	
Enchanter\$	23.97
ST Accounts\$	
Checkminder	
Chessmaster 2000 \$	
Lands of Havoc\$	11.97

### ST SYSTEMS

COLON SISILM	
520 ST Computer	
SF 354 Disk Drive	
SCI 224 Color Monitor	
Basic/Logo/First Word	\$779.0
MONOCHROME	
520 ST Computer	

MONOCHROME
520 ST Computer
SF 354 Disk Drive
SCI 24 Monitor
Basic/Logo/First Word \$56

# 1040 COLOR MONO SYSTEMS

IN STOCK CALL FOR PRICING ..

# KOALD CLOSEOUT

Koald	Muppe	Pad	 		.\$	19.77
		UC D		c c		

Aeroje	t										\$ 20.77
F15 S											
Conflic	t in	Vie	trr	a	١.						\$ 22.77
Gunsh	ip										\$ 22.77
Silent	Ser	vice									\$ 24.77

BATTERIES	INCLUDED

Consultant Paperclip .															\$ 35.97
Paperclip	٧	V	18	ķ	)(	N	١.	٠	•	٠	•	•			\$ 47.77

# ST SOFTWARE

ALT\$	17.97
Animator \$	23.97
Back-up	23.97
Business Tools	29.97
Calendar	17.97
Cards	23.97
Cornerman\$	29.97
D.F.T	29.97
DOS Shell\$	23.97
Easy Record \$	47.97
Echo\$	23.97
Eight Ball	23.97
Flip Side\$	23.97
Gold Runner\$	23.97
Intro to ST Logo \$	29.97
Kissed	
Financial Cookbook\$	
Golden Oldies \$	
New Technology Coloring Book.\$	
Ogre \$	
Skyfox	
Ultima III\$	
Super Huey\$	23.7
Alternate Realty "The City" \$	29.7
Mercenary	23.7

# ATARI 128K Word Processing System

130XE Computer 1050 Disk Drive
1027 Printer Atariwriter Plus
2 Games \$377.77
w/ XMM 801 Printer\$447.77

# ST HARDWARE

520 ST Computer	 .\$399.90
SF 314 Disk Drive	.\$207.77
SF 354 Disk Drive	.\$149.77
SCI 224 Monitor	
SCI 24 Monitor	. \$167.77
SM 804 Printer	. \$199.77

# ST HARD DRIVES

Atari 20MB								\$	649.90
Supra 10MB.								\$	629.90
Supra 20MB.								\$	639.90
SUPRA 30MB		,	,					\$	829.90
SUPRA 60MB								\$1	789.90

# 8 BIT BACK-UP PROGRAM

Chipmunk																			\$ 29.77
-	-	-	-	-	-	-	-	-	-	-	-	-	-	-	-	-	-	-	

ACCOLADE																
Dam	Buste	rs													\$	17.90
																17.90
																17.90
Law	of the	W	e	st											\$	17.90

# XLENT SOFTWARE

First XLENT Word Processor Miniature Golf

# ST SOFTWARE

	м-Сору	47.97
	M-Disk	
	M-Dupe	
	Major Motion\$	23.97
	Mi-Term	
	Michtron BBS\$	
	Michtron Utilities	35.97
	Mighty Mail	
	Mission House\$	
	Mud-Pies	
	Personal Money Management. \$	
	Pinball Factory\$	
	Pro Football Wizard \$	
	VIP Professional \$	
	Personal PASCAL\$	
	Person Prolog\$	
	Autoduel \$	
	Data Manager ST\$	
	Super Graphics ST\$	
	Swiftcalc St\$	
	Sylvia Porter\$	
	Sylvia Porter Vol 2\$	
-		

# ST HARDWARE

520 ST Computer	\$399.90
SF 314 Disk Drive	\$207.77
SF 354 Disk Drive	\$149.77
SCI 224 Monitor	\$297.77
SCI 24 Monitor	\$167.77
SM 804 Printer	\$199.77

### ST HARD DRIVES

Atari	20MB									\$	649.90
Supra	10ME	3.								\$	629.90
Supra	20ME	3.								\$	639.90
											829.90
SUPR	A 60M	B								\$1	789.90

# JOYSTICKS / ACCESSORIES

WILCO The Deep	40 77
WICO The Boss\$	10.77
WICO Ball\$	14.77
WKOS Way\$	18.77
Kraft\$	8.77
Recoton Big Shot\$	11.77
51/4" Drive Cleaner\$	8.77
51/2" Drive Cleaner\$	9.77
CRT Cleaner\$	14.77
800 XL Cover\$	7.77
520 ST Cover\$	9.77
Drive Cover ST\$	7.77
1050 Cover\$	7.77
1025 Cover\$	7.77
1017 Cover\$	7.77
130 XE Cover\$	7.77
1224 Cover \$	11.77

Bank St. Writer \$ 32.90	HABASpell
SYNAPSE	HABAView
Syncalc         \$ 32.77           Synfile +         \$ 32.77           Templates         \$ 14.77           Synchron         \$ 32.77           Syntrend         \$ 32.77	Mailroom Professional Business Golden Path Guild of Thieves Pawn Starglider

# ST SOFTWARE

Dealles Musiculsc	11.01
Classics Musidisc\$	11.97
Midiplay	29.97
Regent Base\$	59.97
Regent Pak\$	29.97
Regent Word\$	29.97
Regent Word II Gem Version \$	59.97
Spell Checker\$	29.97
E-Z Calc\$	41.97
Help Calc\$	14.97
Help-mate \$	
Helpmate	
Inventory Master\$	59.97
Word Writer ST\$	47.97
Mega Font ST\$	23.77
Rubber Stamp ST\$	28.77
ST Music Box\$	
Copy II ST\$	23.77
VIP Lite\$	
Space Quest\$	29.97
Ultima II\$	
Winnie the Pooh\$	

# ST SOFTWARE

HABA Special\$	87.43
HABA Writer\$	
HABADEX Phonebook\$	35.97
HABAMerge	23.97
HABASpell\$	23.97
HABAView\$	44.97
Hippo-C	44.97
Home Accountant\$	44.97
Mailroom	44.97
Professional Business Letters\$	29.97
Golden Path\$	
Guild of Thieves\$	23.77
Pawn	23.77
Starglider	23.77
Hippo Computer Almanac \$	20.97
Hippo Disk Utilities \$	
Hippo Eprom Burner\$	
Hippo Jokes and Quotes\$	
Hippo Ramdisk\$	20.97
HippoArt I\$	23.97
HippoBackgammon	23.97
HippoConcept	53.97
HippoLedger	
HippoPixel	
HippoSimple	29.97
HippoSpell	
HippoWord	
HippoWord Fonts	
Cambridge Lisp	
ISO PASCAL	
Lattice C Compiler	
Macro Assembler	
Menu	
General Ledger	
Kempelen	23.97
King's Quest II	
King's Quest	
King's Quest III	
Payroll	59.97
Series Bundle (CD,AR,GL)	119.97

ORDERS ONLY

CUSTOMER SERVICE OR IN FLORIDA (305) 538-1364 FREE FREIGHT ON ALL ORDERS OVER \$100.00

Orders under \$100.00 add \$4.00 shipping and handling. C.O.D. orders add \$4.00.

prices reflect a 3% cash discount. Add 3% for VISA/MC

Personal checks allow 2 wks for processing Prices Subject to Change Without Notice ORDERS RECEIVED BEFORE 12:00 PM WILL BE SHIPPED SAME DAY. Florida residents add 5% sales tax ST BASIC color number 6, you must change the value in color register number 3.

### Using a new color palette.

So far, we've learned how to construct new colors. But how do we get the ST to use the new color palette? This is the easiest part of the whole process.

During every VBI (Vertical Blank Interrupt), the ST checks memory location 1114 for the location of the color palette. If the value is 0, the ST uses the current palette. If it is nonzero, the ST will use this value as a pointer to the new color palette.

To make a new color palette, we must do the following: (1) dimension an integer array to 15; (2) install the new color values into the array; (3) find the address of the beginning of the array; and (4) poke this address into location 1114.

For example:

```
10 dim palette%(15)
20 att=1114
30 for x=0 to 15:read palette(x):
next x
40 poke att, varptr(palette%(0))
50 data 10,20,30,40,50,60,70,80,
90,22,44,33,55,66,45,69
```

Line 10 dimensions integer array PALETTE% to 15. Line 20 puts the address 1114 into the double precision variable A.

Line 30 reads new color values into PALETTE%. Line 40 puts the address of the beginning of the PALETTE% array into memory location 1114.

Line 50 contains the new color values.

Note 1: Elements 0 through 15 of the PALETTE% array correspond to color registers 0 through 15, not, as one might think, to the ST BASIC color numbers 0 through 15.

Note 2: Refer to the ST BASIC Sourcebook for more information about the VARPTR command.

Since memory location 1114 is checked at every VBI, you can change values in the new palette array (PALETTE% in the example) and load the address of the array into location 1114 as often as you like. This is how the color rotation is achieved in the demo program. By shifting values in the new palette array and poking the address of the array into location 1114, you can create a number of different effects.

### The figures.

Figure 3, which follows, Default Color Settings, shows the ST BASIC color number, the color register associated with the color number, default color, default color decimal value and the RGB values needed to create the color with the desk accessory control panel.

Figure 4, the final figure on this page, shows the Default Color Register Addresses. This table contains the addresses of the color registers used when the system is first booted. When memory location 1114 is poked with a pointer to your own color registers, these boot-up addresses are no longer used.

Figures 1 and 2 are explained in the text above (see the section "Tuning the color palette").

Figure 3. — Default Color Settings.

COLOR	COLOR REGISTER	DESCRIPTION	VALUE	R.G.B. SETTING		
	REGISTER			R	G	В
0	0	White	1911	7	7	7
1	15	Black	0	0	0	0
2	1	Red	1792	7	0	0
3	2	Green	112	0	7	0
4	4	Blue	7	0	0	7
5	6	Dark Blue	5	0	0	5
6	3	Brown	1312	5	2	0
7	5	Dark Green	80	0	5	0
8	7	Grey	1365	5	5	5
9	8	Dark Grey	546	2	2	2
10	9	Cyan	119	0	7	7
11	10	Dark Cyan	85	0	5	5
12	12	Magenta	1799	7	0	7
13	14	Dark Magenta	1285	5	0	5
14	11	Yellow	1904	7	7	0
15	13	Dark Yellow	1360	5	5	0

Figure 4. — Default Color Register Addresses.

001.00			
COLOR REGISTER	ST BASIC COLOR	HEX ADDRESS	DECIMAL ADDRESS
0	0	\$FF8240	16745024
1	2	\$FF8242	16745026
2	3	\$FF8244	16745028
3	6	\$FF8246	16745030
4	4	\$FF8248	16745032
5	7	\$FF824A	16745034
6	5	\$FF824C	16745036
7	8	\$FF824E	16745038
8	9	\$FF8250	16745040
9	10	\$FF8252	16745042
10	11	\$FF8254	16745044
11	14	\$FF8256	16745046
12	12	\$FF8258	16745048
13	15	\$FF825A	16745050
14	13	\$FF825C	16745052
15	1	\$FF825E	16745054

### The program listing.

This is the source code for the demo program. The demo simply draws a number of ellipses, each smaller than the previous one, then rotates their colors. You've seen similar demos before. This one shows how to rotate colors from BASIC on the ST. The program comments describe how the color rotation is accomplished.

# Listing 1. ST BASIC listing.

100 '\* COLOR ROTATION DEMO PROGRAM \*
110 '\* By James Luczak \*
120 dim dp%(15),np%(15),cl(14):a#=1114
130 fullw 2:clearw 2
140 'LOAD DEFAULT COLOR SETTINGS
150 for x=0 to 15:read dp%(x):next x
160 'LOAD COLOR REGISTER ORDER
170 for x=1 to 14:read cl(x):next x
180 'DRAW ELLIPSES
190 x=151:y=83:x1=150:y1=82:c=1

# ST Color Tuner continued

```
200 for i=1 to 30:color 1,cl(c),1:pell
ipse x,y,x1,y1
210 x1=x1-5:y1=y1-2.6:c=c+1:if c>14 th
en c=1
220 next
230 'ROTATE COLOR REGISTERS FORWARD
240 for sht=0 to 3
250 for p=0 to 15:read np%(p):' Load C
olor Palette array
260 next p:inc=1
270 np1=np%(15)
280 ROTATEUP:
290 np2=np%(1)
300 for i=1 to 14
310 np%(i)=np%(i+1)
320 next i
330 np%(14)=np2
340 np2=np1
350 inc=inc+1
360 if inc)100 then goto ROTATEDN
370 poke a#,varptr(np%(0)):'Poke 1114
with address of New Palette array
380 for d=1 to inc:next d:'Delay
390 goto ROTATEUP
400 'ROTATE COLOR REGISTERS BACKWARD
410 ROTATEDN:
420 inc=0:np1=np%(1)
430 ROTATEDN1:
440 np2=np%(14)
450 for i=14 to 2 step -1
460 np%(i)=np%(i-1)
470 next i
```

# Introducing Regent Base with



# I III Regent Express

# For people who don't want to program

Now with our new **Regent Express** you can make use of the most powerful **GEM** database for the **Atari ST**, without programming! Now all the information you need for day-to-day management tasks is at your fingertips. **Regent Base** is **GEM** based, **point and click the mouse** and you can create a new database, edit existing information, and produce complex reports summarizing any information in any database!

# For people who do want to program

The new version of **Regent Base** is packed with twelve new commands, more **GEM** functions, check writing functions, much faster sorting and indexing, and the ability to use data from other software. **Regent Base's** procedural language is easy to use and state of the art. You can even import files from **DBman** $^{\text{\tiny M}}$  and **H&D Base** $^{\text{\tiny M}}$ .

Either way, the choice is yours.

H&D Base is a registered trademark of H&D Software.

DBman is a registered trademark of Atari Corp.



REGENT SOFTWARE

7131 Owensmouth, Suite 45A • Canoga Park, CA 91303 • (818) 882-2800

CIRCLE #149 ON READER SERVICE CARD

480 np%(1)=np2 490 np2=np1 500 inc=inc+1 510 if inc>100 then goto ENDROTATE 520 poke a#,varptr(np%(0)):'Poke 1114 with address of New Palette array 530 for d=inc to 100:next d:'Delay 540 goto ROTATEDN1 550 PROGRAM END 550 'PROGRAM END 560 ENDROTATE:next sht 570 poke att,varptr(dp%(0)):'Poke 1114 With address of DEFAULT PALETTE array 580 ?chr\$(7);:end 590 'DEFAULT COLOR REGISTERS VALUES 600 data 1911,1792,112,1312,7,80,5,136 5,546,119,85,1904,1799,1360,1285,0 610 'COLOR REGISTER ORDER 620 data 2.3.6.4.7.5.8.9.10.11.14.12.1 620 data 2,3,6,4,7,5,8,9,10,11,14,12,1 5,13 630 'NEW COLOR PALETTE VALUES 640 data 0,1,2,3,4,5,6,7,119,7,6,5,4,3 ,2,1 650 data 0,16,32,48,64,80,96,112,1792, 112,96,80,64,48,32,16 660 data 0,256,512,768,1024,1280,1536, 1792,1904 670 data 1792,1536,1280,1024,768,512,2 680 data 0,1793,1809,1825,1841,1857,18 73,1889 690 data 1905,1889,1873,1857,1841,1825 ,1809,1793

### ST CHECKSUM DATA.

(see issue 41)

100 data 615, 796, 97, 505, 369, 263, 953, 305, 327, 716, 4946
200 data 345, 211, 271, 928, 38, 8, 60, 723, 741, 622, 3947
300 data 972, 98, 273, 722, 384, 654, 188, 194, 228, 460, 4173
400 data 929, 671, 381, 833, 717, 84
5, 121, 290, 626, 401, 5814
500 data 643, 316, 183, 15, 458, 63, 2, 567, 75, 774, 3096
600 data 349, 305, 207, 969, 206, 44, 894, 153, 730, 56, 3913

# ST notes

by D.F. Scott

# Newsworthy happenings in the ST world.

Definite Maybes Dept.

Electronic Arts, a software publisher known to Atari enthusiasts by several other titles (some not mentionable here) was noted for its adamant support of the Amiga, as opposed to the ST. Still, having distributed such items as the Origin Systems Ultima III, EA kept a few sensors in the water, to see if the ST's buying public made waves.

Apparently, the ST tidal wave washed EA right into the middle of the third-party developers' aisle, in Atari's booth at

the fall COMDEX.

Electronic Arts' Public Relations Manager Charlotte Taylor told us that Skyfox began shipping in November, with Chessmaster 2000 following. Of EA's own product line, we should expect to see these ST titles for an approximate second-quarter 1987 release: The Bard's Tale, Arctic Fox, the widely-less-than-popular Financial Cookbook and a new item, the New Technology Coloring Book, described by Taylor as a "computerized color-by-number program," presumably compatible with NEO-Chrome and DEGAS.

The company is also planning to distribute the Origin Systems ST translations of **AutoDuel** and **Ogre**, both popular Steve Jackson board games. **Ogre** for the XE, by the way, operates in a manner somewhat akin to GEM.

Also on the distribution list is **Software Golden Oldies**, which should feature for the first time ST renditions of **Pong** and the artificial psychologist **Eliza**.

Some unanswered questions... First, how soon will we be seeing Marble Madness for the ST, if at all? Second, will EA produce a port-over of its "Deluxe" series of graphic arts software? Deluxe Paint and Deluxe Video have been two reasons for buyers to purchase an Amiga, but graphic arts software is so abundant for the ST that competition may just keep EA out of the market.

Does this surge in Electronic Arts support of the ST represent a reversal of the company's original stance, thus jeopardizing its relationship with Commodore? Although Taylor admits the company has "definitely lagged" in producing ST material, she says EA feels the ST is "turning into a viable market." Concludes Taylor, though, "The trend will definitely show that we're supporting the Amiga over the ST. . We're not supporting the ST up front in quantity, as much as in quality." She predicts the ratio in quantity of EA Amiga software to ST will be 5-to-1 throughout 1987.

# GDO\$.

The furor began when independent ST software developers were told by someone at Atari Corp. that it would be charging them a \$500-per-year licensing fee for using the completed version of GDOS (the Graphics Device Operating System) in their programs. GDOS is a missing portion of the ST's TOS, presumably about 9K in length, which allows rudimentary shapes and lines to be stored into a shape table or "metafile," and lets these shapes be displayed on a CRT, or printed on a high-resolution dot-matrix printer.

The first to voice an opinion against the fee was Regent Software President Frank Cohen, who started by writing a diplomatic letter to Atari CEO Jack Tramiel—then published that letter on such databases as Delphi and CompuServe. Long-winded debates began on both networks, arguing whether or not Atari had the right to place a fee on development using what originally was to have been an integral part of the ST's internal OS.

Yet one Atari executive denies that the corporation has made a final decision on imposing the fee, and claims the issue has already been overstated and overexploited. Nonetheless, Regent's Cohen has told us his company is planning to develop an in-house substitute for GDOS, called RDOS, which will be integrated with future products,

or revisions, to provide high-resolution fonts for dot-matrix printers. Cohen says he will be happy to upload the basic RDOS routines to Delphi for publicdomain distribution.

Cohen also stated that Regent is willing to support Big Kiss, a hardware expansion for the ST from QMS which includes 640K of temporary-allocation-only RAM (for RAMdisks, or for the 200K+ printer drivers GDOS or RDOS would require), as well as downloadable fonts for Epson-compatible dot-matrix printers.

"Right now," Cohen told us, "Regent would like to have a standard operating system. If we're forced to write our own standard, we will—but I'm sure almost nobody will support us. Regent is not in the business of creating standards."

"The AES and VDI modules of GEM," he continued, "are not complete unless they have GDOS included. GDOS is what pulls them all together and makes everything basically device-independent." Cohen claims it would be contrary to the original intent of the ST's developers for Atari "to turn around and say, 'We're going to ship an incomplete operating system,' and then, later on, charge a licensing fee to use the other part of the operating system."

In Cohen's letter to Tramiel, he writes, "We feel very strongly that the devotion of time and resources to learning the intricacies and nuances of the GDOS software would not be wise, compared to the same investment to develop a similar set of software on our own." Replying to such comments, an Atari spokesperson said he feels a fee might be necessary in order for the corporation to keep control of software developments, to make sure they are performed properly.

No word as to whether a fee would affect existing programs using GDOS, or whether Digital Research —GDOS originator—would uphold such a fee, or apply one themselves to their own GDOS releases. We'll keep you informed as the situation develops.

# Back Issues



Send your check or money order to **ANALOG Computing Back Issues**, P.O. Box 625. Holmes. PA 19043. MasterCard and VISA orders. call 1-800-345-8112 (in Pennsylvania, 1-800-662-2444).



Back issues on 51/4-inch disk \$12.95 each, plus \$3.00 shipping and handling. Issues 35 and up are available in this format. ISSUE 33 • An Intro to MIDI • Note Master • Syntron • BASIC Bug Exterminator Assemble Some Sound • C.COM • Mince (ST)

ISSUE 34 • Dragon's Breath • Multiple Choice Vocabulary Quiz • Elevator Repairman Assemble Some Sound Part 2

ISSUE 35 (also on disk) • Hide and Seek • Printers Revisited • Bonk • Turtle 1020 • G: ISSUE 36 (also on disk) • Sneak Attack • Maze War • Nightshade • Solid Gold

Input Routine • Rafferty Run ISSUE 37 (also on disk) ● Speedski ● Index to ANALOG Computing (15-36) ● Master Disk Directory ● Halley Hunter ● Bank Switching for the 130XE

ISSUE 38 (also on disk) . Color Alignment Generator . Incoming! . DLI Maker . Air Hockey • ST Color Palette

ISSUE 39 (also on disk) • Super Pong • Unicheck (updated) • C-Manship Part 1 Program Helper
 Adventurous Programming Part 1
 ST Software Guide

ISSUE 40 (also on disk) • Clash of Kings • Micro-Mail • Koala Slideshow Program Adventurous Programming Part 2
 Mouser

ISSUE 44 . RAMcopy! . The 8-Bit Parallel Interface . Arm your Atari . Blast! • D:CHECK in Action! • ST-Log 4

ISSUE 45 • Stencil Graphics • Roll 'Em! • RAM DOS XL • LBASIC • Using BASIC XL's Hidden Memory • ST-Log 5

ISSUE 46 ● Magic Spell ● Moonlord ● Soft Touch ● La Machine ● June CES ● Launch Code ● ST-Log 6

ISSUE 47 ● DLIs: A minute to learn ● Deathzone ● BASIC Editor II ● • The ANALOG Database ● DiskFile ● ST-Log 7

ISSUE 48 • M-Windows • Cosmic Glob • DLIs - Part 2 • Modem Chess Status Report • ST-Log 8 ISSUE 49 • The Atari 8-bit Gift Guide • Brickworks • TechPop

• Fortune-Wheel • Smiles and other facial wrinkles • ST-Log 9 ISSUE 50 • Krazy Katerpillars • Atari Picture Storage Techniques • Trails in Action! Scroll-It
 Screen Scroller

Issues 12, 14, 15, 16, 17, 18, 19, 20, 21 and 22 are also still available



P.O. BOX 23

WORCESTER, MASSACHUSETTS 01603



CIRCLE #150 ON READER SERVICE CARD

# **WANTED:**

**USED ST SOFTWARE** 

WE BUY ALL TYPES OF PROGRAMS. CALL OR WRITE FOR COMPLETE PRICE LIST.

WE ALSO SELL USED PROGRAMS FOR UP TO 90% DISCOUNT OFF OF LIST.



P.O. BOX 21121 BILLINGS, MT 59104 (406) 248-8306

CIRCLE #151 ON READER SERVICE CARD



CIRCLE #152 ON READER SERVICE CARD



# **INDEX TO ADVERTISERS**




READE	ER SERVICE # ADVERTISER PAGE #	READ	ER SERVICE # ADVERTISER PAGE #
140	Abacus Software	118	Magna Systems
114	Abby's Discount Software	146	Megamax, Inc
104	Alpha Systems7	141	MichTron Corporation
110	American TV	131	Microcube Corporation
_	ANALOG Publishing	132	Microdaft
103	Astra Systems	107	Microtyme
145	Austin Code Works	143	Midisoft, Corp
_	Batteries IncludedOBC	120	Mind Link Communications, Inc
112	B&C Computervision	135	Newell Industries, Inc
152	Beckemeyer Development Tools	117	New Horizons Software
134	Canoe Computer Services	142	O&R International
108	Computability	155	Paradox Enterprises
123	Computer Creations, Inc	125	Protecto Enterprises
106	Computer Games Plus9	149	Regent Software100
127	Computer Mail Order	148	S & S Wholesalers
109	Computer Palace20	130	Side-line Computer56
_	Computer Repeats, Inc	129	Sierra Services
144	Computer Solutions	122	Software Discounters of America
128	COVOX, Inc	151	Software Exchange
115	Electronic One	137	Southern Software
119	Elfin Magic	153	SRM Enterprises
136	Exanimo Products63	111	Starwise Software
150	F.D. Garrett Company	102	Sublogic Corp
154	Games Computers Play	147	T.D.I. Software
105	Happy Computers, Inc	138	Terrific Peripherals66
101	ICD, Inc IFC	113	Unlimited Software
_	Jesse Jones	133	Wedgwood Rental92
116	Kyan Software	121	Xentech
126	Lyco Computer	139	XLent Software

This index is an additional service. While every effort is made to provide a complete and accurate listing, the publisher cannot be responsible for inadvertent errors.



A Wealth of Information

# from the name you can count on



Essential inside info on the ST. Descriptions of sound & graphics chips, internal hardware, I/O ports. Commented BIOS listing. Indispensible reference for your ST library. 450pp \$19.95


Machine Language
Write fast programs for
your ST using 68000
machine language. Explains number systems,
register usage, structures, internal system
routines. 280pp \$19.95



Easy-to-understand format covers the workings of GEM. Examples are in C and assembly. Covers VDI and AES functions and parameters. Serious programers should'nt be without. 410pp \$19.95


BASIC to C

Move from BASIC to C language fast. Parallel examples show techniques and constructs in both languages. Pointers, variables, arrays, data structure. 230pp \$19.95




Fantastic collection of programs & techniques. Programs include: superfast RAM disk; timesaving printer spooler; color print hardcopy; plotter output; accessories. 260pp \$19.95

ST Beginner's Guide
For the first-time user.
Get a basic understanding of the ST. Explore
LOGO and BASIC.
Simple explanations.
Illustrations. Glossary.
Index. 200pp \$16.95



Enhance your programs with these quick-hitters. Explores different languages BASIC, C, LOGO & machine language, using the various interfaces, memory usage, disk access. 180pp \$16.95



Fantastic! Rotate, zoom, and shade 3D objects. Programs written in fast machine language. Learn the mathematics behind 3D graphics. Hidden line removal, shading. 3D animation. 350pp \$24.95

Optional diskettes are available for \$14.95 each. Call now for the name of the dealer nearest you. Or order direct using your credit card. Add \$4.00 per order for shipping. Foreign orders add \$10.00 per item. Call or write for your free catalog. Dealers inquires welcome—over 1500 dealers nationwide.



P.O. Box 7219 Dept. N2 Grand Rapids, MI 49510 Phone 616/241-5510 • Telex 709-101 • Fax 616/241-5021 GCP vs. CompuServe...



Here's what some leading reviewers say about GCP:

ANTIC:

"Superb color graphics online"

ANALOG magazine:

"lends new meaning to the term 'user friendly' "

NOVATARI user group:

"If you're into gaming—even if you only play occasionally—GCP is great"

ABLE user group:

"experience a new dimension of competitive, interactive gaming"

GCP is **THE** online service for Atari users. We are the only online system that offers multiplayer games with full color graphics as well as email and downloads. Access is a local phone call from most U.S. cities. (call TYMNET at 800-336-0149 to find your local number)

GCP is an ATARI-ONLY service, so ALL our downloads (over 2 Megabytes!) are for Atari computers. Don't pay for information about other computers; stay where the excitement is: ATARI!

# And what are the games like?

Lords of Space is our premier space game, with hundreds of players competing in an unlimited galaxy with combat, production, alliances and economics; all controlled via your joystick and all using the full graphics potential of your Atari. Compare THAT with a screen of text!

CyberTank is a tactical game of tank combat played online against up to 15 opponents. Design your own tank in the secret labs and then slug it out with graphic realism on the scrolling battlefield. CyberShip is a naval varient of CyberTank, for the sea going gamer. BioWar is an abstract game for the intellectuals in the crowd.

# Compare and judge for yourself.

Perhaps you are considering subscribing to another online service. Compare GCP to CompuServe and then make your decision! GCP at (717) 848-2660 (voice) to place your order!

COMPARE RATES				
	GCP	Compu- Serve®		
Signup Cost	\$4.95	\$39.95		
Budget rates (1)	\$2.95/hr	\$6.00/hr		
Standard rates (2)	\$4.50/hr	\$6.00/hr		
1200 baud surcharge	none	\$6.50/hr		
Tymnet surcharge	none	\$2.00/hr		

- (1) Budget rates apply 2am-7am weekdays, 2am-10am weekends.
- (2) Standard rates apply 6pm-2am weekdays, 10am-2am weekends.
- All times given are local times.

COMPARE FEATURES				
	GCP	Compu- Serve®		
Atari Only (8 bit & ST)	YES	NO		
Interactive Graphics	YES1	NO		
Online Games	YES1	YES		
Downloads	YES	YES		
Local Phone Call	YES <sup>2</sup>	YES		

- 1. Additional software required. Color service incurs \$0.90 surcharge.
- 2. Local phone call access from most U.S. cities via Tymnet.

**SIGNUP: \$4.95** 

COLOR PACKAGE: \$24.95

Includes signup, color software and manuals. Specify computer: 8 bit Atari or Atari ST.

Add \$3.00 shipping for each Color Package ordered

Atari® is a Trademark of Atari Corporation.

SYSTEM REQUIREMENTS: 48K Atari, disk drive, modem.



112 East Market Street, York, PA 17401 • 717-848-2660 (voice)
Dealer Inquiries Welcome

# THUNDER New!

# The writer's assistant

"extremely fast and flexible . . . destined to make a lot of noise!" - COMPUTES ST

### 3 PROGRAMS IN ONE!

- (1) SPELLING CHECKER 50,000 words
- Real-time mode: program alerts you when you've made a mistake
- Stand-alone mode: have Thunder! check the text after you've finished writing
- Select the correct spelling from a list of similar words - Thunder makes the change instantly
- 2 ABBREVIATION EXPANDER saves you thousands of repetitive keystrokes
- Simply enter a pre-set abbreviation and Thunder! expands it to full form
- 3 DOCUMENT ANALYZER gives you a statistical report including number of words, average sentence length, FOG score and much more!

# ONLY \$49.95 \*NOT COPY PROTECTED

# TIMELINK

# Electronic calendar/diary system

"you'll find Timelink indispensable!" - ST WORLD Your essential tool for planning and record keeping!

- Windows for each day, week, month and year put any combination on the screen simultaneously
- Instant and automatic updating between frames
- Built-in database capabilities let you keep track of expenses, billable hours and other timely data
- Add/Subtract, Time Between Dates and other features help plan ahead

# ONLY \$49.95 \*NOT COPY PROTECTED

# DEGAS

### Design and entertainment graphic arts system

"If you want the best graphic arts package for the Atari ST, get DEGAS!" — ANTIC MAGAZINE

- total flexibility: create and store your own custom brush patterns, colors, fill patterns and
- powerful TEXT capability lets you combine words and pictures
- choose the ideal letter size and weight from the built-in DEGAS TEXT FONT — or design your own font
- draw an accurate LINE, CIRCLE, DISK, BOX or FRAME by simply setting two points — DEGAS does the rest automatically
- MAGNIFY any picture or portion
   MOVE or COPY any figure, anywhere on the
- advanced graphic design tools include MIRROR, SHADOW, and AIRBRUSH
- works in all three Atari ST resolution modes

ONLY \$39.95 \*NOT COPY PROTECTED

# COMING SOON • PAPERCLIP ELITE!

# ISGUR PORTFOLIO SYSTEM New! Investment manager

"It is dangerous to look at any software package and say, "This is the one", but this one comes very close." — COMPUTERIZED INVESTING

Helps you manage any combination of investment portfolios more efficiently - stocks, bonds, options, commodities, mutual funds. For casual investors and professionals.

Designed by Lee Isgur, top Wall Street analyst and V.P. of PaineWebber NY.

■ Program updates your portfolios automatically with the latest market data — pre-set for all the popular on-line financial services

Powerful features show you the most profitable decisions: "Suggest", "Raise Money", "Gains/Losses" and many more

■ Analyze, compile and display your investment data in new ways, to gain new insights

# ONLY \$199.95 \*NOT COPY PROTECTED

# I\*S TALK New

# Powerful, easy telecommunications

. . complete telecommunications that offers you three levels of user definable macros and a 50,000 word memory-resident spelling checker.

— PERSONAL COMPUTING

Takes the hassle and uncertainty out of telecommunicating

- Multitude of exceptional features are clearly organized on the GEM user interface
- Call up a HELP window for every major function ■ Totally flexible data routing to any combination of devices — disk to modem, modem to memory,

screen to modem... ■ 50,000-word memory-resident, real-time spelling

checker to ensure error-free outgoing messages

# ONLY \$49.95 \*NOT COPY PROTECTED

# DEGAS ELITE New!

# For those who want advanced features

The professional ST graphic package. All the powerful design features that made DEGAS a critical success. Plus, fantastic new capabilities.

"Degas Elite is state of the art software!" - ANALOG

# ADVANCED FEATURES:

- Up to 8 MULTIPLE WORK SCREENS let you work on several pictures simultaneously
- CUT and PASTE between pictures in different screens
- SCALE, FLIP and ROTATE whole pictures or portions
- Incredible new advanced features including; color animation, block move, text size and font style, color fill patterns, new drawing capabilities, stretch, rotate and much, much more!

ONLY \$79.95 \*NOT COPY PROTECTED



INCLUDED

BATTERIES INCLUDED, an ITM company, 30 Mural Street, Richmond Hill, Ontario, Canada, L4B 1B5 (416) 881-9941, Customer Information (416) 881-9816 If you can't find this product at your local retailer, you may order it direct from us at the full suggested list price plus \$5.00

for postage and handling. For product orders please call 1-800-387-5707 (U.S. only). With all Batteries Included products can always have the latest version of your program by returning the original disk and \$10.00. Write to us for our full color catalog of products for the APPLE, APPLE MACINTOSH, ATARI, ATARI ST, COMMODORE, COMMODORE AMIGA, AND IBM SYSTEMS.

©1986 Batteries Included. APPLE, APPLE MACINTOSH, ATARI, ATARI ST, COMMODORE, COMMODORE AMIGA, AND IBM are registered trademarks respectively of APPLE COMPUTERS INC., ATARI CORPORATION, COMMODORE BUSINESS MACHINES

INC., AND INTERNATIONAL BUSINESS MACHINES INC. Some features may vary with computer system used. \*All prices shown in U.S. funds. Retailers may sell for less.

If you can't find this product at vour local retailer call our toll-free number to order: 1-800-387-5707