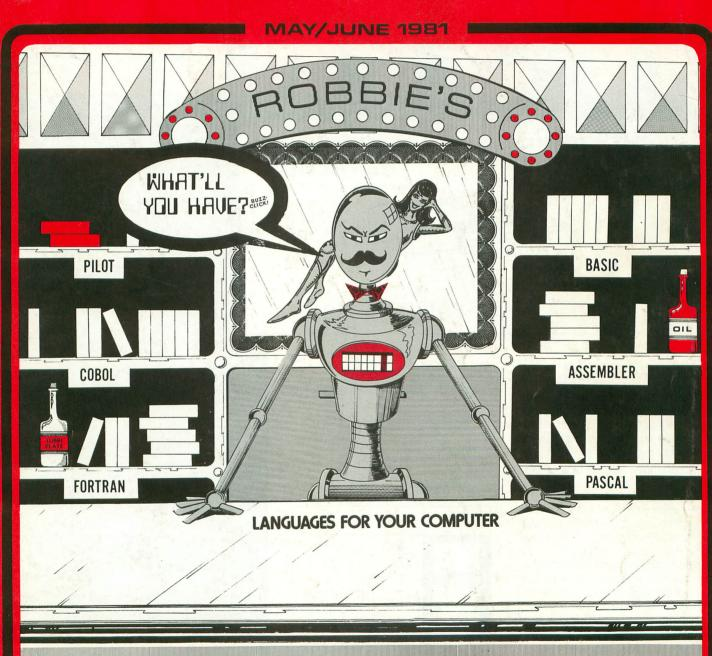
ANALOG 400/800 THE MAGAZINE FOR ATARI COMPUTER OWNERS MAGAZINE





SYS/STAT PROGRAM • CONTEST • SKETCH PAD UPLOAD TERMINAL • ASSEMBLER'S COMPARISON ALL ABOUT 32K BOARDS • TOWERS OF HANOI





For Example:

Frankly, our 32K board is the only choice for serious Atari owners. The advantages of our board over others is as obvious as the Atari computer's superiority over its competitors'.

We designed our 32K board with full flexibility in mind because Atari owners should not be restricted to one memory configuration. Our 32K board is built with the same flexibility as Atari memory boards. The Mosaic 32K RAM can be plugged into any RAM slot along side any other Atari memory board without damaging your computer. Other boards can't make the same claim.

Because the Mosaic 32K RAM is designed with the latest techniques you can be sure it will provide years of satisfaction without becoming incompatible with future products. We're so sure our 32K RAM board is the best available we guarantee it the longest . . . one full year.

Some people believe memory access speed is an important consideration. While some boards may be slower, no one can make a memory board for the Atari computer that is accessed faster than the Mosaic 32K RAM board.

The Mosaic 32K RAM. It's the board you've been waiting for. Designed to safely take advantage of the built-in capabilities of the Atari computer. Better built, higher quality, superior design, and the best guarantee. What more needs to be said?

Write for the location of your nearest Mosaic dealer.

Memory Configuration	MOSAIC	The Competition
Empty 32K 16K	48K RAM 40K With BASIC Cartridge	48K RAM 40K With BASIC Cartridge
Empty 32K 8K	40K RAM	Danger! This Configuration Can Damage Computer
Empty 16K 32K	48K RAM 40K With BASIC Cartridge	Danger! This Configuration Can Damage Computer
Empty 8K 32K	40K RAM	Danger! This Configuration Can Damage Computer
8K 32K 8K	48K RAM 40K With BASIC Cartridge	Danger! This Configuration Can Damage Computer
Empty Companion 32K	32K RAM	Danger! This Configuration Can Damage Computer

The Mosaic catalog.

That's right — it's free. In it you'll find the latest in software and hardware available for Atari computers. Just let us know where to send it and it's yours.

Atari computers are the most advanced on the market. As an Atari owner you recognized that and expect the best for your computer. At Mosaic, Atari computers are our only concern. It's our specialty.

Because of our complete understanding of the Atari computer you can count on our products. We require the best materials, we have tough quality control and we listen.

At Mosaic, we are continually developing and researching new products to give you the best as well as the latest in Atari products. So don't miss out on the best for your Atari. Write today for the Mosaic Electronics catalog.

Yes, send me the Mosaic catalog with the latest	in
Atari accessories.	

Name ______Address _____

City/State_____Zip____

MOSAIC

Mail to: Mosaic Electronics ■ P.O. Box 748 Oregon City, Oregon 97045 ■ (503) 655-9574

Date: 04/24/81 8:00 A.M. PDT
NEWS FLASH
FOR IMMEDIATE RELEASE

DATELINE CLAREMONT, CALIFORNIA

YGNUS MICRO SYSTEMS ANNOUNCES ATIONAL AVAILABILITY OF SOFTWARE

On April 24, 1981, CYGNUS MICRO SYSTEMS announced national availability of CYGNUS SOFTWARE for the Home, Business and Professional ATARI* Computer User. Designed for the ATARI 400*/800* Personal Computers, CYGNUS MICRO SYSTEMS maintains the Distinction of creating, marketing, and distribution of Software Exclusively for the ATARI* Personal Computer Systems.

Laura J. Gomez, Director of Business Services and Spokesperson for CYGNUS MICRO SYSTEMS, enthusiastically described some of the programs available from CYGNUS MICRO SYSTEMS:

LIST'N LOAD®: A disk utility program that allows the user to

select, load and run any program on the disk by

merely depressing the "START" key.

WORDMASTER®: A letter writer, text editor, and word manipulator

program.

A budget and home finance program. Allows the MONEYGUARD®:

user to keep track of all money obligations.

Also, announced was the soon to be available HOME MANAGE-MENT SERIES_{TM}. A collection of programs that will enable the home ATARI* user to handle Budgeting, Checkbook Balancing, Recipe Conversion, and Personal Record Management Needs. This series is designed for ease of use and can be used by any family member.

These programs are available now on either Cassette or Disk.

For further information and price list, please direct inquiries to:

CYGNUS MICRO SYSTEMS

P.O. Box 1203 Claremont, California 91711 Attention: L. Gomez

^{*} Atari is a registered trademark of Atari Inc.

Announcing

COMPUTE! BOOKS

Since our first issue in the Fall of 1979, we've provided more Atari and PET/CBM information to owners and users than any other magazine in the industry.

Now we're taking the <u>best</u> of our published material, adding <u>new</u> material, and putting it all together into our first two books:

COMPUTE!'s First Book Of Atari and COMPUTE!'s First Book Of PET/CBM

will be available in late July. With a design intended to make them easy to use, and contents aimed at assiting a range of users from beginners to advanced, you'll find that **COMPUTE!** Books will become a valuable and permanent addition to your reference library. But what else would you expect? After all, we're the resource.

Reserve your copy today at your **COMPUTE!** dealer, or if one's not handy, use the coupon below to order.

COMPUTE!'s FIRST BOOK OF ATARI®

COMPUTE!'s FIRST BOOK OF PET/CBM TM

Please send me copy(s) of **COMPUTE!**'s First Book Of Atari @ \$12.95 each.

Please send me ____ copy(s) of **COMPUTE!**'s First Book Of PET/CBM @ \$12.95 each.

Name_____

Address_

City

State

Zip

Please add \$2.00 for postage/handling for each book ordered. Payment must be in US funds. \$1.00 billing fee. All orders from outside US and Canada must be prepaid.

ANALOG. 40 THE MAGAZINE FOR ATARI COMPUTER OWNERS



MAY/JUNE 1981

NUMBER 3

CIT	T A	107	
. 7	H	r	г

Editors/Publishers MICHAEL DES CHENES LEE PAPPAS

Editorial Assistant AMY LYNDE

Secretary SUSAN MESCHKE

Art Directors BOB DESI JOHN BELL

Sales Manager LEE PAPPAS

Advertising Manager MICHAEL DES CHENES

Typography HENDRICKX & LARRIVEE

Production/Distribution COLONY PRESS, INC.

Technical Staff
CHARLES BACHAND
ROBERT HARTMAN
TOM HUDSON

Contributors
PHIL BAKER
RICKY KNOPMAN
BILL LATINO
TONY MESSINA
ROBIN SHERER
STEVE SMITH
HENRIQUE VELUDO
JERRY WHITE

A.N.A.L.O.G. 400/800 Magazine is in no way affiliated with Atari. Atari is a trademark of Atari, Inc.

FEATURES/ARTICLES Bassnotes In BASIC Jerry White 32K Boards: A Profile Lee Pappas LANGUAGES: Assembler/Editor: A Non-Tutorial Charles Bachand Quality Software Assembler Charles Bachand BASIC A+ Jerry White Program In Style Lee Pappas	14 41 16 17 29 44
REVIEWS/PROFILES LJK Word Processor Tony Messina Swifty Software File-It Mike Des Chenes ATARI Touch Typing Bill Latino ATARI Missile Command Lee Pappas Target Blockade & Battle Warp Phil Baker	19 26 27 30 36
PROGRAM LISTINGS Systems Status Robert Hartman Towers of Hanoi Ricky Knopman Target Shoot Steve Smith Sketch Pad Henrique Veludo Upload Terminal! Robert Hartman	13 23 32 34 38
COLUMNS Editorial Lee Pappas Reader Comment ATARI News Rumors New Products VCS Update Lee Pappas Bugs & Bytes Mike Des Chenes	4 6 9 10 25 43

Domestic Subscriptions: 1 yr. 6 issues (bi-monthly) \$12; 12 issues \$22; 18 issues \$32. Send subscription orders or change of address (P.O. Form 3575) to A.N.A.L.O.G. 400/800 Magazine, P.O. Box 23, Worcester, MA 01603. Tel. (617) 892-3488.

No portion of this magazine may be reproduced in any form without written permission of the publisher. Program listings should be provided in printed form. Articles should be furnished as typed copy in upper and lower case with double spacing. By submitting articles to A.N.A.L.O.G. 400/800 Magazine, authors acknowledge that such materials, upon acceptance for publication, become the exclusive property of A.N.A.L.O.G. If not accepted for publication, the articles and/or programs will remain the property of the author. If submissions are to be returned, please supply self addressed stamped envelope.

EDITORIAL

by Lee Pappas

Everything is happening so fast in the world of home computers, even the computers themselves seem to fall behind in the rush towards the future. I would like to cover several topics this issue, the first of which is the publishing schedule of our magazine. As you probably know, A.N.A.L.O.G. is a bimonthly magazine printed every other month. We have kept to that time frame, however the first issue went to press in mid-February of this year, and that issue was marked Jan/Feb. Starting with the next issue, we will not be "dating" the magazine. This is so not to let the issues seem dated; to seem old or obsolete. At the time I am writing this, the May/June issue is about to go to press, and it is already late June.

Why the lateness? Well for starters, we are a small company. Believe it or not, the bulk of the magazine is handled by Michael and I. We do nearly everything from getting the ads, writing a good portion of the articles, the ad copy and layout, trips to the typesetter several times a week, as well as cover design and going over all the programs in the magazine to assure their correct execution. All this, plus the effort that goes into releasing our own software. Now add to all this, that during the school year I am a full time student in electrical engineering! But we ARE slowly working towards getting back to the schedule we should be on. What all this leads to is this: we would rather be late with an issue than put out a piece of worthless junk.

I am sure a good deal of editors never really understand what goes into their publications. When you call our offices with a question, should you talk to Mike or I, we can answer anything connected with A.N.A.L.O.G., whether it be software oriented or other technical questions. We carefully review the whole content of the magazine before it goes to press.

PIRATING WARES

I really can't believe the amount of software piracy going on in the personal computer field. It seems someone gets a hold of a program and almost literally overnight it spreads at close to light speed (or as fast as the mail could travel).

I feel that trading software, even giving a copy to a

close friend, is morally wrong. Because that friend may give a copy to another friend and before you know it only 200 copies of the program were sold and yet thousands have it. When someone does this they cheat the company that sold it who had to pay the author (who is also getting ripped off), and which also had to pay for advertising costs, packaging and distribution. Piracy in the world of ATARI computers seems especially high, and if it doesn't slow down, you'll see less and less quality programs available for your machine. In the long run you really hurt yourself.

NEW STUFF

Many exciting new products are just being released. The Votrax speech synthesizer, which we will cover soon, is an interesting piece of hardware/software. There is now a 48K board for the 400. And the new Epson printers, which I feel are an excellent price/quality balance. An 80 column board will soon be available which connects on the serial buss. The AXLON 256 expander unit is also a nice piece of hardware.

As far as software goes, it is coming in at a more rapid rate every day. Still, a small percentage of it is of medium to high quality. Becuase of this, we are now getting a little more critical of what we review in the magazine. We also have an outside source reviewing OUR software; someone who won't be afraid to say what is good and what is bad.

WHERE IS EVERYBODY?

I realize that many of you are new to the field of computing, but we need articles from our readers. The articles can be introductory or highly technical, but it doesn't hurt to submit anyway. I really appreciate thsoe who have contacted us thus far and helped us out. Tony Messina in Rhode Island, Bob Hartman in Penn., Charles Bachand (who now works for us), and recently, my good friends from 1300 miles away in Missoura'— Tom Hudson and new art staffer Jon Bell — plus the others who have contributed. As you may have noticed, if you aren't reading this first, we now have a contest for software used in the magazine, so let's get working now huh?

WINNERS OF A.N.A.L.O.G.'s 1st ANNUAL READER'S SURVEY DRAWING

- FIRST PRIZE: Nick Liberski, 1350 S. Elm Grove Rd., Brookfield, WI
- SECOND PRIZE: Jack Sjolseth, 2101 Wing Point, Plano, TX
- THIRD PRIZE: Alejandro Kokin, 300 Edwards St., Roslyn Heights, NY

ATTENTION: ATARI* USERS - LIST N LOAD® IS NOW AVAILABLE

WHAT IS LIST N LOAD® ?

LIST N LOAD [®] is a Disk Based Utility program that enables you to SELECT and RUN any program on YOUR disk merely by depressing a "KEY".

HERE'S THE PROOF. YOU COUNT THE STEPS AND IMAGINE ALL THE TIME YOU'LL SAVE LOCATING AND EXECUTING YOUR PROGRAMS.

PRESENT METHOD

- 1. BOOT DISC WITH DOS.
- 2. TYPE DOS.
- 3. DEPRESS RETURN
- 4. ENTER 'A'
- 5. DEPRESS RETURN
- 6. DEPRESS RETURN AGAIN
- 7. LOCATE PROGRAM
- 8. DEPRESS RETURN
- 9. ENTER 'B'
- 10. DEPRESS RETURN
- 11. RUN YOUR PROGRAM

LIST N LOAD® METHOD

- 1. BOOT DISK WITH DOS.
- 2. SELECT PROGRAM
- 3. DEPRESS START

IMAGINE SELECTING AND EXECUTING ANY PROGRAM ON YOUR DISK WITH 100% ACCURACY. NO DISK USER SHOULD BE WITHOUT LIST N LOAD®

LIST N LOAD® only \$19.95

+ 1.50 (shipping & handling)

MAKE CHECK OR MONEY ORDER PAYABLE TO:

CYGNUS MICRO SYSTEMS

P.O. BOX 1203 CLAREMONT, CA 91711

CALIFORNIA RESIDENTS ADD 6% SALES TAX
*ATARI IS A REGISTERED TRADEMARK OF ATARI INC.

READER COMMENT...



To the Editors:

Congratulations to you on your new magazine and congratulations to Charles Bachand on a superb program in your first edition. Maze Rider is a real winner. As one of those who lacks the talent to create really interesting programs, but loves to fiddle with other people's work, here are some slight changes in Maze Rider your other readers may enjoy playing with as well: After all that work threading my way through the maze, it struck me that crashing out could be just a little jazzier and could use a touch of color so I added 2005 POKE 712,15*(RND(1)*17.

This of course slowed down the conclusion a bit so on line 2000 I changed FOR X=1 TO 5 to FOR X=1 TO 3.

This didn't give me as many cracks in the window as I liked so on line 2010 I changed FOR I=1 TO 4 for I=1 TO 7.

See what I mean about fiddling? I also like to end in "daylight" so in line 2010 I added a SETCOLOR 4,,0,14 before the NEXT I: NEXT X: SOUND Z,Z,Z,Z. This makes the line too long of course so I put those latter three commands into a line 2015 but your readers should be able to figure that out.

I also prefer for the maze display to be all black so I added a SETCOLOR 2,0,0 on line 600 after the GRAPHICS 7 command. This again makes the line too long so I put the print statements on a separate line 605.

This is really a very slight modification in a marvelous program, but as I say, some of us can't help fiddling.

Now, a separate topic, for Mike Des Chenes Music Composer Column; For all neophyte music composers, I strongly recommend the John Brimhall Easy Piano music books, available in just about any music store. The Brimhall books range from Beethoven, through Scott Joplin and Jelly Roll Morton with plenty of pop material available, and because they are simplified for beginning piano students, are relatively easy to enter in the computer and sound very good indeed. For me, the MUSIC COMPOSER cartridge has two major shortcomings. First, there is no way to create sound envelopes to get different tones and the beeps get a bit dull with time. However, it's something you can live with, given the price of this fascinating piece of software. Secondly, and more significantly, the three octave range is just a bit limiting. Atari, if you're listening, just one more half octave above and one half octave below would work wonders! If you work with the Brimhall books, or other sheet music, you will probably find that your biggest problem is bass clef notes that are below the range of the program. I've found that one potential way around this is to enter the lowest phrase line of the bass clef one octave higher than it appears in the sheet music. For example, a C3Q would be entered as a C4Q and and F2Q (below the range of the program) becomes an F3Q, (I realize that only those who own the program will know what I'm talking about but I assume this column is for those who own the program.)

Enter the entire phrase one octave higher than it should be according to the sheet music. Then, when you enter the phrase in the arrange mode, transpose it DOWN one octave by entering a transpose-12. Since the bass clef notes are generally more important in terms of rhythm and harmony than they are melodically, this should sound ok. Hope at least some of this is useful to fellow MUSIC COMPOSER freaks.

Steve Steinberg Reston, Va. Dear Editor,

I'm writing this letter to tell you how much I enjoyed your first issue of A.N.A.L.O.G. I feel it was the right technical level for your first issue. The programs were short enough to merit entering into my system and they worked correctly.

I would like to see your magazine include articles which are more technical and explain how to perform advanced techniques. I would also like to see a breakdown of the storage locations and what they are used for (the ones that typically get "Peeked" and "Poked").

The printer which you use to create your listings does not copy well. I think you should consider using a different printer or retyping the programs in standard printing type font.

Keep up the good work. Sincerely yours, William Johns

As A.N.A.L.O.G. grows you'll see more advanced programming techniques explained — the problem resides in the fact that we must explain more complicated methods to those who are not of a technical background. "Peek" and "Poke" explanations will be regularly included in the magazine starting with Issue #4. As far as the program printout listings are concerned, as you may have noticed in the last issue, the listings are much more legible than in the first issue. — Ed.

Dear Sir,

I greatly enjoyed your first publication and will be looking forward to next months issue. I own an Atari 800 and have been using it daily mostly for entertainment, some for learning and some for business. I recently purchased the 850 Interface Module because I anticipate purchasing a printer in the next six months (on my income I can only buy one piece of equipment at a time!!). A friend and I are currently experimenting with different aspects of robot control and we had planned to use the expansion interface of his model I TRS-80. Since receiving the 850 we have decided it might be easier to use it instead. The problem of finding connectors locally then became apparent. I called Atari and after several trys and many busy signals I talked to a representative and he gave me the company names and part numbers for the connectors. Here they are:

AMP Corp.

25-pin parallel port part #205-208-1 shell handle for above #206-478-2 15-pin parallel port part #205-420-6-1

RS-232 9-pin male part #205-204-1 (80-14)?

In an article by George Blank (Creative Computing) Apr. 81 gives slightly different numbers for the 15-pin and 9-pin connectors; they are:

15-pin part # AMP 205-206-1 9-pin part # AMP 17-20096-1

Cannon Corp.

15-pin (male) Part # DB 15P 9-pin (male) part # DB 9P

Amphenol Corp.

17-20090-1 (I believe this company

is the same as AMP.)

I talked with Kriss Mederos of Atari however he could not give the addresses of these companies and I do not have such a directory available, could you publish the addresses of these companies also companies carrying cables with enough wire inside to support these connectors??? Any information and addresses where Atari owners could order these parts would be valuable since I'm sure many Atari owners will be wanting to interface

printers, home-brew devices such as our robot or home applications. I hope you will include articles in the future showing some simple to construct projects which may be interfaced and some programs to use with them.

Keep up the great work and I'll be looking forward to next months issue.

Sincerely yours, Douglas H. Arnold Hanceville, AL

Atari now has the connectors available, and may be purchased through the Atari Program Exchange Catalog. Prices for these connectors range from \$2.49 for the 5-Pin DIN connector to \$9.95 for the 13-Pin I/O Plug with minimum orders of \$10.00. For Credit Card orders call 1-800-672-1850. —Ed.

Dear A.N.A.L.O.G.,

I would like to supplement your questionnaire with the following comments:

I love my Atari. It has replaced my dogs as man's best friend; and A.N.A.L.O..G. is very good food.

I would be interested in information regarding COMPUSERVE and whatever other information sources that might be available.

Your articles about software, accessories, etc. are very useful, since there is so much out there floating around. Your comparison reviews

are also a very nice idea.

As long as the folks at Atari dedicate themselves to quality and innovation, then business will grow. When it comes to hardware and software; only dependable quality products will survive the competition; and it must be backed by courteous, dependable dealers and service. Encourage readers to forward complaints about products and service to you, or Atari, so that they can be nipped in the bud.

I look forward to my future issues of A.N.A.L.O.G. Atari is very lucky to have a support magazine like yours. I wish you success!

Sincerely, John Van Wagoner Midway, UT Dear Sir:

As a computer magazine in its infancy, it is important for ANALOG to receive feedback from interested ATARI 800 users. Becuase of this I have enclosed the questionnaire you included with the first issue of ANALOG, although I realize I am now past the date for your prizes.

As you can see on my questionnaire, I have enjoyed your first issue. There is a strong need for an ATARI computer magazine. I hope the growing pains you will experience are not too intense. I also hope you will always keep the consumer in mind.

I have recently seen two items advertised in national magazines and wonder if you have an evaluation of them or would provide one in the future. Item 1 is the "Apple emulator" for the ATARI by Computer Store of Gulf Breeze (Florida). Item 2 is a "War Game" program, 24K, \$20, from Color Software. Based on what you said about Color Software's Star Trek game. I am worried about the quality of their material. It would be nice to see **some** war game simulations for ATARI.

Sincerely,
Douglas Peters, Ph.D.
University of North Dakota
Psychology Department
Box 7187, University Station
Grand Forks, North Dakota 58202

Dear Editor,

Thank you for your magazine! I was recently asked to write a program for the Atari 800 computer. I went to the store and bought the Atari "BASIC" manual and the Jan/Feb 1981 issue of your A.N.A.L.O.G.

Unfortunately, the manual was a waste of money. I already know BA-SIC, and it had only one scant chap-

ter touching on graphics.

Your magazine, however, was a great help. I appreciated Russ Walter's articles, "Graphically Speaking" and "Basic Sounds", and the two worksheets for graphics. They were exactly what I needed to learn how to use the graphics and sound on the Atari.

I also enjoyed your article, "Listen". I am a piano teacher so I know

about music. Your article was an excellent overview of basic music to help a computer programmer.

As soon as I acquired the Atari computer, I keyed in the three graphics demos, "Triangle", "Pretty", and "Swirl" and by following the code could see what the Atari was capable of doing.

Please consider your premiere issue a success for at least one user (plus my family when I give them a chance to share this issue), and may you have continued success in the future.

Sincerely,

Cheryl Whitelaw 120 South 350 East

North Salt Lake, Utah 84054

P.S. The "editing lock up" did happen on me (boy, was I angry!) I followed your instructions to prevent it from happening again.

Dear Editors,

I recently received my premiere issue of A.N.A.L.O.G. Magazine and enjoyed reading the article regarding the Kurta Tablet.

I do feel that some confusions about the Tablet should be

corrected.

The Kurta Tablet retails at \$595. For an additional \$100, the user receives the power supply, interface cable set and software demo disk. The \$100 charge is not for only the software programs.

The Kurta Graphic Tablet is the lowest priced electronic digitizer available for the Atari

Computers.

I wish to thank you for the other observations and as Kurta progesses, changes are being made in the areas of hardware improvement.

Respectfully, Russell B. Temple Director of Operations Kurta Corporation 206 E. River Dr. Tempe, Arizona 85281

ATARI SOFTWARE at DISCOUNT PRICES Computer House

Adventure International Sug. retail	
Star Trek 3.5 (C)14.95	11.95
Angleworms (C). 9.95 Sunday Golf (C). 9.95	7.95 7.95
Mountain Shoot (C)	7.95
Deflection (C)	7.95
CE Software	
Musigame (C)	7.95
(D)	11.95
Helicopter Battle (C)	7.95
(D) 14.95	11.95
Keno (C)	7.95
(D)	11.95
CCA Data Mgmt. System (D). 99.95 The Letter Writer (D). 19.95	79.95
	15.95
The Code Works	
Iridis -1 (C)	7.95
(D)	10.35
Iridis -2 (C)	12.75
	15.15
Dynacomp, Inc.	
Valdez (C)14.95	11.95
(D)	15.15
Flight Simulator (C). 14.95 (D) 21.95	14.35 17.55
	17.35
Personal Software Visicale Atari199.95	149.00
Program Design, Inc.	
Mini Crossword (C)	13.55
Code Breaker (C)	13.55
Word Search: Spanish (C)	13.55
Bowling (C)	13.55
Preschool IQ Builder (C)	13.55
Programma International, Inc.	
Lander (C)	5.55
Fleet (C)	5.55
Calendar (C)	5.55
Zap (C)	5.55
Quality Software	
Fastgammon (C)	15.95
Tank Trap (C)11.95	9.55
(D)	11.95
Tari Trek (C)	9.55
(D)	11.95
QS Forth	63.95
Swiftly Software Programming Aids I (C)	
Programming Aids I (C)14.95	11.95
(D)	15.95
File-It (D). 34.95 File-It 2 (D). 49.95	27.95 39.95
	39.93
T.H.E.S.I.S.	
Word Scramble (C)	12.00
Spellbound (C)	12.00
SB Data Tapes 1 thru 10 each tape	400
All 10	4.00 36.00
	30.00
Versa Computing	10.75
Mind Bogglers I (C)	12.75 15.95
IVIII LU BOUGUIOIS II (D)	15.95

IF YOU DON'T SEE IT, write and ask! Send orders to:

Computer House

P.O. Box 369, Dept. 10 Mammoth Lakes, CA 93546 (714) 934-6538

Terms: FOR FAST DELIVERY, send certified checks, money orders or Visa or MasterCard number and expiration date. Personal checks require 3 weeks to clear. ADD \$1.50 for postage. Orders over \$100 we pay shipping. All foreign orders add \$10.00. CALIFORNIA residents add 6% tax.

ATARI NEWS....

Many new recently announced products will be available in the near future to increase the power of

your 400 or 800.

A 'Personal Financial Management System'(tm) designed to help an individual plan and figure their personal budget. The regular chores of checkbook balancing and personal budgeting will be supported by this package along with the ability to keep financial records on diskette for later recall.

Several parts of the package perform different functions. Budget categories allow the user up to 255 separate indentification categories with the ability to label these under their control. A budget manager allows the user to set up a personal budget plan, analyze a breakdown of expenses, and make projections as to future expenditures. The program requires 32K, an 810 Disk Drive, and will retail for \$74.95. Release date to be announced.

Currently available is the Dow Jones Investment Evaluator(tm), which when connected to the Dow Jones Information Service, provides the user with the ability to evaluate portfolios and retrieve financial and business information from the Dow Jones database. Daily quotes from the stock market are readily available through this system along with current financial and business news. Requires 48K, an 810 Disk Drive, 850 Interface Module, modem,

and is priced at \$99.95.

The official announcement of Microsoft BASIC for the ATARI computers was made at the Summer CES show in Chicago. This version of Microsoft includes easy access to the player/missile graphics and superb sound capabilities only the ATARI computers provide. Microsoft BASIC is faster than the BASIC now used in the system and has the ability to provide greater floating point precision. Available later this year at \$89.95 for disk or cassette based systems with at least 32K.

A SORCIM Macro Assembler for advanced programmers will be available sometime in the next year permitting a user to define code words representing multi-assembly routines and with greater power to relocate chunks of memory. Files may be created using ATARI BASIC, Microsoft BASIC, or the new

Program Text Editor (see below).

The Program Text Editor is a powerful screen editor to be used in program development to edit files in source code with use of any of the ATARI programming languages. This can also be used to modify and create files, as well as maintain back-up copies of files to prevent accidental loss. This is to be available with the Macro Assembler or separately. Prices of this and the Macro Assembler to be announced.

CALIFORNIA RUMORS

Here is another new column for you with something that we all enjoy hearing about...rumors! Since I work just a block away from Atari and also know several programmers that work there, I was drafted to attempt this monthly feature. As you realize, A.N.A.L.O.G. is published bi-monthly, so if you want this news to be more current you will just have to buy so many copies that they are forced to go monthly!

Now the news: Tried to buy disk drives lately? The word is that the entire production line was shut down to allow several upgrades to be incorporated. The most major change is new electronics that will allow the drives much more tolerance in reading programs from other drives that might not run at the same speed as yours. I don't know about the rest of you, but our local group has cut a small hole in our drives to allow the speed to be adjusted while running. I'm not sure yet if the drives are going to have the new ROM that allows you to do fast formatting of your disks. Those of you who have listened to how quickly the Atari brand disks work know how much time can be saved (30 to 40%). Maybe if we all write...

Light Pens: Forget about them for a while. First last year they were supposed to be released, but a minor software problem held them back (they didn't work on 400's). Now, after a few hundred were shipped they discovered quality control problems. I'm told to hope for next year as Atari has higher

priorities.

Atari's Eat Apples Dept.: Now you can tell your Apple owning friends that the Atari can be run with up to 1,036,000 bytes of memory! I've seen Axlon's new system that allows up to eight cards to be added to an expander chasis. The cards come in 32, 64, or 128K sizes and will be expensive (they est. \$600 to \$800). What this means is that with even one of these cards and their special operating system you can add 128K to your machine. Supposedly visicalc and others are looking at applications for so much memory. Can you imagine a 128K Atari 400.

Printer Dies: Centronics has dropped the 737 and replaced it with the 739. This new printer will allow screen dump type high resolution graphics as well as a few other improvements. Since the 737 was the printer that Atari bought to relabel as the 825, we will have to see what they do to replace it. Atari does have an in-house project called the 825G (Graphics). Maybe they will look around at the Epson Printers and lower their prices!

Supposedly there is an even better video chip inside Atari that the GTIA that the Hardware Manual mentions. I've seen the GTIA work and it's

great, so maybe if we all write...Bye!

NEW PRODUCTS.....

TEMPLE OF APSHAI AVAILABLE FOR ATARI

Automated Simulations P.O. Box 4247

Mountain View, CA 94040

Mountain View, CA — Temple of Apshai, the best-selling game in the Automated Simulations, Inc. EPYX line of computer games, is now available for the ATARI 800.

Previously available only to TRS-80, APPLE and PET owners, Temple of Apshai allows the player to experience life in a world of ancient legends, fearsome monsters, and spectacular treasures, as he becomes a hero in search of fame and fortune.

He can take the part of more than fifteen million characters the computer can generate, or alternatively, a veteran of previous adventures. If the player wishes, the same character can return to the dungeon again and again, growing in power and experience, as long as he continues to survive.

In addition to selling the player the necessary equipment (swords, armor and the like) and then keeping track of it, the computer draws a map of the appropriate section of the dungeon, handles the rules, and allows the player 18 options to choose from during the course of an adventure. These range from fighting or running to eavesdropping or searching for traps.

The display keeps the player up to date on the outcome of his encounters with the 30 types of monsters that roam freely through more than 200 rooms on four levels of the ruins.

The game includes a fully illustrated 48-page Book of Lore and command summary card.

Temple of Apshai, one of five EPYX games for the ATARI, comes in a reusable protective box and is available on cassetts for the ATARI 800 (32K) from Automated Simulations, Inc., P.O. Box 4247, Mountain View, CA, 94040. The suggested retail price is \$39.95. □

NEW EPYX GAME LETS PLAYER ASSUME ROLE OF MONSTER

Automated Simulations

P.O. Box 4247


Mountain View, CA 94040

Mountain View, CA — The best of the monster movies can now be recreated with Crush, Crumble and Chomp, a new EPYX role-playing game by Automated Simulations, Inc.

Crush, Crumble and Chomp lets the player assume the role of his favorite monster in more than 100 possible scenarios.

As any of six man-eating beasts, the player must satisfy his enormous appetite by eating his opponents. But the hungry monster must battle National Guard tanks, infantry and helicopters, even a team of mad scientists, to stay alive.

Each monster has a unique set of abilities. As Goshilla, a giant and deadly amphibian, the player can easily destroy San Francisco's Golden Gate Bridge, or bring down the Empire State Building. Or he can take on all of Washington, D.C. as the flaming Glob and destroy Tokyo as Arachnis, the monsterous spider.



The player can choose from five game objectives. In one, he gets points for destroying as many buildings as possible. In another, the player must spare civilians in favor of combat units only.

A third objective is simply to survive for as long as he can, while a fourth lets the player concentrate on eating. For the player with no will power, a fifth objective gives him points for destroying everything in his path.

Crush, Crumble and Chomp, another EPYX game, comes on cassette for the ATARI (32K) for \$29.95. Crush, Crumble and Chomp is available from Automated Simulations, P.O. Box 4247, Mountain View, CA 94040.

Electronic Specialists, Inc. 171 South Main Street Natick, MA 01760

Electrical pollution drives MicroProcessors bananas! Power line electrical noise, hash and spikes often cause erratic computer operation. In addition, severe spikes from lightning or heavy machinery may damage expensive hardware.

Many systems create their own pollution! Disks and printers often create enough electrical interfer-

ence to disrupt the entire program.

ELECTRONIC SPECIALISTS' recently announced super isolator is designed to control electrical pollution. Incorporating heavy duty spike/surge suppression, the SUPER ISOLATOR features 3 individually dual-Pi filtered AC sockets. Equipment interactions are eliminated and disruptive/damaging power line pollution is controlled. The SUPER ISOLATOR will control pollution for an 1875 watt load. Each socket can handle a 1000 watt load.

Severe AC Power Line pollution can be controlled with the MODEL ISO-3 SUPER ISOLATOR for \$94.95. \square

SIX GAME PACKAGES FOR ATARI PERSONAL COMPUTERS ANNOUNCED BY SENSATIONAL SOFTWARE

Morris Plains, NJ: Sensational Software today announced the availability of six new game playing

packages for Atari personal computers.

Pub Games consists of two games including "Tilt," a two player game in which each player must move three balls into any of five pockets in a maze. "Dominoes" is a one player game with two versions and four skill levels. It has fast action and outstanding high resolution graphics.

Cribbage is a fast moving, one player game of cribbage. The computer is programmed to play an excellent strategy which provides a challenge to any

player.

Both **Pub Games** and **Cribbage** were developed by Thorn EMI Programmes Ltd. in England and are manufactured and distributed in the

United States by Sensational Software.

Math Games consists of four games including "Darts" in which the player competes against the clock to solve addition problems to score points on a dart board. Three skill levels are available. In "Bomber", dynamic graphics help the player to learn fractions. Correct answers put the player in an explosive situation! In "Snoopy" the user must solve math problems with negative and positive numbers before the Red Baron shoots him down. "Easy Math" challenges the user to keep the computer smiling as he learns arithmetic. Math Games is written for players from five to thirteen years of age. □

Chase Games consists of four games including "Obstacle Course" in which you test your reactions and compete against the clock as you move and capture pieces through and around obstacles. In "Chase", you must elude your pursuer. Two players take turns chasing each other through a field of obstacles and get points for the time it takes to catch

the pursued in each of several rounds. In "Snake," each of two players must keep his snake away from the head of his opponent's snake and also prevent it from crashing into the walls. Fast action, great graphics and sound. Another two player game, "Tank," has several game variations including tunnels, mines, trees and walls. In it you must pursue and zap your opponent with your laser cannon.

All of these game packages are available on cassette for \$11.95 each or in combination on disks for \$24.95 each. For more information contact Sensational Software, 39 East Hanover Ave., Morris

Plains, NJ 07950. □

Optimized Systems Software (OSS) 10379 Landsdale Ave. Cupertino, CA 95014

Optimized Systems Software (OSS) is pleased to announce the immediate availability of the new ACCESS PLUS software for the Atari 800 computer. BASIC A+ and OS/A+ are the premier products in a series designed to promote total access to the capabilities of this extraordinary machine.

BASIC A+ maintains compatibility with Atari Basic while adding simple but powerful access to the uniquely Atari system of Player/Missile Graphics. The serious programmer will appreciate capabilities of BASIC A+ which are unmatched on most micros: Business oriented features such as PRINT USING, RECORD I/O, and BINARY I/O; structured programming through IF..ELSE..ENDINF and WHILE..ENDWILE; improved string handling; and much more.

Accessibility is also the goal of OS/A+, a system command processor which allows both batch and interactive commands of virtually any complexity. OS/A+ includes a selection of disk file utilities. And, for fullest access and control, OS/A+ is delivered complete with an Editor/Assembler/Debug program which, in itself, is a total assembly language development system.

OSS was founded by the authors of some of the microcomputer world's most popular software, including Atari Basic, Apple DOS, Cromemco, Structured Basic, and more. OSS is dedicated to "products which fill the gap" for Atari and other

micro-computers.

Purser's Magazine Post Box 466 El Dorado, CA 95623

The first edition of Purser's Atari Magazine is now available. This special issue is a useful reference for any Atari owner or for anyone considering buying an Atari. The magazine features reviews of over 40 programs and an Atari software directory.

Look for Purser's Atari Magazine at your local Atari dealer. It is 48 pages and costs only \$1. If copies are not available in your area, ask your dealer to write Robert Purser, P.O. Box 466, El Dorado, CA 95623.

ATARI* 800* OWNERS!

NOW expand to

ASSOCIATION OF THE RAM MEMORY CAPACITY!



Eight memory slots for your Atari 800! The AXLON 256 MEMORY SYSTEM has the capability to bankselect up to 256K of on-line RAM memory. The system is designed to accept Axlon's 32K RAMCRAM modules. Atari's RAM modules, or a combination of the two. Our memory system comes complete with hardware, 64K of RAM, memory management software, interface card and cable. Drop by your local computer store or contact Axlon for more information.



- 64K of RAM included with system
- Quarter Megabyte RAM Capacity
- Atari 800 compatible interface card and cable
- Memory management software included
- Accepts Axlon 32K RAM-CRAM modules, Atari RAM modules, or a combination of both
- Dedicated power supply
- 90 Day Warranty



SYS/STAT PROGRAM...

Requires 8K

by Robert Hartman

System Status is a Basic program that allows the user to look at a formatted listing of all the devices accessible to him/her. It also has the capability to display 64 files on drives one through four. Its main purpose however, is not to be a menu, but to supply the user with information regarding the accessibility of the four RS-232 ports.

NOTE: If a drive is started up after the program has been run, it is necessary to re-run the program in order to get a menu on that particular drive.

```
10 REM Analog System Status
20 REM Version 1.1
30 REM Copyright (C) April, 1981
40 REM by Robert W. Hartman
50 DIM A$(20),B$(6),F$(5),A(5):GRAPHIC
S 0:POKE 752,1:POKE 559,0:POKE 82,1:PO
KE 83,39:FR=FRE(0)+3682:LSCH=764:CON=5
3279
60 POKE 65,0:REM Noisy I/O off
70 REM SET UP SCREEN
80 FOR I=19 TO 22:POSITION 18, I:? "|":
NEXT I
                              systat":FO
90 POSITION 12,1:? "analog
R I=12 TO 25:POSITION I,O:? "=":POSITI
ON I,2:? "-":POKE CON,O:NEXT I
100 FOR I=0 TO 38:POSITION I,3:? "-":P
OSITION I, 19:? "-":NEXT I
110 REM CHEAT (just a little)
120 POSITION 12,5:? "Devices Present":
FOR I=12 TO 26: POSITION I,6:? "-": NEXT
I:POSITION 1,7:? "K -Keyboard"
130 POSITION 1,9:? "S -Screen":POSITIO
N 1,11:? "E -Editor":POSITION 1,13:? "
C -Cassette": C=7:R=26
140 REM SYSTAT
150 TRAP 190: OPEN #1,6,0, "D1: *. * ": POSI
TION R,C:? "D1 -Drive #1":GOSUB 260:D1
160 OPEN #2,6,0, "D2: *. *": POSITION R,C:
? "D2 -Drive #2":GOSUB 260:D2=1
170 OPEN #3,6,0,"D3:*.*":POSITION R,C:
? "D3 -Drive #3":GOSUB 260:D3=1
180 OPEN #4,6,0, "D4: *. *": POSITION R,C:
? "D4 -Drive #4":GOSUB 260:D4=1
190 TRAF 200: OPEN #5,8,0, "R: ": GOSUB 27
200 CLOSE #5:TRAP 210:OPEN #5,8,0,"P:"
:POSITION 14,14:? "E -Printer"
210 REM MEMORY
220 POSITION 1, 19:? "Amount=of=Memory"
:POSITION 1,20:? FR:FOR I=1 TO 5:POSIT
ION I, 20:GET #6, A: A(I) = A: NEXT I
230 FOR I=1 TO 5:F$(I,I)=CHR$(A(I)+128
):NEXT I:POSITION 1,20:? ,:POSITION 2,
21:? F$;" bytes"
240 GOTO 280
250 FOR I=1 TO 7:CLOSE #I:NEXT I:RETUR
```

```
260 C=C+2: RETURN
270 POSITION 12,16:FOR I=1 TO 4:? "R";
CHR$(I+48+128);", ";:NEXT I:? " ":POS
ITION 12,17:? "RS232-C ports":RETURN
280 TRAF 40000: POSITION 23, 19:? "Comma
nds":POSITION 24, 20:? "M-Menu(s)"
290 POSITION 24,21:? 'R-Run again
:POSITION 24,22:? "E-EXIT":POKE 559,34
:SETCOLOR 2,4,4:POKE LSCH, 255
300 CLOSE #5: OPEN #5,4,0, "K: ": GET #5,A
305 IF A<>69 AND A<>77 AND A<>82 THEN
310 IF A=69 THEN GRAPHICS 0: POKE 65,1:
GOSUB 250: NEW
320 IF A=82 THEN RUN
330 REM MENU(S)
340 POSITION 23,19:? "___
                               ": POKE 2 "
01,14:FOR I=20 TO 22:POSITION 24,I:?
:NEXT I:POSITION 24,21:? "Enter Drive"
350 TRAP 280: POSITION 37, 21: INPUT DR
360 IF DR<1 OR DR>4 THEN 280
370 IF DR=1 AND D1=1 THEN DRV=1:GOTO 4
380 IF DR=2 AND D2=1 THEN DRV=2:GOTO 4
20
390 IF DR=3 AND D3=1 THEN DRV=3:GOTO 4
20
400 IF DR=4 AND D4=1 THEN DRV=4:GOTO 4
20
410 GOTO 280
420 ? " ": POSITION 2,1:? "Menu for Dri
ve #";DRV:? :? :GOSUB 250:B$="D :*.*":
B$(2,2)=STR$(DRV)
430 OPEN #1,6,0,B$:OPEN #2,4,0,"K:"
440 TRAP 480: INPUT #1, A$: N=N+1
450 ? A$(2,LEN(A$)): IF PEEK(90)=21 THE
N POKE 82, PEEK (82) +20: POSITION PEEK (82
),4
460 IF N=35 THEN GOTO 520
470 GOTO 440
480 ? CHR$(28);"
F LEN(A$)>15 THEN IF A$(10,11)="SE" TH
EN GOTO 500
490 A$(LEN(A$)+1)=" FREE SECTORS"
500 FOR I=1 TO LEN(A$):A$(I,I)=CHR$(AS
C(A$(I,I))+128):NEXT I:? A$
510 POKE LSCH, 255: GET #2, A: CLOSE #2: RU
N
520 REM Get rest of Menu After Char
530 POKE LSCH, 255: GET #2, A: POKE 82, 2:?
 " ":POSITION 2,3
540 TRAP 570: INPUT #1, A$: ? A$(2, LEN(A$
550 IF PEEK (90) = 22 THEN POKE 82, PEEK (8
2)+20:POSITION PEEK(82),4
560 GOTO 540
570 TRAP 40000: GOTO 480
```

BASENOTES IN BASIC

BY JERRY WHITE

Requires 8K

Those of you who have written music using Atari Basic may have noticed that even the lowest note available in distortion level 10 is not really a low bass note.

The secret to getting a deep, rich bass note is to use distortion level 12. The Basic program called BASS-NOTE will display the notes and pitch numbers for two octaves of low bass notes. This information is not in your manual so save it for future reference.

The program will also play the deep bass introduction to the theme from Barney Miller. While doing this, the sound commands used will be displayed on your screen.

O REM BASSNOTE TUTORIAL BY JERRY WHITE 20 GOSUB 600:GOSUB 250:GOTO 105 40 SOUND 0,0,0,0:READ PITCH:D=12:V=14: SETCOLOR 2,PITCH,0:SOUND 0,PITCH,D,V 42 POSITION 10,20:? " SOUND 0,";PITCH;",";D;",";V;" ":RETURN 50 FOR HOLD=1 TO 200:NEXT HOLD:SOUND 0,0,0:PITCH=0:D=0:V=0:GOSUB 42:RETURN 70 FOR HOLD=1 TO 50:NEXT HOLD:RETURN

70 FOR HOLD=1 TO 50:NEXT HOLD:RETURN
80 FOR HOLD=1 TO 25:NEXT HOLD:SOUND 0,
0,0,0:RETURN
100 DATA 102,90,85,82,75,72,67,67,60,5
7,60,67,75,67,51,60,75,90
105 FOR TIME=1 TO 2:GOSUB 40:GOSUB 50:GOSUB 50
110 GOSUB 40:GOSUB 70:GOSUB 40:GOSUB 7
0
120 GOSUB 40:GOSUB 50:GOSUB 50
130 GOSUB 40:GOSUB 70:GOSUB 40:GOSUB 7

140 GOSUB 40:GOSUB 50:GOSUB 50 150 FOR QUARTERNOTE=1 TO 8:GOSUB 40:GO

SUB 70:NEXT QUARTERNOTE 190 GOSUB 40:GOSUB 80:GOSUB 40:GOSUB 8

200 GOSUB 40:GOSUB 80:RESTORE :NEXT TI

220 RESTORE : GOSUB 40: GOSUB 50: POKE 75 2,0: END

250 ? :? ," PITCH = NOTE":GOSUB 700 300 ? :? "25=E","27=D#","28=D ","30=C#

310 ? "31=C ","33=B ","36=A#","37=A "
320 ? "40=G#","42=G ","45=F#","48=F "
330 ? "51=E ","55=D#","57=D ","60=C#"

340 ? "63=C ", "67=B ", "72=A#", "75=A "

350 ? "82=G#", "85=G ", "90=F#", "97=F " 360 ? "102=E": GOSUB 700

380 ? :? " THE ATARI BASIC SOUND COMM



AVATAR SOFTWARE is a new, innovative software company dedicated to producing top quality software and hardware items solely for the ATARI computers. Here is just one of the programs currently available.

PERSONAL QUICK EDITOR

Our Personal Quick Editor is the closest package to a true word processing system without the high price! The program allows you to create, edit, delete & move text. Vertical scrolling, elongated text, special text formatting abilities, centering and elongated text centering, etc., all combined into an easy to learn and use form makes the Personal Quick Editor a real buy at only \$24.95. (32K RAM & Disk)

Write for our complete catalog of software for the ATARI.

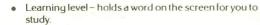
AVATAR SOFTWARE 2096-A WALSH AVE. SANTA CLARA, CA. 95050 phone (408) 988-5399



Software for the Atarit

SPELLBOUND

An extremely versatile, user oriented program for any grade level. Can be used with existing data base, user created data, or additional data cassettes. It features:



- Test level flashes the word on the screen for you to
- Comes with a data base of the most frequently misspelled words.
- Create your own data base. Store the words on cassette for future use.
- Change the words in the data base with one of the additional cassettes that are available.



netic sequence. Tape #1 begins with short vowel, three letter words and progresses to long vowel four letter words. The words on each cassette continue this sequence. All words in this series are grouped phonetically and by grade level whenever possible. All DATA cassettes contain 300 words.

SPELLBOUND DATA TAPES follow a pho-

SPELLBOUND (master program with most frequently misspell words) BASIC 24K	
SB DATA TAPE #1	5.00
SB DATA TAPE *2\$5 (short vowels/long vowels/blends)	.00
B DATA TAPE *3 (grades 2-4)	00

SB DATA TAPE #4 (grades 2.4)	\$5.00
(diphthongs/homonyms)	

SB DATA TAPE "5 (grades 5.5)	33.00
(silent letters/endings/compound words)	
OD DATA TARE #6 / 1 35	¢5.00

SB DATA TAPE *6 (grades 3.5)	\$5.00
(more diphthongs/double consonants)	

(words not covered in previous units)

SB DATA TAPE *7 (grades 4-6)	\$5.00	
SB DATA TAPE *8 (grades 4·6)	\$5.00	

ALL DATA	TAPES	REQUIRE	



A series of self-paced instructional programs for elementary school children. The programs in this series automatically advance to the next unit when the child has mastered 80% of the work generated by the computer. The previous unit will be reviewed if the child cannot master 50% of the work in a particular unit. Each unit builds on the skills developed in the previous unit.

MATH FACTS - LEVEL I (16K BASIC, grades K-2) Concepts covered in this level are: numbers, number placement, number words (1-20), addition and subtraction (visual and abstract).



MATH FACTS - LEVEL II (16K BASIC, grades 1-3) The child is guided graphically throughout this level. In the addition and subtraction units, the column on the right MUST be added or subtracted before the column on the left. This level includes: Number sequences to 100, greater than/less than (1-100), addition

MATH FACTS - LEVEL III (24K BASIC, grades 2-4) High resolution graphics aid the child in learning how to carry and borrow. (Inits in this level include: addition (3 number in one, two or three columns). addition (with carry) and subtraction (with borrow).

and subtraction (2 and 3 columns).



CON' PUTATION/TONAL ENCOUNTER Two memory building programs on one cassette. CON*-PUTATION is a 'concentration' game for two players. Match the equation behind one of the boxes with the answer or an equal equation. Each of the eight levels of play helps develop the child's addition, subtraction, multiplication or division skills. TONAL ENCOUNTER - play back the melody that the computer composes. Contains five different skill levels and an auto mode.



(blends/hard s/soft c)

I.E.S.I.S.

P.O. Box 147 Garden City, MI 48135 or call (313) 595-4722 for C.O.D. Dealer inquiries welcome.

Please add: \$1.50 for shipping/handling \$1.00 for C.O.D. Mich. residents, 4% tax Write For Free Flyer

ASSEMBLER/EDITOR

NON-TUTORIAL: PART II ...

By Charles Bachand

This column is about the ATARI Editor/Assembler cartridge, which is of course available from ATARI. In the last issue, I talked about the new editing features of the cartridge, some tricks of the trade, and losing my Sci-Fi video tape privileges. But there is some good news, folks! I have just acquired a 32K memory board and have transplanted it into my ATARI 400. That's right, the big kid has a little 400!

The Assembler half of the Editor/Assembler has one fault that everyone who has used it is aware of. It is very, very slow! If your assembly program is over several hundred lines long, you might as well start reading "War and Peace" because it is going to take forever before it is finished. Assembly speed seems to be about two hundred lines a minute, which I consider to be terribly slow. Maybe ATARI will speed things up in their Macro Assembler that is rumored to be on the way. We will just have to wait!

This Assembler has a lot of plus features going for it, the nicest being the use of pseudo operations, also known as directives. These wonderful non-instructions (after all, this is a non-tutorial) enable special features in the Assembler. The most general case non-instruction is the .OPT directive. With it, you can set or reset a number of switches in the Assembler. It can be used to suppress the program listing, the generation of object code, the flagging of errors, and the page ejects that are normally inserted in an assembly listing every 56 lines. Whew, what a mouthful! Broken down, here is what the options look like.

OPT NOLIST turns listing off
OPT LIST turns listing on (default)
OPT NOOBJ turns code generation off
OPT OBJ turns code generation on (default)
OPT NOERR turns error messages off
OPT ERR turns error messages on (default)
OPT NOEJECT turns page ejects off
OPT EJECT turns page ejects on (default)

Multiple options may be enabled or disabled by inserting them on the same line, separated by commas.

OPT NOEJECT, NOOBJ two options in one I am not going to go into too much detail here about the use of .OPT because when you buy the cartridge, you also receive an excellent eighty-page user's manual which goes into much more detail than

I possibly could. Please read the manual!

Another interesting feature is that you can also title the pages of the assembly listings. This makes for a more professional appearance. People will actually think that you know what you are doing. To title each page of the listing, just insert the directive .TITLE followed by a string in quotes. For example, .TITLE "STAR RAIDERS BY C.BACHAND" (just kidding folks!) would put the string that is in quotes at the top of every page in the listing. You can even put a subtitle on each page to identify the routines there. This will not change the main title, but it will force a page eject. Subtitles use the directive .PAGE instead of .TITLE.

I hope that everyone realizes that when you enter a directive, or any program line for that matter, into the computer, it must be preceded by a line number. This point of interest might have slipped my mind earlier, so I am including it now. After all, I would not want people walking around with their heads cut off saving "The dang thing don't work!"

This non-tutorial seems to have turned into a description of the unusual directives used by the Editor/Assembler cartridge. And so, not wanting to break with tradition, and since there seems to be only one other highly unusual non-instruction, I will now tell you the tale of the immortal .IF directive. This instruction to the Assembler allows you to selectively assemble blocks of code, depending on the value of a numeric expression. If the expression is equal to zero, then the code will be assembled. The format is shown below. First, the directive .IF, followed by a numeric expression, an at sign "@", and last the label to jump to if the expression does not equal zero.

100 .IF SWITCH@NOASM 110 ;CODE TO ASSEMBLE 120 NOASM

You might be asking, "What use could this be to me?" Well, let us suppose that you are writing this great game program, all in assembly language. And you want it to handle either a joystick or a light pen. You do not need both devices in your program, but you do want to have two different versions of the game. This is where the .IF directive comes in very handy.

100; JUMP HERE FOR ALL GAME INPUTS WITH THE

110 ;LABEL JOYSTICK=0 FOR JOYSTICK INPUT OR

120;JOYSTICK=1 FOR LIGHT PEN INPUT.

130.IF JOYSTICK@NOJOYSTICK

140 ; JOYSTICK CODE GOES HERE.

150 NOJOYSTICK

160.IF JOYSTICK-1@NOLIGHTPEN

170; LIGHT PEN CODE GOES HERE.

180 NOLIGHTPEN

190; END OF GAME INPUTS

Well, it is now about 2 o'clock in the morning and I am beginning to fall asleep in front of the type-writer. Only a few hours ago I received another phone call from our fearless leader and editor, (Count Drax to the uninformed) asking me for the umpteenth time "Where is the article?" I told him flat out that I have more important things to do with my time than to type away for him all day long. For example, I have to wash my car. I also have to catch a very important episode of "Gilligan's Island" (this week, Gilligan volunteers to test the Professor's home made thermo-nuclear device).

SOFTWARE REVIEW: QUALITY SOFTWARE ASSEMBLER

QUALITY SOFTWARE 6660 Reseda Blvd. Suite 105 Reseda, CA 91335

Cassette, \$24.95 (requires 16K)

Quality Software's Assembler program, written by Gary Shannon, is a surprising piece of workmanship. With this 8K machine language program, which requires 16K of RAM to run, you can get an inexpensive start into the world of Assembly language. This cassette based program (no Disk files allowed, yet!) will allow you to compose, edit, assemble, and save Assembler source files, as well as load, modify, and save the object code.

QS's assembler, like any other program, has it's good and bad points. The one good point that seems to outweigh everything else is that it is fast! Boy, is it fast! Compared to Atari's Assembler/Editor, Quality Software's Assembler is at least twice as fast, and it also produces a helpful symbols table.

Another, much needed feature, is the ability to abbreviate the commands used by the assembler. Having used Atari's BASIC for much of my programming, I tend to type "L." instead of "LIST". This will produce an error condition in Atari's Assembler/Editor. Quality Software has thought enough of their customers to put convience back into programming. To list a program, you can still type "LIST" or you can type a letter "L". All the commands can be shortened to one or two letters. Thank-you Gary Shannon!

On the So-So side, all the source code that you enter for your program must go through the Editor. You can no longer simply type in a line number followed by a line of source to enter a line, or just type the line number to delete a line. Everything has to be processed by the Editor! The Editor in question really isn't that bad. Commands are available to insert, delete, edit, list, and add lines to the end of the file. The Editor even types in the line numbers for you and continuously renumbers the lines!

The only drawback to the assembler, besides the lack of disk files, is the lack of I/O devices available. Output can either be to the screen or to the Printer. Unfortunately, my present hardcopy device is an old serial terminal connected through the RS-232 ports of an 850 Interface Module. Oh, well.

The 24 page instruction book supplied with the cassette tape goes into more detail than is possible here. It even describes several methods of interfacing machine language routines with a BASIC program and shows how to boot up the program from disk (this is used to bring up the Assembler, everything else must still be saved and loaded on cassette).

Quality Software's Assembler is a cassette bootable machine language program. To load it, the START button must be held down while power to your Atari is being applied. This is the same method used to load the "Space Invaders" game program.

If you are presently cassette bound, and want to get your feet wet, Quality Software's Assembler package is one of the best ways to go. And for it's price of \$24.95 it is one of the least expensive.



Drawing Tablet

VersaWriter operates on a simple principle, but produces graphics which match or exceed those of other digitizers. Its rugged yet precision construction makes it easy to use and trouble free. Operation is mastered in minutes. It plugs directly into your ATARI personal computer.

Versallriter

FOR ATARI PERSONAL COMPUTERS

Graphics Software

Easily the most capable, complete, and usable graphics software for ATARI personal computers available. Designed for hobbyists, but engineers, artists, doctors, and educators are also finding exciting ways to expand their computer's value with VersaWriter.

SUGGESTED PRICE...... \$299



UNIQUE OFFER

Send us YOUR disk and \$1. We will promptly return the disk with a slide package of 10 color pictures drawn with VersaWriter.

•	541	ES		•	
н 6 Т					
\$ H 0 L 4 L 4 N 2		A			
0 N 2 S	2				
9	78	79	80		
		YEAR			

	Enclosed is \$1 and my disk. Send me the slide package.
	☐ ATARI ☐ APPLE II Send more information including VersaWriter dealers in my area. DEALER INQUIRIES INVITED.
	NAME
	ADDRESS
CITY	STATE ZIP

SOFTWARE REVIEW LETTER PERFECT

LJK Enterprises
Box 10827
St. Louis, Mo.
Application: Word Processing
\$149.95

REVIEW BY TONY MESSINA

Many of you probably saw the advertisement for the LJK Word Processor in issue number 2 and said "GEE, sounds great, I wonder how it **really** is". Having purchased and used the package for several weeks now, I can say that it is not as great as it sounds ...IT'S MUCH BETTER!!! Compared to the price of many other word processors, this package is a steal. It does everything the advertisement claims and more. On top of all this the software is very easy to use.

Being a software engineer myself, I am very critical of software. I examine everything from documentation to actual program execution and function. Several questions come to my mind during this evaluation:

- 1. Does the software follow the documentation?
- 2. Is the documentation confusing?
- 3. Is the software user-proof?
- 4. Are all the capabilities of the machine used to their fullest (if applicable)?

 (And most importantly, at least to me)
- 5. Am I satisfied with the product and did I get my money's worth?

With these factors in mind let's take a look at the LJK Word Processor.

DOCUMENTATION

The documentation supplied with the package is excellent. Sure there are a couple of typo's, but I consider this insignificant compared to the rest of the manual. The manual itself is an excellent example of what the word processor can do. The entire document was produced using the LETTER PERFECT package. WARNING!!! Read the manual before you start using the word processor. The documentation is easy to read and should only take you about an hour or so. It is packed with all the details necessary to use the package to its greatest potential. I, unfortunately, can say this as an afterthought. I was so excited about the package I could not wait to try it. Consequently, I just scanned the manual, said "OH. This is easy!", and booted in the software. I then took the command card (included for convenience) put it on top of my ATARI 800 and commenced typing. Everything seemed great. When I asked for a hardcopy everything was nice and neat. Unfortunately, this was not the way I wanted it. In short, do the program justice and read the documentation. You'll find it to be easy to read and it will save you undue heartburn. The LIK

package has two main structures. The EDIT structure and the COMMAND structure.

COMMAND STRUCTURE

This program runs without the BASIC cartridge allowing you to use the most of the RAM available in your system. Upon booting in the program, the user is presented with a command menu. The list is very simple to use. By utilizing the < and > keys you can move an arrow to the desired function. Hitting RETURN will execute the command. The commands presented and a brief explanation of what they do follow:

EDITOR

This gets you to, you guessed it, the EDITOR. This is where you process all of your text. A detailed explanation is given later in this review.

CHANGE DRIVE

This is useful if you have more than one drive. It is used when the word processor is in drive 1 and the text file are in drive 2 or any other drive. You must specify the drive when loading or saving files or else the program will use the default of 1.

LOAD

This command is used to load files that have been saved to disk. When this command is selected the disk is accessed and all the files are printed on the screen for you to examine. The prompt FILENAME then appears at the top of the screen and you select the file you want. The program will then load that file.

SAVE

, This command saves a text file that you have created. Upon selecting this option, the computer will ask for a filename. Any name up to eight characters may be selected. Upon hitting RETURN, the file will be saved. If you do not type in a name and hit RETURN, the operation will abort. Nice safety feature.

MERGE

This command lets you merge on your disk with files already in memory. You can merge files all day if you have enough memory.

SCREEN FORMAT

This selection allows you to view the document on the screen in the same format that it will appear when it is printed on the printer. This is a handy feature and saves a lot of paper.

PRINTER

Selecting this command will allow you to print your document. Upon hitting RETURN, a prompt will appear asking you how many copies you want. Any number up to 255 may be entered. Pressing RETURN without specifying the number of copies will automatically give you one copy. Another prompt will appear just prior to the printing process. If you decide to abort the operation, just hit the esc key and you will be returned to the command menu.

LOCK

This feature allows you to lock files on the disk. This prevents overwriting important files.

UNLOCK

This is the exact opposite of the lock feature. It allows you to unlock locked files.

DELETE

Selecting this command allows you to delete unwanted files on the disk.

FORMAT DISK

This command formats blank diskettes for use with the LETTER PERFECT package. This formatting is not compatible with the formats provided by ATARI DOS I and II. In a way, this is a nice feature. If ATARI decides to change the formats of their DOS systems, it will not effect any of the files created with LETTER PERFECT.

DATA BASE MERGE

This command is used with LETTER PERFECT'S sister program DATA BASE MANAGER. More on that later.

QUIT

Selecting this feature allows you to boot in DOS or whatever you want. It is important to remember to save your file prior to executing this command or else they will be lost.

These are all of the commands available and their functions. The other structure we will now discuss is

the editing mode.

EDITING FUNCTION

The editor is the meat of this entire program. This sub-function is the actual area where your documents are created, formats are specified and text is manipulated. Creating a document is really easy, just start typing. The software will take care of everything else. The parsing of words, taking a word that is too long for the video screen line and placing it on the next line, is done automatically. If your text is one continuous piece you will never have to hit RETURN. Hitting RETURN allows you to start new paragraphs and simply tells the printer to skip one line. Editing of letters and words is done through the use of control insert or delete function, same as editing a basic program. This also applies for inserting or deleting lines of text. Use the shift insertdelete keys and lines will be inserted or deleted. Movement of the cursor is done using the control arrow keys. IMPORTANT NOTE: If you insert or delete words or letters, DO NOT hit the RETURN key. If you happen to hit RETURN the remainder of the line will be lost. This takes a little getting used to but should not be a major problem.

The editor does have many more powerful features. These are executed through the use of control letter combinations. These are listed in FIGURE I. Some of these features are used to control the rapid movement of the cursor to various portions of your text. Others allow the direct control over the output format of your document. For example: deleting, inserting or merging blocks of text

insert a delimiter (cntrl D) at the end of the block of text you want deleted. Move your cursor to the beginning of the block you want deleted and press control N. TADAAA!! GONE!! If you forget the delimiter, a nice message appears "Delimiter not found" and the operation aborts, leaving the text intact and preventing major damage to your heart and vocal chords. This is but one of the many messages that appear if you goof. You cannot accidentally kill your text, except by hitting RETURN after you edit a word or letter in a particular line (see important note above). You may have noticed the buffer commands on the card in FIGURE I. These are very useful. Let's say you have a sentence or a paragraph that would look better in another portion of your document. Simply move that text into the buffer, and then insert it from the buffer into the appropriate location. The buffer can hold approximately two screens full of data. Justifying of text is also easy. The program has justification built in as a default value. In other words, all text will be justified and blocked unless you tell the program otherwise. otherwise.

The only tricky part of the processor is the formatting of text for a specific output in the middle of a document. By tricky, I mean at first it appears to be difficult, but upon reading the manual and playing around with the formatting examples it becomes almost second nature. Changing line spacing, margins and all the values specified under format representations in FIGURE I, is simple once you become accustomed to the procedure. Again, read the manual.

Headers and footers can be added to all text by typing them once in the beginning of your document and specifying them (through the use of the format command) as such. Automatic page numbering can also be included as part of the header or footer. Other nice features are the bold face and center commands. The bold face command changes the text following it to expanded print on the ATARI 825 printer. The center command allows you to center any text automatically. I've created some nice letterheads and paragraph titles with these two features. All of the editor special functions are accomplished through the use of control letter designators with no lengthy commands to type. Exiting the editor requires hitting the esc key which brings you back to the command menu.

SPECIAL FEATURES

Some of the special things LETTER PERFECT can do are subscripting and superscripting, using the appropriate control characters prior to executing whatever function you like. Continuous scrolling of the text on the screen is another nice feature. The scroll speed can be adjusted so that you are not trying to read text flying by a mile a minute. It allows you to watch your work printed character by character and proofread it. Stopping and continuing

the scroll is as simple as hitting the space bar to stop and hitting it again to continue. Tabs can be set and cleared very easily. To set a tab, move the cursor to the location you desire and press shift tab. To clear a tab, press control tab. The printer can also be set to stop at the end of every page. This is nice when single sheets of paper are being fed into the printer. I have even managed to do things not specifically called out in the manual. One time I had a page get completely eaten up by my printer. It happened to be the sixth page of an eight page document. I certainly didn't want to reprint the entire document for just one page. After all, Computer paper isn't that cheap!! What did I do? Instead of crying HELP MR. WIZARD, I took the text that I wanted to reprint and placed it in the buffer. I then deleted all of the text and recalled the page I had just saved from the buffer. All of this was done in about 10 seconds!! I then printed the page out and everything worked perfectly. Another feature that I have used is the saving of formats to the disk for future use. Personal letters have one format, business letters have another and my technical documents have still another format. All I did was take my format lines and save them on disk individually. Now when I want to write a technical report, I call in my TECFORM file first and then start typing. If I come to a place in the text where I need to format certain lines, I merge the proper format from the disk and then continue to type. It really isn't necessary but it is nice.

DATA BASE MANAGER

Remember the Data Base Merge command I told you about before. Well here's what it does. LETTER PERFECT is actually a sister program to another package called DATA BASE MANAGER. I don't believe it has been released yet for the ATARI. This program will allow you to create a customized data base of anything you want. Mail list names, club members list, numerical data...whatever. The data base Merge command allows LETTER PERFECT to access the data base you have created and print custom letters, mail labels, statistic Charts etc, just like the BIG GUYS. Adding this package should give any business the flexibility of any word processor around as well as having the power of many small main frames. All in the space of a tabletop!!!


FINAL NOTES

There is one last item which needs to be mentioned. When I first bought LETTER PERFECT I had a problem with the Boldface Center Underline commands when used together. These three commands typed in at the beginning of an eight page document which was due for deadline on the following Wednesday. When I went to print the document the following sequence of events occurred:

- 1. The printer choked.
- 2. The program and system locked up.

- 3. I had to power down the system and lost my text.
- 4. The neighbors called the police. They thought my screaming was the burglar alarm going off.
- 5. I jumped on the phone to speak with someone at LJK.
- 6. It was 12:30 on Friday afternoon.

The person I talked to was Ken Berry. Now I have usually gotten the shuffle, no answer, or talked to some operator who doesn't know shift from shinola when I've called any software firm to complain, and or demand something be done about my problem. LJK was completely different. Ken got specific and asked for all the details. Obviously he knew of the problem and had something to do with the software development. He told me this was a recognized problem on the early releases of LETTER PERFECT. Before I could say two words, he told me another copy would be sent to me that day. I was amazed! I was impressed! Here was a company that not only sold the software, but backed it up 1000%. I hung up after many thank yous and on Monday I received my new copy of LETTER PERFECT. Believe me, it worked without a hitch. The point is that LJK has an excellent product and they will back it up if anything goes wrong. Each program must be registered with them. The forms are included with the software package.



I hope I have given you some insight about LETTER PERFECT. The package has met my tough standards in all areas and has passed with flying colors. Those of you who have been hesitating do not have any excuse. This package is A+ all the way. (Sorry ATARI you were too late). I am anxiously awaiting the release of Data Base Manager and will give you all an update after I've had a chance to evaluate it. □

LETTER PERFECT TM LJK

WORD PROCESSING FOR THE *ATARI - 800™

MAIN - MENU

CURRENT DRIVE NUMBER #1

- Editor

Change Drive #

Load

Save

Merge

Screen Format

Printer

Lock

Unlock

Delete

Format Disk

Data Base Merge

Ouit

Press'<' or '>' to move cursor Press (Return) for selection

USE:

EPSON MX-80 and ATARI -825

PRINTERS

EASY TO USE: LETTER PERFECT is a character orientated word processor with the user in mind. The program (machine language) is very fast. It is a menu driven program that is very easy to operate. The program is a single load program and can work with one or more disk drives. It requires a minimum of 16K of memory and a single disk drive. With the Artari 825 printer you can print text with right hand justification. You may also use different type fonts (10 and 17 character per inch) within the body of the text itself. Boldface is printed as expanded print font. Underlining can be done as well as sending Escape characters within the body of the letter itself. All the formats are a default but you can change them all to desired values if you wish. Right Margin, left margin, top of form, line spacing, etc. are easily changed. Data Base Merge works with the sister program LETTER PERFECT.—DATA BASE MANAGER. User may use this program to create mailing lists, and completely develop your own data base for your personal needs. All text packed before storage to diskette for greater storage capacity. Large Buffer allows you to pick up and move up to one full page of screen text and move it to any location in the text. Merge more than one file together for easy editing. Screen Format allows you to see on the video screen exactly how the text will appear on the printer. Automatic page numbering, headers and footers are easily accomplished. This program is easy to use because of its meaningful and easily mastered commands. Fully documented with a users manual that explains in simple language how to completely use the program.

All this and more, for \$149.95.

Features:

FULL CURSOR CONTROL

Home Cursor Scroll Page Forward Scroll Page Backward Pause Scroll Scroll Line at Time Scrolling Speed Control Move Cursor Down Beginning of Text

MULTIFUNCTION FORMAT LINE

MULTIFUNCTION FORMAT LI Standard Formats a Default Formats Easily Changed Right Justification Left Margin Page Width Line Spacing Lines Per Page Form Stop Set Page# Top Margin Bottom Margin

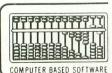
Delete a Character Insert a Character Delete a Line Insert a Line
Headers and Footers
Shift Lock and Release
Global and Local Search
and Replacement
Underlining and Boldface
Automatic Centering
Horizontal Tabs
Special Print Characters
Split Catalog
Page Numbering up to 65535
Prints up to 255 Copies of
Single Text File
Non Printling Text Commenting

FUNCTIONS
Delete All Text
Delete All After Cursor
Delete All Before Cursor
Delete Next Block
Delete Buffer
Move Next Block to Buffer
Add Next Block to Buffer
Insert Block From Buffer
Merge Text Files

DEALER INQUIRIES INVITED

apple

This program also available on the Apple in 40/80 Video (Super'R' Term, Smarterm, Videx, Bit-3). You may use any printer type. The Hays Micromodem II can be used to send files. Can be Reconfigured at any time to use different printer, 80 column board, or standard 40 column video. Much, Much, More!



LIJES IM

FREE CONTROL PAGE

LJK ENTERPRISES INC., P.O. Box 10827 St. Louis, MO 63129 (314) 846-6124

*Apple T.M. of Apple Computer Inc. - *T.M. Atari Computer Corporation

TOWERS OF HANOI...

by Ricky Knopman

Requires 16K

It was said that in one of those incredible Towers of Hanoi there were placed 64 golden disks, no two the same size, set on one of three golden pegs. The priesthood of the temple were set moving disks, one at a time, to any one of the pegs, always subject to the condition that no disk be placed above a smaller disk. The priests were to aim at arranging all disks on another peg. They were pledged to move a disk every second, making sure that the goal would be completed in the least number of moves. When this task was completed, there would be a day of doom for many, but reward for the faithful.

(Actually the task would have taken 585 million years to complete, but you can simulate (to a smaller degree) what these men tried to do. Plug a joystick into port one and run this program. Instructions are included in the program.)

90 REM TOWERS OF HANOI 100 REM RICKY KNOPMAN : (c) MARCH 1981 110 REM A.N.A.L.O.G. 400/800 MAGAZINE 120 GOTO 830 130 REM **** GAME STARTS HERE ******
140 ? "LOWEST NUMBER OF TURNS POSSIBL E "; MINTRN 150 S2=RND(0) *4+1 160 ? "TURN NUMBER "; TURN 170 PS=0:POKE 752,1:? " V < < FROM PEG? > >";:GOSUB 710:PS=Y 180 REM 190 FOR K=0 TO NUM: IF D(K)<>PS THEN NE XT K:? " ":GOTO 170 200 ? " < < FROM PEG "; PS; " TO PEG? > ";:GOSUB 710:PF=Y 210 IF PF=PS THEN 140 220 FOR P=0 TO K: IF D(P)=PF THEN ? "↑" :GOTO 200 230 NEXT P 240 REM ****** MOVE DISK ******* 250 FOR Q=VP(PS)+2 TO 2 STEP -1 260 COLOR O:PLOT PS*20-P,Q:DRAWTO PS*2 O+P, Q: COLOR 2 270 SOUND 0, Q*S2+F*20, 10, 4 280 IF Q>VT THEN COLOR 1:PLOT PS*20,Q: COLOR 2 290 PLOT PS*20-P,Q-1:DRAWTO PS*20+P,Q-1: SOUND 0,0,0,0: NEXT Q 300 ST=SGN(PF-PS):SP=PF:IF ST>0 THEN S P=PS 310 FOR W=PS*20+(ST<0) TO PF*20+1-(ST> 0) #2 STEP ST 320 COLOR O:PLOT W-P*ST,Q 330 COLOR 2: PLOT W+P*ST+ST, Q: NEXT W 340 FOR Q=1 TO VP(PF)-1:COLOR O:PLOT P F*20-P, Q: DRAWTO PF*20+P, Q: COLOR 2 350 SOUND 0, Q*S2+P*20, 10, 4 360 IF Q>VT THEN COLOR 1:PLOT PF*20,Q: COLOR 2



370 PLOT PF*20-P, Q+1: DRAWTO PF*20+P, Q+ 1: SOUND 0,0,0,0: NEXT Q 380 REM ****** CHECK FOR WIN ****** 390 D(K)=PF: VP(PF)=VP(PF)-2: VP(PS)=VP(400 FOR P=0 TO NUM: IF D(P)<>3 THEN TUR N=TURN+1: GOTO 140 410 NEXT P 420 REM ****** PLAYER DID IT !! **** 430 ? "YOU DID IT!!!": RESTORE :? "IN "; TURN; " TURNS. . . " 440 IF TURN=MINTRN THEN ? "A PERFECT S CORE!!!" 450 REM ****** A LITTLE MUSIC **** 460 FOR K=1 TO 28: READ P, Q: SOUND 0, P, 1 0,10:FOR S2=1 TO 3*Q/4:NEXT S2 470 SOUND 0, P, 10, 5: FOR S2=1 TO Q/4: NEX T S2: SOUND 0,0,0,0: NEXT K 480 DATA 186,30,140,30,110,40,92,30,92 ,30,92,30,110,30,110,30,110,30,140,30, 110, 30, 140, 30, 186, 120, 0, 50 490 DATA 186,30,140,40,110,40,92,30,92 ,30,92,30,110,30,110,30,110,30,186,30, 186, 30, 186, 30, 140, 120, 0, 500 500 GOTO 830 510 REM ** PRE-GAME INITIALIZATION ** 520 POKE 752,1:TRAP 520:POKE 84,23:? " 530 ? "▶→NUMBER OF DISKS (3-9) = ";:I NPUT NUM: NUM=NUM-1: IF NUM>8 OR NUM<2 T **HEN 520** 540 TURN=1:MINTRN=INT(2^(NUM+1)):Y=1 550 TRAP 40000 560 GRAPHICS 5:SETCOLOR 1,8,14:SETCOLO R 2,4,4 570 IF S2=0 THEN DIM D(9), VP(3), TONE(3 580 VT=26-NUM*2 590 COLOR 1:FOR P=0 TO 2:PLOT P*20+13. 30: DRAWTO P*20+27, 30: PLOT P*20+20, 29: P LOT P#20+20, 29: DRAWTO P#20+20, VT: NEXT P 600 VT=VT-1 610 FOR K=0 TO NUM: D(K)=1: NEXT K 620 COLOR 2: FOR P=1 TO 3: VP(P)=28: NEXT 630 FOR P=NUM TO 0 STEP -1 640 FLOT D(F) *20-F-1, VF(D(F)): DRAWTO D (P) *20+P+1, VP(D(P)): VP(D(P))=VP(D(P))-2: NEXT P 650 RESTORE 660:FOR P=1 TO 3:READ K:TO NE(P)=K:NEXT P 660 DATA 92,110,140 670 REM *** CHANGE DISPLAY LIST **** 680 P=PEEK (560) +256*PEEK (561) +39: POKE P,2:SETCOLOR 2,0,0 690 GOTO 140 700 REM ***** JOYSTICK ROUTINE **** 710 IF FL AND (NOT STRIG(O)) THEN 710

720 FL=0:X=1:POKE 87,0

;STR\$(P):NEXT P

730 FOR P=1 TO 3:POSITION P*10,17:? #6

740 POKE 755, (NOT PEEK(755)) *2 750 IF STICK(0)=7 THEN Y=X+1:POKE 755. 2: IF Y>3 THEN Y=1 760 IF STICK(0)=11 THEN Y=X-1:POKE 755 , 2: IF Y<1 THEN Y=3 770 POSITION X*10,17:? #6;STR\$(X):POSI TION Y*10, 17:? #6; CHR\$ (ASC (STR\$ (Y))+12 8): X=Y: SOUND 0, TONE (X), 10, 4 780 FOR PAU=1 TO 40: IF STRIG(0) THEN N EXT PAU: GOTO 740 790 POKE 755,2:SOUND 0,46,10,10 800 FOR PAU=1 TO 10: NEXT PAU: SOUND 0,0 ,0,0 810 FL=1:POKE 87,5:RETURN 820 REM **** INTRODUCTION ******* 830 GRAPHICS 2: SETCOLOR 2,0,0: POSITION 7,1:? #6; "towers 840 POSITION 2,4:? #6; by ricky knopma **"**" 850 POSITION 0,7:? #6;".... 860 IF CHR\$(KEY)="N" THEN ? "\":GOTO 5 20 870 POSITION 5,8:? #6; "DO YOU NEED INSTRUCTIONS?": POKE 764, 255 880 OPEN #1,4,0,"K:":GET #1,KEY:CLOSE 890 IF CHR\$(KEY)="N" THEN POSITION 5,8 :FOR K=1 TO 32:? #6;" ";:NEXT K:? " ": GOTO 520

910 GRAPHICS 0:POKE 752,1:SETCOLOR 2,0 , O: POSITION 11,1:? "TOWERS OF HANOI" 920 ? :? " THE OBJECT OF THIS GAME IS TO" 930 ? "MOVE ALL THE DISKS FROM TOWER # 1 TO" 940 ? "TOWER #3, BY MOVING ONE DISK AT A" 950 ? "TIME, AND TO ACCOMPLISH THIS IN AS" 960 ? "FEW MOVES AS POSSIBLE." 970 ? :? " MOVE JOYSTICK (LEFT-RIGHT) TO" 980 ? "POSITION THE BLINKING CURSOR UN DER" 990 ? "THE PEG FROM WHICH YOU WISH TO" 1000 ? "REMOVE A DISK. PRESS THE BUTTO 1010 ? "MOVE THE CURSOR TO THE PEG ON" 1020 ? "WHICH YOU WISH TO PLACE THE DI 1030 ? "AND PRESS THE BUTTON AGAIN. IF BOTH" 1040 ? "OF THE PEGS FOR A MOVE ARE THE SAME, " 1050 ? "THEN THE MOVE IS CANCELLED." 1060 ? :? " YOU CANNOT PLACE A LARGE D

1070 ? "TOP OF A SMALLER ONE."

A.N.A.L.O.G. 400/800 MAGAZINE

900 IF CHR\$(KEY)<>"Y" THEN 880



ISK ON "

1080 GOTO 520

SUPPORTING THE ATARI* 400* AND 800* COMPUTERS

- Practical Applications
 Personal Finance
- Games
 Video Computer Update
- *Business * Hardware Reviews
- · Education · Program Printouts
- New Product Reviews
 Contests
- Questions and Answers
 Music
- Software Reviews Classifieds
- Readers Comments Tutorials

Subscribe Today!

\$12.00 USA 1 year (6 issues bi-monthly)

\$20.00 Foreign (surface mail)

Sample Issue \$2.00

A.N.A.L.O.G. 400 *800 Magazine

POBOX 23 · WORCESTER MA · 01603

V/SA*

(617) 892-3488

ADVENTURE for your ATARI 400/800

Vol.#1 THE QUEST

... and now, after the final battle, the remnants of humankind manage to survive in small bands scattered around the globe. Chaos and savagery reign supreme on the devastated planet. Can you discover the awesome secret that will save Earths dwindling populace from a fate worse than death? As you progress thru the more than 60 locations in this adventure, you encounter obstacles and aids, loathsome beasts and helpful strangers. But beware, one false move could mean doom both for you and all mankind. THE QUEST is the first volume in a larger, multi-part adventure. Completion of the entire adventure will require purchase of added volumes. Graphics and sound enhance this classic game.

16K/Tape-\$14.95 24K/Disk-\$19.95


SURVIVAL SOFTWARE 3033 LA SELVA, #B306 SAN MATEO, CA. 94403

VIDEO COMPUTER SYSTEM UPDATE...



By now many of the previously announced VCS cartridges should be available in your area. These include ATARI's OTHELLO(tm), Video Pinball(tm), and the un-announced Missile Command(tm). From Activision, Freeway(tm) and Kaboom!(tm) are soon to be released this summer, and two new games just announced, Stampede(tm) and Ice Hockey will be available in December of this year.

Ice Hockey is described as a realistic video version of the fast moving game, and with Activisions great graphics, I'm sure it will be. Stampede doesn't quite sound like your everyday game cartridge...you're supposed to be on a horse attempting to rope down all sorts of critters...this sounds interesting!





Also of course, the Warlords(tm) cartridge from ATARI is due for release the end of June. I've seen an arcade version of this and it looks pretty good. Asteroids(tm) is due in July/August. Games announced for the second half of 1981 from ATARI include a version of Super Breakout(tm) for the VCS, 'Haunted House' (you got me...maybe on the idea of their Adventure cartridge?), Turret Gunner (don't know much about this one either), and Steeplechase, which is based on their arcade game of the same name. The latter is available exclusively through most SEARS stores now, along with another game, Stellar Track.

Many of A.N.A.L.O.G.'s readers own ATARI's VCS and the response to this column has been good, so it will remain a regular feature. One question that pops up fairly often is to whether the VCS cartridges can or will function in the computers. The answer to this is NO (at least for the time being). The interfacing formats are different between the two and you'll probably burn out the game cartridge chip if you put it in a computer cartridge, so I wouldn't attempt it. It's possible someone is working on a 'compatibility' module right now...

SOFTWARE REVIEW: FILE-IT

Swifty Software Inc. P. O. Box 641 Melville, NY 11747 File-it 24K Disk \$34.95

The name Swifty Software really doesn't do justice to the software produced by the company. Considering that 80% of the software I've seen for the Atari is mediocre. Swifty's software is above average (they specialize in Atari).

File-it is no exception. This neat little package is a data base system that was developed by Jerry White (a name not unfamiliar to Atari owners.) File-it is a disk based program consisting of six separate programs, four of which are designed to work together, and two utility programs that help make disk usage more convenient. The first thing that impressed me about File-it was the well documented and easy to understand users manual. The program itself was very easy to use and shouldn't scare away any newcomer. Each program not only prompts the user to supply appropriate information when needed, but seems to have made good use of error trapping, even I couldn't make a mistake with this one.

Before I get carried away with my impression of File-it, let me explain just what it can do. File-it, as the name implies, creates, stores, retrieves, edits, and deletes personal type files. You may, at any time, access a record within a file, display or print single or multiple records from any file, and sort selected files. Another feature that I have found to be very useful, is the ability to create address information files which can then be printed on standard one or two up mailing labels (using the Epson or 825 printer.) The number of records that can be stored depends on the amount of memory. For example: with the minimum required 24K, you can have approximately 120 records, and for each additional 8K you can add 100 more files.

Another very useful program included with File-it is Disklist. This is another one of the little additions that I have used many times. With Disklist you have the printer print disk labels that fit nicely on the disk jacket, and can print a heading on the listing if desired.

Overall, I've found File-it to be an easy to use, economical data base management system, ideal for coupon listings, hobby collections, or any other type of personal data files. For \$34.95 File-it is a bargain.



PREMIUM SOFTWARE FOR YOUR ATARI

ARCADE GAMES 24K disk; 16K cassette; Joystick required

Add these HIGH RESOLUTION, REAL-TIME, ANIMATED games to your software arsenal. Get FAST ACTION and FULL SOUND GRAPHICS that take advantage of the unique features of your ATARI. Fnjoy challenge that requires strategy and skill

your ATARI. Enjoy challenge that requires strategy and skill.

SPACE CHASE Fly against intelligent invader clones. Arm Yourself with Nuclear Defense Charges and play with or without Defense Shields. Enjoy this action-packed multicolor space odyssey. Displays top score, number of planets saved and number of galaxies conquered. \$14.95 cassette; \$19.95 disk

TIMEBOMB Meet the challenge of this fast moving animated race against time, enemy aircraft and enemy bombs as you attempt to disarm timebombs set to explode ammunition depots. Avoid aircraft of varying sizes and speeds — and their bombs. Choose one of ten Day or Night Missions. Use from one to four Joysticks. Any number can play; top players listed on scoreboard. \$14.95 cassette; \$19.95 disk

DATA MANAGEMENT

FILE-IT With this startup database system you can file and manage personal information and data. Use this database system to create, sort, store, and manipulate information such as appointment calendars, address or telephone data, credit or charge card records, stock investments, medical or prescription information, hobby, coupon or other types of collection information...and more. With a printer you get 1 or 2 across mailing labels, disk jacket inventory covers and neatly written copy of all your data files. Comes with well documented instruction manual explaining basics of computer filing. Fast and easy to use. Holds 100+ records in 24K and over 300 in 40K. Requires minimum of 24K and one disk drive. Pinter optional. \$34.95 (Disk Only)

FILE-IT 2 An expanded database system which extends FILE-IT, provides the following additional capabilities. User controlled data selection for creating subfiles from main data files. Random access file updating for label and financial data files. Financial entry and report generator programs provide data selection by code(s) and/or date(s). Monthly bar graph program generates visual pictures of selected data on screen/printer. Requires 1 disk drive, minimum of 24K RAM, and an 80 column printer. Supports single or multiple disk drives. Includes detailed documentation, users manual and utility programs. \$49,95

EDUCATIONAL/ENTERTAINMENT

MY FIRST ALPHABET Will give your youngster an unparalleled learning experience. Complete with melodies and thirty-six professional drawings, children see pictures and hear tunes with letters and numbers of their own choosing or the ones you choose to show. Package includes a GRAPHICS EDITOR for creating, editing and VIEWING your own custom drawings in real time. Use drawings with any basic program or as part of MY FIRST ALPHABET. Instruction manual included. Minimum of 24K and disk required. \$29.95

WORDGAMES This package is jam-packed with hours of fun and challenge. Wordgames contains GUESSIT, WORDJUMBLE and POSSIBLE. GUESSIT, a deductive alphabetic reasoning game for 1 or 2 players can also be used for teaching or learning dictionary look-up skills. Comes with 60 word vocabulary. WORDJUMBLE is a multiple word descrambling puzzle with play-on-word hints and mystery answers. Comes with 20 puzzles. Instructions show how to substitute your own words and clues. Use POSSIBLE as a word game tool to assist creating or playing word or letter scrambling games by showing all combinations of letters you supply. If you like word games you will love this package. 16K cassette \$14.95; 24Kdisk \$19.95

UTILITIES

PROGRAMMING AIDS PACKAGE I Is four utility programs to help increase programming efficiency and learn more about your computer. RENUMBER handles references and even variables. Generates Diagnostic Tables for programming error detection. PROGRAM DECODER, DECIMAL TO BCD and BCD TO DECIMAL programs give you a practical way of studying internal program representation and ATARI number-conversion procedures. Comes with comprehensive users manual. 16K cassette \$14.95; 24K disk \$19.95

SWIFTY UTILITIES Make programming time more efficient; increase programming productivity. Includes all of PROGRAMMING AIDS I plus has REM Remover, Variable Lister, Disklist, DOS Caller (access DOS Utilities with program in core), MENU/SELECTOR (to run programs in either saved or listed format) and Custom Print (for preparing condensed and indented program listings on either EPSON MX-80's or ATARI 825 printers). (Listings skip page perforations and title and number pages.) Minimum of 24K disk system required. \$29.95

DISKÉTTE INVENTORY SYSTEM Use this system to gain control of your expanding disk/program inventory. Quickly get locations of single or multiple copies of your programs and all your valuable files. An invaluable tool, this system is easy and convenient to use and to update. 24K disk system required. \$24.95 Printer suggested. GRAPHICS EDITOR (refer to MY FIRST ALPHABET.)

TO ORDER SEND CHECK OR MONEY ORDER TO

SWIFTY SOFTWARE, INC. P.O. BOX 641 MELVILLE, N.Y. 11747 [516] 549-9141

Atari is a registerd trademark of Atari, Inc., and all references to Atari should be so noted.

N.Y. RESIDENTS ADD 7% SALES TAX

SOFTWARE REVIEW: ATARI TOUCH TYPING

Bill Latino


So you'd like to key in more ANALOG program listings, but you know from painful experience that this can cost you hours of hunt and peck typing and often an equal investment in the time correcting typographical errors. Or perhaps you have a printer sitting idle while you labor long hand on letters and reports because, slow as writing is, it's faster than your typing. Maybe you'd simply like to add typing to your repertoire of skills...

Whatever your interest in learning typing might be, Ataris' Touch Typing offers a quick and enjoyable method of accomplishing same. This \$24.95 package consists of two program tapes and an instruction manual. System requirements are a 16K (min.) 800 or 400, a 410 Program Recorder, and the

Touch Typing cassettes.

The 12 page manual supplied with this package, though well written and easy to understand, is about 10 pages too long. One of the niceties of computer aided instruction (CAI) is that is takes the student patiently through the material at whatever pace is appropriate. If the program is well written, it will be self prompting and will have the necessary basic instructions for its operation contained within the program. Touch Typing covers both these points well and hence makes a 12 page instruction manual an unnecessary burden to the student. In fact, the software package I recieved came without any manual at all, but this didn't create a hardship. When a manual was finally obtained the following week, I can honestly say it added little to the utility of the program. This is more a testament to software quality than a condemnation of the documentation which is good, but superfluous.

Beginning Typing, the first of three parts, is found on side 1 of cassette A and takes about 3 1/2 minutes to load. This section familarizes the student with the location of those letter, number, and punctuation keys common to a typewriter keyboard. On the screen is depicted a mockup of the Atari keyboard divided into left and right hand sections. The program provides drill, five letters at a time, alternating between hands. For example, on the left hand side of the mockup, the positions of the letters ASDFG (uppercase only for this part) are shown and then you drill on random 3 letter combinations of those letters. Three types of errors are checked for: mistypes, extra letters, and missing letters. Each 3 letter combination is considered a 'word' and any error in a word causes all 3 letters of the word to show red on the video and count as one error in the word error count. After each drill the user is advised of both his typing speed and number of word errors. After all 26 letters have been practiced, the program selects random letters for both hands and provides drill as above. At this point an additional feature becomes apparent - the program evaluates which letter you are having the most trouble with, prompts with the message LET'S PRACTICE: and your worst letter, and provides subsequent drill heavy in that letter. The internal letter error count is ongoing and constantly adjusted, so you recieve drill in the area you need it most. Numbers and punctuation are practiced in the same way as letters.



The program for both parts 2&3 of this package is located on side 2 of cassette A. Patience is required here since the program takes nearly 6 minutes to load. When the program finally finishes loading, it displays a screen showing INTERMEDIATE LEVEL and beneath it ADVANCED LEVEL and asks for a choice. Assuming INTERMEDIATE LEVEL is selected, randomly generated sentences (often nonsensical) are displayed for you to practice. Program operation is similar to part 1 and simple punctuation as well as both uppercase and lowercase letters are used.

ADVANCED LEVEL requires the additional loading of data from cassette B. The use of this second data cassette provides for the generation of hundreds of six line paragraphs using all letters, numbers, symbols, and punctuation learned thus far. Paragraphs start out simple and become progressively more difficult. Although you are still advised of your most worst letter, you are no longer given

randomly generated drill in your weak area, but are forced to repeat the current excercise until you get it right or hit the return key to select the next paragraph. When you're able to reach 40 - 60 WPM in this section, you've a right to feel proud!

Touch Typing has other niceties not mentioned herein, but suffice to say the programs work well and provide a relatively painless way to learn/improve typing at your own pace. This is not to say they're perfect however. Effective use could have been made of color to show which fingers are supposed to strike which keys — far better, and more in line with the concept of CAI, than the numbered chart in the manual. My final gripe is that the programs are not easily transferable to disk, and Atari provides no notes on how to modify the programs to accomplish same. Anyone used to a disk, and worst case load times under 30 seconds, will find a 6 minute cassette load to seem like an eternity. Unnecessary burden #2... How about it Atari? If you choose not to make disk conversion notes available, at least offer a disk version of the software!

Overall, I found Atari Touch Typing well worth the asking price. By breaking me of that abominable 'hunt & peck' syndrome, it's already paid for itself many times over. One of the Atari "recommendables"...

ATARI OWNERS DEALERS **PROGRAMMERS**

MASTER MEMORY MAP — Lists almost every memory location that you might need with examples of what to poke or peek and what results necessary for beginning and advanced Atari owners. \$5.95.

TRICKY TUTORIAL TAPES — Do your programs all look alike? This series of self teaching tutorials will first show you what your machine can do, then take you step by step through the code itself. All of these "tricks" can easily be used by basic or advanced programmers. *Excellent as Dealer Demos*.

> TTT#1 - DISPLAY LISTS: Break up your screen into 3, 5, even 10 different modes of graphics and text at the same time.

> HORIZONTAL/VERTICAL SCROLLING: Move the information on the screen up, down, or sideways.

> PAGE FLIPPING: Instantly display a new screen of graphics or text by the press of a button.

> TTT#4 - BASICS OF ANIMATION: For games or business presentations, animated figures or graphs are very impressive. Similar to techniques used in star raiders.TM

TTT#5 - LIGHT PEN PROGRAMS: Some single programs for use with the new light pen.

Each program takes a few hours to completely learn, includes full documentation, and costs:

\$14.95 Tape or Disk! Any 3 for \$39.95 ORDER TODAY OR SEND FOR OUR COMPLETE CATALOG

SANTA CRUZ SOFTWARE 5425 Jigger Drive, Soquel, CA 95073 **DISK DRIVE WOES?** PRINTER INTERACTION? MEMORY LOSS? **ERRATIC OPERATION?**

Blame The Power Line Spikes, Surges &

Pat. #4.259.705 Hash could be the culprit! Floppies, printers, memory & processor often interact! Our patented ISOLATORS eliminate equipment interaction AND curb damaging Power Line Spikes, Surges and Hash.

ISOLATOR (ISO-1) 3 filter isolated 3-prong sockets; integral Surge/Spike Suppression; 1875 W Maximum load, 1 KW load any \$62.95

 ISOLATOR (ISO-2) 2 filter isolated 3-prong socket banks; (6 sockets total); integral Spike/Surge Suppression; 1875 W Max load, 1 KW either bank

SUPER ISOLATOR (ISO-3), similar to ISO-1 except double \$94.95

individually filtered sockets
SUPER ISOLATOR (ISO-11) similar to ISO-2 except double \$106.95

 filtering & Suppression
 CIRCUIT BREAKER, any model (add-CB)
 CKT BRKR/SWITCH/PILOT (-CBS) \$94.95 . Add \$16.00

AT YOUR DEALERS

Master-Card, Visa, American Express Order Toll Free 1-800-225-4876 (except AK, HI, PR & Canada)

Electronic Specialists, Inc.

171 South Main Street. Natick. Mass. 01760 Technical & Non-800: 1-617-655-1532



INCLUDES ERROR CODES
BASIC WORDS & ABBREVIATIONS COLOR; SOUND AND GRAPHIC COMMANDS MEMORY LOCATIONS AND MUCH MORE!

NO MORE HASSLES LOOKING FOR THE RIGHT PAGE IN THE REFERENCE MANUAL

SHIPPED ROLLED IN A TUBE READY TO WALL MOUNT

ONLY 16.95

A MUST FOR ANY ACTIVE ATARI PROGRAMER

THE COMPUTER CENTER P.O. BOX 171 OLD SAYBROOK, C.T.

CHECK, VISA & MASTER CHARGE

SOFTWARE REVIEW: BASIC A+ Optimized Systems Software 10379 Lansdale Cupertino, CA 95014

Jerry White

I have to admit that when I was asked to review the OSS Basic A+ package, and found out that the price tag was \$80.00, I said that it could never be worth that kind of money. Some day I'll learn not to form opinions without knowing all the facts. The more I look into this package, the more I realize how wrong I was.

If you are at all serious about programming, and have at least 32K and a disk drive, I think you'll find Basic A+ to be the greatest invention since Atari computers. If you are just getting into programming your Atari, you'll find it much easier having all the added features this package puts at your fingertips. If you've been at it for a while like I have, you'll quickly know what you've been missing.

A program written entirely in Atari Basic will run under Basic A+. You could write a program in Atari Basic and use some of the Basic A+ features to help debug it. For example there's the TRACE command. This allows you to run your program and see the line numbers on the screen during execution. While debugging, you'll love the error message descriptions like NO SUCH LINE # instead of just plain ERROR 12. Another helpful tool is the DEL (delete) command. If you want to delete lines 200 thru 300, you can do it without typing in each line number. The command would be DEL 200,300.

One of the things I found it rough to get used to was lengthy string manipulations. With the advanced features in this package A\$=B\$:A\$ (LEN(A\$)+1)=C\$ becomes A\$=B\$=,C\$. I'm sure you will also find many uses for the FIND instruction.

String manipulation was the only way I could find to format screen displays and printed output. Again, some rather complex routines can be replaced with the PRINT USING instruction. This comes in most handy for things like right justification of money fields.

If you've noticed how slow input/output can be using GET and PUT, you'll certainly appreciate BGET, BPUT, RGET, and RPUT. For this review, I'll just say that the B stands for Block and the R stands for Record. There's also the MOVE command which will move any number of bytes from any address to any address at assembly language speed.

While I know I don't have enough room to explain all the features available, I've got to mention the

Player/Missile Graphics commands. It's not easy to access PMG using Atari Basic. Here we have commands like PMCOLOR, PMMOVE, PMWIDTH, PMCLR, PMADR, and BUMP. BUMP for example accesses the collision registers. I think you can guess what the other PM commands are used for.

OSS also has a companion package that sells for \$80.00 or can be combined with Basic A+ for \$150.00. This package also includes its own EDITOR/ASSEMBLER/DEBUG (EASMD). While you can use Basic A+ with Atari's DOS, it is a bit awkward to load. If you can afford it, you really should buy the combination package. If not, I'd still recommend Basic A+ and I'll certainly be looking forward to future products from OSS. □

RAM

For ATARI

Get the most from your ATARI 400. Memory expansion to a full 48K is now possible with our 48K Board. Expand your ATARI 800 with our 32K Board.

48K Board \$299 **32K** Board \$199

INTEC

Suite # 111 3387 Del Rosa Ave. North San Bernardino, CA 92404 (714) 864-5269

CA residents add 6 percent tax ATARI is trademark of ATARI, Inc.



Special Review:

Atari's Missile Command....

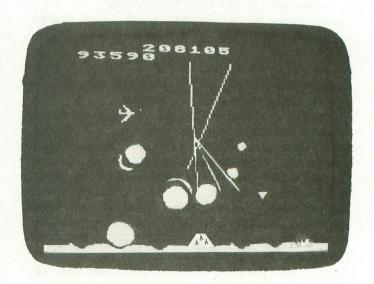
LEE PAPPAS

Shown at the Consumer Electronic Shows this year in Las Vegas and Chicago, the Missile Command(tm) cartridge from Atari looks really great! Next to Star Raiders I personally feel it to be the best action game on the home computers I have seen yet. It includes the same features as the arcade version: you must protect six cities at the bottom of the screen from the onslaught of dozens of ICBM's (some with multiple warheads which split up at certain points). As the game progresses the missiles come down faster, and the dreaded 'smart bombs' start to bug you. These are triangular in appearance rather than the diamond shape in the arcade version. These also come down faster as the game continues and in greater numbers. Of course you also have the fly-bys of planes and satellites which drop even more missiles if you don't blow them away in time. And like the arcade Missile Command, the colors on the screen becomes more furious as you rank up your points.

The major difference between the arcade and computer versions are the number of missile bases under your control. The arcade version, as you probably know, has three launching stations; one in the bottom center and one laterally on each side of it. The home computer version has one in the center. When I first saw this I thought, "forget it; this is no good," but on the VERY FIRST GAME I played. I didn't even miss the other two bases I grew accustomed to at the arcade. You have six missiles at the base at a time, and are replenished five times for a total of 30 missiles. A 'woink' tone is heard whenever you use up a group of missiles (6), so you can keep a mental check on how many missiles are remaining. The only problem with one base remains in the fact that when that base is struck, you have to wait a couple of seconds for a new one to reappear. And well into the game with the missiles and smart bombs descending rapidly, your base may get blown away, only to reappear just as another missile strikes it! To me, this just makes the game more challenging - you MUST protect your base!

The colors and graphics are very good, although the cities aren't made up of three colors each as in the arcade model, also the satellites don't 'pulsate' as they traverse across the playfield. The sound effects are at least as good as the commercial version (make sure you crank up the volume when you play this game!): the 'woink' whenever you run out of missiles, the noises of the satellites and smart bombs, the 'fffffff' of a missile being launched, the sounds of the saved cities and unused missiles appearing on the screen for extra points, and the explosions. One thing that is neat about the explosions: when a detonation occurs it 'flashes' in bright hues; there isn't just a white colored blob on the screen.

At the games end, there is an explosion filling the whole screen, with the letters "THE END" flashing at you. There are other options but I won't mention these, as they may change when the final version is released. Missile Command is a one or two player game using the joystick controllers (to move the 'firing cursor' around), and is due in July/August on ROM cartridge retailing for \$39.95.



MISSILE COMMAND FOR THE 400 and 800

Now for adults.



Textwizard™ transforms Atari into a powerfully serious word processor.

Textwizard[™] is no kids game. It's a sophisticated and complete word processing program for the **Atari 800 computer.

Here is instant control over the creation, editing and formating of any writing. Insert words. Replace phrases. Delete sentences. Move paragraphs. Automatically repositions surrounding text. *Textwizard™ does it all with over 50 simple commands.

On your command, Textwizard™ will search out and correct mistakes throughout your document. And it protects you from common operating errors by warning you before you make them.

Textwizard™ will print out as many original "copies" as you need. In boldface, elongated or condensed lettering, upper or lowercase, with proportional spacing. And you can store your work on a diskette.

So, whether you write legal briefs, computer programs, or The Great American novel, Textwizard™ can make your work easier. And though it's no toy, it's fun to use.

At \$99.95, you don't have to write a best-seller to afford Textwizard.™ Textwizard™ is another of the many creative products from Datasoft.



Software for people who aren't easy to please.

19519 Business Center Drive | Northridge, California 91324 | (213) 701-5161

Check your local software dealer or

Send check or money order with \$2.00 postage/handling. California residents, add 6% sales tax.

*Textwizard will perform on a 32K system with one or more disc drives. It is compatible with the Atari*825, Centronics*737 and Epson* MX-80 printers.

**Atari is a registered trademark of Atari Computers Inc.

TARGET SHOOT..

Requires 8K

by Steve Smith Albuquerque, New Mexico

This program uses player/missile graphics and some of the peek and poke locations released to date. Some of the features include: a gun which can be moved horizontally using a joystick in position #1, random selection of targets and target vertical positions, easy modification of target objects, target speed and missile speed, and some color and sound.

Lines 20 thru 35 — Sets up player/missile graphics to use three players. Player 0 is used for the targets, player 1 is used for the gun, and player 2 is used for the missile. (I haven't mastered the use of

the missile's yet.)

Line 50 — Loads a numeric array with the binary numbers used for target objects. Each object has its own data statement in lines 610 thru 700. Changing these data statements will change the target shapes. This is easily done by using a standard 8×8 binary matrix where each number (byte) represents 1/8th of the target object.

Line 110 thru 125 — Draws the gun on the screen and sets its horizontal position in the player 1 horizontal position register at location 53249.

Lines 150 thru 170 — Provides gun movement using the joystick (left or right) and pokes the new gun position into its horizontal position register. Note that the same position is also poked into the player 2 (missile) horizontal position register in order for the missile to move with the player 1.

Line 400 — Sets up a random direction for the targets (left-to-right or right-to-left) which is used in steps 410 and 420. The step value in these two locations can also be changed to slow down or speed up the targets. The GOSUB 500 in this line is used to actually draw the target in player 0 memory locations.

Lines 425 thru 450 — Moves the target horizontally across the screen, tests the fire button to provide missile movement and checks location 53262 to test for player 0/player 2 collision. The speed of the missile is changed by the value subtracted from "C" (two places) in line 440.

Lines 610 thru 700 — Holds the binary repre-

sentations of the targets.

Lines 1000 thru 1090 — Provides the target explosion sound and erasure from the screen of the hit target and the missile which hit it.

Lines 3000 thru 3050 — Displays the score and allows further play.

6 C0=0:C1=1:C2=C1+C1:C3=C2+C1:C4=C3+C1 :C6=C4+C2:C8=C6+C2:C10=C8+C2:C15=C10+C 4+C1:GRAPHICS CO:POKE 752,C1 7 ? :? :? :? "DEPRESS ANY KEY WHEN YOU WISH":? :? "TO START OR END GAME! ";: POKE 764,255 8 IF PEEK (764) = 255 THEN 8 9 GRAPHICS C2: POKE 764, 255 10 SETCOLOR C2, C0, C0: POKE 53279, C0 15 DIM W(91), A\$(C1):TC=C0:TH=C0:G=C0 20 A=PEEK (106) - C8: POKE 54279, A: BASE=A* 256: POKE 559, 46: POKE 53277, C3 30 PDKE 704, 216: PDKE 705, 42: PDKE 706, 4 35 POKE 752, C1: PRINT 50 RESTORE : FOR W=C10 TO 89: READ A: W(W) =A: NEXT W 110 FOR G=BASE+641 TO BASE+768: POKE G. CO: NEXT G: G=BASE+745 120 POKE G, 24: POKE G+C1, 24: POKE G+C2, 1 26: POKE G+C3, 126 125 POKE G+C4, 255: POKE G+C4+C1, 255: POK E 53249,140:G=140:GOTO 400 150 S=STICK(CO): IF S=C10+C1 THEN G=G-C 4: IF 6<50 THEN 6=50 160 IF S=C6+C1 THEN G=G+C4: IF G>200 TH EN G=200 170 POKE 53249, G: POKE 53250, G-C3: RETUR 400 D=RND(CO) *C10:GOSUB 500:FOR F=BASE +769 TO BASE+896: POKE F, CO: NEXT F 405 POKE BASE+873, C3: POKE 53250, G-C3: C =BASE+873:N=CO:POKE 53278,CO:HIT=CO 407 POKE 77, CO:TC=TC+C1:IF PEEK(764)<2 55 THEN 3000 410 IF DKC6 THEN FOR PASS=30 TO 215 ST 420 IF D>=C6 THEN FOR PASS=215 TO 30 S TEP -C4 430 POKE 53248, PASS: IF HIT<>C3 THEN SO UND C3, PASS-30, C10, C8 432 IF N=C1 THEN 440 433 IF N=C2 THEN 450 435 F=STRIG(CO): IF F THEN GOSUB 150:NE XT PASS: SOUND C3, C0, C0, C0: GOTO 400 440 POKE C-C6, C3: POKE C, C0: C=C-C6: SOUN D C1,20,40,C15:SOUND C1,C0,C0,C0:N=C1: IF C<BASE+768 THEN N=C2:GOTO 450 445 HIT=PEEK(53262): IF HIT=C3 THEN N=C

450 NEXT PASS: SOUND C3, CO, CO, CO: GOTO 4

500 FOR T=BASE+512 TO BASE+605:POKE T,

510 R=INT(RND(CO)*C10+0.05):U=R*C8+C2:

CO: NEXT T: SOUND C3, CO, CO, CO

IF R<C1 OR R>C8 THEN 510

0:GOTO 1000

520 FOR T=BASE+517+R*C8 TO BASE+524+R* C8:POKE T,W(U):U=U+C1:NEXT T:RETURN 610 DATA 24,24,24,255,255,24,24,24 620 DATA 255, 129, 165, 129, 129, 189, 129, 2 55 630 DATA 0,0,24,60,60,24,0,0 640 DATA 60,66,153,165,165,153,66,60 650 DATA 24,24,60,90,24,60,36,36 660 DATA 144, 144, 240, 144, 158, 4, 4, 14 670 DATA 255,195,189,189,189,189,195,2 55 680 DATA 0,60,66,129,66,60,36,66 690 DATA 8, 16, 24, 125, 190, 24, 8, 16 700 DATA 129,90,36,66,129,129,126,129 1000 SOUND C3,C0,C0,C0:SOUND C1,C0,C0, CO 1010 SOUND C2,75,C8,C15:I=0.7 1020 V1=C15: V2=V1: V3=V1: TH=TH+1 1040 SOUND CO, 20, C8, V1: SOUND C1, 40, C8, V2:SOUND C2,70,C8,V3 1045 IF V3=C15 THEN FOR Z=BASE+517+R*C 8 TO BASE+524+R*C8:POKE Z,CO:NEXT Z:PO KE C, CO 1050 V1=V1*I:V2=V2*(I+0.05):V3=V3*(I+0 .08) 1070 IF V3>C1 THEN 1040 1080 SOUND CO,CO,CO,CO:SOUND C1,CO,CO, CO:SOUND C2,C0,C0,C0 1090 POP : IF D<C6 THEN POKE 53248,35 1095 IF D>=C6 THEN POKE 53248,215 1100 GOTO 400 3000 POKE 764,255:POKE 53277,CO:GRAPHI CS CO: POKE 77, C1 3010 ? :? :? "YOUR SCORE: ":? :? "NUMBE R OF TARGETS = ";TC:? :? "NUMBER OF HI TS = "; TH 3020 ? :? :? "ANOTHER GAME? (Y/N) ";:I NPUT A\$ 3040 IF A\$="Y" THEN RUN 3050 IF A\$<>"N" THEN 3020 9999 END

BASIC A+ for ATARI

BASIC A+ is from the authors of Atari Basic

Fully compatible with the popular Atari Basic, our much enhanced BASIC A + adds even more flexibility and ease of use, including PRINT USING. WHILE and IF ... ELSE, record I / 0, fast binary I / 0, TRACE, readable error messages, player-missile graphics, and MORE. With a disk and 32K bytes of RAM, you can enjoy friendly, powerful BASIC A + \$80

OS/A+ is our simple, flexible DOS Control Program which INCLUDES an EDITOR/ASSEMBLER/DEBUG package. OS/A+ is file compatible with Atari DOS and has a documented interface and expandability. Multiple source assemblies, batch processing, MORE—only in OS/A+ \$80

BASIC A+ and OS/A+ combined \$150. \$5 shpg. 6% CA tax.
PLEASE SEE YOUR DEALER FIRST

OPTIMIZED SYSTEMS SOFTWARE 10379-W Lansdale, Cupertino, CA 95014 (408) 446-3099

ATARI is a registered trademark of Atari, Inc.

A Revolutionary Concept In Software For The ATARI* 400 and 800 Computers

The Interactive Storybook

Sammy The Sea Serpent
A Storybook Program For Children Ages 4 to 7.

sammy The Sea Serpent
is the story of an imaginery sea creature who
is lost and trying to find his way home. The
story is read aloud to your child by a
professional actress. While the tale is being
told, the child uses the joystick to help Sammy
out of some tight spots.

The A side of the cassette contains the interactive story; the B side contains games that the child plays with Sammy.

The program uses voice, sound effects, music, color and mixed graphics.

Sammy The Sea Serpent
can be used with either the ATARI 400 or 800
and requires 16K. It is available in cassette
format only. Price is \$16.95 plus \$2.00
shipping and handling.


Also available at fine computer stores.



Program Design, Inc. 11 Idar Court Greenwich, CT 06830 203-661-8799

*ATARI is the registered trademark of ATARI, Inc.

STARSHIP DUEL



TIRED OF PLAYING AGAINST THE COMPUTER? ADD THIS EXCITING 2 PLAYER ARCADE GAME TO YOUR SOFTWARE LIBRARY. PLAYERS USE JOYSTICKS TO FLY STARSHIPS & TRIGGER TO BLAST OPPONENTS OUT OF THE SKY.

EXCELLENT GRAPHICS & SOUND EFFECTS.

4 DIFFERENT GAMES IN ONE.

TAPE CASSETTE FOR ATARI-8K 95 SPECIAL INTRODUCTORY PRICE

JOHN KONOPA 46 YORK STREET BRIDGEPORT, CONNECTICUT 06810

ATARL is a registered trademark of Atari, Inc.

SKETCH PAD...

by Henrique Veludo

Requires 8K

After having seen some programs around that supposedly enabled you to sketch on the screen (in 4 colors!), I came to the conclusion that the only thing that happened was that a dot (a square actually) was moved about. And a square moved about does not a picture make. Graphics 7, although it has the advantage of displaying up to 4 colors in 8 luminances, does not have enough resolution for any detailed work (diagonals look like staircases...etc.). Actually it is possible to have 4 colors in hiresolution: one just make the ATARI think that it is working in graphics 7 while really it is in graphics 8, by poking dec 87 with 7; but then only half of the screen is in 4 colors (the other half will be a normal graphics 8-1 color display).

First the program clears the screen and displays a list of commands: one can draw or erase in three different "pen" sizes, change the background and pen color and intensity, fill an entire area with color (this is a very powerful, versatile and time saving command, although it requires skill to master), clear the screen to start anew, save and load a picture to and from tape, list the commands and exit the program. Then the screen display list is redefined: full hi-resolution display with just one line of graphics 1 at the bottom for displaying messages.

Plug a joystick in controller jack 0 and run the program. The default settings are the Erase Mode and Medium pen. Move the joystick and press D. You are now Drawing. Press S-M-L to change pen size. Press C-I-B to change colors. To fill an area with color you must first understand how the Basic Fill command works. You draw a line from A to B; the Fill will draw a line horizontally from each point of • the line you have drawn (starting at A, ending at B) to any non-zero pixel to the right (any colored dot); therefore you must make sure that there is something drawn to the right of A-B, or the Filldrawn lines will wrap around (unless that is what you want...) Example: to draw a filled-in square: press D, start at lower right, draw to upper right, draw to upper left, press l, draw to lower left, press 2, press F. The sequence doesn't have to be in that order, only the F command has to be last.

Soon you will become a master draftsman and will want to save your masterpiece (or part of it): just press ctrl-S and the picture will be saved to tape. To save the whole screen, though, is a lengthy process. You can limit the screen size by changing the variables at line 2015: then just the portion of the screen you have been working on will be saved. Also



Subroutine breakdown:

if you have a disk drive, the open commands at lines 710 and 810 must be changed to an open disk file command. To retrieve a saved picture from tape (or disk) and display it on the screen press ctrl-L.

100-185 Plot & Erase routine
300-480 Command routine
500 message display routine
600-900 List of command page
700-750 Load routine
800-850 Save routine
900 Fill routine
1000 array data for the plotting routine
200-2060 initialization and redefinition of the display list

In conclusion:

It will take a while to become proficient with the joystick, but this program should help... Experiment! Hint: to move quickly about goto Erase mode and Small pen; to erase large areas, goto Erase mode and Large pen; use the Fill to cover large areas with color.

Finally, I would like to thank William Bailey and Al Baker for their idea of converting the positions of the joystick into an array: it simplifies and makes the program draw faster

10 REM ****ATARI SKETCH-PAD**** 20 REM Ver. 3.0 May 1981 30 REM Copyright 1981 by 40 REM Henrique Veludo NYC, NY 50 REM All rights reserved 90 GOSUB 2000 100 FOR LOOP=0 TO 0 STEP 0: IF PEEK(KEY)<>255 THEN GOSUB COMD 120 Y=Y+YD(STICK(O)):Y=Y+(Y<YMIN)-(Y>Y MAX): X=X+XD(STICK(O)): X=X+(X<XMIN)-(X>(XAMX 160 IF PEN=1 THEN COLOR A: PLOT X, Y: COL OR NOT A:PLOT X, Y: NEXT LOOP 170 IF PEN=2 THEN COLOR A:PLOT X,Y:DRA WTO X-1, Y: DRAWTO X-1, Y+1: DRAWTO X, Y+1: COLOR NOT A: PLOT X, Y: DRAWTO X-1, Y: DRA WTO X-1,Y+1:DRAWTO X,Y+1:NEXT LOOP 180 IF PEN=3 THEN COLOR A:PLOT X,Y:DRA

X-2,Y+2:DRAWTO X+1,Y+2
185 COLOR NOT A:PLOT X,Y:DRAWTO X-1,Y
:DRAWTO X-1,Y+1:DRAWTO X+1,Y+1:DRAWTO
X+1,Y-1:DRAWTO X-2,Y-1:DRAWTO X-2,Y+2:
DRAWTO X+1,Y+2:NEXT LOOP

WTO X-1, Y: DRAWTO X-1, Y+1: DRAWTO X+1, Y+

1:DRAWTO X+1, Y-1:DRAWTO X-2, Y-1:DRAWTO

300 P=PEEK(KEY)

310 IF P=0 THEN PEN=3: A\$(15,20)=" LARG F"

320 IF P=37 THEN PEN=2:A\$(15,20)="MEDI UM" 330 IF P=62 THEN PEN=1:A\$(15,20)=" SMA LL" 340 IF P=42 THEN A=1:A\$(1,10)="ERASE M ODE" 350 IF P=58 THEN A=0:A\$(1,10)="DRAW MO DE " 360 IF P=18 THEN C=C+1:POKE 710,C*16+K :POKE 712,C*16+K: IF C=15 THEN C=-1 370 IF P=13 THEN K=K+2:POKE 710,C*16+K :POKE 712, C*16+K: IF K=14 THEN K=0 380 IF P=21 THEN B=B+2:POKE 709,C*16+B : IF B=14 THEN B=-2 390 IF P=54 THEN GOSUB 2030 400 IF P=128 THEN GOSUB LOAD 410 IF P=190 THEN GOSUB SAVE 420 IF P=150 THEN POKE KEY, 255: POKE 82 , 2: END 430 IF P=57 THEN GOSUB HELP 440 IF P=56 THEN GOSUB FILL 460 IF P=31 THEN B\$=A\$:A\$="START POINT FOR FILL": GOSUB WRITE: FOR I=1 TO 100: POKE 53279,0:NEXT I:X1=X:Y1=Y:A\$=B\$ 470 IF P=30 THEN B\$=A\$: A\$=" END POINT FOR FILL ":GOSUB WRITE:FOR I=1 TO 100: POKE 53279, 0: NEXT I: X2=X: Y2=Y: A\$=B\$ 480 GOSUB WRITE: POKE KEY, 255: RETURN 500 FOR I=1 TO LEN(A\$):POKE CHRDIS+I-1 ,ASC(A\$(I,I))-32:NEXT I:RETURN 600 GRAPHICS 0: POKE 752, 1: POKE 710, 48: POKE 712,48 610 ? " SKETCH-PAD * LIST OF COMMAN (DS":? :? :? 620 ? " L - SETS PEN SIZE TO LARGE":? " M - SETS PEN SIZE TO MEDIUM":? " S - SETS PEN SIZE TO SMALL" 630 ? " E - SETS PEN TO ERASE MODE":? D - SETS PEN TO DRAW MODE": ? " H - HELP...LISTS THE COMMANDS" 640 ? " 1 - STARTING POINT FOR FILL": ? " 2 - ENDING POINT FOR FILL":? " F - FILLS THE AREA WITH COLOR" 650 ? " C - CHANGES BACKGROUND COLOR" I - CHANGES BACKGROUND INTENSITY 660 ? " B - CHANGES PEN BRIGHTNESS":? 670 ? " CLEAR< - CLEARS THE SCREEN":? " CTRL-L - LOADS PICTURE FROM TAPE" 680 ? " CTRL-S - SAVES PICTURE TO TAPE ":? " CTRL-X - EXITS PROGRAM":? :? " PRESS KEY...": POKE KEY, 255 685 IF PEEK(KEY)=255 THEN 685 690 GOSUB 2030: RETURN 700 B\$=A\$:TRAP 750:POKE KEY, 12 710 A\$="LOADING PICTURE....":GOSUB WR ITE: OPEN #1,4,0, "C: ": POKE KEY, 255 720 FOR I=XMIN-2 TO XMAX+1:FOR J=YMIN-1 TO YMAX+2:GET #1, X: POSITION I, J: PUT #6, X: NEXT J: NEXT I 730 A\$="PICTURE LOADED....":GOSUB WRI TE:FOR I=1 TO 50:POKE 53279,0:NEXT I 740 IF PEEK(KEY)=255 THEN 740 750 CLOSE #1:TRAP 40000:A\$=B\$:GOSUB WR ITE: X=XMIN: Y=YMIN: RETURN

800 B\$=A\$:TRAP 850:POKE KEY, 12

810 A\$="SAVING PICTURE.....":GOSUB WR ITE: OPEN #1,8,0, "C: ": POKE KEY. 255 820 FOR I=XMIN-2 TO XMAX+1:FOR J=YMIN-1 TO YMAX+2:LOCATE I,J,X:PUT #1,X:NEXT J: NFXT T 830 A\$="PICTURE SAVED.....":GOSUB WR ITE:FOR I=1 TO 50:POKE 53279, 0:NEXT I 840 IF PEEK(KEY) = 255 THEN 840 850 CLOSE #1:TRAP 40000:A\$=B\$:GOSUB WR ITE: RETURN 900 PLOT X1, Y1: POSITION X2, Y2: COLOR 1: POKE 765,1:XIO 18,#6,0,0,"S:":RETURN 1000 DATA 0,0,0,0,0,0,0,1,1,1,-1,1,0 ,0,0,-1,1,-1,-1,-1,0,0,0,0,1,0,-1,0,0 2000 DIM XD(15), YD(15), A\$(20), B\$(20):B \$(20,20)=" " 2010 FOR I=1 TO 15:READ A:XD(I)=A:READ B:YD(I)=B:NEXT I 2015 XMAX=318:YMAX=188:XMIN=2:YMIN=1 2020 KEY=764:LET COMD=300:WRITE=500:HE LP=600:LET LOAD=700:LET SAVE=800:FILL= 900:C=12:K=4:B=0:GOTO HELP:RETURN 2030 GRAPHICS 24: POKE 708, 32: POKE 709, C*16+B: POKE 710, C*16+K: POKE 712, C*16+K 2040 DISLST=PEEK (560) +PEEK (561) *256+4: DISDAT=PEEK(DISLST)+PEEK(DISLST+1) *256 :CHRDIS=DISDAT+191*40:POKE DISLST+194, 2050 PEN=2: A=1: X=INT (XMAX/2): Y=INT (YMA X/2)2060 A\$="ERASE MODE MEDIUM": GOSUB W RITE: RETURN

○ CONTEST! ○

ANALOG'S 1ST ANNUAL PROGRAMMING CONTEST!!

Our contest is simple. A.N.A.L.O.G. is looking for top quality programs for use in our magazine, and as you can see many of the programs and articles in our pages are submitted by our readers. Hopefully you'll agree that the programs in our pages are as good as if not better than many on the market. Our aim is to help support the Atari computers by making available top quality programs and tutorials for a reasonable price (the cost of a subscription). So in order to get more of our readers involved in our efforts, we have decided to add a bonus to the contributor fee. The author of the best or most informative program, tutorial or article we use through March 1982 will receive an Atari 810 Disk Drive, in addition to his or her royalty payment. You will be the judge. In issue #9, we will publish a questionnaire which hopefully will be filled out and returned to us, and will determine the winner.

So let's get going with that program you've always wanted to write for your Atari now that we have given you some incentive.

Deadline for submission is March 1st, 1982. □

SOFTWARE REVIEWS - TARGET BLOCKADE & BATTLE WARP

West Coast Software 4645 Sauk Ave. San Diego, CA 92117 Target Blockade 8K Cassette Battle Warp 16K Cassette by Phil Baker

TARGET BLOCKADE is a two player game requiring joysticks. It is similiar to BLOCKED in the lan/Feb issue of ANALOG with an interesting variation that changes the strategy. Each player directs his cursor over a playfield leaving a trail behind. The object is to avoid running into the outside walls or crossing your own or your opponent's trail (scores your opponent 15 points) while directing your cursor over randomly distributed targets in the playfield which score you 3 points each. The trails can be diagonal as well as horizontal and vertical. Since length of the path does not determine score as in BLOCKED the best strategy seems to be to capture territory containing as many targets as possible and then go back and run over as many as possible while ignoring your opponent. Directions were lacking in how to get a replay; hitting Y after completion of a game generated a new game, however. Rating:

Entertainment: Good Addictive Level: Low Graphics: Fair

Overall Rating (5 highest): 2


BATTLE WARP is also a two player game. It uses high resolution graphics but the objects (players) are so small that it can be fatiguing. Each person controls his own player (either a lunar lander or saucer) over the playfield using a joystick. Each can fire a torpedo, but only one per player is allowed at a time. The object is to hit your opponent 9 times. No aiming is needed as these torpedos automatically alter direction and follow your fleeing opponent, unless they should happen to encounter one of the other three types of fixed objects randomly scattered across the field. (The number of these objects is user selectable.) The first are spacewarps into which a torpedo or player may enter, emerging at another spacewarp. The second and third are blackholes and novas which act as obstacles. I experienced occasional problems with this program including a sudden loss of the playfield and the inability to generate the next game. On another occasion the game continued indefinitely without a winner. Instructions were complete but full of misspellings.

Rating:

Entertainment: Good

Addictive Level: Low-Medium

Graphics: Fair Overall Rating: 2½



Adventures in your mailbox. Games, too . . . from Spectrum Computers.

Spectrum Computers • Dept. A. • 26618 Southfield Rd. • Lathrup Village, MI 48076

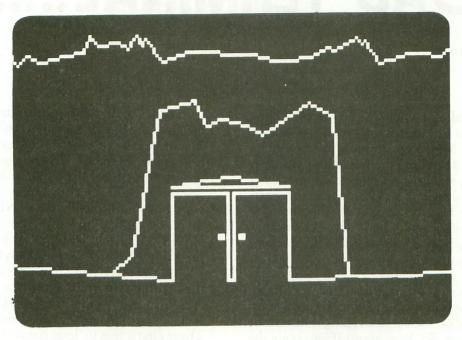
Phone Orders Welcome

(313) 559-5252

7071	Apple C	assette		Apple	Disk	Ata	ıri
CRYSTALWARE						Dis	kette
House of Usher				\$24.95	(48K)	\$24.95	(40K)
AUTOMATED SIMULATIONS						Cas	sette
Invasion Orion	\$19.95	(32K)		24.95	(48K)		(32K)
The Datestones of Ryn	14.95	(32K)		19.95	(48K)	19.95	(32K)
Rescue at Rigel	19.95	(32K)		29.95	(48K)	29.95	(32K)
ADVENTURE INTERNATIONAL							
Scott Adams							
#0 Special Sampler	6.95	(24K)	#0			6.95	(24K)
#1 Adventureland	14.95	(24K)	#1	39.95	(24K)	14.95	(24K)
#2 Pirates Adventure	14.95	(24K)	#2	(#0	- #3)	14.95	(24K)
#3 Mission Impossible	14.95	(24K)	#3	WELL SHIRE		14.95	(24K)
#4 Voodoo Castle	14.95	(24K)	#4	39.95	(24K)	14.95	(24K)
#5 The Count	14.95	(24K)	#5	(#4	- #6)	14.95	(24K)
#6 Strange Odyssey	14.95	(24K)	#6			14.95	(24K)
#7 Mystery Fun House	14.95	(24K)	#7	39.95	(24K)	14.95	(24K)
#8 Pyramid of Doom	14.95	(24K)	#8	(#7	- #9)	14.95	(24K)
#9 Ghost Town	14.95	(24K)	#9			14.95	(24K)
Mountain Shoot Startrek 3.5						9.95 14.95	(16K) (32K)

PAYMENT: Send Cashiers Check or Money Order and we'll ship immediately • PERSONAL CHECKS: Allow 3 weeks to clear VISA and MASTERCARD: Include all numbers on card • SHIPPING CHARGE: Add \$2 to total, order 3 or more, we pay shipping Michigan Residents add 4% sales tax

AND NOW BEHOLD THE ENTRANCE TO THE PLACE KNOWN AS DEVIL DWELL!



COMPUTER AGE SOFTWARE

to the Epson proportionally
CA003 "Atar-Renum" is a general utility that will renumber any tokenized BASIC program that is co-resident in RAM. Requires only 3565 bytes of RAM\$14.95
CA004 "InfoFile" is a program designed to act as an electronic file cabinet. A "dynamic keyboard" moves the user quickly through this menu driven program. This is a "fast" database program. Use it to create, add, delete, edit, print, selectively search, and store your custom files. All files can be secured with code
CA005 "Binary Load Cassette to Disk" is a utility that will take binary load cassette files like SPACE INVADERS (TM) and allow their transfer to disk \$19.95
CA006 "Devil Dwell" is a disk based adventure for Atari. This adventure program is not easily beaten, has very good graphics, and an excellent user dialogue\$19.95
CA007 "Downloader" is a true "SMART TERMINAL EMULATOR PROGRAM" which allows you to upload and download files between computers and save to DISK, CASSETTE or a PRINTER. Also works with the new D.C. Hays Smartmodem
CA008 "Swede 1" is a package of four programs (3-D, LUNAR LANDER, ALIEN ATTACK, and SPACE BATTLE). It covers mainly the mysterious world of Player/Missile Graphics. By studying the programs you will learn how to smoothly move an object, such as a space capsule, horizontally, vertically, and diagonally\$19.95

COMPUTER AGE SOFTWARE

9433 GEORGIA AVE. SILVER SPRING, MD 20910 (301) 588-6565

UPLOAD TERMINAL....

by Robert Hartman

Requires 8K

Upload terminal? So what? Who cares? Okay, listen to this. You are logged on to CIS (Compuserve Information Services) and some idiot (with an Apple [of course]) is telling the world how wonderful his machine is, and how no other computer even comes close. You laugh. You know what the Atari computers can do. How do you show others on CIS? Well, you can't really, but at least you can smother his words with garbage. Don't want to do that, eh? Okay, we can try putting this upload terminal to something a little more useful.

We want to write a program (Basic, Fortran, Macro etc.) but we don't want to spend an arm and a leg's worth of time on the service typing it in and/or writing the program. So, how about if we create the file down here (on the Atari) and then send it up to a file on CIS.

First, without logging on, create the file on the Atari by either using the DOS option C (Copy file from E: [editor] to filespec [your file] or by using the program in listing 1 which opens and writes strings into a sequential file. If you are using the DOS option, after you are finished press BREAK. If you are using the program, type RETURN.

After logging on with the program in listing 2, get into MNET (Micronet) and create your file by FILGING it. For example, say we want to send our Basic LISTED source program (which we have in a file on drive 1 called TESTER.BAS) to a MNET file called 'FILGE XAMTER.XBA', and MNET will back with something like 'new file XAMTER.XBA created - ready'. Now we press START on the Atari console and type in the file to be uploaded or in this case TESTER.BAS (RETURN), and then the drive number - 1 (RETURN). The file will then be transferred. If all is well, and no errors occurred, you must type (RETURN) to get back into the terminal, and /EX which will close the file (see the MNET manual for details).

Believe it or not though, there are more useful things to do with this program than play MNET Basic files. Assume that I've just written an Atari Basic program that I must get to a friend (or editor) in Boston, and I really don't want to spend \$4-8 sending it to him over the phone with the possibility of SOMEONE screwing something up (guess who, Lee).* Using the procedure above I can send untokenized (listed Basic source) to a MNET file, and then he, (the Bostonite), can download it.

Don't answer that. Not only do you have to go through all this, but one must worry about non-ASCII characters that the Atari Computers produce which the larger system doesn't "understand". These characters include control and inverse control characters and characters such as clear, insert, et. What can you do about them? It is possible to reroute the LISTER program (elsewhere) so that the program is listed into another file without control characters, and to then upload that file. If problems arise, feel free to Email me, #70475,506 ('Good guy'), but please, don't curse heavily.

NOTE: You must have either DOS 2, 2.7, 2.8, 2.S, or 2.0S — and — the RS232-C Handler (AUTORUN.SYS) to run both the download and upload programs. If in doubt, run the programs. They will tell you. □

*Yeah, who Robert?

```
10 REM ****************
20 REM * Analog Upload Terminal *
          Copyright 1981 by
30 REM *
            Robert Hartman
50 REM ****************
60 GRAPHICS O:DIM DISK$(15), TEM$(15):C
ON=53279:LSCH=764:DISK$="D :":IF PEEK(
208) THEN 90
70 GOSUB 340: POSITION 8,2:? "Analog Up
load Terminal":FOR I=8 TO 29:POSITION
I,1:? "-"
80 POSITION I,3:? "-":NEXT I:POSITION
2,6:POSITION 2,6:? "Terminal Ready."
90 TRAP 220: OPEN #1,4,0,"K:": OPEN #2,1
3,0,"R:":XIO 40,#2,0,0,"R:":TRAP 40000
100 STATUS #2,D: IF PEEK (747) THEN X=US
110 A=PEEK(LSCH): IF A<>255 THEN IF A<>
39 THEN X=USR(1600): REM MASK INVERSE
120 IF PEEK(CON)<>6 THEN 100
130 TRAP 100:? :? "Enter name of file
to upload ";: INPUT TEM$
140 IF TEM$(1,1)="D" THEN IF (TEM$(2,2
)=":" OR TEM$(3,3)=":") THEN 160
```

150 DISK\$(LEN(DISK\$)+1)=TEM\$ 160 TRAP 220:CLOSE #1:CLOSE #2:OPEN #1 ,4,0,DISK\$:OPEN #2,8,0,"R:" 170 TRAP 180:GET #1, A:PUT #2, A:? CHR\$(A);:GOTO 170 180 A=PEEK(195): IF A<>136 THEN 220: REM anything but End of File is abnormal 190 ? :? "Press return to return to te rminal":POKE LSCH, 255 200 IF PEEK (LSCH) = 255 THEN 200 210 POKE LSCH, 255: RUN 220 CLOSE #1:CLOSE #2:ER=PEEK(195):POS ITION 2, PEEK (84): ? " ERROR "; ER; "-> unknown ++++++ "; 230 IF ER=130 THEN ? "Interface not bo oted":CLR :END 240 IF ER=144 THEN ? "Device Done Erro 250 IF ER=164 THEN ? "Links on disk ar e not reading":? "correctly" 260 IF ER=170 THEN ? "Incorrect file n ame":60TO 280 270 GOTO 190 280 ? :? "Would you like a disk menu ? "::INPUT TEM\$:IF TEM\$(1,1)<>"Y" AND TE M\$(1,1)<>"y" THEN RUN 290 TRAP 280:? "Enter drive number ";: INPUT A: IF A<1 OR A>4 THEN 290 300 DISK\$="D :*.*":DISK\$(2,2)=STR\$(A): OPEN #1,6,0,DISK\$ 310 TRAP 320: INPUT #1, TEM\$:? TEM\$:GOTO 310

320 IF TEM\$(10,11)<>"SE" THEN ? " >>> FREE SECTORS" 330 GOTO 190 340 REM Machine language subroutines 350 REM TYPE IN CAREFULLY ! 360 REM --370 POSITION 8,2:? "Please wait"; 380 FOR I=1536 TO 1704: READ A 390 POKE I, A: IF (A>225 AND A<253) THEN ? ". "; 400 NEXT I:POKE 208,1:RETURN 410 DATA 162, 32, 169, 7, 157, 66, 3, 169, 0, 1 57,72,3,157,73,3,32,86,228 420 DATA 201,32,48,20,168,162,0,169,11 , 157, 66, 3, 169, 0, 157, 72, 3, 157 430 DATA 73, 3, 152, 32, 86, 228, 104, 96, 155 , 253, 74, 111, 115, 32, 105, 115, 32, 66, 69, 84 ,84,69,82 440 DATA 32, 33, 33, 33, 155, 173, 252, 2, 201 ,253,208,32,162 450 DATA 0,169,11,141,66,3,169,44,141, 68, 3, 169, 6, 141, 69, 3, 169, 20 460 DATA 141,72,3,169,0,141,73,3,32,86 , 228, 16, 195, 169, 0, 141, 182, 2 470 DATA 162, 16, 169, 7, 157, 66, 3, 169, 0, 1 57, 72, 3, 157, 73, 3, 32, 86, 228 480 DATA 201, 126, 208, 17, 162, 0, 169, 11, 1 57, 72, 3, 157, 73, 3, 169, 126, 32, 86 490 DATA 228, 169, 127, 168, 162, 32, 169, 11 , 157, 66, 3, 169, 0, 157, 72, 3, 157, 73 500 DATA 3, 152, 32, 86, 228, 104, 96

SUBSCRIPTION ORDER FORM

A.N.A.L.O.G. 400/800
THE MAGAZINE FOR ATARI COMPUTER OWNERS




Please	start	my	subscrip	tion
--------	-------	----	----------	------

Please allow two months for processing.

Name				USA			
			AZIU et	☐ 1 year	6 issues	\$12	
Address				2 years	12 issues	\$22	
City	HU May 1	_State	Zip	☐ 3 years	18 issues	\$32	
Charge my: Master Charge	□ Visa			Additional P	ostage per	year:	
Account #	TKH BOT	DRIVE NO.	r mana 1 de	Canada & Me	exico \$4.00) surface	
Card Expiration Dat	e		Sept 2 Type	Other foreign	\$8.00) air) surface	
☐ Bill me				Other roreign		00 air	
☐ Check enclosed				Please remit	US funds -	Thank v	,

ANALOG 'POBOX 23' WORCESTER MA' 01603' 617-892-3488







JUST RELEASED FOR ATARI

"SPECIAL SAMPLER" - Never tried ADVENTURE? This special inexpensive sampler complete with 3 Treasures is a cut-down version of our large Adventureland. Guaranteed to supply hours of enjoyment: Try an ADVENTURE today!

ATARI - 24K TAPE to DISK*

051-0000 \$ 6.95

1. ADVENTURELAND · You wander through an enchanted world trying to recover the 13 lost treasures. You'll encounter wild animals, magical beings, and many other perils and puzzles. Can you rescue the Blue Ox from the quicksand? Or find your way out of the maze of pits? Happy Adventuring.... 051,0001 \$14.95 ATARI - 24K TAPE to DISK*

PIRATE'S ADVENTURE - "Yo ho ho and a bottle of rum..." You'll meet up with the pirate and his daffy bird along with many strange sights as you attempt to go from your London flat to Treasure Island. Can you recover Long John Silver's lost treasures? Happy sailing, matey. . . .

ATARI - 24K TAPE to DISK*

051-0002 \$14.95

MISSION IMPOSSIBLE ADVENTURE - Good morning, your mission is to... and so it starts. Will you be able to complete your mission on time? Or is the world's first automated nuclear reactor doomed? This one's well named. It's hard, there is no magic, but plenty of suspense. Good luck. .

ATARI - 24K TAPE to DISK*

051-0003 \$14.95

VOODOO CASTLE - Count Cristo has had a fiendish curse put on him by his enemies. There he lies, with you his only hope. Will you be able to rescue him or is he forever doomed? Beware the Voodoo man. . . .

ATARI - 24K TAPE to DISK*

THE COUNT · You wake up in a large brass bed in a castle somewhere in Transylvania. Who are you, what are you doing here, and WHY did the postman deliver a bottle of blood? You'll love this ADVENTURE, in fact, you might say it's Love at First Byte. . . .

ATARI - 24K TAPE to DISK*

051-0005 \$14.95

STRANGE ODYSSEY - Marooned at the edge of the galaxy, you've stumbled on the ruins of an ancient alien civilization complete with fabulous treasures and unearthly technologies. Can you collect the treasures and return or will you end up marooned forever?....

ATARI - 24K TAPE to DISK*

051-0006 \$14.95

MYSTERY FUN HOUSE - Can you find your way completely through the strangest Fun House in existance, or will you always be kicked out when the park closes?...

ATARI - 24K TAPE to DISK*

051-0007 \$14.95

PYRAMID OF DOOM · An Egyptian Treasue Hunt leads you into the dark recesses of a recently uncovered Pyramid. Will you recover all the treasures or more likely will you join its denizens for that long eternal sleep?. . .

ATARI - 24K TAPE to DISK*

051-0008 \$14.95

GHOST TOWN - Explore a deserted western mining town in search of 13 treasures. From rattlesnakes to runaway horses, this ADVENTURE's got them all! Just remember, Pardner, they don't call them Ghost Towns for nothin'. (Also includes new bonus scoring system!)

ATARI - 24K TAPE to DISK*

051-0009 \$14.95

SAVAGE ISLAND - PART 1 . WARNING FOR EXPERIENCED ADVENTURERS ONLY! A small island in a remote ocean holds and awesome secret. Will you be the first to uncover it? NOTE: This is the first of a larger multi-part Adventure;, it will be necessary to purchase additional packages to complete the entire Adventure.

ATARI - 24K TAPE to DISK*

051-0098 \$14.95

RECOMMENDED FOR THE NOVICE ADVENTURER, with many built-in helps
*TAPE to DISK - a standard cassette tape that runs on a tape machine or can easily



CATALOG & ORDERING TOLL FREE HOT LINE (800) 327-7172 BOX 3435, LONGWOOD, FL 32750 . (305) 862-6917



32K BOARDS...

by Michael Des Chenes & Lee Pappas

Why buy a 32K board? Well for starters, if you have only 8K or 16K system, the installment of just one 32K board will bring your system up to 40K or 48K. In a 400, you will need to purchase a board made just for that application (or do a little modification), as most of the 32K's need a 16K board to run along with it. In the case of Mosaic's 32K, you can buy a "companion board" for \$5.00 to allow you to run the 32K board independent of any others (you could sell your 8K or 16K board and just use the 32K board).

There are four 32K's available at this time. The Axlon, Microtek, Mosaic, and recently introduced, the Intec 32K. Intec has also announced a 48K board for 400's which we will report on next issue.

The advantages of any one of these boards is fairly obvious. All use gold plated edge connectors to help eliminate the problems of oxidation causing system lock-up. You also have less heat build-up for a cooler running system, plus the free slot in the back of the buss plane left for future expansion of some sort (i.e., Axlon's card cage expander). And of course, in the case of a 400, the use of one of these boards is the only way to expand beyond 16K. Until ATARI's price reduction of the 16K boards, the price alone was reason enough to purchase a 32K board. The

only major disadvantage may be that using one of these aftermarket boards may void your warranty.

Here are a few factors you should take into consideration if buying a 32K board:

• Check the warranty. Mosaic offers a one year warranty while Axlon and Microtek have 90 day.

• Axlon is the only board that is supplied with an enclosure. The others are 'bare boards'. Personally, we feel a case is unnecessary, as heat is released more freely. The boards are usually not handled enough to worry about a case. The only major advantage to a case is the prevention of the user putting the board in backwards (which doesn't do too many nice things to the computer!).

Mosaic advertises that you can't ruin the computer if you accidentally put their board in a wrong slot. Whether this is true with the other boards or


not I haven't attempted to try.

We have used all these boards and must admit they all operate as advertised. The quality of components vary in all the boards, with the more expensive Mosaic using, what we feel are the highest quality components, which may improve reliability.

One last comment. We have noticed on the Microtek, Axlon, and Intec boards fine vertical lines on the left hand portion of the screen. These can be very annoying with some color combinations. The interference occurred on 5 different Axlon and Microtek boards. The Mosaic showed no sign of interference and gave the best screen clarity.

At some point in the future we will update this information. If any readers are using these boards and care to comment on them, let us know.





COMPUTER TRAINING IN RELAXED RANCH ATMOSPHERE HIGHLY QUALIFIED, ENTHUSIASTIC STAFF ALL PROGRAMS BOYS and GIRLS 9-15 FIVE TWO-WEEK SESSIONS COMPUTERS, RIDING, SWIMMING, TENNIS, GYMNASTICS

JAY and BOB JAMISON, DIRECTORS
For further details write or call: RANCHO OSO, Inc.
Star Rte., Santa Barbara, CA 93105 (805) 967-4155

MEGA MICRO

GERI'S
WHOLE ATARI* CATALOG

A COMPLETE COMPENDIUM OF ALL AVAILABLE SOFTWARE AND HARDWARE FOR THE ATARI\$

ONLY \$5.95

CALL (301) 585-4985

ATARI IS A TRADEMARK OF ATARI INC.



16K MEMORY BOARD: AT-16

- 16K 4116 RAM (200NS)
- Assembled and tested
- No modifications hardware or software
- · Compatible with Atari 800
- One year warranty
- Price: \$119.50

32K MEMORY BOARD: AT-32

- 32K 4116 RAM (200NS)
- Assembled and tested
- No modifications hardware or software

PARALLEL PRINTER CABLE: ATC-1

- Pre-tested
- 3' length
- Centronics compatible
- DB15 to Amphenol 57-30360
- Price: \$39.50

SERIAL (RS-232) PRINTER CABLE: ATC-2

- · Pre-tested
- 3' length
- DB15 to DB25 connectors
- Price: \$39.50

EXTENDER BOARD: ATB-1

- · Raises board 3 inches
 - Ideal for prototype boards
 - Price: \$39.50

· Compatible with Atari 400/800 One year warranty Price: \$199.50 Available at your local computer dealer or direct from Microtek Peripherals.

Atari, Atari 400 and Atari 800 are trademarks of Atari, Inc.

MICROTEK PERIPHERALS CORP

9514 CHESAPEAKE DR., SAN DIEGO, CA 92123 (714) 278-0630 TWX-910-335-1269

BUGS & BYTES...

As you may have noticed, Bugs & Bytes seems to be getting smaller with each issue. We depend on our readers to help supply us with information that they have come across concerning problems and or remedys on the Atari computers. Is it possible that there are so few problems that we will have to finally cancel this column? I hope so.

There are a few bugs in the Atari Basic that you may never encounter, and according to a reliable source, they will be remedied in future Atari Basic ROMs. If you are aware of these bugs then you should be able to avoid problems. They are as follows:

(1) LOG(O), LOG(1), CLOG(0), CLOG(1), and most exponents have wrong values.

(2) LPRINT loops cannot be stopped using the BREAK key.

(3)PRINT A=NOT B will cause a keyboard lockup. (4) A PRINTed CTRL R or CTRL U is treated as a

(5) A DIM L(10) generates a DIM L(10).

(6) An input statement with no variable is not flagged as an error.

As you may notice, the above bugs are not very serious and may never be encountered. It's difficult trying to find faults witht the Atari system which doesn't make writing this column an easy task.

WHOOPS

semicolon.

In our last issue we included an update to **Maze Rider** in our Bugs & Bytes column. However, I left out an important poke that should be inserted in line no. 1050, it should read:

1050 GOSUB 10000 : GOSUB 600: **POKE 54286.64:** POKE 77.0

Also in the last issue, **Balance Your Checkbook** had one small item that was omitted but did not affect the programs operation. Lineno 9000 should read as follows:

9000 FOR I=1 TO 18 PRINT "—";:NEXT I:PRINT :RETURN

The addition of the " \rightarrow " makes the printout much neater. \square

SOFTWARE for the ATARI 800* and ATARI 400* from QUALITY SOFTWARE



STARBASE HYPERION"

By Don Ursem

Become absorbed in this intriguing, original space simulation of war in the far future. Use strategy to defend a front line Star Fortress against invasion forces of an alien empire. You create, deploy, and command a fleet of various classes of space ships, while managing limited resources including power generators, shields and probes Real time responses are sometimes required to take advantage of special tactical opportunities. Use of color. sound, and special graphics

add to the enjoyment of this program. At least 24K of RAM is required

On Cassette - \$19.95

On Diskette - \$22.95

NAME THAT SONG

By Jerry White

Here is great entertainment for everyone! Iwo players listen while the Atan starts playing a tune. As soon as a player thinks he knows the name of the song, he presses his assigned key or joystick button. There are two ways to play. The first way requires you to type in the name of the song. Optionally, you can play multiple choice, where the computer.

Name that

asks you to select the title from four possibilities. The standard version requires 24K of RAM (32K on diskette) and has over 150 songs on it. You also get a 16K version that has more than 85 songs. The instructions explain how you can add songs to the program, it you wish. Written in BASIC.

On Cassette - \$14.95

On Diskette — \$17.95

QS FORTH

By James Albanese

Want to go beyond BASIC? The remarkably efficient FORTH programming language may be just for you. We have taken the popular fig FORTH model from the FORTH Interest Group and expanded it for use with the Atain Personal Computer. Best of all we have written substantial documentation, packaged in a three ring binder, that includes a tutorial introduction to FORTH and numerous examples. QS FORTH is a disk based system that requires at least 24K of RAM and at least one disk drive. Eine modules that may be loaded separafely from disk are the fig-FORTH kernel, extensions to standard fig-FORTH, an on screen editor, an I/O module that accesses Atari's operating system, and a FORTH assembler.

Diskette and Manual — \$79.95

Manual Only — \$39.95

FOR OUR COMPLETE LINE OF ATARI SOFTWARE PLEASE WRITE FOR OUR CATALOG



QUALITY SOFTWARE

6660 Reseda Blvd., Suite 105, Reseda, CA 91335 (213) 344-6599

ASK FOR QUALITY SOFTWARE products at your favorite computer store. If necessary you may order directly from us. MasterCard and Visa cardholders may place orders by calling us at (213) 344-6599. Or mail your check or bankcard number to the address above. California residents add $6^{\rm h}_{\rm h}$ sales tax. Shipping Charges: Within North America orders must include \$1.50 for shipping and handling. Outside North America the charge for airmail shipping and handling is \$5.00. Pay in U.S. currency.

*Indicates trademarks of Atari

PROGRAM IN STYLE.....

By Lee Pappas

Unfortunately too may people think just sitting down in front of their computer and 'programming' away qualifies them as just that, programmers. Programming in BASIC is the equivalent to writing a book or short story, and the only sure way to become proficient is to practice. If you are new to computers the best way to get accustomed to them is to type away — start with doing small programming work then progressing to more lengthy ones. After all, you are virtually learning a new language; a new vocabulary.

Before undertaking your new venture, decide on what it is you want the program to do. Obviously you can create and change as you go along, however some goal should be set. If you are a beginner, you may want to set your sights on a simplified program, maybe not quite as advanced as you may want it to turn out in the long run. One reason for this is debugging. As you progress into the program, debugging is a bit simpler if the program is kept fairly simple and straightforeward. As you debug it you can then add on more advenced routines to make the program do more tricky things.

Now ATARI BASIC has a few bugs, but most of these are minor and most programmers will not come across them. Slowness has to be the biggest fault of BASIC, not just ATARI's, but nearly every BASIC is too slow to do more advanced techniques or very fast 'visible' processing. However BASIC is much easier to use over most other languages such as assembly. The beginner programmer will get a handle of BASIC much faster then he/she will over most other computer languages.

HOW TO MAKE BASIC SEEM LIKE SUPER-BASIC

You have to face the fact that BASIC is 'slow, however many programmers have to blame themselves as part of the problem. Poor programming can lead to significantly slowing down what could be a semi-fast running program.

- 1. Putting subroutines called up frequently and FOR/NEXT loops at a program's beginning will help speed things up. BASIC starts at a program's beginning to search for a line number; thus if the computer must continually go to the end of a long program to reach a subroutine, this will slow things down.
- 2. Put loops on one line if possible. You save several bytes by not having the computer go to one or two other following lines.

- 3. Shorten a program's length as much as possible. Compacting a BASIC program means it uses less RAM, so the system isn't burdoned down with so much information. This can be done in several ways:
- Getting rid of REM statements; even though the program ignores them, the computer has to sort through all of them.
- If a constant is used more than twice, replace it with a variable.
- C1=1: C2=C1+C1: C3=C2+C1 is more efficient then C1=1: C2=2: C3=3. Here 6 bytes can be saved every time this is done. In a long program this adds up!
- Every time a new variable is introduced 8 more bytes in the variable table is used up plus whatever the length of the varable name is.
- Whenever possible use multiple line statements: PRINT: FOR I=1 TO C7: NEXT I

This can save 3 bytes every time you avoid having to add another line number plus it speeds up the program somewhat.

• If the same text is used over and over again, replace it with a string.

A\$="what do you want to do now"

- In GOSUB and GOTO routines, calling a line number as a variable speeds thing up and can save quite a bit of RAM (but only if that line is called up frequently). ie. instead of GOTO 10 you can say GOTO Z10 if you previously set Z10=10.
- In the process of writing a program, you may have deleted some previously used variables, however they may still be in the variable stack even though they are no longer in the program itself. LISTing the program to disk or cassette, typing NEW, and then ENTERing the program will get rid of the unused variables.
- Using POKE instead of the SETCOLOR statement saves 8 bytes each time you it.
- 4. Disable the screen with POKE 559,0 (see "Unleash The Power of ATARI's CPU" last issue).
- 5. Using assembly USR calls when feasible will speed up the program considerably. In fact it may seem as though a program is all in assembly; as in ANALOG SOFTWARE's "Shooting Gallery".
- 6. When using the DIM statement, keep the value to only that which the program requires. If you need

only 400 bytes, don't dimensionalize it to DIM (1000).

7. Of course avoid silly mistakes:

30 PRINT : GOTO 40

40 PRINT "HELLO": GOTO 80

(don't have a GOTO go to the next line).


- 8. Put instructions or routines used at the introduction of a program at the programs end-this speeds things up a bit.
- 9. Humanize the program. Try to allow for any typing mistake the user may input. If your program requires the use of a numerical input on the users part, and he or she hits a letter, you don't what the program to 'bomb out'. This "humanizing" can be the most time consuming and tedious part of programming, but human interfacing is what it's all about.

EPSON MX-80 PRINTER

AND PRINTER CABLE FOR THE ATARI 850 INTERFACE

THE MX-80 IS THE IDEAL LOW COST HIGH QUALITY PRINTER ALTERNATIVE AVAILABLE FOR THE ATARI COMPUTER NO OTHER DOT MATRIX PRINTER CAN COME CLOSE TO THE MX-80'S TYPE FOR SUCH A REMARKABLY LOW PRICE.

ONLY \$540. (with cable)



MX-70\$400.00 MX-80 F/T......\$600.00 MX-100 (136 Column)..\$875.00

MASTER CRAFTS
565 MAIN ST.
CHERRY VALLEY, MA. 01611

* FOR CREDIT CARD ORDERS CALL: (617)892-3554 \$

>COMPUTER >>>>>ACE

AXLON 32K RAMCRAM.....\$139.00 **TEXT WIZARD (W.P.)....\$ 59.95 VERSAWRITER......\$225.00 LETTER PERFECT (W.P.)...\$ 85.00

CALL (301) 587-7459

MD. RES. ADD 5% TAX / S&H NOT INC. * ATARI IS A TM OF ATARI INC. **TEXT WIZARD IS A TM OF DATASOFT INC.

SEND FOR A COMPLETE LIST OF ALL AVAILABLE THIRD PARTY SOFTWARE. FREE''! P.O. BOX 728 / ADELPHI, MD 20783

USERS' GROUPS

ATARI COMPUTER USER GROUP OF DALLAS C/O PHIL SHAFER 407 BEDFORD DR. RICHARDSON, TX 75080

ACE OF CLEVELAND P.O. BOX 25612 GARFIELD HEIGHTS, OH 44125

THE ATARI CLUB C/O TERRY BAKER 2737 N.W. 26th ST. OKLAHOMA CITY, OK 73107

WEST VALLEY ATARI USER'S GROUP 18600 VINTAGE ST. NORTHRIDGE, CA 91324

TOOS.

Programming a computer is a combination of intellectual excitement and plain old drudgery. Good software tools can help relieve some of that drudgery. Here are six of the most useful "utilities" that we've developed to help us in our own programming work.

RENUMBER After you've worked on a Basic program for a while, the line number gremlin starts to harass you. You need to insert three lines of code, right after line 100. But there is already a line 101... RENUMBER is the answer! It will completely and reliably renumber your program, with the new line numbers starting with whatever beginning number you specify, and with the increment between lines that you select.

XREF When your Basic programs get to be a certain size, it can be very difficult to keep track of what variables you used where. It's also easy to lose sight of the "flow of control", i.e. where are all the places that I did a GOSUB to line 5000? XREF provides a complete cross reference of your programs. It gives you a sorted list of all variables with the line numbers where they occur. It will also provide a list of all references to line numbers, such as GOSUB and GOTO, as well as the location of all numeric constants.

LISTER Want to be able to produce pretty listings of your Basic programs? LISTER will do it for you! It knows about all those weird graphic characters and cursor controls that the Atari has. And is translates them into the standard "human readable" notation that we use in our program listings in the IRIDIS tutorial series.

LITFIX You can shrink your Basic programs by using LITFIX to replace numeric constants with variables. As you probably know, each numeric constant takes up seven bytes in your program. But each occurence of a variable name only takes one byte, plus the "one-time" overhead of its entry in the symbol table. LITFIX knows the rules, and only replaces constants when they occur enough times that replacing them with a variable will save space. You'll be pleasantly surprised at the amount of space that LITFIX saves.

CHANGER Do you want to replace "HEXIDECI-MAL" with "HEX" wherever it occurs in your program? CHANGER lets you edit Atari Basic programs of any size by replacing one character string with another. You have complete control, and can interactively decide whether to allow each replacement of text.

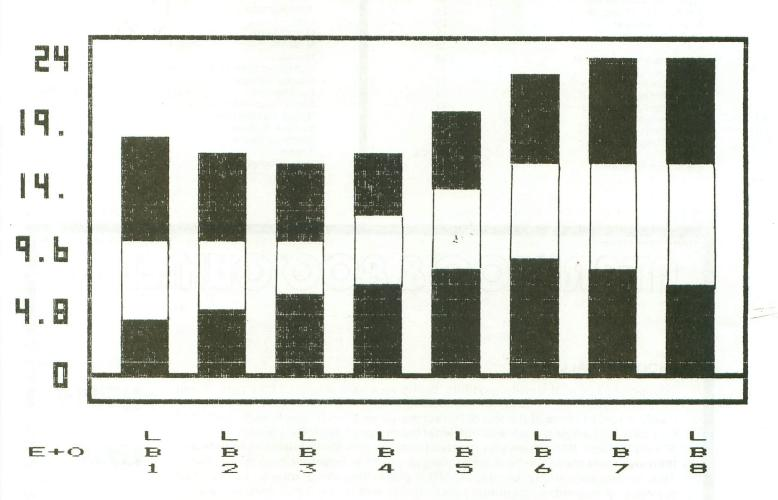
BASCOM You have two versions of your favorite 2000 line Basic program. They are different, but you don't remember where or how they differ. BASCOM can help you, by showing you each place that the two programs are different.

Reduce your programming drudgery: order our ATARI UTILITY DISK today! This excellent set of software tools is only \$24.95. Requires Atari 810 disk and 24K memory. A printer is required to use LISTER, and is extremely useful with the XREF program.

Order code: 653 Price: \$24.95 in the US and Canada. California residents add 6 percent tax. Visa and mastercharge welcome.



GET HARD COPY FROM ATARI'S GRAPH-IT
AND SAVE YOUR DATA TO DISK/CASSETTE
WITH COMPUTER AGE SOFTWARE!



LABLE	FACTOR1	FACTOR2	FACTOR3
LB1 LB2 LB3 LB4	4 5 6	65 4	8 7 6
LB5 LB6	8 9	6	6 7
LB7 LB8	8 7	8	8

9433 GEORGIA AVENUE
81LVER SPRING, MD. 20910
(301) 588-6565

ANALOG

INDEX TO ADVERTISERS

Adventure International		- 40
A.N.A.L.O.G. Magazine		- 24
ANALOG Software		- C3
Avatar Software		- 14
Axlon		- 12
The Code Works (IRIDIS)		- 46
Compute!		- 2
Computer Ace		- 45
Computer Age		- 37
Computer Age Software		- 47
The Computer Center	2.02	- 28
Computer House		- 8
Cygnus Micro Systems		- 1,5
DataSoft		- 31, C4
Electronic Specialists		- 28

Intec		- 29
John Konopa		- 33
LJK		- 22
Mega Micro		- 41, 4
Microtek		- 42
Mosaic		- C2
Optimized Systems S	oftware	- 33
Quality Software		- 43
Rancho Oso		- 41
Santa Cruz Software		- 28
Spectrum Computers	3	- 36
Survival Software		- 24
Swifty Software		- 26
Thesis		- 15
Versa Computing		- 18

ATARI'400'& 800'OWAERS:

SHOOTING GALLERY

. by Phil Mork

You are at a carnival shooting gallery. Using your skill you must take careful aim to 'hit' the owls, ducks, and rabbits moving smoothly across the screen on three levels. A row of pipes at the top of the screen diminishes in points with every shot you take, and a flying duck will 'eat' what bullets you have left if you don't get 'em. After you clear the screen you receive bonus points for the unused bullets and then you must shoot the bear for as long as possible to gather even more points. This game uses many colors; ATARI's player/missile graphics; is very fast because of assembly-language subroutines, and as an extra feature has the sounds of a carnival calliope constantly playing music in the background. This is one of THE FINEST games for the ATARI and certainly the cutest! Requires 16K and available on cassette only.

♦NEMi

\$19.00

THUNDER ISLAND

..... by Craig Patchett

Rumor has it that somewhere in the South Pacific, about a thousand miles off the coast of New Zealand, there lies an uncharted island that contains the world's only transparent maze — a maze that can be mechanically set up to an endless number of unique variations. This area of the Pacific is subject to sudden storms which plunge the island into darkness. With the aid of only a small lantern, you must negotiate the maze, racing against time or another player. Written in BASIC with assembly language subroutines and player/missile graphics. Requires 16K, recorder, and one or two joysticks. A game for 1 or 2 players and available on cassette only.

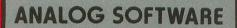
NEW!

\$15.00

ANALOG SOFTWARE

*Atari is a registered trademark of Atari, Inc.

ANALOG SOFTWARE



Programs for the ATARI 400/800

ANALOG ADVENTURE



ATARI is a trademark of Alari, Inc

MUSIC!

\$12.00

REQUIRES

ONLY 8K

ADVENTURE!

Explore 100 caves as you seek out a multitude of treasures and defend yourself against impossible creatures. You start out in search of a well house, then set out to locate Collosal Cave and find a way inside. You must figure out what to do and when to do it! This is an adventure you won't complete in just a few days. ANALOG Adventure includes a save game feature allowing you to save your game and continue from that point at a later date. The caves hide many dangers and finding your way around may be a challenge in itself. The ATARII accepts one or two word 'English' commands of several dozen words. These are basically your only instructions. . imagination is your best asset in your spelunking!

Requires an ATARI 400 or 800 with at least 32K of memory and at 810 Disk Drive. Adventure is a non-graphics program with nearly 90K of disk Hoss and runs with the BASIC carridage. One of the most challenging games you will ever find for your ATARI. Includes instructions and helistic information.

ANALOG SOFTWARE P.D. BOX 23 WORCESTER,MA 01803

Coppright @ 1961 ANALOG Software

NOW RUNS ON 32K DISK SYSTEMS! \$34.95

ANALOG SOFTWARE

Programs for the ATARI"400/800

MOVIE THEMES



ATABLES & trademark of Atary los.

MUSIC!

10 Music selections from major films; all require the use of the Music Composer Cartridge*. This tape includes the following tapes:

Battlestar Galactica James Bond M'A'S'H Yellow Submarine The Entertainer Live & Let Die 2001: A Space Odyssey Star Wars Superman Close Encounters

REQUIRES

*Trademark of ATARI, Inc

ANALOG SOFTWARE P.O. BOX 23 WORCESTER,MA 01603

Copyright @ 1981 ANALOG Software

ANALOG SOFTWARE • POBOX 23 • WORCESTER MA• 01603 • 617-892-3488 CONTACT US FOR ALL YOUR ATARI NEEDS • SEND FOR FREE HARDWARE / SOFTWARE CATALOG

LE SHILLS TO THE STATE OF THE S

Finally! The ultimate goal in microcomputer hardware, achieved.

A joystick with such remarkable realism and control that even the thought of other joysticks virtually vanish.

Inside Le Stick™ are motion detectors which will maneuver your sights in any direction you want with simple one handed movements. The large red push button on top provides a quick and accurate firing mechanism for better response time.

From Star Raiders to graphic draw programs — Le Stick™ eliminates all the frustrations you experience with the conventional two handed joysticks or keyboards.

The joystick of the future. See and test it at your Datasoft™ dealer today, or contact us for more information.

LeStick (Patent Pending)

For Atari* \$39.95 For Apple* soon For TRS-80* soon

Datasoft Inc. TO COMPUTER SOFTWARE

19519 Business Center Dr., Northridge, CA 91324 (213)701-5161

*Atari is a registered trademark of Atari Computers, Inc.

*Apple is a registered trademark of Apple Computers, Inc.
*TRS-80 is a registered trademark of Radio Shack, a division of Tandy Corporation.

Character Generator for Atari 400/800 Computers

This new program for the Atari Computer enables you to create high resolution graphics in the text mode. Redefines a character set virtually any way you want. Ready for whatever language or graphics set you can devise — from ancient Japanese to Modern Russian.

(Diskette) \$19.95 / (Cassette) \$15.95.

Mailing List for Atari 800 Computer

Business application software for the Atari Computer. A versatile disc based system. An efficient micro format equal to those used for many large computers. Sorts by Zip Codes, Names, and stores special data for your personal use. (Diskette) \$24.95.

Order through your local software dealer, or send check or money order plus \$2.00 shipping and handling to Datasoft.