



Your BASIC Software Magazine • VOLUME III • NUMBER TWO • NOVEMBER 1980





# **NEWDOS/80**

Brand new from Apparat, their most powerful DOS ever. EVERYTHING in NEWDOS and NEWDOS+ and more: Variable length records (up to 4095 bytes), mix or match your disk drives: 35, 40 and 77 track drives can be used in any combination — even with 8 inch drives, new security boot-up sequence makes it impossible for the unauthorized to BREAK or LIST. "DOS READY" and "READY" need never appear, enhanced RENUMBER allows relocation of subroutines, powerful program CHAINing, option to PRINT on display and printer simultaneously, execute DOS commands — from DOS — without disturbing your resident BASIC program. Put the "DOS of the Eighties" to work for you. On disk, with all documentation. \$149.95

# **NEWDOS**

NEWDOS corrects over 70 errors and omissions in TRSDOS 2.1 and disk BASIC, yet they are completely compatible! Programs SAVEd under either system need no modification to work with the other. Like going from Level I to Level II: more power, convenience and speed. Use all DOS commands (DIR, FREE, RENAME, COPY etc.) from BASIC, AUTO LOAD and RUN a BASIC program from power-up, produce variable and constant cross reference tables, OPEN "E" to add to the end of a sequential file, send whatever is on the screen to your printer, even in DOS (great for DIR), renumber BASIC programs, and more . . . Fully documented; available on disk for only \$49.95

# **NEWDOS PLUS**

ALL of the above PLUS: Editor/Assembler for disk, Z-80 Disassembler, LMOFFSET to relocate and save SYSTEM tapes to disk, Level I BASIC language with disk I/O, DIRCHECK to check and LIST disk directory, SUPERZAP-display/print/modify any location in RAM or on disk (worth the price of the entire package when you resurrect that accidentally KILLed file!). NEWDOS+ on disk with documentation, just \$99.95

### The Software Exchange

6 South St., Milford, NH 03055 ORDER TOLL-FREE: (In NH call 673-5144)

1-800-258-1790





TSE began in the basement of our publisher's home. In those days we did everything from reviewing submissions, writing documentation, and duplicating cassettes, to licking

envelopes. There was correspondence with the authors, telephoning, equipment problems, authors' contract negotiations and more and more envelopes which needed stamps.

TSE explored the 'software' territory in those 'frontier days' carefully . . . scouting out only the very best, leaving the weaker pieces by the roadside. The number of submissions was increasing, and we had all that we could do to provide proper service for our customers. We decided then and there that we would publish only 'the' very finest software available and commit ourselves to a policy of 'selectivity' and strong customer service.

Well, it worked . . . . Since those days in the basement we have grown from a Mom and Pop operation with a dozen software titles to a company with 40 employees and over 500 titles. TSE distributes software for over 50 different vendors. We considered ourselves 'pioneers,' and as such we learned many things about our business and about our customers. We've made mistakes . . . who hasn't, however, the two most important factors in our success have been a keen eye towards selecting good software and a commitment towards strong customer support.

We think that you will profit from TSE's experiences and come to find a consistency in

product selection and a mandate to continued customer service in the months and years ahead.

William F. Gollan Marketing

# The Software Exchange

6 South Street, Box 68, Milford, NH 03055 603-673-5144




# A Microsoft Adventure for the TRS-80 and Apple.

Here is the granddaddy of the computer Adventure games. Microsoft Adventure, from the people who wrote BASIC for personal computers, places you in "Colossal Cave," where both treasures and perils abound! Here you can find gold, silver, jewelry, magic items, and precious pottery. But you may also find threatening dwarves, trolls, large green snakes and a giant oyster. Meet the pirate and the computer wizard. See the volcano and sulphur lakes.

As you become more skilled in overcoming obstacles and avoiding hazards, more regions of the cave will open up to you. Keep your wits about you and you may eventually become a Grand Master. Slip up and you may not become anything, if

that. It all depends upon your ability and your ingenuity. When your adventure begins, you will find yourself outside of the cave. From there on in you must tell the computer what you wish to do by means of one- or twoword commands. Sometimes the computer might offer to help you with a small hint, but remember, there's no free lunch! You will have to do most of the work, including learning to use magic, yourself. Look for allies in unexpected places and you might surprise yourself. But above all, enjoy!



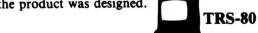
# TABLE OF CONTENTS

SOFTSIDE • VOLUME THREE • NUMBER TWO • NOVEMBER 1980

### **ARTICLES**

19	CARD DRAW
30	A computer card shuffler
42	Customize your own data base program
74	Apple Reviews
87	Rotation of images in HI-RES
	An improved LIVE-KEY input routine
PF	ROGRAMS
23	METEOR STORM
34	Can you survive the asteroid belt?
44	Computer-aided wargame
47	Patterned after the arcade game
50	Go to the lanes in this simulation
52	Can you handle the construction inspector?
66	For the adventurer in you
82	Complete with an exhaust port to shoot at
H	EAVY STUFF
57	CARDS
62	Playing cards with packed string graphics
85	Tickle the ivories on your APPLE
	Duplicate cassette tape
DI	EPARTMENTS
4	EDITORIAL Mark Pelczarski
6	INPUT From our readers
10	MY SIDE OF THE PAGELance Micklus
17	SAY YOHO
32	CROSSWORD PUZZLE James Garon

Use the following symbols as a guide when reading our ads. They indicate the computer(s) for which the product was designed.











# STAFF

PURI ISHER: Roger Robitaille Sr.

EDITORIAL DEPARTMENT

Scott Adams Dave Albert George Blank Rich Bouchard Phil Case Sandy Dean James Garon Lance Micklus Mark Ohlund

Kay Pasa Atari Submissions

Mark Pelczarski Richard Taylor Joan Truckenbrod

PRODUCTION DEPARTMENT

Donna Bennett Elaine Cheever Lauri Miller Jenny Riel Anne Vadeboncoeur STAFF

Lester Anderson Ruth Anderson Brian Berkebile

Diana Bishop, Subscriptions

Suzanne Breton Nancy Chase Brenda Cookinham Donna Cookinham Jeffrey Carroll Pam Demmons

Mary Edwards, Software Information

Lynda Fedas Karen Fissette Mary George

William F. Gollan, Advertising

Donna Jean Janice Johnson

Bette Keenan, Customer Service

Bea Kimball, Shipping Dave Lowey

Steve MacLeav Kathy Maloof Thomas Marshall

Donna McMahon Dick Melhorn Doris Miller

Francis Morse

Glen Ohlund Mary Reed, Dealers Orders Carol Roane David Robitaille Elizabeth Robitaille, Administrator Cindy Schalk

Jack Torres, Hardware Information Joanne Tracy Barbara Warman Anmar Williams Ed Umlor

Gary Young

Paul Rousseau

SoftSide is published each month by SoftSide Publications, 6 South Street, Milford, New Hampshire 03055. Telephone 603-673-5144. Controlled circulation postage paid, Milford, New Hampshire 03055 and additional entries. ISSN: 0274-8630. Application to mail at

controlled circulation postage rates is pending at Concord, NH 03301. Subscription rates: USA \$24.00 per year. USA First Class, APO, FPO, Canada, Mexico, Overseas surface mail - \$32.00 per year. Overseas air mail \$48.00 per year. All remittance must be in U.S. funds. Mail subscription inquiries to SoftSide Publications, P.O. Box 68, Milford, New Hampshire, 03055. Entire contents copyright 1980 SoftSide Publications. All rights reserved.

POSTMASTER: Send address changes to:

SoftSide Publications 6 South Street Milford, New Hampshire 03055

# **EDITORIAL**



It's funny how software developed on various microcomputers differ in style. Some of the most challenging games are created on the TRS-80, the machine with the fewest gametype options, as opposed to the Apple, Atari, and other flashier machines. The TRS-80, it turns out, has the most capable version of BASIC of all the home computers (except, perhaps the Heaths). Level II BASIC offers IF-THEN-ELSE, VARPTR, STRING\$, and a nicer RND function than the other machines, all of which greatly simplifies the logic of programming. All of the DOS commands are included in the TRS-80's Disk BASIC. Compare that with the Apple's bizarre-looking PRINT D\$ commands. Most of the programs we see for the color computers seem to be hung up on graphics and sound, and aren't very deep in logic. There are always exceptions, and most of the commercial programs now available are improvements over the all-flash approach of earlier software. A majority of the really interesting software, however, comes in for the TRS-80. I've even seen many instances where program graphics are immensely more creative on the TRS-80, with its SET-RESET graphics, than on the others that have multiple graphic statements. For example, Android Nim, originally for the TRS-80, Dancing Demon, and even Imhotep, for which we published concurrent Apple and TRS-80 versions last month, all make unbelievable use of what most people would consider very limited graphics capabilities. (For those of you who think I may be speaking out of a bias toward the TRS-80; I'm not. I own an Apple myself, on which I do almost all of my programming. I'm even using an Apple word processor, Super-Text, for writing this.) The whole point is the flashier the system, the more that people seem to get caught up in the flash rather than in the actual

Programming in itself can be a real art. One of the most interesting ideas I've seen in a long time was the One-Liner idea from Arne Rohde. We printed his original letter in the July S-80 SoftSide and have since been running One-Liners as a regular feature. In trying to condense an idea to a program of only one line you can discover much about the intricacies of the computer language vou use. As an example, I'd never really taken much time worrying about converting Apple Integer BASIC programs that frequently used the MOD function to Applesoft. The MOD function is somewhat unique to Integer BASIC, returning a value that is the remainder after division. (13 mod 10 is 3, 7 and 2 is 1, etc.) The best conversion of the MOD function I had seen was as a function definition (DEF FN) published in Call A.P.P.L.E. Then I came upon a One-Liner by Dennis Ward (in this issue) in which was buried a technique that did much the same thing much more easily (A-500x(A 500), which is similar to a MOD 500. A 500 has the value 1 if true, 0 if false. Actually, this 'MOD' function works only if A is between 0 and 999 and doesn't give the proper result when A equals 500. A true MOD function is: A-INT(A/500)\*500). Nifty, though, the techniques discovered when necessity is involved. Then there's the One-Liner we received from Will Evans a couple of days before this issue went to press. It's basically a one-line version of the Meteor Storm programs featured this month. Although it's a stripped down version, it even keeps score. (It's sometimes difficult to keep up with all the advances in the computer field.)

I've talked to a lot of people who lament the lack of software available for certain systems (the Heath computers, Exidy Sorcerer, PET, TI 99/4,...) Unfortunately, a rule often learned too late is that one should check out the kinds of software available for a machine

art of programming.

before investing in the hardware. it's not that anyone is necessarily ignoring a particular machine; if someone is going to invest a lot of time or money into developing or promoting software, it's got to be able to provide a return. There just aren't enough TI 99/4s out there yet for people to justify development time and expense. Of course it's an obvious Catch-22: If the software's not there, people won't buy the machine; and if the machine hasn't sold very much, people won't develop the software.

There is even quite a waiting period involved, about a year, from the time a system is reasonably accepted to the time significant software products become available. The Atari 800, which has recently been doing quite well, is now a little over a year old and a range of good quality software is just now

beginning to appear. I predict that a year from now the variety of Atari software will have caught up to the current levels of the Apple and TRS-80. It looks like the Heath computers may be just starting that cycle.

I've also had calls from people complaining that after they'd bought software packages, they couldn't make backup copies of the programs. Unfortunately, that's a side effect of piracy. Although it's a great convenience -sometimes a necessity - to backup important disks, software companies simply cannot afford to allow copiable disks to be sold. For each one sold that can be duplicated, maybe five or ten will be illegally copied for friends or acquaintances, especially for the really good programs that are in demand. That severely cuts into a company's profit margin, enough

so that they'd be foolish to voluntarily let it happen. So when you buy a commercial program, assume that it can't be duplicated. If it can, let it be a pleasant surprise - and try not to do your friends any favors.

We'd like to welcome another full time editor to our staff this month. Phil Case just arrived from the depths of Missouri with some more TRS-80 and Apple expertise. He promptly wrote a one line adventure. Hmmm. Also, if you've noticed that our grammar and spelling have improved, it's probably due to Dave Albert. who's been assigned the task of taking the miscellaneous atrocities we produce and getting them into reasonable shape before we turn them in to the Art Department. It's been a great help.

Mark Pelczarski



### **ABOUT THIS ISSUE:**

Due to the noted absence of that Magnificent Penguin, we editorial munchkins are going to tell you about what lies between the covers this month. Don't be alarmed if the voice sounds different.

To begin with, that piece of machinery on the cover is merely there to indicate that the guru of computer wargamers, Ron Potkin, has decided to let us all in on the secret workings of his Kriegspiel program. Furthermore, he has graced our pages with another spiel, this one on game design. A tip of our stocking caps to you, Ron!

For you Appleheads, our very own Phil Case has slipped another one in! Bowling. Phil is from Missouri, so we had to show him how you really bowl. . .he still hasn't come to accept candlepins, though. Give him time.

And then there's Bouncing Barney, the madcap trampolinist who can't seem to stay away from the floor. . .he needs you.

Plus it's raining meteors this issue, and there's a mad scientist lurking about, complete with

beautiful daughter. The increasingly prolific Scott Adams is still with us, this month he discusses Exatron Stringy Floppy in conjunction with his Adventures. Lance Micklus gives

his viewpoint on the home computer front and the infamous SoftSide Continuing Data Base does just that: continues. So do we. 'Til next month, a merry munchkin farewell!



Dear Sirs.

As an Atari owner, I'm delighted with your new format. I am looking forward to a great range of program types. The almost line-by-line documentation is great, but might include more information about possible variations, or machine to machine translations.

The Maze Search on page 48 is a wonderful game! There is one correction necessary in the program. As it stands, the computer goes into attract mode (rotating the colors in each register) after you have been playing for about nine minutes. This is quite distracting, and since the game is such a hit with the whole family, this would happen each game session. To correct that program, change line 1 to read:

1 POKE 77,0: GOTO 100
The POKE resets the attract mode clock to 0 each new maze, so nine minutes cannot go by on that clock.

On our TV set, we preferred changing the SETCOLORs in line 320 to SETCOLOR 0,1,8 and SETCOLOR 4,4,6. It is more fun to watch the maze being drawn without the distractions of flashing random colors. Also, we changed the SETCOLORs in lines 410, 420, and 430 to SETCOLOR 0,1,8 - SETCOLOR 2,0,0 - and SETCOLOR 1,12,10 - all for greater cursor and target visibility (at least, on our TV set).

Has anyone come up with a twoperson variation of Maze Search? I've tried with no success so far. Both players would play at the same time on the same maze, either competitively or cooperatively.

Again, congratulations on your magazine. I can hardly wait for the next issue.

Yours truly, Bruce Frumker Cleveland Heights, Ohio

### Dear SoftSide staff,

I am 14 years old and the couser of an ALTAIR 8800 computer (my Dad and I fight over it!). I am an avid reader of the TRS-80 version of **SoftSide**. I enjoy trying to convert the TRS-80 games to ALTAIR BASIC. TRS-80 BASIC has many neat commands and it's a real challenge to figure out what they do and find a way to do the same thing or close to it in ALTAIR BASIC. The only things I can't decipher are the graphics codes. I bought the LEVEL II BASIC book, hoping that it would help me. It did, to a point. Now I can decode the "control codes," but to see the "graphics codes" I was instructed to run a simple program. If I could display the codes I wouldn't need to decode them! Now I bang my head against the wall every time I see a program with TRS-80 graphics.

But you guys came through again! In the August '80 issue your article "Converting Graphics" gave me the insight I needed. I just want to say, "Thanks and keep up the good work!" All you need to do now is print some programs in ALTAIR BASIC.

Sincerely, Barbie King Bellevue, WA

Dear Sirs:

I was very happy to receive my sample copy of the new SoftSide. This is certainly a great idea. Those of us who are not as knowledgeable as your marvelous editorial staff will benefit greatly from learning all about the wonderful Atari Computer that can function without a CRT of any kind. The chart on page 58 was most helpful. As soon as I figure out how to hook up my TRS-80 to the color TV that you list as essential equipment, I'm going to get one of those Atari 400s. By the way, how do you know what the computer is doing without the use of a screen?

Sincerely, James W. Chapman Diamond Bar, CA

Near's we can figure it, either the Atari is wired for direct connection to the brain or the color TV set belongs to the Atari.

**GWB** 

### Gentlemen:

I want to congratulate you on your article DEVELOPING DATA BASE, PART I, by Mark

SoftSide NOVEMBER 1980

Pelczarski. This was exactly the type of programming I needed to put the computer to work for me. In my business we need a lot of historical trend data and your program came at a perfect time. My son and I were ready to go on the outside and get the software written, but thanks to you we have finished one of our required programs and feel confident that we can accomplish the other objectives.

I estimate that I've already paid for my next several years of subscriptions on this one article.

Keep up the good work and our hats are tipped to Mark.

Yours truly, Ron Walser Roslyn Heights, NY

Dear Mr. Garon: I have been using the Microsoft Basic Compiler recently, and I came across a useful bit of information that you may wish to share with your readers. I use the RS-232 serial port to drive my Centronics 761 printer. and naturally I need to use my own serial printer driver program to link in with the printer DCB. I wrote a Basic program using LPRINT statements, compiled it, (linked it), then loaded my driver and executed the compiled /CMD file. I crossed my fingers when it came to the LPRINT statement, but instead of print-out, the dreaded "silent death" syndrome appeared.

I figured that one of two things was happening:

- a. The compiler was not using the TRS-80 printer DCB, and going straight to 37E8H, the parallel port.
- My serial driver routine was getting clobbered, causing the machine to go West when it tried to execute it.

Faced with this dilemma, I decided that I should write a short BASIC program:

10 LPRINT "HELLO" 20 END

compile & link it, and disassemble the object code. It should be

obvious what the compiled code was doing, right? Eeegads!! The /CMD file produced by this program was NINE GRANS! This called for serious measures. Apparat's DISASSEM to the rescue!

Using the cross reference table feature of DISASSEM, I produced a listing which would get more rapidly to the place in the code that was doing the direct interface to the printer. Quickly scanning the cross listing revealed no reference to 37E8H, meaning that the compiled version was not going straight to the printer. Breathing a sigh of relief, I discovered that the ROM routine to write a character to the printer DCB should have been called with the character to print. I.e., my printer driver was called but it wasn't home. Something was clobbering it! A little more advanced hackery was needed here. I re-linked my test program, this time telling L80 to put the code it produced up out of DOS' way (-P:7000 command to L80 told it to put the code at 7000H). Now, I could load the code in memory using TRSDOS' LOAD command, and look it over with RSM.

I traced the initialization code, and it only took a few JMPs to find what I was after. The compiled code grabs its value for MEMORY SIZE from location 4049H (16 bits, standard Z-80 order with low order byte first) which is set up by DOS. It then sets the Z-80 stack pointer to this location. My printer driver, which resides at the end of memory, was getting eaten up by the stack! The solution was simple. I added the following to my printer driver code:

ORG 4049H; DOS memory size value

DEFWINIT-1; Stuff it with the address

; of the last byte prior ; to the code you

to the code you want to

; protect

ORG OFFOOH; Start of printer driver

INIT. . .printer driver starts here. . . I load my printer driver in the usual manner (it performs some ititialization, so it is a /CMD file. . .I just type its name, PRINTER, from DOS READY), and then execute the compiled BASIC code by typing the name of the BASIC object code (/CMD) file.

The BASIC object code picks up the value for memory size put there by my printer driver, and starts the Z-80 stack right before the driver code. Now I can print with compiled code. Naturally this technique would work with any other machine language program you wanted to protect from BASIC. This will be very useful to those people who purchase the BASIC compiler but not the Microsoft Macro Assembler. If you have the Macro Assembler, you can link your machine language routines right in with your BASIC code when running L80, and then there is no need to protect memory and load them separately. Before I close this out, let me mention that I have not found the BASIC compiler's error recovery to be the world's greatest! Example: when compiling this program:

10 PRINT "THIS LINE IS ENDED BY A DOWN ARROW AND THE TEXT CONTINUES ON THE NEXT LINE"

the machine goes into DEBUG! Some programs get every error flagged beautifully, but others just cause the machine to go out to lunch, no reboot or anything. How software like this makes it out the door is beyond my wisdom.

I have found that a startling improvement is possible on sorting arrays of integers. An array sort using Shell-Metzner went from 45 seconds interpretively to under a second compiled!

Although I notice that Radio Shack is stating that the compiler is not compatible with Disk Basic (I assume Radio Shack will be selling Microsoft's compiler), I have had no trouble getting things compiled. Bohlke's Golf game from the last SoftSide really speeds up, in fact there really should be some delay loops added!! Another **BIG** improvement was Scott Adams' Backgammon from a few issues back. Interpretively, it was a bit too slow to hold my interest. Now it almost moves instantly, sometimes taking 3 or 4 seconds.

- 1. Remove CLEAR statements that reserve string space.
- Add DIM statements that were omitted, using the default array dimensioning feature of the interpreter.
- 3. The "THEN" in IF...THEN cannot successfully be

replaced by a comma, (one of Bohlke's favorites) and in many cases where it can be omitted in the interpretive code it is required for the compiler.

- 4. FOR. . .NEXT loops should be strictly nested. The interpreter is very loose about this, but the compiler is strict. You must have only one NEXT statement for each FOR. You can easily patch existing code with multiple NEXTs per FOR by substituting a GOTO line number containing the NEXT for the multiple NEXTs, e.g.
  - 10 FOR I = 1 to 20: IF X(I) = 0THEN NEXT I
  - 20 X(I) = X(I+1)
  - 30 NEXT I

should be changed to:

- 10 FOR I = 1 TO 20: IF X(I) = 0 THEN 30
- 20 X(I) = X(I+1)
- 30 NEXT I

If you follow these conventions and you are lucky, the compiler will produce a nice fast (although somewhat bloated) version of your program. Since the object files are quite large, I suggest using the compiler sparingly, only when the speed up is really required.

Sincerely,

Rowland Archer, Jr. Hillsborough, N<sub>|</sub>C

Gentlemen:

What irony — 'Speed on the TRS-80" on one page and "Opposite Graphics Relationships" on the next (The S-80, September, 1980). I don't consider myself a "pro" — I'm a 15-year old, and a sophomore, although I've had nearly a year of on-keyboard experience, in both BASIC and Z-80 assembly language. Yet I must say, I made a total mockery of the inverting program in less than ten minutes at the keyboard. Eliminating the topto-bottom inverting section (lines 90-200), your program takes 41 seconds to execute, and occupies 259 bytes of memory. My version takes 27 seconds to execute, and with three program lines it occupies only 118 bytes of memory. Here's how it goes:

10 CLS:DEFINTA:FORA=1T0100:PRINT@RND(1022),CHR\$(128+RND(63));:NEXT

20 FORA=15360T016383:IFPEEK(A)=32F0KEA,128ELSEIFFEEK(A)<128NEXT

30 POKEA, 319-PEEK (A) : NEXT

And this one even skips over letters!

Compute it easy, Nick Kasoff Yellow Springs, Ohio



### APPLE PROGRAMMING HINT

One of the problems with many of the Apple programs we get is that the paddles, if used, are sometimes difficult for the user to control. This is most predominant if the paddle setting is translated to -1, 0, and +1 for the purpose of keeping an object stationary (0), or moving a unit in one of two directions (-1 or +1). The problem arises when the paddle is literally translated into thirds by the programmer. This makes it difficult to find the middle setting (0), and the user often overcompensates and winds up swerving back and forth. (See line 97 of Collision, in this issue.)

A better approach is to have most of the paddle translate into zero, with only the extremes becoming -1 or +1. (As we did with the Apple version of Meteor Storm.) This is done by first taking the paddle reading, which is in the range 0-225, and subtracting the number of units that you want to use at each end for movement, say ten. This gives you a range of ten settings on the left that are negative, leaving 245 on the right that are positive. Now, divide by 245-10, which is 235. The result is ten units on the left, which are still negative, and ten units on the right which are greater than 1. Using the INT function changes this to -1 (ten units on the left), 0 (235 units in the middle), or +1 (ten units on the right). It's now much easier for the user to find the middle range. which does give much better control.

The complete formula is: INT((PDL(0)-10)/235. Generalized, it's INT((PDL(0)-N)/(255-2\*N)), where N is the number of units on either side that will translate to -1 and +1. Try using it in line 97 of Collision and see if you notice the difference.

Mark Pelczarski

### APPLE PROGRAMMING HINT **RANDOMNESS**

Have you ever played with a program that uses RANDOM? You may have noticed that it isn't very random in its ways after you've played it a while. Well, here is a

simple fix that will prevent this from ever happening again. At the start of the program, initiate RANDOMness with the following:

10 X = RND(PEEK(78) + PEEK (79)\*256):X = RND(-X):REM LOCATIONS

78 & 79 are the keyboard count location

Dennis Ward Beaverton, Oregon

### APPLE PROGRAMMING HINT

For many months I have been trying to change DOS's "CATALOG" to "CAT". Being accustomed to typing "CAT" on the main frames I use, it becomes a royal pain switching between the two. I finally peeked into DOS and figured out how to change it.

First, it pokes a high-byte "T" into "CATalog". The reason for this is when DOS finds the highbyte it signals the end of a command. Then, since we have now shortened the length of the command, we will still have the "ALOG" from catALOG and must dispose of it (or else DOS will do weird things like give you Integer BASIC when you type 'FP'). All we have to do is poke in the commands after "CATALOG" in DOS's command table and we are all set and done. To see DOS's command table (For a 48K Apple), run this program (Applesoft):

5 HOME

10 FOR X = 43140 TO 43272; REM SUBTRACT 16384 FROM THESE IF YOU HAVE 32K

28 PRINT CHR\$ ( PEEK (X));

30 NEXT X

The program is written for a 48K Apple with Applesoft (ROM or RAM Applesoft). After you load the program, type "RUN". Then type "CAT" and voila! You CATalog the disk.

If you own a 32K Apple, just subtract 16384 from every value in the program OVER 43000, and it will work.

NOTE: You can INITialize disks and save this modification so that it works every time you boot from the disk.

### WARNING:

Some programs will not work with this modification because they are looking for a "CATALOG" and you'll set a "SYNTAX ERR". I tried to have it so that you could use both but it seems impossible. To fix the problem, just boot from a disk that has the normal "CATALOG".

5 REM CATALOG TO CAT

6 REM RICHARD CRISAFULLI

10 FOR X = 43220 TO 43268

20 READ L

30 POKE X,L

40 NEXT X

50 DATA 212,77,79,206,78,79,77, 79,206,80,82,163,73,78,163,7 7,65,88,70,73,76,69,211,70,2 08,73,78,212,66,83,65,86,197,66,76,79,65,196,66,82,85,20 6,86,69,82,73,70,217,0

60 END

Richard Crisafulli E. Dennis, Mass.

# APPLE PROGRAMMING HINT The No-Split PRINT STATEMENT

I have seen many programs which I really enjoyed, but every time it printed something, words would be split or you could tell by the LISTing that the programmer spent much time making sure that lines came out just right, because his PRINT statements have plenty of spaces to make sure that no split words are displayed.

OK, so here's a very simple method to ensure no split words in your text displays:

- 1) in TEXT mode, input your PRINT statements
- 2) use "?" instead of typing "PRINT" saving much time
- 3) PRINT as many lines as you can in one line number for ease in formatting

### **EXAMPLE:**

In this example, there will be five lines printed with no problems. The trick? - simply line up the last quote mark with the first quote mark. TAA-Daah!!! Of course less per line is OK, but never more!

Dennis Ward Beaverton, Oregon

# **BASIC COMPILER**



### **Bringing BASIC Up To Speed**

You have all kinds of good reasons to program in BASIC. BASIC came with your TRS-80. It was easy to learn, it's easy to use, and it's powerful enough for a wide variety of applications. But face it, you didn't choose BASIC because it was fast. Until now, if you wanted fast execution time you had to go to a whole new

Now you can get fast program execution times and more without giving up BASIC. Microsoft BASIC Compiler is a powerful tool for BASIC programming that makes programs run an average of 3-10 times faster than programs written in Disk BASIC.

### **How It Works**

Microsoft BASIC Compiler can manage those incredible speeds because it's a compiler, instead of an interpreter. (Level II, Disk BASIC and other microcomputer BASICs are interpreters.)

The compiler produces highly optimized, Z-80 machine code that is directly executed by your TRS-80. Disk BASIC, on the other hand, has to scan each line of the source program every time the program is run.

You simply type in and debug your program as usual, using your BASIC interpreter. Then you enter a single command line, telling the compiler what to compile and what options to use.

BASIC Compiler takes it from there, producing optimized machine code as a relocatable binary file. This file, called the object program, is then loaded and linked with BASIC's runtime library using a utility program called LINK-80. Both the runtime library and LINK-80 are included in the BASIC Compiler package.

When you run your compiled program, you'll be amazed at the difference! The increase will vary, depending on the program, but can be as much as 30 times the execution speed of your interpreted program if you make maximum use of integer operations.

And you can save your compiled program on disk so you don't have to recompile it every time.

### More Than Speed

As if speed weren't enough, Microsoft BASIC Compiler also adds features to the already powerful Disk BASIC to make your programming easier. It incorporates many of the features added to the Microsoft BASIC interpreter in the fifth major release, including:

- WHILE/WEND Statement. A new conditional statement that gives BASIC a more structured flavor. CALL Statement. Lets you call assembly language and FORTRAN subroutines much more easily than in Level II.
- Long variable names. Up to 40-character variable names are allowed and they may contain embedded reserved words.
- Double precision transcendental functions. SIN, COS, TAN, ATN, LOG, EXP, SQR are supported as an exclusive feature of BASIC Compiler.
- Powerful BASIC language features you can use within Disk BASIC include:
- PRINT USING for formatted output. Includes asterisk fill, floating dollar sign, scientific notation, trailing sign and comma insertion.
- Four variable types: Integer, String, Single Precision Floating Point (7-digits) and Double Precision Floating Point (16-digits)
- Trace facilities (TRON/TROFF)
- Error trapping
- Direct access to CPU I/O ports with INP and OUT
- Read or write any memory location using PEEK/POKE
- Matrices with up to 60 dimensions
- Nested IF/THEN/ELSE
- Boolean operators OR, AND, NOT, XOR, EQV, IMP
- Complete file manipulation statements: OPEN, CLOSE, GET, PUT, KILL, NAME

### The Inside Story

It's the optimization processes that take place while a program is being compiled that make programs run under BASIC Compiler compact and incredibly fast. The optimizations occur:

- Expressions are reordered to minimize temporary storage and to transform floating point division into multiplication wherever possible.
- Constants are folded wherever possible.
- Constant multiplications are distributed to allow more complete constant folding.
- Peephole optimizations are performed, including strength reduction.
- The code generator is template-driven, allowing sequences to be generated for the most commonly used
- String operations and garbage collection are extremely fast.

### System Requirements

BASIC Compiler will operate on a Radio Shack Model I TRS-80 with one disk and 48K RAM. Programs compiled with the BASIC Compiler may be stored on disk. \$195.00 plus \$3.00

### The Software Exchange

6 South St., Milford, NH 03055

TO ORDER TOLL FREE 1-800-258-1790 (In NH call 673-5144)





# FLOPPY DISK DIAGNOSTIC by Dave Stambaugh

Now includes memory diagnostic at the same price

The best and most complete diagnostic you can buy to verify disk drive reliability and find problems. Displays 19 error messages and cross references them to 14 possible causes. Continuous test option for exhaustive testing keeps statistical record of all errors found.

- 35 or 40 track in same program
- Tests controller functions and status bits
- Tests drive speed and allows adjustment
- Tests switches and mechanical components
- Verifies data transfer
- Tests drive seek function
- Sector and byte write and read tests using all possible patterns
- 16 to 48K, 1 to 4 disk drives
- Tests cross cylinder interference
- Tests drive-to-drive compatibility

Supplied on diskette with manual for only \$24.95.



### The Software Exchange

**TOLL-FREE ORDERS:** 

1-800-258-1790

(in NH call 673-5144)





# MY SIDE OF THE PAGE

by Lance Micklus

Remember the editorial section of **Prog 80**? Well this is it. I've decided to rename it MY SIDE OF THE PAGE, so as not to confuse it with the regular monthly editorial here in **SoftSide**. This column will appear every other month, time and space permitting (my time and **SoftSide**'s space). So, here we go. . . . .

Since winter is on the way and a lot of new products are coming out, this might be a good time to comment on what the future looks like.

The TRS-80 Model III is certainly going to be a winner if they ever get the operating system straightened out. Although it is priced slightly higher than a Model I, it is still cheaper than the original Model I was back at the beginning. The Model III is definitely going to be the hottest selling machine for at least the next couple of years.

The TRS-80 Model II is going to do better this year than it did last year when it first came out. Slowly, the software is appearing on the market to support it. The unit number of sales will, of course, be much lower for the Model II than the Model III or even the Model I. But, in its own right, it will do quite well.

The Model I is doomed thanks to the F.C.C. regulations. Still, there are a lot of Model Is out there in good working condition. I have yet to see one that has worn out. The compatibility of the Model III to the Model I will also help keep the original TRS-80 alive for a long time to come.

The machine that everybody thought would be called the TRS-90 is being called the TRS-80 COLOR. Atari and Texas Instruments tried to enter this market with similar machines and failed. In my judgement, so will Radio Shack. In fact, compared to Atari, Radio Shack is at the disadvantage. Atari has years of experience writing super games. Radio Shack does not. Let's face it, video gaming is Atari's market

and even they have not been able to pull much of a profit out of their top-of-the-line home game machines. Add to that the fact that money is very tight right now, and you're going to see a lot of slow sales in the consumer video market in general - which includes TV projectors, video recorders, and such.

The problem with the Atari 400, Texas Instruments, TRS-80 COLOR, and other machines of this type is purpose. The people who are buying microcomputers want a practical machine - not a toy. In other words, they want a computer that can do useful things first, and play games second. Even the TRS-80 Model II proved that. My Model II GAMES Disk is selling extremely well and you've got to admit the Model II is not a game machine by any reasonable definition. The game computers are coming at this from the other direction. They come across as machines that play super games but can also do useful things. Somehow, that just doesn't wash.

The TRS-80 Pocket Computer is going to sell like gangbusters. It is a solution looking for a problem. It's one of those things that you know has got to be useful, and then you go and find reasons to justify its existence. Sadly, Radio Shack blew it with their tape storage format. The output appears to be RS-232 compatible but at an odd baud rate. A lot of people need a portable computer to collect data that can later be uploaded to a TRS-80. From there you can go anywhere. I have one client here in Vermont who is actually lugging around a TRS-80 Model I in the back of a station wagon, using batteries to run it. He uses it to record his field data about solar energy on tape. When he gets back to his office he transfers the tape to disk, and then uploads it to a PDP-11 using ST80-III. I've already talked to one hardware guy who thinks he can solve the Pocket Computer upload problem using a modified Micro-Connection, so I know it can be done. Once some kind of

practical solution to this data problem does come out, the TRS-80 Pocket Computer should break all sales records.

While the Apple has done well so far, the Apple and the Softcard will probably make all previous Apple sales look bad. A lot of software vendors have avoided Apple because their 8080/Z80 machine language code would have to be completely rewritten for the 6502 chip. Yet, many vendors don't mind modifying their machine language code to bring it up on another system. The Softcard now gives Apple access to either the 6502 or Z80 code and runs CP/M. It now will become feasible to modify Wordstar, Pencil, Microsoft compilers, and ST80s to run on the Apple. In some cases, no modifications will be needed at all. That's going to generate a lot of interest in software vendors who previously couldn't get into the Apple because of the 6502 chip.

The PET is an excellent machine in terms of units sold. But most of the sales are overseas, not here in the U.S. The PET is simply no match for the TRS-80 Model I & III. I don't see this situation changing. If anything, I see it getting worse. Both TSE and I seem to be getting more and more TRS-80 mail from the other side of the world. This indicates to me the fact that the TRS-80 is getting more and more notice than ever before, overseas, even without a Radio Shack store in every city. And that's bad for the PET.

Heathkit has got to get their act together. I don't know who's in charge over there, but they are not keeping up with the state of the art. This shows up in all kinds of ways, big and small. The other day, for instance, I noticed WH-14 printer manual gives the control codes in decimal, octal, and ASCII. Who uses octal anymore and what about hexidecimal? And then there is the disk drive on the All-In-One computer which is hard sector. The last time I saw a hard sectored disk was on an RCA Video IV whose design goes back about 10 years. On the plus side for Heathkit is their excellent customer support. Gee, you can open the cover without voiding the warranty. That's really nice. Heathkit also has got the marketing place.

The Super Brain probably will be a poor seller. It needs the

marketing vehicle that Heathkit has. I guess that's like saying that if Heathkit made the Super Brain, it would sell a lot better. One bad omen with the Super Brain is the fact that it is a Z80 CP/M S-100 bus machine. Historically, that magic combination seems to have spelled failure.

The Sorcerer is another sad story. It's a machine that might have made it and didn't. Manufacturer support for the Sorcerer is sadly lacking and rumors abound of financial troubles over at Exidy. They certainly have had a lot of staff turnover during the last 18 months. When you look at the Sorcerer, you see that same curse: Z80 CP/M S-100 bus.

Computer software is also undergoing changes. About 18 months ago, the market was swinging toward low-priced items. Although it seemed to make sense at the time, it was really a stupid idea. People who don't have money don't buy their own personal computer. Computer users do have money. What they want is value which does not necessarily mean low cost. Now, you're going to see slightly less software, higher prices, but better quality, superior packaging, and improved customer support. One good program will always be worth more than five poor ones. This is going to create a void, however, for the small selling low-priced items. I've seen a lot of programs which are good but will only sell in small numbers and at low prices. The problem is going to be how to keep these products on the market. I'm thinking especially of computer games. I predict that something will come up to fill this need but I don't know for sure what that will be.

Over on the hardware side, you're going to see two battles. The first is the modem war. This is not going to be so much of a price war as a performance war. In other words, the price of modems will remain the same, but the features will keep getting better and better. The other war will be in the area of printers. The trend is going to be toward a smaller dot matrix (more dots) and bidirectional printing at faster speeds. Yet the price will keep coming down.

The cost of disk storage, too, will keep coming down while performance will continue to

increase. But the ultimate direction in disk storage will be shared file access. The problem with shared file access is in the design problems for a bus structure and an operating system to support it.

Digital Research has found a neat way around both of these problems with a new operating system call CP/NET. CP/NET uses a host computer that is well equipped with hardware, especially disk storage. Microcomputers are connected to the host via RS-232 lines. These micros run a special CP/M operating system that automatically sends and receives data with the host using a special protocol. To the microcomputer, the host computer will appear as if it were a disk drive or a printer. This lets several users share the host and its equipment while each user operates with his own CPU and memory.

Still, multi-task multi-user systems are going to be the most conventional way of sharing data files for at least the next couple of years. These are turning out to be mini-computers that use microcomputer chips - usually the Z80 - and memory bank switching. MP/M is one operating system designed to do exactly that. The new 16 bit CPU chips, such as the Z8000, will also create more interest in what is really timesharing on a small scale.

Rumor has it that Radio Shack is working on such a machine right now. This is supposedly the TRS-80 Model IV. It looks like it will use the Z8000 for a CPU chip. If the rumor is true. I believe the machine will be announced next summer and go into production next fall.

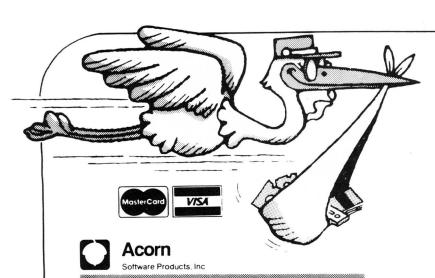
Overall, I think the microcomputer market is going to continue to be very healthy. The biggest problem, I think, is going to be for vendors and users to keep up with all of the new products. Yet, in spite of all of the confusion, someday people will refer to the next few years as the golden era of the computer.

S-80 PROGRAMMING HINT (Level II)

To disable VIDEO, POKE 16413.0.

To re-enable it, POKE 16413,7. While video is disabled, nothing can be printed on the screen.

Shane Causer Brunswick, GA



# NEW ARRIVAILS AT:

### The Software Exchange

6 South Street, Milford, NH 03055

TOLL FREE 1-800-258-1790

(In NH call 673-5144)

### **SUPERSCRIPT**

by Richard P. Wilkes

SUPERSCRIPT is a series of Machine Language programs which permanently customize Scripsit™ for the following:

- \* The user can now get a DIRECTORY from within Super-Script which lists all files and the number of free grans on the diskette.
- \* Files can be KILLED from within SuperScript using the 'K' command. This is invaluable when extra space is needed to save a large text file.
- \* The KEYBOARD DRIVER is changed to allow a correct key repeat which is faster than tapping on a key and which does not destroy the video display.
- \* Operator may INSERT TEXT into un-justified lines during printout. For example, inserting a name after "Dear" and before the colon.
  - \* Parallel and serial drivers are included on the disk.
- \* Serial drivers are included which use the ETX/ACK protocol for 1200 baud communications.
- \* On printers that can backspace, UNDERLINING and SLASHED ZEROS are options.
- \* On Diablo and NEC printers, one can SUPERSCRIPT, SUBSCRIPT, UNDERLINE, BOLDFACE, SLASH ZEROS, and select 10/12 pitch.
- \* User can CUSTOMIZE the serial and parallel drivers for use with other types of letter-quality printers.
- \* The initial character sent to the printer is changed from a linefeed to a carriage return to empty buffer.
- \* The "L" command used to load a file now requires a filespec to avoid destroying text buffer if the question mark is omitted from the "?L" command.
- \* A REQUIRED SPACE may be specified when it is undesirable for SuperScript to place spaces between parts of the text when justifying.
- \* SPECIAL CHARACTERS such as brackets, braces, and carets can now be entered from the keyboard.
- \* Status messages at the bottom of the screen are more terse and are in upper and lower case.
  - \* SuperScript protects drivers in high memory.



### CONCENTRATION

Select a square and reveal one half of a fabulous prize! Find the other half and it's yours (well, not really). Stereos, televisions, Disneyland trips. . .they're all on the big screen. There's even a TRS-80!

But don't forget the basic rules! Concentrate on what's on the board, or you'll end up helping your opponent more than yourself.

### STATPAL

by Bruce Chalmers

Stumped by statistics? Here's the program for you! Written by a statistician but designed for use in the real world. Helps you: Create files, examine and edit data, and understand descriptive statistics. Sophisticated enough for the working statistician. This powerful interactive statistical package features: Complete error diagnostics, missing value specification and sophisticated graphics.

TRS-80 Disk 32K & 48K versions on one disk . . . . . . . . . \$29.95

### OPTIONS MONITOR

by W. J. Kutleuer

THE INVESTOR'S KEY TO OPTIONS MARKETING!!

Make informed trading decisions in minutes with this easy to use package.

WHO: Investors, Option Writers or Purchasers use this program.

WHAT: Analyzes option prices and responds to current market prices as soon as you receive them.

WHY: Assesses the value of a given option. Monitors the value of your investments. Helps you decide when to purchase or to close out your options.

HOW: Use TRS-80 Disk

Next to your broker - this program is your best option in creative investing. Analyze option prices before risking any money. Convenient features are data entry and flexibility in handling a wide variety of situations.

Available for Level II, 16K TRS-8 Microcomputers . . . . \$29.95



### SCREEN MACHINE

Open the manual and LOAD the cassette. Then get ready to explore the world of programmable characters with the SCREEN MACHINE\*. You can now create new character sets - foreign alphabets, electronic symbols, and even Hi-Res playing cards, or use the standard upper and lower case ASCII character set.

The SCREEN MACHINE lets you redefine any keyboard character. Create any symbol by using a few easy key strokes and the SCREEN MACHINE will assign that symbol to the key

of your choice. For example: Create a symbol, an upside down "A," and assign it to the keyboard 'A' key. Now every time you press the 'A' key, or when the Apple prints an 'A', it will appear upside down. Any shape can be assigned to any key.

The SCREEN MACHINE gives you the option of saving your character symbols to disk or tape for later use. There is no complicated 'patching' needed. The SCREEN MACHINE is transparent to your programs. Just print the new character with a BASIC print statement. The SCREEN MACHINE is very easy to use.

Included on the cassette are Apple Hi-Res routines in SOF-TAPE prefix format. You can use both Apple's routines and the SCREEN MACHINE to create microcomputing's best graphics.

Cassette and Documentation \$19.95
Disk version \$29.95



COMPUTER LIGHT& SOUND



### SOFT MUSIC

by Steve Bjork and Patricia Cartier

SOFT MUSIC is a two-voice, seven octave music synthesizing program. Although it is written in Machine Language, it appears as a BASIC line. By this method it is possible to save and load Machine and BASIC Language programs together.

With a general knowledge of music, you will be writing songs and adding to your BASIC programs in no time.

Also included in this package is a MUSIC EDITOR to aid in the development of songs for SOFT MUSIC.

TRS-80 16K Level II, Cassette ...... \$24.95

### FORTH II

FORTH II is an extremely well-documented version of the Forth language that has been in use since the late 1960s.

It is many times faster than BASIC and is easy to use. Some of its features are:

- \*Runs on any Apple II computer (24K minimum);
- \*Supports DOS 3.2;
- \*Control C Break and Continue;
- \*Compatible with Autostart ROM;
- \*"Save it" file for customizing system;
- \*Disk-based editor and compiler
- \*Complete instructional reference manual;
- \*Excellent execution speed and memory efficiency;
- \*Verbs for graphics, game I/O, sound, disk and tape I/O. \$49.95



### **HELLFIRE WARRIOR**

At last, the sequel to the "Temple of Apshai." Dunjonquest's newest, "Hellfire Warrior," adds four more levels to the lowest reaches of Apshai's dunjon. Undead and fiery demons roam seemingly endless labyrinths, gobbling up all but the hardiest warriors. If you are a beginner, perhaps you should explore other regions first, for "Hellfire Warrior" is for only the most hardened.

Cassette			8		2					•								÷					\$24.95
Disk							,		*			2			÷	3				٠	÷		\$29.95

### Brøderbund Software

### THE GALACTIC TRILOGY

These first three games in the Galactic Saga put you in the commander's seat with complete graphics giving you all the information you need.

### 1. GALACTIC EMPIRE

The Problem - unite the galaxy of 20 worlds under a single flag, starting from a single world neither large nor powerful. The Challenge - time and distance are real; if you don't get troops and material to the right place at the proper time, they will do you no good. The Solution - scouting, planning, a head for logistics and picking your targets are the ingredients for your success.

### 2. GALACTIC TRADER

Relieved of your command in peacetime, you are forced to become a trader to survive. Use your bartering ability and knowledge of the galaxy to outwit the sharpest business creatures in the galaxy. Ten levels of difficulty so you never outgrow the game.

### 3. GALACTIC REVOLUTION

Pit your skill at manipulation against the Emperor as you compete for the allegiance of the various power groups whose help you need to wage the Galactic Revolution! For one to three players.

TRS-80 Level II,

### Soft Sector Marketing, Inc.

### BOSS™ 1980 UTILITY REFERENCE MANUAL

by V. B. Hester


Version 2.1

The BOSS is designed to aid you in creating and debugging programs written in BASIC. It will allow you to trace the program flow, to single step the BASIC program, to observe the conditions of variables during program execution, and to push your BASIC programs on the stack or pop them off the stack during program development. The BOSS operates with: TRSDOS 2.2-2.3, NEWDOS 80, NEWDOS 2.1, and VTOS - 3.0.

The BOSS will operate with either Level II BASIC or Disk BASIC. Minimum equipment configuration is 16K Level II TRS-80 with cassette input. Functions include:

- \* TRACE FUNCTION Allows you to follow the twisted (or logical) path your program takes, without messiness on the screen caused by the other trace function.
- \* SINGLE STEPPING Allows you to single step individual lines of a BASIC program of individual instructions within a line.
- \* BREAK POINT The trace and single step commands can be invoked by your program while it is running with this feature
- \* REVIEWING VARIABLES -Allows you to pause to review selected variables during program execution and return to your program with the display restored to that shown before you review the variables (great if your screen had graphics displayed).
- \* STACKING PROGRAMS -Allows you to stack one or more programs in high memory while you work on or run another program. Of course, this ability is limited by the amount of free memory space available. You can retrieve the stacked programs at will.

TRS-80, 16K Level II



### STIMULATING SIMULATIONS, 2nd **Edition**

by C. W. Engel (Hayden)

An exciting handbook containing twelve "simulation programs," which are actually game programs. They include: Art Auction, Monster Chase, Lost Treasure, Gone Fishing, Space Flight, Starship Alpha, Forest Fire, Nautical Navigation, Business Management, Rare Birds, Diamond Thief, and The Devil's Dungeon. Clearly written in a BASIC format that is compatible with all microcomputers, they are all original and well-documented. Each program is presented with a listing, sample run, instruction, and program documentation, including flow chart and ideas for variations.

\$5.50 plus \$1

### A CONSUMER'S GUIDE TO PERSONAL COMPUTING AND **MICROCOMPUTERS**

by S. Freiberger and P. Chew Jr. (Havden)

Both an introduction to the principals of microcomputers that assumes no previous knowledge on the reader's part, and a review of 64 microcomputer products from over 50 manufacturers. Other features include: extensive illustrations to reinforce the discussions, a selection and sources section to assist in reviewing, selecting, and purchasing microcomputer products; summary charts of major microcomputer products offering a quick summary of specifications for a given product, and comment sections covering the advantages, disadvantages, and bestbuy tips for each microcomputer product.

\$8.95 plus \$1

### THE MIND APPLIANCE: HOME **COMPUTER APPLICATIONS**

by T.G. Lewis

Chock full of unique and challenging ideas for applying your computer to home use. Make your computer write poetry, balance a checkbook, dial a telephone automatically, handle household budgets, menu planning, shopping lists, and income tax calculations. Dozens of BASIC language programs, including: Buying for the Home; The Garage (Fundamentals of BASIC); The Living Room (Simple Retrieval); The Kitchen (Advanced Retrieval Systems); The Bedroom (Word/Text Processing); The Den (Business Processing); The Bathroom (Graphics); The Split Level Home (Ideas); and a Glossary. \$9.55 plus \$1

### CP/M SOFTWARE SUMMARY GUIDE

( Rainbow Associates)

Rainbow Associates announces the CP/M Software Summary Guide concise, handy summary of the major software used on most CP/M systems. Included are summaries of the CP/M operation system, Microsoft BASIC, CBASIC', and the CP/M utilities DESPOOL, MAC',

The CP/M summary covers the commands (DIR, ERA, REN, SAVE. TYPE, USER) and utilities (ASM DDT, DUMP, ED, LOAD, MOVCPM, PIP, STAT, SUBMIT, SYSGEN, XSUB). Each one is explained briefly and clearly with examples. The booklet also sumarizes all features of Microsoft's BASIC-80 (including the compiler) and Compiler System's CBASIC. Error codes for CBASIC-1. CBASIC-2, and BASIC-E are also summarized in a single alphabetical list. Examples and definitions clearly explain the workings of DESPOOL. MAC, and TEX utilities offered by Digital Research.

The CP/M Software Summary Guide, 60 pages long, is designed to be especially easy to use. Features are organized alphabetically, so the reader can find an explanation quickly rather than having to page through various function sections. This solves the single most common complaint programmers have about manuals and summary guides.

About the size of a paperback book, the Guide is handy to hold. Indenting and capitalization are used to make the information "jump out" at the reader. "The idea for this booklet is attributed to need; the format is attributed to common sense," says Bruce A. Brigham, Rainbow's Technical Consultant and author of the Guide. \$3.75 plus \$1

# **TEN EASY PIECES: CREATIVE**

(In NH call 673-5144)

VISA

Exchange

ORDER TOLL FREE

1-800-258-1790

by H. Sagan and C. Meyer,

An introduction to the BASIC language through computer games. Written in an informal style, it stimulates interest in creative programming of games of chance and of skill. Teaching by example, these games illustrate the various programming techniques at stages of difficulty which are suitable to almost unlimited modification, simplification, or amplification. Emphasis is on prompting creativity on the part of the reader. The text requires little knowledge of elementary mathematics. \$7.95 plus \$1

### UNDERSTANDING **MICROCOMPUTERS**

Here are the answers to hundreds of questions about microcomputers. Written in simple English. You get the fundamental concepts behind the operation of virtually all microcomputers. Convenient glossary covers all the key words.

Introduces BASIC language programming. Tells how to select a small computer system. Basic instructions for almost every class of microprocessor are illustrated along with details on how a CPU is organized and how it follows directives and solves problems. Explains flow charts, program worksheets and memory maps. \$9.95 plus \$1

### VINYL BINDERS

Quality vinyl binders with 12 metal rods, perfect for storing your back issues of **SoftSide**. \$4.95 +\$1

14

### STRUCTURED BASIC AND BEYOND

W. Amsbury (Computer Science Press)

The BASIC programming language is presented in an easily understood and well written manner oriented toward interactive terminal use. The author emphasizes structured programming concepts and goes beyond to include concepts related to data structures, files, strings, and lists, stacks, and ques. Dr. Amsbury's treatment of the logical structure of programs is unique at this level. This text presents probably the most comprehensive and useful set of examples and exercises in BASIC. These range from simple to challenging; answers are provided to selected self-review exercises. These features make this book ideal for both teacher and student. \$10.95 plus \$1

### **CHESS AND COMPUTERS**

D. Levy (Computer Science Press)

This is the first really comprehensive book on the subject of Computer Chess. The first chapter describes the earliest chess "machine," the famous Automaton chess player that toured Europe and America, and there is a detailed account of Torres y Quevedo's invention that played the ending of king and rook against king. Following this is a lucid description of how computers play chess and then a detailed history of computer chess, including an account of early Soviet attempts at chess programming that contains much information hitherto unpublished outside the Soviet Union. David Levy's fascinating book continues with a record of computer chess tournaments and concludes with a description of various research projects that are currently under way and a prediction of what the future holds for chess programmers. \$9.95 plus \$1


### **PASCAL**

W. Findlay and D. Watt (Computer Science Press)

The primary aim of this book is to teach good programming practice based on Pascal, the lingua franca of computer science. Its secondary purpose is to serve as an introduction to the language, for both the novice in computer science and the reader who has already learned one of the other computer languages.

By emphasizing sound programming principles, good style and a methodical approach to program development, the authors teach clear and logical expression that can be universally applied. No prior acquaintance with computers or with advanced mathematics is assumed.

A wide variety of examples, and graded end-of-chapter exercises, some with answers, have been included to reinforce the readers' comprehension of the text. \$12.95 plus \$1



### **BACKGROUND MATH FOR A COMPUTER WORLD, 2nd Edition**

R. Ashley (Wiley & Sons)

In today's increasingly complex world of computers, this newly updated popular self-instructional guide will prove more useful than ever. In a sequential, crystal-clear format, it provides the basic mathematical facts, techniques, and ideas a person must understand to be effective in the computer world the fundamentals for knowledgeable computer use by general consumers, professionals, and students in business, psychology, education, the humanities, and the social sciences.

Featuring an entirely new chapter on trigonometry this new edition helps readers work with computers in a far more meaningful, productive, and satisfying way. Its solid-math background equips readers to keep abreast of modern computer developments and relate these advances to their own profession.

This self-instructional guide requires only a minimal high school math background - and no prior knowledge of computers. Best of all, you can apply what you learn - with any of the computer languages - on a home computer, a small operation, or a major computer installation. \$7.95 plus \$1

### LEARN MICRO-COMPUTERS

(Scelbi)
A new multimedia information package. Includes text ("Understanding Microcomputers") plus high-quality cassette. For the beginner just starting in microcomputers. Covers all the basics quickly, easily and enjoyably. Companion tape includes chapterby-chapter synopsis of the book. Great new idea for self-study. \$14.95 plus \$1

### **BASIC FOR HOME COMPUTERS**

B. Albrecht, L. Finkel and J. Brown (Wiley & Sons)

Explains how to read, write and understand BASIC programs. This Guide includes applications and games for the hobbyist and others who want to put their computers to work or to play. "Gently leads the readers through the fundamentals of programming . . . Should be of considerable value to the apprehensive neophyte." -Datamation \$7.95 plus \$1

### THE BASIC HANDBOOK

by Dr. David Lien (Compusoft)

This book is unique. It is not a textbook. It's far more than a dictionary. It is a virtual ENCYCLOPEDIA of the BASIC

While not favoring one computer over another, it explains over 250 BASIC words, how to use them, and alternate strategies. Since over 50 computers are represented, yours is probably in here too. \$14.95 plus \$1

### INTRODUCTION TO LOW **RESOLUTION GRAPHICS**

N. Wadsworth (Scelbi)

Now you can produce amazing computer graphics graphics? u can't draw a straight line. Literally! Learn how to draw lines and shapes, make graphs, draw pictures and even do animation. The simple secrets of how to do all this are contained in SCELBI's new book "Introduction to Low Resolution Graphics."

Today's exciting personal and small business computing machines are generally provided with at least some kind of "low resolution" graphics capability. What is low resolution graphics? It is graphics presented on a point-by-point basis where the number of points is limited to about 8000 or less. The APPLE II by APPLE computers, Inc., The Radio Shack TRS-80 and the Commodore PET all have low resolution graphics capability. So do many other kinds of microcomputers.

What can you do with low resolution graphics? All kinds of things . . . If you know how! You can plot plain and simple or fancy and complex graphs to consolidate data, for business or pleasure purposes. But you can use the capabilities to improve the presentation and impact of almost anything you want your computer to tell people. It can be used to animate games or data, clarify and amplify educational materials, or just plain entertain people. \$11.95 plus \$1.

### TAKE MY COMPUTER . . . PLEASE!

S. Ciarcia (Scelbi)

An uproariously funny book about the true-life misadventures of author Steve Ciarcia and his computer's inability to cooperate. Hardcover. \$5.95 plus \$1

### TRS-80 BASIC

by B. Albrecht, D. Inman and R. Zamora (Wiley & Sons)

Beginners rapidly learn how to program the versatile TRS-80 - today's fastest selling microprocessor - with this entertaining guide. The book's unique self-teaching format requires no previous familiarity with computers. Packed with exciting games and computer graphics, the book also includes learning activities in math and language art, and applications for home management, financial computations, and household record keeping.

### **Z80 INSTRUCTION HANDBOOK**

N. Wadsworth

Convenient pocket-size manual describes Z80 capabilities in easy-to-understand terms. Designed as a practical reference to mnemonics, machine codings, usage. For programmers of every level - beginner to professional - anyone working in Z80 machine or assembler language. Appendixed. \$5.95 plus \$1.

### **SARGON HANDBOOK**

D. Spracklen, K. Spracklen (Hayden)

Complete documentation covering all algorithms in Sargon can be found in this guide book. Contains complete table of contents, block diagram of the program, four part introduction, Z-80 listing, index to subroutines. Fully annotated. \$15.95 plus \$1

### TRS-80 ASSEMBLY LANGUAGE PROGRAMMING

W. Barden Jr. (Radio Shack)

Covers Z-80, and introduction to Assembly Language, the Radio Shack Editor/Assembler and T-Bug, and debugging methods; also explains how to move data, the use of arithmetic, compare, logic, and bit operators, shifts, strings, tables, input and output, and 12 commonly used subroutines. Well indexed and illustrated. \$3.95 plus \$1

### Z-80 SOFTWARE GOURMET GUIDE AND COOKBOOK

N. Wadsworth (Scelbi)

Over 100 usable subroutines, plus how to use them. \$15.95 plus \$1

### TRS-80 DISK AND OTHER MYSTERIES

H. Pennington (IJG)

The serious programmers' guide to Disk BASIC and the wonders of NEWDOS + \$22.95 plus \$1

### 6502 SOFTWARE GOURMET GUIDE AND COOKBOOK

R. Findlay (Scelbi)

Includes instruction set, floating point and decimal arithmetic, search and sort routines, and more. \$12.95 plus \$1

### **CALCULATING WITH BASIC**

R Guido (Scelbi)

Use your computer to calculate home mortgage payments, interest rates, payback periods and more. Complete routines already worked out for problem solving using BASIC language. Also includes mathematics, finance and statistics, mechanical engineering and electronics. \$8.95 plus \$1

### PERSONAL INFORMATION MANAGEMENT SYSTEM

(Scelbi

When you're in business you've got a personal stake in how information is managed. That's because information is your key to success. PIMS will allow you to unleash the power of a microcomputer - and you don't have to become a programmer first. Use a computer for accounts receivable . . . accounts payable . . maintain inventory records . . . run a mailing list . . .keep track of credit charges. These are just a few of the many things you can do with PIMS. It is a ready-to-use data base management program for computers like the Commodore PET and Radio Shack TRS-80. You can define and construct your own data bases. Each record can contain up to ten fields. You can search, list and sort. There's even a command that let's you sum columns of numbers. PIMS provides a valuable introduction to data base management. Complete source listing. \$11.95 plus \$1

### APL - AN INTERACTIVE APPROACH

L Gilman, A.J. Rose (Wiley and Sons)

This revised second edition of APL - An Interactive Approach has been renamed to reflect the fact that several versions of APL are currently being offered. In recognition of APL's growing use in business applications, more examples have been included, and the body of the text itself has undergone a modest shift in orientation toward commercial uses of APL.

Additional functions and features now available in both the IBM and Scientific Time Sharing implementations have been included in this edition, and the chapters on workspace management and function definition have been substantially rewritten providing additional graphic aids to the student. Where appropriate, sections have been included on distinctive features of the IBM 5100 Computer.

For this edition, nearly all the example functions in the text have been placed in a workspace named 1 CLASS. If your APL system lacks this workspace, it may be obtained from Scientific Time Sharing Corporation. \$16.95 plus \$3.

### LITTLE BOOK OF BASIC STYLE

J.M. Nevison (Addison-Wesley)

Ideal reference for BASIC programmer, junior high to research scientist. Indexed, illustrated, 151 pages. \$5.95 plus \$1

### **TRS-80 INTERFACING**

J.A. Titus (H.W. Sams & Co.)

What you need to know to connect your TRS-80 to the world. Assumes knowledge of some machine language programming. \$8.95 plus \$1.

### PATHWAYS THROUGH THE ROM


R.M. Richardson, R. Fuller, J.T. Phillipp, G. Blank, J. Hartford (SoftSide Publications)

The definitive guide to Level II BASIC. Includes Super Map by Fuller Software. The TRS-80 Disassembled Handbook by Robert Richardson, HexMem by J. Phillipp, Z-80 Disassembler by George Blank and DOS Map by John Hartford. \$19.95 plus \$1

### **LEARNING LEVEL II**

Dr. D.A. Lien (Compusoft)

The User's Guide to Radio Shack Level II BASIC. \$15.95 plus \$1



### Z-80 AND 8080 ASSEMBLY LANGUAGE PROGRAMMING

K. Spracklen (Hayden)

The best introduction to assembly language we sell. You should have experience in BASIC. \$7.95 plus \$1

### THE SECRET GUIDE TO COMPUTERS

R. Walter

A quickie course on computers. \$5.95 plus \$1

### MICROCOMPUTER POTPOURRI

(Scelbi)

A pocket-sized reference for the beginner. Has a really great glossary covering all the jargon. Full digest on understanding microcomputers. \$3.95 plus \$1

# SAY YOHO

by Scott Adams

This month I will be taking a look at my new Odyssey series, plus I will be covering another way to map adventures.

At the time I developed my original adventure, disks were still just over the horizon and a TRS-80 16K Level I was still not an unusual sight. Thus my constraints were for a fairly complex game to be played in a machine with a limited amount of memory. This meant a reduction in vocabulary and also in textual output during the game, as well as commands having to be limited to one or two words at most.

Today, though, 90% of all Apple owners have disks and probably at least 50% of the TRS-80 owners do too! This gives me a medium to develop adventure-type games beyond my original 16K limitations, by using the additional 100K or so offered by the one-drive system. Adams' Odyssey will have some special additions to it. Some of these new features are:

- 1) More than one player in an Odyssey at one time. Players may help (or hinder) one another as they see fit!
- 2) Full paragraphs instead of "baby talk," e.g. "Shoe the horse with the horseshoe and the hammer and nails."
  - 3) Longer messages;
  - 4) Sound effects; and
  - 5) expanded plot lines.

To develop this system I have actually had to develop a new type of computer language which I call OIL (Odyssey Interpretive Language) which is implemented by a special Odyssey assembler that generates Odyssey machine code. This machine code is then implemented on each different micro, e.g. Apple, TRS-80, etc., through a special host emulator to simulate my nonexistent Odyssey computer.

One possibility which I plan to explore further will be putting this host computer in FORTRAN and then running on a sharing system like MICRONET or SOURCE with maybe 100 players interacting in an Odyssey at the same time.

Currently (as of the Washington computer show, Sept., 1980) the

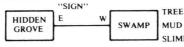
system is in the final stages of implementing a host emulator on a TRS-80 32K disk system and writing the first Odyssey (which has been sketched out and is tentatively entitled "Martian Odyssey") in OIL to run on the emulator. I hope that by the time you are reading this, Odyssey Number One will be available from your local computer store or favorite mail order house. Keep in mind, however, that this is but a hope and not a firm promise! In any case, once it does come out I hope it will be as much fun to play as it was to write.

Now a look at another way to map adventures.

Each room is represented by a box with the name of the room in it, and all original items found in it noted alongside. (See Figure 1).

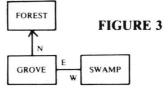
HIDDEN GROVE FIGURE 1

Directions from a location are indicated by a line coming out of ANYWHERE on the box, but with the direction leaving the box indicated by the first letter of that direction.



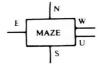
### FIGURE 2

Figure 2 shows it is East from the grove to the swamp and West from the swamp to the grove. In the case of being able to go only in one direction, an arrow is put at the end of the path. (See Figure 3).



This indicates that upon leaving the grove you go north to the forest, but that you cannot return!

The best way to use this system is that, upon entering a location, you draw a line representing each possible exit and its direction. (See Figure 4). Later you connect them to rooms as you continue your exploration.



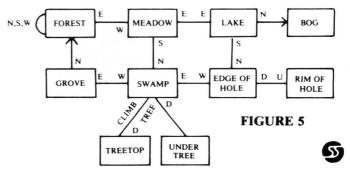
### **FIGURE 4**

The advantage is that you will not forget to explore an exit once you get past your initial probe. Another advantage of this system is that you never need to redraw your map as you stick extra locations anywhere on your paper. (See Figure 5).

Also notice that on the forest the exits N,S,W are available, but that they all return to the forest! Note also that as additional locations were found off the swamp, the map was not redrawn. Instead, the locations were simply put where needed. And since we "climb tree" instead of going in a particular compass heading, we wrote that as directions to leave the swamp.

I hope you'll find this an easy system to use. You should find that once you start using it, you will spend less time mapping or wandering around lost than you may have in the past! (P.S.: Systems analysts may recognize this system as a modified HIPO Diagram used to indicate program flow and control.)

'Til next month, Happy adventuring!







# From Avalon Hill

# The Software Exchange

TO ORDER TOLL-FREE 1-800-258-1790
In NH call 673-5144



### **NORTH ATLANTIC CONVOY RAIDERS (\$15)**

This game is a computer simulation of the Bismarck convoy raid of 1941. The computer controls the British convoys and British battleships. Will the Bismarck sink the Hood, only to be sunk in turn by the Rodney and King George V, as in history? Or, will the Bismarck cripple or sink the British Home Fleet and go rampaging through the convoy lanes? Your decisions will determine the fate of the Bismarck.

This SOLITAIRE game includes software and instructions for the following computers: TRS-80\* Level II, 16K Memory Apple II\*, Applesoft, BASIC, 16K Memory beyond BASIC Pet\*, 16K Memory

### NUKEWAR (\$15)

NUKEWAR is a computer simulation of a nuclear confrontation between two hypothetical countries. You must choose the methods to defend your country, either by massive espionage efforts, or by building jet fighter-bombers, missiles, submarines, and anti-ballistic missiles. Meanwhile, your cold and calculating computer will choose its own strategy to defend its country while also trying to destroy you utterly! NUKEWAR is very fast-paced and easy to learn, and can be enjoyed equally by game players of all ages and levels of experience. Best of all, once the nuclear war is over, you can bring the two countries back to life and try it again!

war is over, you can bring the two countries back to life and try it again!

This SOLITAIRE game includes software and instructions for the following computers: TRS-80\*
Level II, 16K Memory Apple II\*, Applesoft\* BASIC, 16K Memory beyond BASIC Pet\*, 16K
Memory

### **PLANET MINERS (\$15)**

PLANET MINERS gives one to four players the chance to compete with each other and the computer to stake valuable mining claims throughout the solar system in the year 2050. Each player must decide which ships to send to which planets and when to try "dirty tricks" like sabotage and claim-jumping. If there are less than four players, the computer takes the other parts. (It can even play all by itself!) Thus, PLANET MINERS can either be played solitaire or with friends.

This 1-4 player game includes software and instructions for the following computers. TRS-80\*

This 1-4 player game includes software and instructions for the following computers TRS-80\* Level II, 16K Memory Apple II\*, Applesoft\* BASIC, 16K Memory beyond BASIC Pet 2001\*, 16K Memory

### **B-1 NUCLEAR BOMBER** (\$15)

This game gives you an opportunity to be the pilot of a B-1 bomber on a mission over the Soviet Union. You must fly the plane through the stiff Russian defenses to the target city, bomb it, and return home. Your computer controls the Soviet air defense bases with their almost unlimited numbers of MiGs (fighters) and SAMs (Surface-to-Air Missiles). Your only chance to get through is to rely on the superior technology of your sophisticated ECM (Electronic Counter Measures) and self-defense missiles. When all else fails, you can try violent evasive maneuvers.

This SOLITAIRE game includes software and instructions for the following computers. TRS-80\* Level II, 16K Memory. Apple II\*, Applesoft\* BASIC, 16K Memory beyond BASIC. Pet\*, 16K Memory.

### **MIDWAY CAMPAIGN (\$15)**

MIDWAY CAMPAIGN is a computer simulation of the battle for Midway Island. Your microcomputer controls a huge force of Japanese ships whose objective is to invade and capture Midway Island. If the Japanese can win air superiority over Midway, the success of the invasion is virtually guaranteed. If not, they will be forced to turn back to prevent the loss of irreplaceable troops who would be totally vulnerable in their invasion craft. In the actual engagement, the Japanese made several tactical errors which cost them the battle. Your computer probably won't make the same mistakes! You command the badly outnumbered and outranged U.S. Navy forces. Your only advantage is surprise.

Your only advantage is surprise.

This SOLITAIRE game includes software and instructions for the following computers: TRS-80\*
Level II, 16K Memory Apple II\*, Applesoft\* BASIC, 16K Memory beyond BASIC Pet\*, 16K Memory



# NFL-PIX for 1980-1981 SEASON

Predict this Season's Games!

This program will maintain weekly team schedules, keep track of scores of games played, list current Division

win-loss standings and --- predict the probable outcome of games! It establishes a rolling average of strengths of all teams based on past performance. During the last season its prediction was 6% better than the Greek Prognosticator!

For 16K Level II TRS-80 or Single Disk DOS ---- Just \$19.95 Please specify tape or disk!! Documentation supplied with either disk or tape.

80 U.S. Software 3838 South Warner Street Tacoma, WA 98409 (206) 475-2219

Check, Money Order, Visa/Mastercard

TRS-80 is a Trademark of the Tandy Corporation

80-US Software & 80-US Journal are Divisions of 80-Northwest Publishing Co.

# CARD DRAW

by Arthur A. Glecker

CARD DRAW
Card Draw is a 16K S-80
Subroutine.

SUBROUTINE TO "MANAGE"
A DECK OF CARDS

Most TRS-80 owners are familiar with card - playing games for computers, especially since a Blackjack tape is included with the TRS-80. The purpose of this article is to acquaint users with some methods of "deck management."

The first method that comes to mind is to have the computer select a number between one and 52 (inclusive), then compare it to the corresponding element of an array in which each element represents one particular card. If the number in that element of the array indicates that the card has already been used, the computer starts over, randomly selecting a new number.

This method is both slow and uses an excessive amount of

memory for the array. If there is only one card left, it may take a seemingly endless time to generate a random number that corresponds to the card.

The method used in Radio Shack's Blackjack game is much better, time-wise, than the one described above. Also, it can be (and is being) used on Level One machines. However, it still uses a great amount of array space.

I will not explain the Radio Shack method here, but the reader many certainly examine a copy of Blackjack, beginning at line 200, to discover it.

The following subroutine, which can be used in almost any Level Two program, uses nine variables, and only two of the nine (CD\$ and CD) must be "preserved" throughout the main program. (The routine "assumes" that when it is first used during a run, CD is set to zero.

When the subroutine is first called, or after the cards have all been used, CD equals zero, and line 1030 is reached. At 1030, a

string variable (CD\$) is set up using the first 52 ASCII characters, each representing a card. CD is set to one so that 1030 will not be reached on later calls of the subroutine unless CD is changed.

At 1040, a random number is chosen which is between one and the length of CD\$, inclusive. This random number, C2, corresponds to a character within CD\$, the ASCII code of which is put into C3

At 1050, the character indicated by C2 is removed from CD\$ so that the card will not be picked again. This is accomplished by concatenating (fancy word for "combining two string variables") all the characters to the left of C2 and all the characters to the right of C2 to get a new value for CD\$.

At 1060, the length of CD\$ is checked. If the length is zero, all the cards have been used. CD is set to zero so that a new string (CD\$) can be set up the next time the subroutine is accessed (line 1030 will be reached). OD can also be used as a flag to the main program to indicate that one deck has been used, in case the program is only supposed to use one deck.

At 1070, the proper suit is calculated using C3.

At 1080, a loop subtracts 13 from C3 until C3 is less than 14. This is to allow lines 1090 to 1220 to select the proper card name within the suit.

Finally, at 1230, the suit and card names are concatenated as CN\$, which is returned to the program as the card's name.

1000 ' EFFICIENT CARD - DRAWING SUBROUTINE BY ARTHUR A. GLECKLER VERSION 800531.1 BAS ii 1010 'VARIABLES USED : CD\$, C1\$, C2\$, CD, C1, C2, CN\$, CX, C3 1015 'CN\$ IS THE RETURNED NAME OF THE CARD 1020 IFCD=1THEN1040 1030 CD\$="":FORCX=1T052:CD\$=CD\$+CHR\$(CX):NEXT:CD=1 1040 C1=LEN(CD\$):C2=RND(C1):C3=ASC(MID\$(CD\$,C2,1)) 1050 CD\$=LEFT\$(CD\$,C2-1)+RIGHT\$(CD\$,C1-C2) 1060 IFLEN(CD\$)=0THENCD=0 1070 IFC3<53THENC1\$=" OF CLUBS":IFC3<40THENC1\$=" OF SPADES":IFC3 <27THENC1\$=" OF HEARTS":IFC3<14THENC1\$=" OF DIAMONDS"</pre> 1080 IFC3>13THENC3=C3-13:GOTO1080 1090 ON C3 GOTO 1100,1110,1120,1130,1140,1150,1160,1170,1180,119 0,1200,1210,1220 1100 C2\$="2":GOTO1230 1110 C2\$="3":GOTO1230 1120 C2\$="4":GOT01230 1130 C2\$="5":GOTO1230 1140 C2\$="6":GOTO1230 1150 C2\$="7":GOTO1230 1160 C2\$="8":GOTO1230 1170 C2\$="9":GOT01230 1180 C2\$="10":GOT01230 1190 C2\$="JACK":GOT01230 1200 C2\$="QUEEN":GOTO1230 1210 C2\$="KING":GOT01230 1220 C2\$="ACE" 1230 CN\$=C2\$+C1\$:RETURN

# An Apple One-Liner (Applesoft)

by Dennis Ward

1 HOME: VTAB 23:T = (T + 1) \* 2 :T = T - 500 \* (T > 500): PRINT TAB( 17); "DESIGN \*"T: GR : FOR Y = 20 TO 39: FOR X = 20 TO 39: COLOR= X \* Y / (T + 4): PLOT X,Y: PLOT 39 - Y,X: PLOT 39 -X,39 - Y: PLOT Y,39 - X: NEXT X,Y: GOTO 1



### Board Games-1, CS-3001 (16K)

### Mugwump

\$7.95

Mugwump is a board game which uses a 10x10 grid on which four friendly Mugwumps are hiding. Your mission is to locate these mysterious animals and capture them.

### Flip Disc


Are you an Othello freak? Flip Disc is a program which will turn your computer into an excellent opponent. Three different skill levels, (good, expert, and genius), provide an introduction for the novice and continuing interest for the experienced player.

### Wumpus

In game 1, you scour a network of underground caves in search of the prized Wumpus. Bagging a Wumpus wins the game, but if you accidentally stumble into his cave, the Wumpus will enjoy a tasty dinner of sauteed computer freak.

### • Wumpus 2

If you master the dodecahedron cave network in Wumpus 1, you may proceed to Wumpus 2 which allows you to choose from five different caves, or you can design your own.



### • Qubic

Qubic is a three dimensional Tic Tac Toe game. The game is played in a 3 dimensional cube (4x4x4). The object is to outwit the computer and place four pieces in any straight line.

### • Backgammon

This is the TRS-80 adaptation of the popular board game. Backgammon uses graphics and all the standard backgammon rules, not a strange computer variation. The computer is your opponent in this version, written by Scott Adams of "Adventure" fame.

WRITE FOR...

FREE

SOFTWARE CATALOG

### Space Games-3, CS-3002 (16K)

### • Ultra-Trek

\$7.95

Ultra-Trek is a fast-paced version of Star Trek, complete with "real time" action graphics, lasers, Nilon space mines, high energy photon torpedoes, enemy ships that move, and an experimental ray which does something different each time you use it. You must act quickly to save yourself and the Federation.

### Star Lanes

Imagine yourself the president of an intergalactic shipping company. If you're successful, you may be named Imperial Advisor on Economic Affairs. Entrepreneurs: to your ships.

### Star Wars

If you hate Darth Vader, you'll love Star Wars. This real time game is fun for aliens of all ages. May the Force be with you!

### Romulan

Your mission is to destroy an invading Romulan space craft. Maneuver through space and around stars looking for the deadly enemy, but be careful! The nasty Romulans fire back.

### Air Traffic Controller, CS-3006 (16K) \$7.95

This real time machine language program puts you in the chair of an air traffic controller. There are 27 airplanes — jets and prop planes — which must be controlled as they land, take off and fly over your air space. You give the orders to change altitude, turn, maintain a holding pattern, clear for approach, and land at your two airports. This realistic simulation includes navigational beacons, and requires planes to take off and land into the wind. Air Traffic Controller was written by an air traffic controller and is a favorite of the Creative Computing staff!

# For the SERIOUS Game Player

### sersational software

# Who Is Creative Computing?

Creative Computing consists of five divisions serving you. Creative Computing magazine is the number 1 magazine of software and applications. Creative Computing Press publishes a wide variety of books, art prints, posters and T-shirts for the computer enthusiast. And Creative Computing Software produces and markets software on cassette and floppy disk for a wide variety of computers for home, school, and small business.

If your dealer does not carry the full line of Creative Computing products, please send three first-class stamps for a free catalog of products.

# dventure

Welcome to an astonishing new experience! **ADVENTURE** is one of the most challenging and innovative games available for your TRS-80.

### Adventureland

You wander through an enchanted world trying to recover the 13 lost treasures and encounter WILD ANIMALS, MAGICAL BEINGS, and many other perils and puzzles.

CS-3008 TRS-80 16K Level II \$14.95 CS-3506 TRS-80 48K DISK \$24.95 (Includes Pirate Adventure)

### Pirate Adventure

Can you recover LONG JOHN SILVER's lost treasure.

CS-3007 TRS-80 16K Level II CS-3506 TRS-80 32K DISK (Includes Adventureland) \$14.95 \$24.95

### Mission Impossible Adventure

Will you be able to complete your mission in time? Or is the world's first automated nuclear reactor doomed?

CS-3009 TRS-80 16K Level II \$14.95 CS-3507 TRS-80 32K DISK \$24.95 (Includes Voodoo Adventure)

### Voodoo Castle

Count Cristo has had a fiendish curse put on him by his enemies. Will you be able to rescue him or is he forever doomed? CS-3010 TRS-80 Level II \$14.95

(Available in November)
CS-3507 TRS-80 32K DISK \$24.95
(Includes Mission Impossible)

### The Count

You'll love this Adventure; in fact, you might say it's LOVE AT FIRST BITE . . . CS-3011 TRS-80 Level II \$14.95 (Available in November)

### Strategy Games, CS-3005 (16K)

### Tunnel Vision

\$7 95

You are transported into a massive labyrinth and must find the exit or be lost forever. This is an excellent example of three dimensional perspective using TRS-80 graphics.

### Evasion

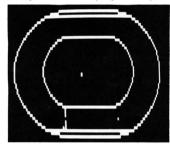
In this real time game, you are pursued around the game board by an evil-looking snake. Variations of play include two different speeds and hyper-jumps which randomly relocate you on the board. Looking for an escape? Try Evasion.

### Jigsaw

Jigsaw is a computer-age puzzle game making extensive use of TRS-80 graphics. The computer generates a random puzzle and puzzle board. Using a combination of deductive reasoning and luck you must fit the graphically represented puzzle piece into place.

### • The Masters

Are you a wandering pro or just a Sunday golfer who would like to keep in practice? Once you're on the green, a worm's-eye view is displayed for putting.



### Motor Racing

Motor Racing combines real time racing action with advanced graphics functions. The graphics and animation make Motor Racing fun to watch as well as play.

# Pursuit Games, CS-3004 (16K)

### Stock Car Race

\$7.95

Stock Car Race is a real time racing game on a road race circuit.

### Maze

You are timed throughout your run and rated on the basis of elapsed time and the number of moves required to escape. Nine skill levels.

### Indy Racer

Indy Racer is a real time racing game for the TRS-80. Similar to the popular arcade-style driving games.

### Depth Charge

As commander of a destroyer, your mission is to destroy as many enemy subs as possible in this re-creation of the Battle of the Atlantic.

### Kaleidoscope

This graphics demonstration program turns your TRS-80 into a computer age kaleidoscope.



# Creative Computing Magazine

Creative Computing has long been Number 1 in applications and software for micros, minis, and time-sharing systems for homes, schools and small businesses. Loads of applications every issue: text editing, graphics, communications, artificial intelligence, simulations, data base and file systems, music synthesis, analog control. Complete programs with sample runs. Programming techniques: sort algorithms, file structures, shuffling, etc. Coverage of electronic and video games and other related consumer electronics products, too.


Just getting started? Then turn to our technology tutorials, learning activities, short programs, and problem solving pages. No-nonsense book reviews, too. Even some fiction and foolishness.

Subscriptions: 1 year \$15, 3 years \$40. Foreign, add \$9/year surface postage, \$26/year air.

### **Basic Computer Games**

Edited by David Ahl, this book contains 101 imaginative and challenging games for one, two, or more players — Basketball, Craps, Gomoko, Blackjack, Even Wins, Super Star Trek, Bombs Away, Horserace. Simulate lunar landings. Play the stock market. Write poetry. Draw pictures.

All programs are complete with listing in Microsoft Basic, sample run and description. Basic conversion table included. 125,000 copies in print. 192 pages softbound. [6C] \$7.50.



### More Basic Computer Games


Contains 84 fascinating and entertaining games for solo and group play — evade a man-eating rabbit, crack a safe, tame a wild horse, become a millionaire, race your Ferrari, joust with a knight, trek across the desert on your camel, navigate in deep space.

All games come complete with program listing in Microsoft Basic, sample run and description. 192 pages soft-bound. [6C2] \$7.50.



### The Best of Creative Computing

The first two years of Creative Computing magazine have been edited into two big blockbuster books. American Vocational Journal said of Volume 1, "This book is the 'Whole Earth Catalog' of computers." [6A] Volume 2 continues in the same tradition. "Non-technical in approach, its pages are filled with information, articles, games and activities. Fun layout." —American Libraries. [6B] Each volume \$8.95.



### **Computer Coin Games**

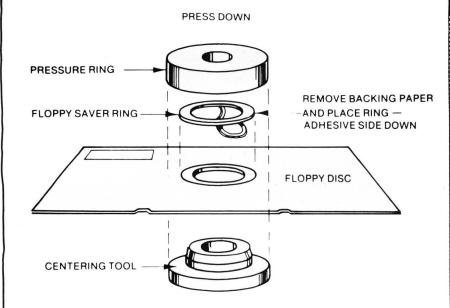
Computer Coin Games by Joe Weisbecker aids newcomers to the field of computers by simplifying the concepts of computer circuitry through games which can be played with a few pennies and full sized playing boards in the book. Enhanced by outrageous cartoons, teachers, students and self-learners of all ages will enjoy this 96 page softbound book. [10R] \$3.95.

### **How To Order**

Send order and payment to **Creative Computing**, P.O. Box 789-M, Morristown, NJ 07960. Add \$1.00 shipping and handling per order (foreign, \$2.50) N.J. residents add 5% sales tax. Visa, MasterCharge and American Express orders welcome. For faster service, call in your bank card order toll free to: 800-631-8112.(In NJ, call (201) 540-0445.)

# creative computing

SoftSide NOVEMBER 1980 21





### **FLOPPY SAVER PREVENTS:**

Computer drive's clamping hub from tearing disk's center hole.

Coating removal, scuffing and dimpling when the disk hits the rotating spindle.

Data loss caused by improper rotation of a floppy disk.

Any damage to Floppy Disk's center hole.

### FLOPPY SAVER KIT consists of:

Plastic centering tool and pressure ring. 25 7-mil mylar rings with paper protected adhesive backing.

**EASILY** installed on disks in seconds. Only one side needs the ring.

for 5 1/4" diskettes • Complete Kit \$14.95 • Refill \$7.95

### The Software Exchange

TO ORDER: CALL TOLL FREE 1-800-258-1790 (In NH call 673-5144)

# A 16K COMPUTER **OPPONENT** PROGRAM FOR THE APPLE II AND TRS-80

"MONTY TM plays Monopoly"\* is a computer opponent program designed to be used along with your Parker Brothers Monopoly game. You will need the board and all of the equipment that comes with the game to use this computer opponent program.

MONTY TM provides a new dimension in microcomputer software. You will come to know him as simply another player, a bright, entertaining guest who provides real excitement for many of your favorite board games

MONTY TM written in machine language, works with a 16K TRS-80 Level II or 16K Apple or Apple II plus. Cassette **\$24.95**. Diskette **\$27.95**.



The Software Exchange

6 South Street, Millord, NH 03055

TO ORDER TOLL FREE 1-800-258-1790 (In NH call 673-5144)



••







公

# **METEOR STORM**

Meteor Storm is for the 16K Level II S-80, any Atari, or any Apple with Applesoft.

by Roy Harper

You have been chosen as the best pilot for the job, only the job looks very bad indeed. You are to fly ahead of your mother ship and blast a path through a severe meteor storm.

This is also a paying proposition. You are given points (the monetary system is in points) for just staying alive by dodging all of the meteors. If you don't want to make your first million within your own lifetime, then just dodge. For each meteor you destroy you get 100 points. When the situation gets to be very dangerous, you can go into hyperspace. I must warn you to use this as few times as possible because you could come out of hyperspace right on top of a meteor, or be hopelessly lost in space. Within a short time, however, you will be navigating through the meteors with the best of them.

Now for the variable list. A\$ - Used for temporary storage of INKEY\$ and used all over.

E\$ - This is what your shot looks like.

G - This is the PRINT@ location of your shot. If it is zero, then you aren't shooting.

HP - High score (I could have used HS but I love to drive you crazy). HP\$ - The name of the high scorer.

I - Used for FOR-NEXT timer loops.

L - The location of your ship in video memory.

P - temporary storage for PEEK (14400).

PO - Your score.

S - PRINT@ location of the ship. S1, S2, S3 - PRINT@ location of debris.

S\$ - This is what your ship looks like.

S1\$, S2\$, S3\$ - What the debris looks like.

T - Used for FOR-NEXT timer loops.

Y\$ - Used to ask, "DO YOU WANT TO TRY ANOTHER MISSION?"

Now to explain myself a little

bit. First, the whole secret to this game is the screen's scrolling ability. When the screen is made to scroll, everything on it seems to go flying past. That is the way I made such a fast game with such a small amount of typing.

This, however, is the most useful technique I have found. You may have seen a table that has the keyboard memory on it. Actually, there is no real memory between location 14336 and 15359. It is a bunch of switches that were mapped into a place in memory. First, let's look closely at the row of 14400. If you hold down the ENTER key, the location 14400 will contain a 1. If you hold down the left arrow, it will contain a 32 (easy enough so far?). "But what is that in binary?" Give that man an "A," because when you hold down the ENTER key, it turns on the 1's bit, and when you hold down the left arrow key, it turns on the 32's bit, like this (00000001 for enter and 00100000 for the left arrow). Something very interesting is going on here. Each key will turn on one of the eight bits in that byte. Therefore, when PEEK location 14400 contains a 32, the left arrow is being held down (cheer, cheer, hooray!!). HOLD THE PHONE!! Something could go wrong! Just what could happen to it if the idiot at the keyboard was holding down the left arrow AND the enter key(00100001)? Then 14400 would contain 33 (Nuts, I knew it couldn't last). Never fear!! LEVEL II BASIC to the rescue!!! Do you remember the AND function? It is the one that just might solve our problem. You see the AND function works like this. When you have a 33 (00100000)

you get a 32 because in an AND function both of the bits in the input have to be on for the output bit to be on. Here is a table that explains what I just said.

This is called a truth table. The computer will AND one bit at a time and will take an on bit only when both bits in the AND are on. If you want to single out one key (in any of the PEEK values in keyboard "memory"), just AND with the value of that key (PEEK(14400)AND1 for enter, PEEK(14400)AND 128 for space bar, etc.). Now if you write out in your program . . .

IF PEEK(14400) and 32
PRINT "LEFT ARROW"
... and hold down the left arrow, it will PRINT the message, "LEFT ARROW". Why don't you need to say IF PEEK(14400) and 32 + 32? I personally don't know, but it works just fine for me.

[Editor's note: The reason is that first, the expression after the IF is evaluated; if the result is zero then everything after the expression is skipped and BASIC "drops through" to the next line. If the result is NOT zero (in the above case the result is 32) then BASIC will continue execution with the first statement following the expression.]

Now you know how to make your programs check to see if the user is holding down the left, right, up or down arrow, or any combination of the arrow keys. Use it in good health; after all, you just typed it in, and it is in your memory. You are encouraged to edit the daylights out of my program.

continued on next page

S-80 One Liner by Will Evans

The following ONE-LINER is called SPACE SLALOM. The object of the game is to survive for as long as possible, thus getting a higher score. To do this you must

avoid colliding with stars (represented by \*) and remain within the boundaries (represented by #) of the playing area. To avoid collision, use the two left/right arrowed keys which move your ship in the direction they designate.

### S-80 VERSION

- 100 CLS:INPUT"INSTRUCTIONS":A\$:IFLEFT\$(A\$.1)="Y"THENCLS:GOTO310
  - Line 110: Initialization. If you want to play again, this is where the program will GOTO.
- 110 RANDOM:CLS:DEFINTA-Z:P0=0:L=15390:S=30:G=0:S\$=CHR\$(135)+CHR\$(188)+CHR\$(139):E\$=CHR\$(133)
  - Line 120: This is where I make all those plus signs go up the screen. I put a meteor at a random position at the bottom of the screen and don't suppress the line feed. The computer then scrolls the entire screen upwards and makes it look like things are moving. Your score is printed in the upper-left corner. There is no penalty for flying over your score (except for a certain amount of difficulty in reading it).
- 120 PRINTEG, " ":: PRINTERND(62)+960, "+": PRINTEO, PO;
  - Line 130: Right here I find out which arrow keys you are HOLDING DOWN. If you are holding down the left arrow, the value at peek location 14400 will be 32. If the right arrow is pressed, the value will be 64. More on that later.
- 130 P=PEEK(14400):IFP=32L=L-1:S=S-1ELSEIFP=64L=L+1:S=S+1
  - Line 140: I keep you within limits right about here. Anywhere between 1 and 61 will do.
- 140 IFS<1S=1:L=L+1ELSEIFS>61S=61:L=L-1
  - Line 150: Once I know where you are, I should like to know if you've been hit. You are sitting at 3 places on the screen and if any of those spaces contain a meteor (ASC("+")=43) then you have been hit.
- 150 IFPEEK(L)=430RPEEK(L+1)=430RPEEK(L+2)=43THEN200
  Line 160: If you haven't been hit yet, then I will put you
  on the screen.
- 160 PRINTOS.S\$:
  - Line 170: When G=0, you aren't shooting. Therefore it would be nice to find out if you would like to shoot (nothing like having your guns fail you when a meteor is examining your nose hairs). If you have just hit the space bar, then the shot's position is right in front of you. If you hit the enter key (CHR\$(13)) instead of the space bar, you will be sent to the hyperspace routine.
- 170 IFG=0A\$=INKEY\$;IFA\$=" "THENG=S+65ELSEIFA\$=CHK\$(13)GOTO250ELS E190
- Line 180: This line takes care of the shooting. It moves the shot down to the next line and checks to see that it is still on the screen. If so, a check is made to see if a meteor has been hit. One PEEK finds where it is, the other checks to see if it skipped something (when the shot goes down and the screen scrolls up, it may try to skip one of those little buggers). If you did hit something, the program will go to the approriate explosion routine. If you pressed the ENTER key, it will go to the hyperspace routine. If you did none of the above, then it will put your shot back on the screen. If the shot has gone off the bottom of the screen, it will be reset to zero and the INKEY\$ buffer will be cleared (wasn't that a doozie of a line?).

- 180 G=G+64:IFG<1024IFPEEK(15360+G)>32GOSUB230ELSEIFPEEK(15296+G)>32GOSUB240:GOTO120ELSEA\$=INKEY\$:IFA\$=CHR\$(13)THEN250ELSEPRINT@G.E\$:ELSEG=0:A\$=INKEY\$
  - Line 190: This is the bottom of the loop. If you ain't dead yet, it will add one to your score and jump back to the top of the loop (line 120).
- 190 P0=P0+1:GOT0120
  - Line 200: This is your ship's explosion routine. It puts a white flash on top of your ship, sets up some variables, waits, and then erases the flash.
- 200 PRINT@S-1,STRING\$(5,191);;S1\$=LEFT\$(S\$,1);S2\$=HID\$(S\$,2,1);S
  3\$=RIGHT\$(S\$,1);S1=S:S2=S+1:S3=S+2:FORI=1T050:NEXT:PRINT@S-1,"
  ":
  - Line 210: First it erases the old debris, moves the pieces, makes certain that they are still on the screen and puts them on the screen again. After that it waits a liffy and does the whole thing over again.
- 210 PRINTES1," ";;PRINTES2," ";;PRINTES3," ";;S1=S1+63;S2=S2+64;S3=S3+65;IFS1<1023ANDS2<1023ANDS3<1023FRINTES1,S1\*;;PRINTES2,S2\*;;PRINTES3,S3\*;;FORI=1T050;NEXT;GDT0210
  - Line 220: Waits a couple of seconds and jumps to the "PLAY AGAIN?" routine.
- 220 FORT=1TG1000:NEXT:GOT0270
  - Line 230: If your shot hits a meteor, add 100 points to your score, clear the buffer, flash the screen, wait, erase it, and RETURN.
- 230 P0=P0+100:A\$=INKEY\$:PRINT@G-1,STRING\$(3,143);:FORT=1T030:NEX T:PRINT@G-1," ";:G=0:RETURN
  - Line 240: Just like 230 only your shot jumped over the meteor instead of landing on it.
- 240 P0=P0+100:A\$=INKEY\$:PRINT@G-65,STRING\$(3,143);:FORT=1T030:NE XT:PRINT@G-65," ";:G=0:RETURN
  - Line 250: The hyperspace routine. First it sets your shot to zero, then does a neat little trick: if the random number is 1 then it goes to the "HOPELESSLY LOST IN SPACE" routine; if it is between 2 and 10 then all is well (almost: you still might land on a meteor).
- 250 G=0:ONRND(10)G0T0290
  - Line 260: This is hyperspace. It will make between 1 and 75 meteors go flying up the screen (be careful when using hyperspace in any form). The extra PRINT makes things move a little faster. The T\$=INKEY\$ just clears the buffer. Then back to the top of the loop.
- 260 FORI=1TORND(75):PRINT@RND(62)+960,"+":PRINT:NEXT:T\$=INKEY\$:G 0T0120
  - Line 270: This is the endgame or "PLAY AGAIN?" routine. First it checks to see if your score is higher than the previous high score. If it is, then it jumps to line 360 otherwise it prints the high scorer and his score, then tells you what your score was.
- 270 IFPO>HPTHEN360ELSEPRINT@25,HP\$":";HF;:PRINT@458,"YOU EARNED" PO"POINTS ON THAT MISSION":

Line 280: Here you are asked if you want to play again.

Press ENTER if you do, or press "N" and ENTER if you don't. If you do, control goes to line 110 (the initializing line.

280 PRINT@523,;;;IMPUT"DO YOU WANT TO TRY ANOTHER MISSION"; Y\$; IFL EFT\$(Y\$,1)="N"THENENDELSE110

Lines 290 and 300: This is the hopelessly lost in space routine. The time you spend in hyperspace is a little longer so as to make you nervous (ain't I a stinker?). Next, I inform you that you are hopeless(ly lost).

290 FORI=1T0100:PRINT@RND(62)+960,"+":PRINT:NEXT
300 PRINT@396,"YOU ARE HOPELESSLY LOST IN SPACE":GOTO270

Lines 310 to 350: Instructions. First I try (perhaps in vain) to freak out the inquisitive little brat who wants instructions, then tell him the (in)correct way to play the game.

310 FORI=1T030:PRINT@RND(62)+960,"+":NEXT:PRINTTAB(23);"METEOR S TORM":PRINTTAB(23);"BY ROY HARPER"

320 PRINT:PRINT" YOUR MISSION IS TO BLAST A PATH THROUGH A SEVE RE METEOR

STORM. YOU ARE ABLE TO STEER LEFT AND RIGHT USING THE LEFT AND RIGHT ARROW KEYS. YOUR MISSION ALSO INCLUDES DESTROYING 330 PRINT"METEORS (100 PTS EACH!). LINE YOURSELF UP WITH A METE OR AND

PRESS THE SPACE BAR TO FIRE.

ANOTHER FEATURE OF YOUR SHIP IS ITS ABILITY TO GO INTO HYPER-SPACE. USE THE ENTER KEY TO DO THIS. A WORD OF CAUTION. BEING IN HYPERSPACE DOES NOT ADD OR":

340 PRINT" SUBTRACT FROM YOUR SCORE. IT MAY LAND YOU ON A METEO R, OR MORSE YET, YOU MAY BE HOPELESSLY LOST IN SPACE.

GOOD LUCK!!!

350 INPUT"PRESS ENTER TO BEGIN"; A\$: GOTO110

Line 360: This is the message for the slob who just beat your high score (after all, no one should be allowed to beat YOUR high score and live (heb, heb)).

360 HP=P0:CLS:PRINT0448,CHR\$(23);"YOU GOT THE HIGH SCORE OF"HP:I NPUT"ENTER YOUR NAME PLEASE";HP\$:CLS:GOTO280

370 '\*\* \* \* \* \* \* \* \* \* \* \* \*

380 'xx ROY HARPER x

400 'xx ROSEBURG OREGON xx

420 'xx x x x x x x x x x x x



### ATARI VERSION

Initialize, OPEN screen for input.

10 GRAPHICS 0:0PEN #1,4,0,"S:":SETCOLOR 2,0,0:DIM HP\$(19),S\$(3):S\$(1)=CHR\$(26):S \$(2)="U":S\$(3)=CHR\$(3):POKE 752,1

OPEN keyboard for input. If "Y" is pressed, print the instructions.

15 DIM METEOR\$(1):METEOR\$=CHR\$(20):OPEN #2,4,0,"K:":? "Instructions?";:GET #2,A:IF A=89 THEN 400

Otherwise, skip instructions.

16 GOTO 500

X is the position of the ship, SC is the score, and G is the missile's row (if there is a missile).

20 X=19:SC=0:G=0

D is zero at first. It is increased by one for every 1000 points earned. D is then used to control the color of space and the number of meteors.

30 D=INT(SC/1000):SETCOLOR 2,D,0:SETCOLO R 4,D,0:FOR I=0 TO D:POSITION RND(1)\*38, 23:? METEOR\$: NEXT I:?

Check for the presence of a meteor (CHR\$(20)) in any of the three positions where the ship is. If there is one, line 100 takes care of destroying you

40 POSITION X,0:FOR I=1 TO 3:GET #1,L:IF L=20 THEN POP :GOTO 190

Redraw ship since GET#1 may have erased part of it.

45 NEXT I:POSITION X.0:? S\$;

Add one to score and print it.

50 SC=SC+1:POSITION 5,0:? SC;:POSITION X ,0:? S\$;

Check for stick motion to the left (including diagonal motion). If possible, move ship left.

70 P=STICK(0):IF P>8 AND P<12 AND X>0 TH EN X=X-1

Check for motion to the right (as in line 70)

80 IF P>4 AND P<8 AND X<36 THEN X=X+1

If stick is pressed forward, so to the homerspace routine at line 200.

85 IF P=14 THEN 200

If trisser is pressed and if there is no missile then fire one.

87 IF STRIG(0)=0 AND G=0 THEN C=X+1:V=14:GOSUB 300

If a missile exists, undate its ro-

88 IF GOOD THEN GOSUB 300

Repeat cucle.

90 GOTO 30

Erase missile if there is one.

100 IF GOO THEN POSITION C.G-1:? " ";

Erase ship and compute locations for debris: L=left, C=center, R=risht.

105 POSITION X,0:? " ";:L=X:R=X+2:C=X+ 1:POSITION 5,0:? SC;

Ship explosion and explosion sounds (at line 700).

110 FOR Y=1 TO 22:L=L-1:IF L<0 THEN L=38

120 R=R+1:IF R>38 THEN R=0 130 POSITION L,Y:? CHR\$(26)::POSITION C, Y:? "U";:POSITION R,Y:? CHR\$(3)::GOSUB 7 00

150 POSITION L,Y:? " ";:POSITION C,Y:? " ";:POSITION C,Y:? " ";:POSITION R,Y:? " ";

DO NEAL I

Turn off sounds. If player's score is better than all previous players, set player's name.

170 FOR I=0 TO 3:SOUND I.0.0.0:NEXT I:IF SC>HP THEN 600

Print best score and name of elawer who sot it. Then erint current score.

180-POSITION 15.0:? HP\$;":";HP:POSITION 1.12:? "You earned ";SC;" roints on that mission";:POSITION 1.14:GOTO 480

That's all folks!

199 END

Humenseace routine. Deactivate missile and its sound, Increase loudness of seace noise.

continued on next page

299 G=0:SOUND 0,1,0,14:SOUND 1,0,0,0

Set brishtness of space to maximum thus creating the illusion that the meteors have some dark. Presare to fly amone 10-75 meteors on our voyage through hyperspace

210 SETCOLOR 2,D,14:SETCOLOR 4,D,14:FOR I=1 TO RND(0):\$56+9

Draw meteors. Return to normal space after restoring normal sounds and

220 POSITION RND(1)%38,23:7 METEOR\$ NEXT I:SETCOLOR 2,0,0:SETCOLOR 4,0,0:SOUND 0,1,0,6:GOTO 30

Missile handline routine. Erase old missile.

300 SOUND 1,25,4,U-U\*(U(0):U=U-1:IF G)1 THEN POSITION C.G-1:? "

Check for missile leaving bottom of screen.

305 G=G+1: IF G=24 THEN 340

See if position where missile will be redrawn contains a meteor

310 POSITION C.G:GET #1,L:POSITION C.G:? CHR\$CL); IF L=20 THEN 330

Also check previous row in case meteor was scrolled east missile.

315 POSITION C.G-1:GET #1,L:POSITION C.G -1:? CHR\*(L);:IF L=20 THEN G=G-1:GOTO 33

If missile has not hit a meteor. redraw the missile on the next lower

329 POSITION C.G:? CHR\$(124); RETURN

Missile has hit a meteor. Make appro-. priate sound.

330 FOR I=90 TO 0 STEP -5: SOUND 1, 1, 10, 1 4:NEXT I

Add 100 points to score. Erase center of meteor

331 SC=SC+190:POSITION C.G:? "0";:FOR I= 1 TO 10:NEXT I

Shrink meteor until it is sone.

332 POSITION C/G:? "o"; FOR I=1 TO 10:NE XT I:POSITION C/G:? "." 335 FOR I=1 TO 10:NEXT I:POSITION C.G:?

Rejoin our program "already in progress.

340 G=0: RETURN

Instructions

stick.";
440 ? " Another feature of your ship is

its ability to enter Humerseace. Press ":? "forward on the joystick"; 450 ? " to do this.":? "A word of cautio

being in Hyperspacedoes not add or su

btract from sour"
460 ? "score. It may even land you in a
":? "meteor!":? " One final note: for e ach 1000 Pointsyou score,";

470 ? " the same becomes more dif- ficul t.":POSITION 15,23:? "Good Luck!!!" 480 ? :? "Pull BACK on the joystick to p

Wait for player to tue on joystick

490 IF STICK(0)X >13 THEN 490

Make space black. Make blast-off sound and begin same

500 SETCOLOR 2,0,0 SETCOLOR 4,0,0 ? CHR\$ (125):SOUND 1,0,0,0:FOR I=255 TO 1 STEP -1:SOUND 0,1,0,6:NEXT 1:GOTO 20

Player has attained high score. Let player type his/her name for all to see

600 ? CHR\$(125);"YOU GOT THE HIGH SCORE OF":? SC;" POINTS.":? "ENTER YOUR NAME,P LEASE"; INPUT HP\$:HP=SC:GOTO 480

Sound of explosion when pager has been hit by a meteor

700 FOR I=0 TO 3:SOUND I,RMD(1)%255,2%I+ 2,14-Y%14/22:MEXT I:RETURM

### APPLE VERSION

James Garon and Mark Pelczarski

The one distinctive feature of the Apple Meteor Storm program is its use of text commands to produce low resolution graphics. The S-80 and Atari both have graphics symbols that can be put on a text screen. The Meteor Storm program uses the text screen for its motion by scrolling the entire display and only redrawing the ship at the top of the screen. This gives the effect of the ship moving at the meteors, when in actuality it's the opposite. The problem in converting the program to Apple was the discrete graphics and text modes. To use the scrolling, one would be confined using text characters as the only graphics ('x' as a meteor, for example).

After a bit of playing around, however, we discovered that you could trick the computer into thinking it's displaying low resolution graphics. The first step is to clear the screen and go into Lo-Res graphics mode (see line 110). When you set Lo-Res graphics, the text window is reduced to the bottom four lines. Hidden away in the Applesoft manual is a POKE command that lets you set the top of the test window wherever you want. Surprise! Poking that location with a zero (the top line on the screen) suddenly allows us to print anywhere - not just the bottom four lines. But anything printed above those four lines is still interpreted as a graphics character (actually two characters stacked on one another; a text character is

twice as tall as a Lo-Res graphics block). Furthermore, when the screen is scrolled, now the entire page moves up, graphics and all, instead of only the bottom four text lines.

The trick now is to discover what to print to get the graphics colors you desire. For that we turned to pages 15 and 17 of the Apple Reference manual (spiral bound version) where there are tables of all the ASCII characters and the color codes for Lo-Res graphic blocks. One text character will print two graphics characters. Working by the hex codes, if we wanted a light green block (\$C) on a pink block (\$B), you print the character \$BC, which in the ASCII table is a Normal '' (as opposed to Inverse or Flashing). It gets a little messy, but you can now see why a line of background characters (L\$) is set to CHR\$(34). 34 in hex is \$22, which gives two dark blue blocks. Each graphics shape was created the same way -deciding the colors needed and then finding the corresponding characters.

A-counts how many thousands of points the player has, controlling the meteor colors.

A\$-user answer

B-A mod 4 (meteor color)

B\$-one character of background color

E\$-character used for missile (the right bracket is a Shift-M)

F-flag that tells in which line the hit meteor is in.

G-row in which missile is

H-used in checking whether meteor is hit (each time two rows must be checked since the missile advances and the screen scrolls)

HP-high player score

HP\$-high player's name

I-loop index

L\$-one line of background characters M\$(0-3)-meteor characters; four variations, dependent on score.

P-paddle setting (-1,0,1)

P1-score

S-horizontal location of ship

S\$-ship characters

S1,S2,S3-locations for ship fragments after explosion

T-timing loop counter after meteor is hit

Y-vertical location of ship fragments after collision

Initialize background string and meteor characters.

90 L\$ = "": FOR I = 1 TO 40:L\$ =
 L\$ + CHR\$ (34): NEXT : FOR
 I = 0 TO 3: READ M\$(I): NEXT
: DATA @.H.D.X

100 TEXT: NORMAL: HOME: PRINT
"INSTRUCTIONS?"; GET A\$: IF
A\$ = "Y" THEN HOME: GOTO 3
10

Set Text-Graphics mode and initialization of other character-graphics.

110 HOME: GR: FOKE 34,0:P1 = 0 :S1 = 1:S = 20:G = 1:S\$ = "# 2#":E\$ = "]":B\$ = CHR\$ (34) :A = 0:B = 0

Clear screen to background.

115 INVERSE : FOR I = 1 TO 20: VTAB
I: PRINT L\$:: NEXT

Check if change in number of thousands of points.

120 IF A < > INT (P1 / 1000) THEN A = A + 1:B = B - 4 x (B > 2 ) + 1

Place meteors.

125 VTAB G: HTAB S1: PRINT B\$: NORMAL ; VTAB 21: HTAB 1: PRINT P1; ; INVERSE : FOR I = 0 TO INT (P1 / 1000): VTAB 20: HTAB 1 + INT ( RND (1) \* 39): PRINT M\$(B): NEXT

Check paddle.

130 F = INT (( POL (0) - 2) / 25 1):S = S + P

140 IF S < 1 THEN S = 1

145 IF S > 38 THEN S = 38

Check for collision.

150 IF SCRN(S - 1,2) < > 2 OR SCRN(S,2) < > 2 OR SCRN( S + 1,2) < > 2 THEN UTAB 2 4: PRINT : VTAB 20: PRINT L\$ :: GOTO 200

Print next row.

160 VTAB 24: PRINT : VTAB 20: PRINT L\$;: VTAB 1: HTAB S: PRINT S

Check for firing.

170 IF G = 1 AND PEEK ( - 16287 ) > 127 THEN G = 2:S1 = S + 1: GOTO 180

Check for hyperspace (keystroke).

171 IF PEEK ( - 16384) > 127 THEN 250

172 IF G = 1 THEN 190

Missile routine.

175 IF G > 19 THEN G = 1; GOTO 1

180 G = G + 1: IF SCRN( S1 - 1,G + G - 1) < > 2 THEN GOSUB 230: GOTO 120

182 VTAB G: HTAB S1: NORMAL : PRINT ES:: INVERSE

185 F = 0:H = G - 1: IF SCRN( S1 - 1,H + H - 1) < > 2 THEN G = H:F = 1: GOSUB 230

190 P1 = P1 + 1: GOTO 120

Collision.

200 VTAB 21: HTAB 1: NORMAL : PRINT P1;:Y = 1:S1 = S:S2 = S + 1: S3 = S + 2

210 INVERSE: VTAB Y: HTAB S1: PRINT B\$;: HTAB S2: PRINT B\$;: HTAB S3: PRINT B\$;: HTAB S3: PRINT B\$;:Y = Y + 1: IF Y < 20 THEN S1 = S1 - 1 + 39 \*\* (S1 < 2):S3 = S3 + 1 - 38 \*\* (S > 39): VTAB Y: HTAB S1 : PRINT "#";: HTAB S2: PRINT "2";: HTAB S3: PRINT "#";: FOR I = 1 TO 150: NEXT : GOTO 21

220 NORMAL : FOR I = 1 TO 1000: NEXT : GOTO 270

Meteor is hit.

230 P1 = P1 + 100: HTAB S1 - 1: VTAB
G: PRINT "333": FOR T = 1 TO
30: NEXT : HTAB S1 - 1: VTAB
G: PRINT CHR\$ (34); CHR\$ (3
4); CHR\$ (34): IF F = 1 THEN
VTAB G + 1: HTAB S1: PRINT
B\$

235 G = 1: RETURN

Hyperspace.

250 INVERSE : POKE - 16368,0:G =
1: FOR I = 1 TO 10 + RND (1
) \* 70: VTAB 24: PRINT : VTAB
20: HTAB 1: PRINT L\$: VTAB 2
0: HTAB 1 + INT ( RND (1) \*
40): PRINT M\$(B): NEXT : GOTO

End of game.

270 VTAB 22: IF P1 > HP THEN 360

275 HTAB 15; PRINT HP\$;":";HP: PRINT
"YOU EARNED ";P1;" POINTS ON
THAT MISSION"

280 PRINT "DO YOU WANT TO TRY AN OTHER MISSION?";; GET A\$; IF A\$ < > "N" THEN 110

285 TEXT : HOME : END

Instructions.

310 FOR I = 1 TO 35: VTAB 24: HTAB
1 + RND (1) \* 40: PRINT "O"
: NEXT : HTAB 13: PRINT "MET
EOR STORM": HTAB 13: PRINT "
BY ROY HARPER": PRINT "APPLE
TRANSLATION : GARON AND PEL
CZARSKI

320 PRINT : PRINT " YOUR MISSION
IS TO BLAST A PATH THROUGHA
SEVERE METEOR STORM, YOU A
RE ABLE TO STEER LEFT AND RI
GHT USING PADDLE ZERO, YOUR
MISSION ALSO INCLUDES DESTRO
YING METEORS (AT 100 POINT
S EACH!), LINE "

330 PRINT "YOURSELF UP WITH A ME
TEOR AND PRESS THE PADDLE-BU
TTON TO FIRE.": PRINT " ANOT
HER FEATURE OF YOUR SHIP IS
ITS": PRINT "ABILITY TO ENTE
R HYPERSPACE. PRESS ANY KEY
TO DO THIS. A WORD OF CAUTI
ON: WHILEBEING IN HYPERSPACE
DOES NOT ":

340 PRINT "ADD TO OR SUBTRACT F
ROM YOUR SCORE, IT MAY EVEN
LAND YOU ON A METEOR (IN N
HICH CASE -": PRINT "YOUR MI
SSION IS OVER!)": PRINT : HTAB
13: PRINT "GOOD LUCK!!!": PRINT
: FRINT

Note: this routine at the end of the instructions fools around with the width of the text window and scrolling. Poking 32 sets the left edge of the window, and poking 33 sets the width.

350 HTAB 8: PRINT "PRESS ANY KEY
TO BEGIN";: POKE - 16368,0
; GET A\$: FOR I = 1 TO 20: POKE
32,20 - I: POKE 33,2 \* I: PRINT
: PRINT : NEXT : FOR I = 1 TO
24: PRINT : NEXT : GOTO 110

360 NORMAL :HP = P1: HTAB 1: PRINT
"YOU GOT THE HIGH SCORE OF "
;HP: INPUT "ENTER YOUR NAME
PLEASE: ":HP\$: GOTO 280

# At HAYDEN, The Best Has Gotten Better.

Sargon, the program that came in first in the Creative Computing Microcomputer Chess Tournament, has become Sargon II. The game has been vastly improved and now has a faster response time. A new Level 0 has been incorporated for beginners. The board is easier to pre-set and there is now a Hint mode that provides suggestions from the computer. Sargon II took on the maxi-computers in the West Coast tournament and finished in the money! Shows more thinking power than you ever expected.

Sargon II 16K Level II Cassette \$29.95 (TRS-80) Sargon II 24K Cassette Machine Language \$29.95 (Apple) Sargon II 32K Disk \$34.95 (TRS-80) Sargon II 48K Disk Machine Language \$34.95 (Apple)

### The Software Exchange

6 South Street. Box 68. Milford. NH 03055 603-673-5144









TO ORDER TOLL-FREE (In NH call 673-5144) 1-800-258-1790



# GAME DESIGN

by Ron Potkin

### Ron Potkin also wrote our feature program for this issue. Kriegspiel.

The most important point to bear in mind when designing a computerized game, is that the computer is merely a tool. It should be as unobtrusive as possible: Do not try to introduce features that detract from the playing of the game. Making the game playable and absorbing is a must.

If you have a good idea for a game do not spoil it by not paying attention to detail. We can take it for granted that it will work satisfactorily and do all that you intended it to do, but will it appeal to anyone else? It's all a question of cosmetics.

Pay attention to rhythm - do everything you can to get rid of irritating delays. On the other hand, it may be that you must introduce timing delays - make sure they are the right length.

Try to keep the player's attention. Do all you can to keep processing to a minimum. If a particular routine causes a long delay, think about converting it to machine language, using the string packing technique. It takes time, but the final result is worth the effort.

Avoid scrolling the screen after every turn. It should be possible to keep the board or cards on the screen at all times and update it using the "PRINT @" function. Use a flashing routine so that the player can see what has happened.

If possible, use graphics rather than keyboard characters. The letters tend to strain the eyes after a time and are unrealistic. In "STUD POKER," graphics were used to indicate the suit. This was easier to follow then merely "JC.

Should sound be introduced? One needs to think about this carefully. Sometimes, particularly in arcade type games, sound is a must, but in others is it really desirable? In "KRIEGSPIEL" I decided that tanks should not fire at each other with laser beams, so I omitted it. I also felt that it

would distract the player. This is an example of putting the computer before the game.

Keep the input requirements simple. Don't ask the player to enter complicated angles to the nearest degree. After all, that's what computers are for. If I knew the answer, I would not have bought one!

Comments are another problem. Naturally, they are needed to insure that the player knows the rules and is corrected if he makes a mistake, but do not use them unless they are apt. They can be comical but - and this should be a cardinal rule of computer games do not talk down to the player or be rude. The first time it may be funny but he probably will not play it again. The trouble with comments that are included just to liven up the game is that they tend to be repetitive and therefore a large number of them are needed (60 to 80 is not unreasonable) so that they repeat at infrequent intervals. That will eat up a great deal of memory, so if you are not sure, they should be omitted.

Finally, play the game as often as you can and check the points above. Did you become bored? If you did then so will everyone else and sooner. Come back to it after a month. Does it still appeal to you? It does? That's good. Send it to our friends at "SOFTSIDE." Provided it is original they may be interested.

### S-80 PROGRAMMING HINT

If when typing in a long line the computer will not accept any more characters, enter as much as you can and then EDIT the line, type X, and continue typing. You should be able to insert about 15 more characters.

If you operate in Level II BASIC with an expansion interface and you wish to return to the MEMORY SIZE question, type: **SYSTEM** 

This is the exit used by the DOS BASIC 2 command.

> Joe Sewell Melbourne, Florida

# Preferred by computer professionals everywhere!

# The Green Screen

The BEST green screen available! Solid, thick green plastic with beveled edges. Don't confuse this with the thin film offered by other manufacturers. Ready to install, self bonding, gives dustproof seal, optically correct with no distortion, and shatterproof. Fits TRS-80 Model I

\$19.95



TO ORDER TOLL FREE 1-800-258-1790 (In NH call 673-5144)



The Saftware Exch

# SOFTSIDE'S DATA BASE

by Mark Pelczarski

S-80 translation by James Garon, Atari translation by Rich Bouchard

Part Three - Sorting

Now that you can put things into your data base, modify them, and get them back out, it's time to consider what can be done with information that's been stored. This month we'll add a sorting routine that will allow you to sort in ascending or descending order on any heading. Ascending order would be used for something like alphabetizing a list of names. Descending order would be used to list amounts from greatest to smallest, for example. Next month we'll add a search routine that will allow you to find an item or group of items quickly and easily, without needing to know record numbers.

The type of sorting routine that we chose is actually the brute force method. The technique is to simply go through the entire list and find the smallest item, put it in position one, find the next smallest, put it in position two, and so on. It's not the fastest sorting routine around, but in our case it does work better than some that would usually be faster. If there are N items in the list, only N-1 interchanges are made. The advantage this creates with our program is that an interchange (swapping the positions of two items) actually requires a switch of each pair of items across the record (names, addresses, phone numbers, etc., instead of just the name). Being rather time consuming, it's nice to minimize the number of swaps. Once again, in the future we'll have occasion to talk about much more elegant methods of sorting.

The actual routine itself is rather short. Two lines must be added in the main routine to present and accept the sort option. (In the Atari version, we've also added a couple of TRAP statements that will catch a blank input and not crash the program. We also had to dimension a temporary string variable, T\$, that will be used in the interchange process. This is

done in both the load and add routines, which is where the record length is calculated.) The first line of the routine checks if there is anything actually there to sort. Then in lines 7010 to 7050 the user is asked to choose the heading under which the sort should be performed (the choice is stored in J1). In lines 7060 to 7090 the user chooses ascending or descending order for the sort. A switch, A, is set to 1 for ascending, or 2 for descending.

The main loop of the sort routine goes from line 7100 to line 7180, and uses 'I' as a counter from position 0 in the array to the next to last (NI-1) position. Each time through this loop the smallest (or largest) item remaining will be selected and put in the Ith position. To do this, another variable T keeps track of the smallest item found at any given point. It starts out equal to I, since none of the other elements have been checked. Then the inner loop (7120-7145) compares the Tth element with each other element to the end of the list, changing T if it finds something smaller. Line 7122 just prints something on the screen for you to count while you wait (and can be removed). The numbers printed are the loop counters and should give you an idea of how the sort progresses. Line 7125 simply directs the program to the proper IF statement, depending on the value of A. Upon completion of the inner loop, T holds the index of the smallest or largest item. If this happens to be the Ith element, the interchange is skipped; otherwise the loop from 7150 to 7170 swaps the Ith and Tth records. T\$ is used as a temporary holding variable, which is necessary for interchanges. The last step is to set the save switch (SS) to zero, meaning a change in the file has been made since the last time it was saved.

Data Base Input

Dear SoftSide,

September's DEVELOPING DATA BASE is fantastic. The only problem I had was in predicting output appearance for

long strings. Changing line 4020 to

4020 PRINT H\$(J);: PRINT ":",: INPUT "";I\$(NI,J) gives an input format which matches the output format.

Frank Coker Valley Cottage, N.Y.

### APPLE LISTING

```
260 PRINT "(T) SORT"
370 IF A$ = "T" THEN GOSUB 7000
     : GOTO 200
6999 REM SORT SUBROUTINE V.1
7000 IF NI = -1 THEN GOSUB 90
     00: RETURN
7010 PRINT : FOR J = 0 TO NH
7020 PRINT "(";J + 1;") ";H$(J)
7030 NEXT J
7040 INPUT "SORT ON WHICH HEADIN
    G?";J1
7045 J1 = J1 - 1
7050 IF J1 < 0 OR J1 > NH THEN RETURN
7060 PRINT "(A) ASCENDING, OR (D
     ) DESCENDING": GET A$
7070 IF A$ = "A" THEN A = 1: GOTO
7080 IF A$ = "D" THEN A = 2: GOTO
    7100
7090 GOTO 7060
7100 FOR I = 0 TO NI - 1
7110 T = I
7120 FOR I1 = T + 1 TO NI
7122 PRINT I;" ";I1
7125 ON A GOTO 7130,7140
7130 IF I$(I1,J1) < I$(T,J1) THEN
    T = I1
7135 GOTO 7145
7140 IF I$(I1,J1) > I$(T,J1) THEN
     T = I1
7145 NEXT I1
7150 IF T = I THEN 7180
7155 FOR J = 0 TO NH
7160 T$ = I$(T,J):I$(T,J) = I$(I,J)
    J):I\$(I,J)=T\$
7170 NEXT J
7180 NEXT I
7200 SS = 0: RETURN
]
```

### ATARI LISTING

110 TEAP 110:PRINT "D(I) INITIALIZE A NE W DATA SET" 200 TRAP 200:RL=(NH+1)\*IL:FRINT "D(S) SA VE CUPRENT DATA" 260 PRINT "(T) SORT" 370 IF CHR#(A)="T" THEN GOSUB 7000:GOTO 1043 INPUT #1, IL:DIM T\$(NHXIL+IL) 4004 IF IL>0 THEN 4010 4005 PRINT "ENTER MAXIMUM ITEM LENGTH";; 4006 PRINT :PRINT "RECORD NUMBER ";NI+1: 4008 IF IL<1 THEN IL=0:GOTO 4005 4009 DIM T\$(NHXIL+IL) 6999 REM SORT SUBROUTINE V.1 7000 IF NI=-1 THEN GOSUB 9000:RETURN 7010 PRINT :FOR J=0 TO NH 7020 PRINT "(";J+1;")";H\$(J\*HL+1,J\*HL+HL 7040 ? :FRINT "SORT WHICH HEADING";:INFU T J1 7045 J1=J1-1

7050 IF J1<0 OR J1>NH THEN RETURN 7060 ? :PRINT "(A) ASCENDING, OR (D) DES CENDING":GET #2,A 7070 IF CHR\$(A)="A" THEN A=1:GOTO 7100 7080 IF CHR\$(A)="D" THEN A=2:GOTO 7100 7090 GOTO 7060 7100 FOR I=0 TO NI-1 7110 T=I 7120 FOR I1=T+1 TO MI 7122 PRINT I;" ";I1 7125 ON A GOTO 7130,7140 7130 IF I\$(I1\*RL+1+J1\*IL,I1\*RL+J1\*IL+IL) (I\$(TxRL+1+J1xIL,TxRL+J1xIL+IL) THEN T=I 1 7135 GOTO 7145 7140 IF I\$(I1\*RL+1+J1\*IL,I1\*RL+J1\*IL+IL) >If(TxRL+1+J1xIL,TxRL+J1xIL+IL) THEN T=I 1 7145 NEXT I1 7150 IF T=I THEN 7180 7160 T\$=I\$(T\*RL+1,T\*RL+RL);I\$(T\*RL+1,T\*R L+RL)=I\$(I\*RL+1,I\*RL+RL);I\$(I\*RL+1,I\*RL+ RL)=T\$ 7180 NEXT I 7200 SG=0:RETURN



# sersational software

### ADVANCED AIR TRAFFIC CONTROLLER

This real-time machine language program puts you in the chair of a busy air-traffic controller. 27 prop planes and jets are depending on you as they take off, land and fly over your air space. You give orders to turn, maintain a holding pattern, change altitude, approach and land at either of two airports.

Written by an air traffic controller, this realistic fast-paced simulation includes navigational beacons and the requirement that planes take off and land into the wind. The program's continuously variable skill level assures that you won't soon tire of this instructive and absorbing simulation.

In **Air Traffic Controller** you assume responsibility for the safe flow of air traffic within a 15 x 25 mile area up to 5,000 feet in altitude. During your shift as a controller in charge of this airspace 26 aircraft become active and under your control. Jets and prop planes have to be guided to and from the two airports, navigational beacons and ten entry/exit fixes. The aircraft enter the controller's airspace at various altitudes and headings whether or not you are ready.

Air Traffic Controller retains the basic realism of air traffic control. This program requires the same steady nerves under pressure and the same instant, almost instinctive, analyses of complex emergencies which are demanded of a professional air traffic controller. But "ATC" adds the excitement and well-defined goals of a game. This is just a simulation, and all passengers left in air traffic limbo by a panicked player will live to fly another day.

Air Traffic Controller is available for the 16K TRS-80, the Apple II, and Apple II plus on cassette for \$9.95

TO ORDER
TOLL-FREE
1-800-258-1790
(In NH call 673-5144)

### S-80 VERSION

260 PRINT "(T) SORT" 370 IF A\$ = "T" GOSUB 7000:GOTO 200 6999 REM SORT SUBROUTINE V.1 7000 IF NI = -1 GDSUB 9000: RETURN 7010 PRINT:FOR J=0 TO NH 7020 PRINT "("; J+1 ;")"; H\$(J) 7030 NEXT J 7040 INPUT "SORT ON WHICH HEADING"; J1 7045 J1 = J1-17050 IF J1<0 OR J1>NH RETURN 7060 PRINT "(A) ASCENDING OR (D) DESCENDING": GOSUB 60000 7070 IF A\$="A" THEN A=1:GOTO 7100 7080 IF A\$="D" THEN A=2:GOTO 7100 7090- GOTO 7060 7100 FOR I=0 TO NI-1 7110 T=I 7120 FOR I1=T+1 TO NI 7122 PRINT @960,I;I1; 7125 ON A GOTO 7130,7140 7130 IF I\$(I1,J1) < I\$(T,J1) THEN T=I1 7135 GOTO 7145 7140 IF I\$(I1,J1) > I\$(T,J1) THEN T=I1 7145 NEXT I1 7150 IF T=I THEN 7180 7155 FOR J=0 TO NH 7160 T\$ = I\$(T,J):I\$(T,J) = I\$(I,J):I\$(I,J) = T\$ 7170 NEXT J 7180 NEXT I 7200 SS=0:RETURN



# CROSSWORD PUZZLE

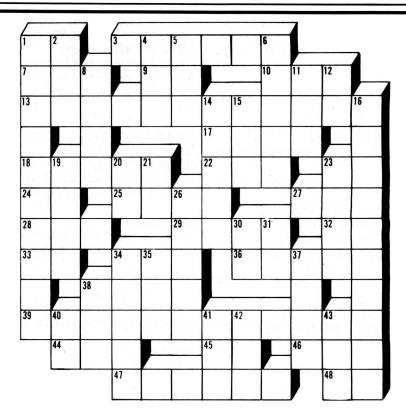
by James Garon

### **ACROSS**

- 1. Comes in handy more than once in ADVENTURELAND
- 3. There's one in moorhtab s'TNUOC EHT
- 7. A verb which is also a palindrome
  - 9. Soldier
- 10. BASIC function which always strives for a positive attitude
  - 13. Adventure # 4
- 17. If you find any in GHOST TOWN, you could try feeding them to the horse
- 18. He follows you around the PYRAMID OF DOOM
- 22. Three quarters of an object found in MYSTERY FUN HOUSE and perhaps in GHOST TOWN as well
- 23. When Alice is in the middle of an Adventure and must go to bed behind the mirror, she types: EMAG E--S
- 24. Caesar's penultimate Latin word
- 25. Not the best place to leave your computer overnight
- 27. Type of sail used in Caribbean Cruising (August '80 **SoftSide**)
- 28. The Atari and S-80 use this command to link a machine language subroutine to a BASIC program (Apple uses "CALL" for this purpose)
- 29. Slightly larger than a subatomic particle
  - 32. Found in the middle of snow
  - 33. Two-thirds of a color
  - 34. One of the creatures that



Solution to last months puzzle



lurk behind the fireplace in PYRAMID OF 8 DOWN

- 36. Found in one of the rooms of 13 ACROSS
  - 38. Type of package
- 39. One of 13 treasures hidden in GHOST TOWN
- 44. BASIC function which indicates how much memory is available
  - 45. Found in the middle of dust
  - 46. Before (poetic)
- 47. The software pirate may need a good one someday
- 48. There is one near a deep hole in ADVENTURELAND

### DOWN

- 1. These are the main theme of this month's puzzle
- 2. Versatile Atari BASIC instruction which can do at least 16 different things
  - 4. I (Latin)
- 5. If you can find some, it could be useful after your krad seog pmal in ADVENTURELAND
- 6. One method of identifying unknown substances in GHOST TOWN
- 8. Adventure # 8: PYRAMID
- 11. Bengal Tiger Soup (abbr.)
- 12. Found in the middle of isle
- 14. Adventure # 5 THE ----

- 15. Amalgamated Adventurers Society (abbr.)
  - 16. Went into greater detail
- 19. Adventure # 7: MYSTERY FUN H----
- 20. Nickname of fellow who left his lamp in the cave in ADVENTURELAND
  - 21. District Attorney (abbr.)
  - 23. Wine (Italian)
- 26. Where the \* GOLDEN FISH \* hang out in

### **ADVENTURELAND**

- 30. Two thirds of a constricting snake
- 31. Something Scott Adams is (abbr.)
- 34. Composer of tune ("Bolero") which had such a startling effect on Bo Derek in the movie 10
- 35. tnemdnema sthgir lauqe (abbr.)
- 37. The horse in GHOST TOWN acts like one
- 38. Atari command to undimension arrays
  - 40. THEN's companion
- 41. A difficult thing to do to your ticket into 19 DOWN
- 42. Discovering how to do this to the telegraphic key in GHOST TOWN is part of the challenge
- 43. Liquid laundry detergent having something in common with 35 down



# THE NATIONAL CONTROLL CONTROL CONTRO

# HAVE WE GOT A PROGRAM FOR YOU!

The new computers are showing off.

Over \$50 million worth of equipment in over 100,000 square feet of space, including the latest software and hardware for business, government, home and personal use. Everything the NCC show has and more will be on display, and you can buy it all right on the spot.

Computers costing \$150 to \$250,000, mini and micro computers, data- and word-processing equipment, telecommunications, office machines, peripheral equipment and services from leading names in the industry like IBM, Xerox, Radio Shack and Apple will all be there.

There'll be conferences on business uses of small to medium sized computers, and how to make purchasing evaluations.

There'll be robots, computerized video games, computer art and computer music.

Everyone from kids to people who earn their living with computers will have a great time at the largest computer show ever organized in each region.

Admission for adults is \$5. The public is invited, and no pre-registration is necessary.

Don't miss the computer show that mixes business with pleasure. Show up for the show.

### THE MID:ATLANTIC — COMPUTER — SHOW

### **WASHINGTON, D.C.**

D.C. ARMORY/STARPLEX THURSDAY-SUNDAY SEPTEMBER 18-21 11 A.M. TO 9 PM. THURS.-SAT. 11 A.M. TO 5 P.M. SUN.

# THE MID:WEST COMPUTER SHOW

### **CHICAGO**

McCORMICK PLACE THURSDAY-SUNDAY OCTOBER 16-19 11 A.M. TO 9 P.M. THURS.-SAT. 11 A.M. TO 5 P.M. SUN.

Produced by National Computer Shows, 824 Boylston Street, Chestnut Hill, MA 02167 Telephone (617) 739-2000.

### Please send me:

### THE NORTHEAST COMPUTER SHOW

### BOSTON

HYNES AUDITORIUM PRUDENTIAL CENTER THURSDAY-SUNDAY NOVEMBER 20-23 11 A.M. TO 9 P.M. THURS.-SAT. 11 A.M. TO 5 P.M. SUN.

<b></b>			osed the proper amount of \$ conference program.
			☐ Exhibitor rental information
lease print	Name		
	Address		
	City	State	Z)p

# KRIEGSPIEL

by Ron Potkin
This program is for a 16K S-80

### SOLDIER! PICK UP YOUR MUSKET!

About three years ago I bought several boxes of those small one-inch high plastic soldiers. They represented the French and British from the Battle of Waterloo. In all there must have been 400-500 pieces. The next three months were spent painting the detail on each piece using a magnifying glass, but after the first 100 I regret that my enthusiasm began to wane. There is no doubt that the sight of several hundred warriors lined up for battle is very appealing but I felt there had to be an easier way.

All this occurred about 12 months before the "Birth of the Byte." I had played several commercial wargames and although they were very interesting, there was a lack of realism because I felt that a General should be allowed to concentrate on the battle and not be tied down to rolling dice and consulting charts. The TRS-80 has changed all that. Think of the advantages:

It determines when conflict should occur and the nature of the conflict.

It rolls the dice and resolves all combat between opposing sides.

It is an impartial referee.

It will not tolerate heavy breathing or that gasp of relief that moves a complete armor division across the Mediterranean.

Real hidden movement is possible. No longer does one need to write down on a piece of paper the current location of each hidden piece.

It was with these points in mind that I wrote "KRIEGSPIEL."

While designing the game. I had to consider:

The minimum size of hex. The shape of each piece.

The necessity to be able to distinguish pieces on each side. Each must be oriented left or right so squares and oblongs are out.

Keyboard characters are



unrealistic. When playing, one should be totally involved and feel as though the battle is really happening: I am afraid the letter "A" for army does not turn me on.

I finally determined that four bytes were required to build up a neat shape and meet all my requirements. After allowing for a line of messages and spaces between the pieces. I had a board of about 120 hex. In "KREIGSPIEL II," I have adopted a different approach so that it is possible to have 500 hex.

I think you will enjoy the game. My son Leigh, and I have played it many times and have developed our own personal strategies. Invariably, one scenario becomes particularly interesting and we play it over and over

"KRIEGSPIEL II" is a further development of this game with more pieces, minefields, weather, recruiting, a larger board and other features, but the same basic strategies apply.

I am not going to give any advice on tactics other than to urge you to study the table of odds very carefully before you attack.

Before getting involved in the detailed programming, you should understand the overall operation of the program. There are four arrays which control all movement and attack these are:

- 1. Video screen Run the program and put the hex board on the screen. Each hex is numbered according to its first "print 0" position. The top left-hand hex is number 4. The next is number 12 and so on up to 60 in steps of 8. The second line runs from 64 to 120. Note that alternate rows are offset by four so that the hexes fit together. The same format continues down to hex number 956 leaving the bottom line for messages. Let's look at a section of the screen using hex number 400 as an example (Figure 1). Now deduct 400 from every number to arrive at the offsets (Figure 2). If we know the direction. These enable us to move a piece from one hex to another. We could calculate them but it is faster to use "on-direction-goto" (Line 21500). As an alternative a table of values could be used.
- 2. Piece table "PC" This is a 32 by 6 array and contains details of the 16 pieces on each side. The first column is the current hex number position on the screen. The second contains the type of piece tank, infantry, engineer or capital. The other four columns

contain combat pointers which will be described later. When a piece is eliminated, column 1 is set to zero.

- 3. The board "BO" This is a 16 by 16 array, including the zero index and is an internal representation of the map. Each indexed position is equal to one hex on the screen. Each vacant position on the screen is set to zero on the board. An occupied position contains the index of that piece in the piece table. Positions occupied by mountains contain -1, -2, or -3 according to the type of mountain.
- 4. Characters "PC\$" This is a 7 by 4 character string holding the shapes to be printed on the screen. The correct character is obtained by means of its index in the second column of the piece table.

It will be apparent from figure 3 that, using the information in each of the arrays, we can easily move from one table to another. There is one missing link: This is the conversion from the hex number to the board coordinates which is carried out in line 2100:

Y1 = INT(P/64)

#### $X1 = (P-64 \cdot Y1)/4$

(Where "P" is the hex number)

Much of the program is concerned with the manipulation of these arrays. It is in motion by putting the initial hex position of each piece in each array and then running through the piece table prompting for a decision on each piece in turn. Assuming the piece is on hex 400 (Figure 1) and you type direction 6, the program calculates the board coordinates, checks that hex 352 is vacant and, if it is, moves the piece. It now checks the six hexes surrounding the new hex to see whether it is next to an opponent. One side has indices 1 to 16; the other 17 to 32: So if piece 12 (less than 17) is next to piece 24 (greater than 16), an attack takes place and any further movement ceases.

The following is an outline of the movement sequence:

- 1. Line 200 controls the whole game. At the end of a player's turn, the program returns here and changes sides.
- 2. Turns are determined by "5" in line 1000 which sets the variable 1, to either 1 or 17 indicating the index of the first piece to be moved.
  - 3. Gets the hex number FL, the

number of moves "MV," and the character "FL\$." (lines 1010, 1020)

- 4. Prompt for a decision by flickering "FL\$" and "MV." (line 1030)
- 5. If the input is a number, check if valid and either move the piece or continue prompting. (lines 1050 -1210)
- 6. Checks during movement (line 1065) for the winning condition.
- 7. Line 1075 checks "river crossing." If this is true, an extra movement factor is deducted.
- 8. Line 1182 checks one hex in every direction using "Search," looking for an opponent.
- 9. Intermingled in the coding is the "Hold routine. Follow this through watching the variables "HD," "K1," and "HL" in lines 1000, 1010, 1017/8, 1047/8, and 1218.
- 10. The "C," "S," and "F" commands are easier to follow, but note that "C" jumps immediately to line 1300, whereas "F" carries out a full check of pieces that have not been prompted to check for posible attacks. Since this involves checking six hexes for every piece, it is a slow process and therefore, if it can be seen that no pieces are adjacent, it is better to use "C."

Let us take stock of what we have when we finally reach line 1300 - the start of the attack sequence:

- 1. The board, video, and piece table have been updated in respect to all movement.
- 2. Mountains will have been adjusted on the board and video when they have been eaten away by the engineer.
- 3. Columns 3, 4, 5, and 6 of the piece table contain information regarding attacks. Note that if column 4 is set to one that attack will be automatic and requires no prompting. If it is greater than 1, then a decision is required by the player.

**COMBAT SEQUENCE** 

Lines 1305 to 1500 are a prompting routine and settle all attacks. Note that the use of the flag "22" -This is set to one if an attack is found. If it is zero at line 1550, it means there are no attacks and the combat sequence is finished.

Lines 1600 to 1745 are more complex. They are concerned with determining which pieces are involved in each individual combat, whether the defender has support; whether the attack is across the river; and finally selecting a random result from the attack table.

A defender table "DR," is set up. This holds details of each defender as it is found in the piece table (line 1620). The attacker is put in the attacker's table "Q" (lines 1680 -1690). We now go through the rest of the piece table searching for any other pieces attacking the same defender. These are added to the "Q" table. As each is added, the attack factor "AT" is increased (and increased again if the attacker is a tank), the river crossing flag is "and" ED with "DR(3)" and column 3 of the piece table negated so that that piece cannot be involved in another attack.

Lines 1700 - 1710 calculate the defender's factors and go to the subroutine at 4000/4200 to check for support.

Lines 1720 - 1740 calculate the attack ratio and find the appropriate column in the attack table from which it selects a random result. If you are like me, you probably find typing the rules is drudgery, so if you want to see the attack table, look at lines 20162 - 20167. Now read through lines 40192 - 40415 which tell you the outcome for each value in the table.

Note the use of the flag "RV," which indicates whether the attack is across the river. The rules state that the defense factor is doubled unless the defender is also being attacked on the same side, of the river. Put simply, this means that if the river flags of all attackers (column 6 of the piece table) are set, then the attack is across the river. If any flag is not set then all others are nullified and the defense is not doubled. This result is very easily obtained by using the "And" instruction and what at first appears extremely complex is resolved in a single instruction!



continued on next page

continued from previous page

Lines 1750 to 2500 carry out the results of the combat result "R" as follows:

#### 1. Exchange:

The defender is automatically eliminated (line 24000), but a test must be made to check how many factors the attacker had (line 1706/7). If they were less or equal to the defender's, then elimination is automatic. Otherwise the attacker is prompted for the pieces to be eliminated.

#### 2. Attacker Eliminated:

This is automatic and all attackers are eliminated using the routine at line 25000.

#### 3. Defender Eliminated:

This is automatic and the defender is eliminated using the routine at line 24000.

#### 4. Defender Retreats:

The player is prompted for the direction of retreat and a check is made for legality. If there is no retreat then an "E" is typed and the piece is eliminated. The variable "RD" is a count of the number of hexes moved. Remember that the defender is now allowed to move next to an opponent.

#### Attacker Retreats:

This is essentially the same as "Defender Retreats" except, of course, that all attackers must retreat.

The program now returns to line 1600 to look for further combat. Exit back to the main routine via the return in line 1610.

The following is a list of the variables used in the program:

direction indicator.
input from keyboard.
defender support factors.
attack ratio
piece in adjacent hex
attack factors.
"AT" plus 50%.
temporary variable.
temporary keyboard
input
piece index in adjacent
hex
used during initialization.
internal board.
used in calculating attack
result.
temporary variable.
defender's factors

(including support).

defender pointers.

defender's factors.

"DR"

"DT"

36

"EX"	used in exchange to	"RT"	attack result.
	ensure that enough	"RV"	river crossing flag.
ACCURATION OF THE PARTY OF	attackers are removed.	"S"	whose turn is it?
"F2"	attack flag.	"SD"	random number seed.
"F3"	flag used when looking	"SE"	holds "SD." This is
	for support.		necessary since the
"FL"	current hex number.		number of mountains
"FL\$"	current piece character.		requested could upset the
"HA"	pointer to current		shape of the river. The
	attacker when looking		river can't be placed first
	for defenders in combat		because it would be
	sequence.		destroyed by the
"HB"	maintains count of		mountains.
	attackers in table "Q."	"SR"	used to create river.
"HC"	temporary count.	"TB"	table of attack outcomes.
"HD"	"hold" variable.	"X"	coordinates to river
"HL"	"hold" variable.		graphics to check for
"HX\$"	hex board request.		river.
"I"	index to piece being	"X1"	hex number to board
44.3279774644	moved.		coordinates.
"J"	temporary variable.	"X2"	save "X1."
"K"	temporary variable.	"Y"	see "X."
"K1"	"hold" variable.	"Y1"	see "Y1."
"KP"	used to save pointer.	"Y2"	see "X2."
"LN"	used to create river.	"Z"	hex offset.
"MS"	used for prompt	"ZZ"	attack flag.
	messages.	I hop	e you will enjoy this
"MT"	number of mountains.		and, maybe, with the help
"MV"	moves left.		explanation, find ways to
"P"	new hex number.		e it. I adopted most of the
"PC"	piece table.		this game in "Kriegspiel
"PC\$"	piece characters.		the programming methods
"Q"	table of attackers.	changed	l in several instances. For
"R1"	used in random number		e, I found that many
	generator.		s (particularly "search" and
"R1\$"	hex board.		rossing") could be
"R2\$"	hex board.		ed by using tables of data.
"R3\$"	hex board.		ly the best change I made
"R3"	used in random number		r was to surround the
	generator.		with a boarder of 99s. This
"R4\$"	hex board.		simplified checking for
"RD"	retreat count.		ent off the edge of the
"RN"	random number.	la a a a d	one on the edge of the



SoftSide NOVEMBER 1980

```
1350 GOSUB21500
1370 GOSUB22000
      PRINTE207,"x
                             KRTECSPTEL
                                                                   1380 IFF2=0G0T01330
     :PRINT@271."* A HARGAME FOR THO PLAYERS
                                                X"
                                                                   1500 NEXTI
                          BY RON POTKIN
     :PRINT9335."x
                                                WII
                                                                   1550 IFZZ=ORETURN
      1600 AT=0:HA=S:HE=0
3 CLEAR280: DEFINTA-Q.T-Z: RANDOM
                                                                   1610 IFFC(HA,3)<=0THENHA=HA+1:IFHA>(S+14)THENRETURNELSEGOTO1610
5 DIMPC(32,6),TB(6,11),BD(15,15)
                                                                  1620 DR(1)=PC(HA,3):DR(2)=PC(HA,5):DR(3)=PC(HA,6)
6 GOSUB20000:CLS
                                                                   1630 GOSUB1680
10 INPUT"DO YOU WANT THE RULES"; B$: IFLEFT$(B$,1)="Y"THENGOSUB400
                                                                   1640 HA=HA+1:IFHA>(S+14)THEN1700
                                                                   1650 IFPC(HA,3) OR(1) THEN1640
13 INPUT"DO YOU HANT A HEX BOARD":HX$:IFHX$="Y"THENRV$="N"
                                                                   1AAN COSURTARN
14 PRINT"SET YOUR SCENARIO": INPUT"HOW MANY MOUNTAINS (0T025)"; HT
                                                                   1670 GOTO1640
:IFHX$="N"THENINPUT"DO YOU WANT A RIVER";RV$
                                                                  1680 HE=HE+1:Q(HE,1)=FC(HA,1):Q(HE,2)=HA:
16 IF(MT>0)OR(RV$<"N")THENINPUT"ENTER THE SCENARIO NUMBER";SD:S
                                                                   AT=AT+1:DR(3)=DR(3)ANDFC(HA,6):PC(HA,3)=-FC(HA,3)
D=SDx.528416:SF=SD
                                                                  1685 IF(PC(HA.2)=2)OR(PC(HA.2)=5)THENAT=AT+1
100 CLS:GOSUB20450:S=17:IFRND(2)=1S=1
                                                                   1690 RETURN
200 GOSUB1000:S=18-S:GOTO200
                                                                   1700 DT=1
1000 A$=INKEY$:A$="":PRINT@960,"1.. MOVE SEQUENCE";:I=S:HD=0:HL=
                                                                  1710 IF(PC(DR(2),2)=2)OR(PC(DR(2),2)=5) THEN DT=DT+1
                                                                   1712 GOSUB4000
1005 FORK1=1T032:PC(K1,3)=0:PC(K1,4)=0:NEXTK1
                                                                   1715 IFDR(3) O THEN DT=DT+DT
1010 HV=3-2x(I<(S+7)):K1=ABS(PC(I,1)):IFPC(I,1)=0THEN1200
                                                                  1720 AX=INT(AT+.5*AT):IFAX>(DT+AD) THEN AF=INT(AX/(DT+AD)):DF=1:
1017 IFHL=0THEN1020
                                                                  CL=AF+5:GOTO 1740
1018 IFPC(I,1)>0THEN1200ELSEFC(I,1)=-PC(I,1):HD=HD-1
                                                                  1730 DF=INT((DT+AD)/AX):AF=1:CL=7-DF
1020 IFPC(I,3) <> 0 THEN 1200ELSEFL=PC(I,1);FL$=PC$(PC(I,2))
                                                                   1740 IFAF>6 THEN RT=1ELSEIFDF>6 THEN RT=-1ELSERT=TB(RND(6),CL)
1022 IFAS="F" THEN 1182
                                                                   1745 PRINT@980, "ATTACKER"; AX; "DEFENDER"; DT+AD;
1025 MS$=STR$(MV)
                                                                  1750 IFRT 0 THEN 1900
1028 PRINT@980,"";;IFI=STHENPRINT"ENGINEER";ELSEIFI<(S+7)THENPRI
                                                                  1755 PRINT" EXCHANGE":
NT"TANK"; ELSEPRINT"INFANTRY";
                                                                  1770 GOSUE 24000
1029 PRINTSTR$(I);:R4=I-10*INT(I/10):IF(I>10)AND(I<21)THENPRINT"
                                                                  1780 HA=1
TH"; ELSEIFR4=1THENPRINT"ST"; ELSEIFR4=2THENPRINT"ND"; ELSEIFR4=3TH
                                                                  1785 IFHE=1 THEN GOSUB 25000:GOTO 1900
EMPRINT"RD"; ELSEPRINT"TH";
                                                                   1786 K=0:FORHA=1TOHB:K=K+1:IF(PC(Q(HA.2).2)=2)OR(PC(Q(HA.2).2)=5.
1030 GOSUB 23000
1040 IFA$="S" THEN 1182
                                                                  1787 NEXTHA: IFK <= DTTHENFORHA=1TOHB: GOSUB25000: NEXTHA: GOTO1900
1045 IFA$="F" THENFORK=STOS+14:PC(K,1)=ABS(PC(K,1)):NEXTK:HL=0:H
                                                                   1790 HA=1:EX=DT:CT=HB
D=0:GOTO 1182
                                                                   1795 IFQ(HA,1)=0THEN1880
1047 IFA$="H"THENIFK1 >PC(I,1)THEN1030ELSEIF(PC(I,1)>0)THENPC(I,
                                                                   1800 MS$="EL";FL=FC(Q(HA,2),1);FL$=PC$(PC(Q(HA,2),2))
1)=-PC(I,1):HD=HD+1:GOT01200
                                                                   1810 GOSUB 23000
1048 IFA$="C" THEN FORK=STOS+14:PC(K,1)=ABS(PC(K,1)):NEXTK:HL=0:
                                                                  1820 IFA$="E" THEN 1850
HD=0:PRINT@980,STRING$(12," ");:GOTO1300
                                                                   1830 IFA$="N" THEN 1880
1050 A=VAL(A$):IF(A<1)OR(A>7) THEN 1030
                                                                  1840 GOTO 1810
1060 GOSUB 21500
                                                                   1850 GOSUB 25000
1065 IF((S=17)AND(P=200))OR((S=1)AND(P=820))THEN30000
                                                                  1860 Q(HA,1)=0
1067 X2=X1:Y2=Y1:GOSUB 31075:Y1=Y2:X1=X2:IFAJ<>-2THEN1070ELSE
                                                                  1865 CT=CT-1:IFCT=0 THEN 1900
IFRVTHENPRINT@1000, "MOUNTAIN ACROSS RIVER"; :FORK=1T01000:NEXTK:P
                                                                  1870 IFEX<=0 THEN 1900
RINT@1000,STRING$(22," ");:GOTO 1030
                                                                  1880 HA=HA+1: IFHA< (HB+1) THEN 1795
1068 MV=1:BD(Y1,X1)=BD(Y1,X1)+1:IFBD(Y1,X1)<>OTHENPRINTEP,MT$(-B
                                                                  1890 IFEX>0 THEN 1790
D(Y1,X1));;GOTO1182ELSEGOSUB21010;IFY>1THENRESET(X+2,Y-2);RESET(
                                                                  1900 '
X+5,Y-2)
                                                                   1910 IFABS(RT) $\ightarrow$1 THEN 2000
1069 PRINTOP,"
                 ";:RESET(X+2,Y+2):RESET(X+5,Y+2):GOTO 1182
                                                                  1920 IFRT=-1 THEN PRINT"ATTACKER ELIMINATED"; ELSEGOTO 1950
1070 IFAJO THEN 1030
                                                                   1930 FORHA=1TOHB:GOSUB 25000:NEXT
1075 IFMV=1ANDRVTHEN1030ELSEMV=MV+(RV=1)
                                                                   1940 GOTO 2000
1170 PRINTEFL,"
                  ";:PRINT@P,FL$;
                                                                   1950 PRINT"DEFENDER ELIMINATED";
1175 GOSUB 21000
                                                                   1960 GOSUB 24000
1180 PC(I,1)=P:BD(Y1,X1)=I:P=FL:GOSUB21000:BD(Y1,X1)=0:FL=FL+Z
                                                                   2000 IFRT=2 THEN PRINT"DEFENDER RETREATS 2"; ELSEGOTO 2100
1182 FORA=1T06:GOSUB21500:GOSUB22000:NEXTA
                                                                   2005 RD=1
1189 IFA$="S"ORA$="F"THEN1200
                                                                   2010 MS$="RT":FL=PC(DR(2),1):FL$=PC$(PC(DR(2),2))
1190 MV=MV-1:IFMVTHEN1020
                                                                   2020 GOSUB 23000
1200 PRINT@980,STRING$(15," ");;I=I+1:IFI<(S+15) THEN 1010
                                                                   2030 IFA$="E" THEN GOSUB 24000:GOTO 2100
                                                                   2035 A=VAL(A$):IF(A<1)OR(A>7) THEN 2020
1210 IFHD>OTHENHL=1:I=S:GOTO1010
                                                                   2040 GOSUB 21500: IFAJO THEN 2020
1300 PRINT@960,"2.COMBAT SEQUENCE";STRING$(45," ");
                                                                   2045 KP=FL:FL=P:A=1
1305 ZZ=0
                                                                   2050 GOSUB 21500: IFAJKO THEN 2070
1310 FORI=STOS+14
                                                                   2055 IFP=KP THEN 2070
1315 IF(PC(I,3)=0)THEN1500
                                                                   2060 IF((S=17)AND(AJ>3)AND(AJ<7))OR((S=1)AND(AJ<4)AND(AJ>0))THEN
1318 ZZ=1
1320 IF(PC(I,4)=1)THEN1500ELSEFL=PC(I,1);FL$=PC$(PC(I,2))
                                                                   FI =KP:GOTO2020
                                                                   2070 A=A+1:IFA<7 THEN 2050
1325 MS$="AT"
                                                                   2075 P=FL:FL=KP:PRINT@FL,"
                                                                                                 ";;PRINT@P,FL$;;DR(1)=P;PC(DR(2),1
1330 GOSUB23000
                                                                   )=P;G8SUB 21000:BD(Y1,X1)=DR(2):P=FL:GOSUB 21000:BD(Y1,X1)=0
1340 A=VAL(A$):IFA=(A<1)OR(A>7)THEN1330
                                                                                                             continued on next page
```

SoftSide NOVEMBER 1980

```
continued from previous page
                                                                   20350 A$=CHR$(166);B$=CHR$(153);
2080 RD=RD+1: IFRD=2 THEN 2010
                                                                        MT$(1)=A$+CHR$(162)+CHR$(145)+B$;
2100 IFRT=-2 THEN PRINT"ATTACKER RETREATS 2"; ELSEGOTO 2500
                                                                        MT$(7)=A$+A$+E$+E$:
2110 FORHA=1TOHB
                                                                        MT$(3)=A$+CHR$(174)+CHR$(157)+B$
2115 RD=1
                                                                   20355 RETURN
2120 MS$="RT":FL=PC(Q(HA,2),1):FL$=PC$(PC(Q(HA,2),2))
                                                                   20450 IFHX$="Y"THENE1$="
                                                                                               ":B2$=CHR$(153)+CHR$(140)+CHR$(140)+
2130 GOSUB 23000
                                                                   CHR$(166):R1$=B1$+B2$:R2$=B2$+B1$:R4$="":R3$="":FORI=1T08:R3$=R3
2140 IFA$="E" THEN GOSUB 25000:GOTO 2195
                                                                   $+R1$:R4$=R4$+R2$:NEXTI
2145 A=VAL(A$):IF(A<1)OR(A>7) THEN 2130
                                                                   20500 IFHX$="Y"THENFORI=0T0832STEP128:PRINT@I,R4$;:PRINT@I+64,R3
2150 GOSUB 21500
                                                                   $;:NEXT:FRINT@896,R4$;
2155 IFAJO THEN 2130
                                                                   20520 FORI=1T032:PRINT@PC(I,1),PC$(PC(I,2));:NEXT
2160 KP=FL:FL=P:A=1
                                                                   20525 IFMT<1THEN20580ELSEFORK=1TOMT
2165 GOSUB 21500:IFAJK0 THEN 2185
                                                                   20530 SD=SD+.528416;R3=15;GOSUB32000;X=RN;R3=14;GOSUB32000;Y=RN
2170 IFP=KP THEN 2185
                                                                   20532 IF(XAND1)=(YAND1)THENX=X+1:IFX>15THENX=X-2
2175 IF(S=17)AND((AJ=2)OR(AJ=3)OR(AJ=1))THENFL=KP:GOTO2130
                                                                   20535 P=64*Y+4*X
2180 IF(S=1)AND((AJ=4)OR(AJ=5)OR(AJ=6))THENFL=KP:GOTO2130
                                                                   20537 FL=F::A=1
2185 A=A+1:IFA<7THEN2165
                                                                   20538 GOSUB21500:IFAJ=0THEN20540ELSEA=A+1:IFA>6THEN20530ELSE2053
2190 P=FL;FL=KP:PRINT@FL."
                              ";:PRINTOP,FL$;:Q(HA,1)=P:PC(Q(HA.
2),1)=P:GOSUB 21000:ED(Y1,X1)=Q(HA,2):P=FL:GOSUB 21000:BD(Y1,X1)
                                                                   20540 GOSUE21000:R3=3:GOSUE32000:BD(Y1,X1)=-RN:PRINT@P,MT$(-BD(Y
                                                                   1.X1)):
2192 RD=RD+1:IFRD=2 THEN 2120
                                                                   20550 IFY>1 THEN SET(X+2,Y-2):SET(X+5,Y-2)
2195 NEXT HA
                                                                   20560 SET(X+2,Y+2):SET(X+5,Y+2):GOSUB33000
2500 FORK=1T0500:NEXTK:PRINT@980,STRING$(42," ");:GOTO 1600
4000 'CHECK FOR DEFENDER SUPPORT
                                                                   20580 IFRV$="N"THEN20600ELSESD=SE:SR=64::SET(SR.0):SR=SR+1:LN=1
4010 AD=0:FORE=1TOHB:FL=Q(B,1)
                                                                   20583 R3=10:G0SUB32000:B1=RN+2:G0SUB32000:B2=RN+2
4020 FORA=1T06:GOSUB21500
                                                                   20585 FORK=0T014
4940 IF(AJK=0)OR(AJ=7)OR((S=17)AND(AJ>3))OR((S=1)AND(AJK4))THEN4
                                                                   20586 IFSR>110THENRV=2ELSEIFSR<20THENRV=1ELSER3=2:GOSUB32000:RV=
                                                                   20590 IF(SRAND1)=1THENGOSUB26000ELSEGOSUB26500
4055 IFFC(B1.3)=1THEN4200
4060 F3=0:FORI=STOS+14
                                                                   20595 NEXT K
4070 F3=0:FORI=STOS+14:F3=F3-(ABS(PC(I,3))=P)
                                                                   20600 RETURN
4075 NEXTT
                                                                   21000 Y1=INT(F/64):X1=(F-64*Y1)/4
4080 IFF3=0THENAD=AD+1:PC(B1,3)=1:IF(AJ=2)DR(AJ=5)THENAD=AD+1
                                                                   21010 Y=1+Y1*3:X=X1*8:RETURN
4200 NEXTA, B: RETURN
                                                                     Search
                                                                     Lines 21500-21630: Given the direction A, and the hex number
  Initialization
                                                                           FL, the following are calculated:
  Lines 20000-20600: Set up the pieces and place the river and
                                                                        P - the new hex number in the given direction
        mountains on the map. Note the use of a random number
                                                                        AJ - contains:
        generation which does not depend on RND (line 32000). so
                                                                             -1 if the move is illegal
        that a given scenario can be repeated.
                                                                              0 if the hex is vacant
                                                                             -2 if the piece being moved is an engineer and the
20000 DATA1,516
                                                                                new hex contains a mountain, or
20060 DATA2,576,456,276,156,208,328
                                                                        B1 - the index of the occupant.
20080 DATA3,216,336,396,268,140, 80,260,320
20100 DATA7,200
                                                                   21500 '
20110 DATA4,504
                                                                   21510 ONAGOTO21520,21530,21540,21550,21560,21570,21520
20120 DATA5,444,564,744,864,692,812
                                                                   21520 Z=-60:GOTO 21575
20140 DATA6,804,624;684,752,700,760,880,940
                                                                   21530 Z=68:GOTO 21575
20150 DATA7,820
                                                                   21540 Z=128:GOTO 21575
20160 DATA-1
                                                                   21550 Z=60:GOTO 21575
20162 DATA-1,-1,-2,-2, 2, 1, 1,1,1,1,1
                                                                   21560 Z=-68:GOTO 21575
20163 DATA-1,-1,-1,-2, 0, 0, 0,0,0,2,2
                                                                   21570 Z=-128:GOTO 21575
20164 DATA-2,-2,-2,-2, 2, 2, 2,1,1,1
                                                                   21575 P=FL+Z
20165 DATA-1,-2,-2,-2,-2,-2, 2,2,2,1
                                                                   21580 Y1=INT(F/64):X1=(F-64*Y1)/4
20166 DATA-1,-1,-1,-1,-1, 0, 0,2,1,1
                                                                   21590 A. HO
20167 DATA-1,-1,-1,-1,-1,-1, 1,1,1,1
                                                                   21600 IF((X1AND1)=(Y1AND1))OR(Y1>14)OR(Y1<0) THEN AJ=-1:RETURN
20180 I=1
                                                                   21610 B1=BD(Y1.X1)
20200 READX: IF(X<0) THEN 20262
                                                                   21615 IFB1<0 THENIFI S THEN AJ=-1:RETURNELSEAJ=-2:RETURN
20220 IF(X<8) THEN Y=X:GOTO 20200
                                                                   21620 IFB1 OTHENAJ=PC(B1,2)
20240 PC(I.1)=X:PC(I.2)=Y
                                                                   21630 RETURN
20260 I=I+1:GOTO 20200
                                                                     Set up attack
20262 FORI=1T032:P=PC(I,1):GOSUB21000:BD(Y1,X1)=I:NEXTI
                                                                    Lines 22000-22010: Given the hex number FL, the piece index I,
20265 FORI=1T06:FORJ=1T011:READTB(I,J):NEXT J,I
                                                                           the direction A, and the piece index of the occupant B1,
20280 PC$(2)=" "+CHR$(183)+CHR$(187)+CHR$(132)
                                                                           this routine checks for attack. If there is an attack,
20290 PC$(1)=" "+CHR$(157)+CHR$(140)+CHR$(132);
                                                                           it sets up the following:
      PC$(4)=CHR$(136)+CHR$(140)+CHR$(174)
                                                                        1) Column 3 of the piece table is set to the hex number of
20300 FC$(5)=CHR$(136)+CHR$(183)+CHR$(183)
                                                                           the opponent;
20320 PC$(3)=CHR$(168)+CHR$(173)+CHR$(94):
                                                                        Column 4 is increased by one;
      PC$(6)=CHR$(93)+CHR$(168)+CHR$(173)
                                                                        Column 5 is set to 81, the type of defender;
20340 FC$(7)=" "+CHR$(191)+CHR$(191)
                                                                        4) "River crossing" is checked and column 6 will contain RV
```

```
35000 LFRINT" ":FORX=15360T016359STEP64:A$=""
 22000 GOSUB34000:IFF2=0RETURNELSE:PC(I,3)=P:PC(I,4)=PC(I,4)+1:PC
                                                                      35010 FORY=0T063:A$=A$+CHR$(PEEK(X+Y))
 (I,5)=B1:F2=1:GOSUB 31075:PC(I,6)=RV
                                                                      35020 NEXTY:LPRINTA$:NEXTX:A$="":RETURN
 22005 PRINT@1000, "ATTACK"; : IFRV=1THEN PRINT" ACROSS RIVER":
                                                                      40000 CLS:FRINT@84, "TRS-80 WARGAME 1.1"
 22007 FORK=1T01000:NEXT:PRINT@992,STRING$(30," ");
                                                                               :FRINT@200, "THIS GAME SIMULATES A WAR BETWEEN TWO COUNTR
 22010 RETURN
                                                                      IES:":FRINT0400, "NORTHWEST VERSUS SOUTHWEST"
 23000 'FLICKER FOR INFUT
                                                                      40002 PRINT@586,PC$(2);:PRINT@615,PC$(5);:PRINT@687,PC$(6);:PRIN
 23010 A$=INKEY$:IFA$<>"" THEN RETURNELSEPRINT@FL.MS$:" "::FORJ=
                                                                      T0712,FC$(3);:PRINT0758,PC$(4);:PRINT0720,PC$(1);:
 1T050:NEXT :PRINT@FL,FL$;:GOTO 23010
                                                                      40010 GOSUB51000
 23999 'DEF, ELIM
                                                                      40015 PRINT015, "OPERATING INSTRUCTIONS:"
24000 FORHA=1T040:PRINT@DR(1),MT$(RND(3));:NEXT:PRINT@DR(1),"
                                                                      40020 PRINT
 ";:PC(DR(2),1)=0:PC(DR(2),3)=0:P=DR(1):GOSUB 21000:BD(Y1,X1)=0:
                                                                      40025 PRINT: PRINT"DO YOU HANT A HEX BOARD?
                                                                            IT IS ADVISABLE TO PLAY ON A HEX BOARD UNTIL YOU ARE
25000 FORHC=1T040:PRINT@Q(HA.1).MT$(RND(3))::NEXT :PRINT@Q(HA.1)
                                                                            ACCUSTOMED TO THE MOVEMENT OF THE PIECES.
      ";;PC(Q(HA,2),1)=0;PC(Q(HA,2),3)=0;P=Q(HA,1);GOSUB 21000;B
                                                                      40030 PRINT"HOW HANY HOUNTAINS?
D(Y1, X1) = 0
                                                                            MOUNTAINS CREATE A MORE INTERESTING GAME, THEY APPEAR AT
25010 EX=EX-1:AJ=PC(Q(HA,2),2):IF(AJ=2)OR(AJ=5) THEN EX=EX-1
                                                                            RANDOM ON THE BOARD.
25020 RETURN
                                                                      40040 PRINT"DO YOU HANT A RIVER?
26000 IFRV=2THENGOSUB26900:GOTO26100
                                                                            THIS OPTION IS NOT AVAILABLE ON A HEX BOARD.
26010 FORJ=0T05STEP2:SET(SR+J,LN):NEXT:SR=SR+5:GOSUB26800
                                                                      90045 PRINT"ENTER THE SCENARIO NUMBER
26100 I N=I N+3:RETURN
                                                                            THIS ENABLES THE SAME SCENARIO TO BE REPLAYED. ": GOSUB51000
26500 IFRV=1THENGOSUB26800:GOTO26580
                                                                      40056 PRINT"EACH PLAYER HAS 16 PIECES CONSISTING OF:
26510 FORJ=0T05STEP2:SET(SR-J,LN):NEXT:SR=SR-5:GOSUB26900
                                                                      40060 PRINTTAB(15); "NORTHHEST"; TAB(27); "SOUTHHEST"; TAB(38); "NUMB
26580 LN=LN+3:RETURN
                                                                      ER"; TAB (46); "VALUE"; TAB (54); "NOVEMENT"
26800 IF(B1=K)OR(B2=K)THEN26810ELSESET(SR+1,LN+1);SET(SR+2,LN+2)
                                                                      40061 PRINT
26810 SR=SR+3:RETURN
                                                                      40065 PRINT"CAPITAL"; TAB(20); PC$(7); TAB(30); PC$(7); TAB(40); 1: TAB
26900 IF(B1=K)OR(B2=K) THEN 26910ELSESET(SR-1,LN+1):SET(SR-2,LN+
                                                                      (48);0;TAB(58);0
                                                                      40066 PRINT
26910 SR=SR-3:RETURN
                                                                      40070 PRINT"ENGINEER"; TAB(20); PC$(1); TAB(30); PC$(4); TAB(40); 1; TA
30000 GOSUB33000: IFS=17THENPRINT@960, "SOUTHEAST WINS"; ELSEPRINT@
                                                                      B(48);1;TAB(58);5
960, "NORTHWEST WINS";
                                                                      40071 PRINT
30010 FRINTEP, "WIN ";
                                                                      40075 PRINT"TANK"; TAB(20); PC$(2); TAB(30); PC$(5); TAB(40); 6; TAB(48
30020 E$=INKEY$:IFB$=""THEN30020ELSEEND
                                                                      );2;TAB(58);5
31074 'RIVER CHK
                                                                      48876 PRINT
 River crossing
                                                                      40080 PRINT"INFANTRY"; TAB(20); PC$(3); TAB(30); PC$(6); TAB(40); 8; TA
 lines 31075-31120: Given the hex number FL and the direction
                                                                      B(48);1;TAB(58);3
        A, this routine returns a flag RV which, if set, indi-
                                                                      40081 PRINT
        cates that moving in that direction involves crossing
                                                                      40085 PRINT"OBJECTIVE:
        the river. This is used both for movement and for cal-
                                                                            THE FIRST PLAYER TO ENTER HIS OPPONENT'S
       culating the river defense.
                                                                            CAPITAL IS THE HINNER.
31075 IFHX$="Y"THENRV=0:RETURNELSEKP=P:P=FL:GOSUB21000:P=KP:RV=0
                                                                      40090 GOSUB51000
31080 ON A GOTO 31085,31090,31095,31100,31105,31110,31085
                                                                      40100 PRINT"HOUSENT:
31085 IF (X>120)OR (Y<2) THENRETURNELSEIFPOINT (X+7,Y-2) THEN RV=1
                                                                          THE FIRST PLAYER IS RANDOMLY SELECTED. IF YOU HISH THE OTHER
31086 RETURN
                                                                      PLAYER TO MOVE FIRST PRESS = C =. EACH PIECE WILL, IN TURN, FLIC
31090 IF(X>120)THENRETURNELSEIFPOINT(X+7,Y+2) THEN RV=1
                                                                      KER ON THE SCREEN SHOWING THE MAXIMUM NUMBER OF MOVES AVAILABLE.
31091 RETURN
                                                                      40105 PRINT"TO MOVE THE PIECE: PRESS DIRECTION 1 TO 6 ACCORDING
31095 IF(X>124)THENRETURNELSEIFPOINT(X+2,Y+3)ORPOINT(X+3,Y+3) TH
                                                                       TO THE FOLLOWING:
EN RV=1
                                                                      40110 PRINTTAB(8):6:TAB(20):"(THESE DIRECTIONS ARE ALSO":PRINTTA
31096 RETURN
                                                                      B(6):5:TAB(10):1:TAB(20):"USED TO ATTACK AND RETREAT)":PRINTTAB(
31100 IF(X<1)THENRETURNELSEIFPOINT(X-1,Y+1) THEN RV=1
                                                                      6);4;TAB(10);2:PRINTTAB(8);3
31101 RETURN
                                                                      40115 PRINT"IF YOU WISH TO MOVE LESS THAN THE MAXIMUM PRESS = S
31105 IF (X<1)OR (Y<1)THENRETURNELSEIFPOINT (X-1, Y-1) THEN RV=1
31106 RETURN
                                                                      YOU MUST STOP IF YOU MOVE NEXT TO AN OPPOSING PIECE (EXCEPT THE
31110 IF(X>124)OR(Y<3)THENRETURNELSEIFPOINT(X+2,Y-3)ORPOINT(X+3,
                                                                     CAPITAL).
Y-3) THEN RV=1
                                                                      IT TAKES THO HOVES TO CROSS A RIVER.
31111 GOTO 31120
                                                                      40120 GOSUB51000
31120 RETURN
                                                                      40125 PRINT: PRINT"NO PIECE MAY ENTER A MOUNTAIN SQUARE.
31999 'RANDOM NO.
                                                                      IF YOU WISH TO MOVE A PIECE IN AN ORDER DIFFERENT FROM THE ORDER
32000 R1=SD*997:SD=R1-INT(R1):RN=INT(SD*R3)+1:RETURN
                                                                      FLICKERED PRESS = H = AND THE TRS-80 WILL REPEAT THIS PIECE WHEN
33000 PRINT@960,STRING$(63," ");:RETURN
                                                                      OTHER HOVEMENT IS COMPLETE.
                                                                      40130 PRINT"IF YOU DETERMINE THAT HOVEMENT IS COMPLETE AND NO FU
  Attack
                                                                      RTHER PIECES NEED BE MOVED PRESS = F =. YOU CAN ALSO PRESS =C=.
  Line 34000: Given the variables S, the attacker's number, and
                                                                       THUS IS FASTER BUT DOES NOT CHECK FOR PIECES STILL ADJACENT FRO
        the value of AJ, the occupant of the adjacent hex, this
                                                                      H THE LAST COMBAT.":GOSUB51000
        routine returns a flag F2 which, if set, indicates an
                                                                      40135 PRINT"ENGINEER
        attack.
                                                                            THIS PIECE IS ABLE TO CUT A ROAD THROUGH HOUNTAINS. THERE A
```

:PRINT:PRINT

34000 F2=0:IF(AJ=7)OR(AJ<1)THENRETURN

RETURNELSEF2=1:RETURN

ELSEIFNOT(((S=1)AND(AJ>3))OR((S=17)AND(AJ<4)))THEN

RE THREE TYPES OF MOUNTAIN: ":PRINT:

40140 FORA=1T03:PRINTTAB(A×16);A;TAB(A×16+5);MT\$(A);;NEXTA;PRINT

:FORY=11T015STEP4:FORX=44T0108STEP32:SET(X,Y):SET(X+3,Y):NEXTX,Y

continued on next page



40145 PRINT" TO CLEAR THE ROAD MOVE THE ENGINEER IN THAT DIRECTION, A 3 MOUNTAIN CHANGES TO A 2 MOUNTAIN; A 2 TO A 1 AND A 1 TO A BLANK SPACE,

40150 PRINT" THE ENGINEER STOPS WHEN CLEARING THE ROAD AND THE R EMAINDER OF HIS MOVEMENT IS LOST. ":PRINT:GOSUB51000 40155 PRINT"RIVER

IT COSTS TWO MOVES TO CROSS A RIVER UNLESS THERE IS A BRID GE. ENGINEERS MAY NOT CLEAR A ROAD IF THE RIVER IS IN BETWEEN. 40160 PRINT:PRINT"THE VALUE OF A DEFENDER UNDER ATTACK IS DOUBLE D IF THE RIVER IS BETWEEN THE DEFENDER AND ATTACKER UNLESS IT IS ALSO ATTACKED BY ANOTHER PIECE ON THE SAME SIDE OF THE RIVER.": GOSURS1000

40165 PRINT"COMBAT:

WHEN PLAYER MOVES AND PLACES A PIECE NEXT TO AN OPPOSING PIECE HE MUST ATTACK, EACH ATTACKING PIECE MUST ATTACK =ONE= DE FENDER. IF THERE IS AN OPTION, THE PIECE WILL FLICKER WITH =AT=.

40167 PRINT"THE PLAYER MUST INDICATE THE DIRECTION OF ATTACK.
40170 PRINT" ALL COMBAT TAKES PLACE SIMULTANEOUSLY ON COMPLETION OF MOVEMENT"

40175 PRINT"ATTACKER'S FACTORS: INTEGER VALUE OF 150% OF VALUE OF ATTACKERS.

40180 PRINT"DEFENDER'S FACTORS; VALUE OF DEFENDER FLUS ANY DEFENDER

ADJACENT TO ATTACKER PROVIDED THAT PIECE IS NOT ALSO UNDER ATTACK. "\*GOSUB51000

40185 PRINT"COMBAT RESULT:

ATTACKER'S AND DEFENDER'S ODDS ARE ROUNDED TO SIMPLE ODD S(E.G. 11 VS 4 BECOMES 2-1). THE FOLLOWING TABLE IS CONSULTED AN D A RANDOM ROW SELECTED:

40190 FRINT" 1-6 1-5 1-4 1-3 1-2 1-1 2-1 3-1 4-1 5-1 6-1":FORA=
1T06:FORB=1T011:FRINTUSING"#####";TB(A,B);:NEXTB:FRINT:NEXTA
40192 FRINT:PRINT"-1 A ELIM: -2 A RET: 0 EXCHG: 1 D ELIM: 2 D RE
T":COSUB51000

40195 PRINT"-1 ATTACKER(S) ELIMINATED.

40200 PRINT" 1 DEFENDER ELIMINATED.

40205 PRINT" 0 EXCHANGE ATTACKER MUST ELIMINATE UP TO VALUE OF DEFENDER, IF THERE IS AN OPTION THE ATTACKERS FLICKER MITH =EL=.PRESS =E= TO ELIMINATE. PRESS =N= IF YOU DO NOT WISH TO ELIMINATE.FLICKERING CONTINUES UNTIL SUFFICIENT ELIMINATED.

40210 PRINT"-2 ATTACKER RETREATS 2 HEX: ":PRINT" 2 DEFENDER RETRE

40415 PRINT" THE PIECE FLICKERS MITH=RT=.IT MUST RETREAT AND NOT PASS THROUGH ANY HEX ADJACENT TO AN OPPONENT OR MOVE OFF BOARD. IF IT CANNOT, PRESS =E= TO ELIMINATE.

51000 PRINT@960, "PRESS =ENTER= TO CONTINUE ( =P= TO PRINT )";

51050 B\$=INKEY\$:IFB\$=""THEN51050

51060 IFB\$="F"GOSUB35000

51080 CLS:RETURN

Photographs by U.S. Army



#### FROM STRATEGIC SIMULATIONS . .

than Rommel.

## Sink the Bismarck!

Historic wargaming may be the only intellectual hobby which creates more intensely devoted fanatics than home computing. When two wargamers spend an evening refighting a famous battle, they'll spend several hours happily setting up the gameboard, firepower charts, unit strength tables and so forth ... all before the first shot can be fired! There are such paper and pencil simulations of every famous battle from Shiloh to El Alamein. If you've ever tried one, you already know the

If you've got an Apple II Plus (or an Apple II with Applesoft Firmware ROM Card) with 48K memory and a 5 1/4" mini floppy disk drive, you can be playing Computer Bismark in a few days. For \$59.95, you get the game program disc, 2 mapboard charts (for plotting secret strategies in grease pencil between moves), 2 ship data charts, 2 system command cards, a loading instruction sheet, and a rulebook. \$59.95

excitement and challenge of trying to be a better general

Level II on cassette for \$49.95 Disk \$59.95

## Ambush!

Computer controlled mapboard of a typical French village.

Step-by-step computer regulated play. Extensive line of sight rules providing for hidden movement

Each soldier individually rated for strength, intelligence, dexterity, and marksmanship. Realistic weapons, characteristics, and explosives.

Sophisticated movement rules permitting running, walking, crawling, dodging, and sneaking.

Simultaneous execution of orders.

Ability to save a game in progress and restart it at a later date.

Playing time 1 to 5 hours. 48K Machine Language - Disk \$59.95





6 SouthStreet, Box 68, Millord, NEL03055 - 603-673-51

TO ORDER TOLL-FREE 1-800-258-1790 (In NH call 673-5144)







INTERACTIVE

Step into a new dimension in literature.

FICTION

NEW! From Adventure International

Traditionally, literature has been a one-way medium. The information flow was from the novel to the reader, period. Interactive Fiction changes this by permitting the reader to participate in the story itself.

The computer sets the scene with a fictional situation, which you read from the terminal. Then you become a character in the story: When it's your turn to speak, you type in your response. The dialogue of the other characters, and even the plot, will depend on what you say.

Robert Lafore, writer, columnist, and programmer, has created a series of works in Interactive Fiction. Each is available on a 5¼" diskette for use on a TRS-80\* Level-II with at least 32K memory and one disk drive.

**Six Micro Stories** offers a good introduction to Interactive Fiction. Six very short stories involve you, the reader, in a variety of situations: You are an American spy in Hitler's Third Reich, the pilot of a doomed 747, and more.

**Local Call for Death** is a detective story in the style of Lord Peter Whimsey. Considerably more challenging than the above program, this one will put your analytic skills (and social savoir-faire) to the test.

**Two Heads of the Coin** is a psychological mystery set in the London of Sherlock Holmes. Most challenging of all, this program will tax your observational skills and, above all, your imagination.

On TRS-80 Disk. Requires User to have a copy of TRSDOS 2.2 or 2.3.

Six Micro Stories	\$14.95
Local Call For Death	. \$19.95
Two Heads of the Coin	. \$19.95

## The Software Exchange



6 South Street, Milford, NH 03055 Call toll free 1-800-258-1790 (In NH call 673-5144)







## AMP RECORDING AND DUPLICATING SERVICE 609 667-1667

307 West Main Street Maple Shade, NJ 08052



## For *Digital* needs:

- \* AMP "Data-sette" blank cassettes
- \* Digital cassette duplication
- \* Storage Boxes
- \* Labels Custom printing & blank



## For **AUDIO** needs:

- \* On-location music recording
- \* Record Album production
- \* Stereo and Spoken Word cassette duplication
- \* Blank cassette and supplies



All cassette work at AMP R. & D. is custom work to fit your needs.

Call or write to "Jerry" for more information.

## APPLE REVIEWS

5

by Mark Pelczarski

The Microsoft Z-80 Softcard DOS 3.3

One of the dreams of many since microcomputers first became available was that someday they'd be able to do what the big computers could. BASIC is often scoffed at by professional programmers, perhaps unjustifiably if they haven't followed the evolution of the language. But experienced programmers can rightly argue the merits of structured languages with IF-THEN-ELSEs, DO WHILEs (or PERFORM UNTILs), and actual parameter passing to subroutines. These advantages by name wouldn't mean much to those who've used only BASIC, but they sure can make programming much easier. Many have been waiting for micros to offer "real" languages, such as COBOL or FORTRAN.

Apple Computer Company has hoped that Pascal, itself a very good language, would become THE higher level language of microcomputers. A noble cause, but there are notable obstacles. The three most popular computer languages remain to be three of the first developed languages: COBOL for business, FORTRAN for scientific applications, and BASIC on time-shared and micro systems. Many equally, or even more, capable languages have developed, but have met the same fate as the metric system in this country. So when Mirosoft announced their Z-80 Softcard, which has the capability of handling FORTRAN, COBOL, and Microsoft's BASIC 5.0, the most advanced BASIC around, and all previously unavailable for the Apple, one suspected that they had a hot item. Not least among the attractions is the fact that Microsoft will also have a BASIC compiler available for the Softcard. something most Apple owners have longed for, capable of making mere BASIC programs travel at the speed of machine language, etc.

The Z-80 is the other microprocessor. Apple, Atari, and PET use the 6502 chip. TRS-80, Cromemco, North Star, and others use the Z-80 chip. Now Apple

users can conveniently live like either half, with both available in one computer. (For the sake of this conversation, I've purposely ignored other microprocessors. That's a whole column in itself.) The Softcard also comes with CP/M, which is really nothing more than an operating system that basically combines Apple monitorlike commands with DOS-like commands. It is, however, widely used in micro-systems.

Having expounded on the possible merits, it should now be noted that all that is currently available is the Softcard with BASIC 5.0.FORTRAN, COBOL, and the BASIC compiler are merely promises for the future; promises which shouldn't be doubted since they've already been developed on other systems, but they will be more than inexpensive additions. The Softcard works flawlessly, plugging into any available slot in your Apple. To reasonably compare prices with the Pascal system you'd actually have to include the cost of a 16K memory expansion card, which gives your Apple the full 64K afforded by the Pascal Language system, and extra room for the Microsoft languages (it is, however, NOT a necessity). Such a card is available from Andromeda Computer Systems, and, even with this included, the Z-80 Softcard is the less expensive alternative.

Much has been made of the fact that with the Softcard you can take advantage of the multitude of software already available for Z-80 systems. True, there is a lot already available for the Z-80, and particularly for CP/M, the operating system most prevalent on micros, especially those which are business based. But it's not yet available on Apple formatted disks. There is the possibility of being able to download through a phone connection, but there may also be problems with that approach with compatibility of the programs with Apple's input/output structure.

Microsoft's BASIC 5.0 is a joy to use. It has several features not available with Apple's BASICs, such as the inclusion of the ELSE clause with an IF statement (If condition is true, THEN do this,

ELSE do that), WHILE and WEND (While a condition is true, repeat these steps), PRINT USING (easy formatting of output), real disk commands (unlike Apple's ungodly PRINT D\$ approach), BUTTON (no more PEEKing to find a pressed paddle button), and HSCRN (to tell whether a point on the HI-RES screen is on or off). To use the HI-RES commands, which are in GBASIC, an extension of BASIC 5.0, you'll have to be able to use a 16 sector disk. The 13 sector version does not support the HI-RES graphics, so you'd need a very new Apple, the DOS 3.3 upgrade, or the Pascal system. Both the 13 sector and 16 sector version are included with the Softcard, along with two nice, thick, and well done manuals: one about the Softcard and the use of CP/M, and the other about BASIC 5.0.

If you are looking for a more sophisticated programming language, or if you were considering the Apple Pascal Language system, the Z-80 Softcard is well worth investigating.

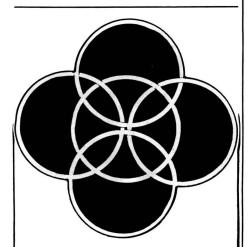
#### **DOS 3.3**

We got a copy of the DOS 3.3 upgrade kit a few days ago. Priced at \$60, it should not be considered a necessity for Apple owners. Its main advantage is that it provides over 20% more room on each disk you use. It also has a single drive copy program included, as well as a file maintenance program, which basically lets you perform DOS commands for files or sets of files in only a few keystrokes. The disadvantage is that part of the upgrade is the replacement of two chips, meaning you can't freely switch from DOS 3.2 to DOS 3.3 and back, DOS 3.2 disks can be converted to DOS 3.3, unless they are copy protected in certain ways. If so, they can still be run with DOS 3.3, but you must first boot with a special BASICs disk that is provided with the upgrade. This means that most commercial programs now available will require a double boot for use, an inconvenience that for now may

#### continued from previous page

outweigh the advantages of the file manager program. A possible advantage mentioned earlier is the availability of the Z-80 Softcard's 16-sector disk, if you have that product.

Unless you need extra space on your disks for file storage, don't assume that DOS 3.3 is a necessary upgrade.



ATARI SOFTWARE

# THIREE DIMENSIONAL GRAPHICS PACKAGE

by Tim Hays

Construct data base by entering geometric coordinates, then view from different angles. Four programs. Low resolution requires 8K, high resolution 16K, demonstration program, 24K. Atari 400 or 800.

\$29.95

TO ORDER TOLL FREE 1-800-258-1790 (In NH call 673-5144)

## Now you can have a way with words . . .

# Scripsit - the new word processor from Radio Shack!



SCRIPSIT features Lower case capability; total documentation formatting; error correction by deletion, insertion, overwriting and exchanging; automatic headers, footers, and page numbers; global find, replace, and delete; Operator-defined blocks for hyphenation and editing.

SCRIPSIT will produce letters or any text material. The documents can be stored on disk for revision and update.

If you've seen or used the Electric Pencil, you'll be delighted with SCRIPSIT's versatility and extra features. Rapid typists will appreciate the fact that SCRIPSIT does NOT lose letters at the end of each line. Titles can be automatically centered. Screen width can be changed to match your printer. Tabs can be set, etc....

If you are a BASIC programmer, you'll want to utilize SCRIPSIT's ability to work directly with BASIC programs.

SCRIPSIT comes on disk with thorough documentation and sample text files. Includes three audio cassette tapes which cover all aspects of this exciting Word Processing Package.

32K Level II TRS-80; one or more disk drives; lineprinter.

The Complete SCRIPSIT Package (with Binder, Manual, 2 Disks, 3 Cassettes, Instruction Summary Card and special press-on key labels) is only \$95.00 + \$2.00 shipping.

NEW! Scripsit Cassette/32/M \$65.00 + \$2.00 shipping

#### The Software Exchange

6 South Street, Milford, NH 03055 TO ORDER TOLL FREE 1-800-258-1790 (in NH 673-5144)





## COLLISIO



by Mark Pelczarski

#### Collision is an Apple program that requires 16K and Applesoft in ROM.

You may recognize this program as an arcade-type game that has also gone under the name "Head On." The game board consists of five concentric tracks, each covered with mines that are worth points to you when you pick them up. Your vehicle travels around the track counterclockwise, while the computer has a vehicle moving clockwise on a collision course with you. Fortunately, there are four points in the track where you may change lanes to avoid the oncoming vehicle by steering with the paddle control. You may also double your speed by holding down the paddle button (use paddle zero).

Each mine that you pick up is worth one point. Occasionally, the computer's vehicle will drop special bonus mines that are worth five points each. When you clear an entire rack you are given a new, complete one. If at any point you think you've got the game mastered, wait until you try the third rack. (No one, to date, has made it past three.)

The program itself uses a table of three shapes. The first is a regular mine, the second is a bonus mine (which is larger), and the third is the rocket-like vehicle. It also uses POKEs and PEEKs for storing the board's status, instead of an array that would take more space and be more time-consuming in operation. Oh, and for those of you who cringe when they see one of my programs in anticipation of a few dozen lines of shape table, there's only one DATA statement in this entire program! (I'm learning how to avoid droves of phone calls.)

Collision - Variables

A,A\$,B - used in poking shape table into memory.

C - count of how many mines are left.

DC, DD, DY - direction (1-4) of the computer 1, computer 2, and you. HS - high score.

I - loop counter.

L - pointer to memory locations. LC,LD,LY - level in track; 1-inside, 5-outside.

R - random number to choose whether new mines appear.

RK - number of racks cleared.

S - start of the board table in memory.

SC - score.

SW - if the computer has two vehicles, this tells which has the next move.

T - how many moves you get (doubles when paddle button is pressed).

X,Y - coordinates used in setting up board.

XC,YC,XD,YD,XY,YY - x,ycoordinates at any time of computer1, computer2, and player.

Z - working storage, used to minimize the number of long computations.

REM COLLISION 20 REM C. 1980, MARK PELCZARSKI

Initialization starts at 1000.

50 GOTO 1000

10

If button is pushed, double your speed.

60 IF PEEK ( - 16287) > 127 THEN T = 2

Erase your vehicle.

65 HCOLOR= 0: ROT= DY \* 16: DRAN 3 AT 6 + 12 \* XY.6 + 12 \* YY

Are you at a location where you can switch tracks?

70 IF AES (XY - 11) > 1 AND AES (YY - 6) > 1 THEN 110

Shift track check depends on direction.

75 ON DY GOTO 80.85,90.95

80 IF XY = 12 THEN 150

82 Z = INT (PDL (0) / 86) - 1:LY = LY + Z:YY = YY + Z: IF LY < 1 Or LY > 5 THEN LY = LY -Z:YY = YY - Z

84 COTO 150

85 IF YY = 5 THEN 150

87 Z = INT ( PDL (0) / 86) - 1:L Y = LY + Z:XY = XY - Z: IF LY < 1 OR LY > 5 THEN LY = LY -Z:XY = XY + Z

89 GOTO 150

90 IF XY = 10 THEN 150

92 Z = INT (POL (0) / 86) - 1:LY = LY + Z:YY = YY - Z: IF LY < 1 OR LY > 5 THEN LY = LY -Z:YY = YY + Z

94 GOTO 150 95 IF YY = 7 THEN 150 97 Z = INT ( PDL (0) / 86) - 1:L Y = LY + Z:XY = XY + Z: IF L Y < 1 OR LY > 5 THEN LY = LY - Z:XY = XY - Z

Change direction? (if at corner)

110 IF ABS (XY - 11) < LY + 6 OR
ABS (YY - 6) < LY + 1 THEN
150

120 DY = DY - 1: IF DY = 0 THEN D

Change position.

Y = 4

99 GOTO 150

150 ON DY GOTO 160,170,180,190 160 XY = XY + 1: GOTO 200 170 YY = YY + 1: GOTO 200 180 XY = XY - 1: GOTO 200 190 YY = YY - 1

Check for collision.

200 IF XY = XC AND YY = YC THEN 1013 205 IF RK > 2 THEN IF XY = XD AND YY = YD THEN 1013

Check for points.

210 Z = XY \* 13 + YY + S: IF PEEK (Z) < 1 THEN 240

Erase mine.

If all erased, new rack.

230 IF C = 0 THEN 1015 240 IF T = 2 THEN T = 1: GOTO 11

Redraw vehicle.

250 HCOLOR= 7: ROT= DY \* 16: DRAM 3 AT XY \* 12 + 6, YY \* 12 + 6 If two computer vehicles, check which one moves.

260 IF RK > 2 THEN T = 2:SW = 1 -SW: ON SW + 1 GOTO 300,500

Move first computer vehicle. (Same sequence as moving yours.)

300 HCOLOR= 0: ROT= DC \* 16: DRAW 3 AT XC \* 12 + 6,YC \* 12 + 6

305 Z = PEEK (XC \* 13 + YC + 5); IF Z THEN HCOLOR= Z: ROT= 0: DRAH Z AT XC \* 12 + 6,YC \*

310 IF XC < > 11 AND YC < > 6 THEN 360

315 R = 0: IF RND (1) < .05 THEN R = 1

320 Z = SGN (LY - LC):LC = LC +

330 ON DC GOTO 335,340,345,350

335 YC = YC - Z: GOTO 400

340 XC = XC + Z: GOTO 400

345 YC = YC + Z; GOTO 400 350 XC = XC - Z; GOTO 400

360 IF ABS (XC - 11) < LC + 6 OR ABS (YC - 6) < LC + 1 THEN 400

370 DC = DC + 1: IF DC = 5 THEN D C = 1

400 ON DC GOTO 410,420,430,440

410 XC = XC + 1: GOTO 450

420 YC = YC + 1; GOTO 450

430 XC = XC - 1; GOTO 450

440 YC = YC - 1

450 IF XC = XY AND YC = YY THEN 1013

455 IF NOT R THEN 470

457 Z = XC \* 13 + YC + S: IF PEEK (Z) = 0 THEN C = C + 1

460 POKE Z,2

470 IF T = 2 THEN T = 1: GOTO 30

480 HCOLOR= 5: ROT= DC \* 16: DRAH 3 AT XC \* 12 + 6,YC \* 12 + 6

490 GOTO 60

Move second computer vehicle.

500 HCOLOR= 0: ROT= DD \* 16: DRAH 3 AT XD \* 12 + 6,YD \* 12 + 6 505 Z = PEEK (XD \* 13 + YD + S): IF Z THEN HCOLOR= Z: ROT= 0: DRAH Z AT XD \* 12 + 6,YD \* 12 + 6

510 IF XD < > 11 AND YD < > 6 THEN 560

520 Z = SGN (LY - LD):LD = LD + Z

530 ON DO GOTO 535,540,545,550

535 YD = YD - Z: GOTO 600

540 XD = XD + Z; GOTO 600

545 YD = YD + Z; GOTO 600

550 XD = XD - Z: GOTO 600

560 IF ABS (XD - 11) < LD + 6 OR ABS (YD - 6) < LD + 1 THEN 600

570 DD = DD + 1: IF DD = 5 THEN D D = 1

600 ON DD GOTO 610,620,630,640

610 XD = XD + 1: GOTO 650

620 YD = YD + 1: GOTO 650

630 XD = XD - 1: GOTO 650

640 YD = YD - 1

650 IF XD = XY AND YD = YY THEN 1013

652 IF XD = XY AND YD = YY THEN 1013

655 IF T = 2 THEN T = 1: GOTO 50

660 HCOLOR= 5: ROT= DD x 16: DRAW 3 AT XD x 12 + 6,YD x 12 + 6

670 GOTO 60

Co initialize shape table.

1000 GOSUB 1300

1010 POKE 232,0: POKE 233,30

Initialize variables.

1011 HS = 0:SC = 0:SH = 0

New game.

1013 IF SC > HS THEN HS = SC 1014 SC = 0:RK = 0

New rack.

1015 C = 200:RK = RK + 1

Draw layout.

1020 HCR : HCOLOR= 6 1030 FOR Y = 0 TO 60 STEP 12 1040 HFLOT Y,Y TO 276 - Y,Y TO 2
76 - Y,156 - Y TO Y,156 - Y TO
Y,Y

1050 NEXT
1060 HCOLOR= 0
1070 FOR Y = 12 TO 48 STEP 12
1080 HFLOT Y,65 TO Y,91
1090 HFLOT 276 - Y,65 TO 276 - Y
,91
1100 HFLOT 125,Y TO 151,Y
1110 HFLOT 125,156 - Y TO 151,15
6 - Y
1120 NEXT

Instead of using an array to store the board status, 299 bytes are used to store the contents of each location on the board: 0 if empty, and 1 if there's a mine. The board is 23 by 13, and the proper location is found with the formula S+X\*13+Y, where S is the start of the table. This technique saves both time and space.

1121 S = 7716

1122 FOR L = S TO S + 298: POKE L,0: NEXT

Put in the mines. 1125 HCOLOR= 1: ROT= 0: SCALE= 1 1130 FOR Y = 0 TO 4 1140 FOR X = 0 TO 9 1150 DRAW 1 AT 6 + 12 \* X,6 + 12 \* Y: FOKE 13 \* X + Y + 5,1 1160 DRAH 1 AT 270 - 12 \* X,6 + 12 \* Y: FOKE 13 \* (22 - X) +  $Y + S_{\bullet}1$ 1170 DRAH 1 AT 6 + 12 \* X,150 -12 \* Y: FOKE 13 \* X + (12 -Y) + S,11180 DRAW 1 AT 270 - 12 \* X,150 -12 \* Y: POKE 13 \* (22 - X) +  $(12 - Y) + S_{\bullet}1$ 1190 NEXT X: NEXT Y Initial locations for you (Y) and the computer (C).

1220 XC = 10:YC = 12:DC = 3:LC = 5
1230 XY = 12:YY = 12:DY = 1:LY =

1230 XY = 12:YY = 12:DY = 1:LY = 5 1240 ROT= DY \* 16: HCOLOR= 7: DRAM

3 AT XY \* 12 + 6,YY \* 12 + 6

1250 ROT= DC \* 16: HCOLOR= 5: DRAH 3 AT XC \* 12 + 6,YC \* 12 + 6 If more than two racks emptied, set the second for the computer (D).

1255 IF RX > 2 THEN XD = 10:YD = 0:DD = 1:LD = 5: ROT= DO \* 1 6: DRAW 3 AT XD \* 12 + 6,YD \* 12 + 6

1260 HOME : VTAB 21: PRINT "SCOR E","HIGH SCORE": PRINT SC,HS

Jump to movement section.

1270 FOR I = 1 TO 1000; NEXT : GOTO

Load shape table.

1300 L = 7680

| 1310 | A\$ = "03000800080012003E2C00 | 3E2E2E2C3C3C0037373F3E362E2C | 252D352D2E243C3C272700"

1320 FOR I = 1 TO 72 STEP 2

1330 A = ASC ( MID\$ (A\$,I,1)) -48: IF A > 9 THEN A = A - 7

1340 B = ASC ( MID\$ (A\$,I + 1,1) ) - 48: IF B > 9 THEN B = B -

1350 FOKE L,A \* 16 + B;L = L + 1 : NEXT I: RETURN

## The Lazy Man's Shortcut to Machine

## Tiny Comp.

Language!

by David Bohlke

A BASIC **Compiler** in BASIC! Run your source program in BASIC, compile it into FAST Z-80 Code and execute the compiled version — all without reloading. 26 integer variables, GOTO, GOSUB, END, REM, RND, LET, +, \* /, IF, THEN, <, =, >, INKEY\$, CLS, PRINT@, CHR\$, PEEK, POKE, Compiled programs may be saved via TAPEDISK.

Supplied with game program, "3D TIC TAC TOE", which uses all of the TINY COMP statement set and is ready to compile.

Manual includes several sample programs as well as thorough documentation of the Compiler for those who like to know "how things work" and for those who might even wish to EXPAND on TINY COMP's capabilities.

Tape version: \$19.95 Disk version: \$24.95





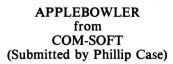
The Software Exchange

6 South Street, Milford, NH 03055 ORDER TOLL-FREE: 1-800-258-1790

(In NH call 673-5144)



## **BOWLING**



#### Apple bowler for the Apple works with 16K memory and requires Integer BASIC in ROM.

APPLEBOWLER is a one or two player 16K full color graphics program which takes you to the lanes without leaving your living room. Also with this program you need not worry about straining yourself.

To play, the first thing you do is enter the number of players and the difficulty level (1-3). The difficulty level determines the speed of the position indicator. Once started, all further input is from the paddle buttons only.

If only one person is playing, then be sure to use paddle zero. The high score to date is 273, see if you can beat that.

#### **VARIABLES:**

#### MATRIX VARIABLES:

A(1-10) = Indicators to tell if pin isstill standing.

C(1-13) = 1st player's individual frame scores.

C(14-23) = 2nd player's individual frame scores.

B(1-10) = 1st player's total

cumulative scores. B(14-23) = 2nd player's totalcumulative scores.



#### **NON-MATRIX VARIABLES:**

= Number of players.

**T1** = Difficulty factor.

= Player turn indicator.

X = Path of ball down alley & misc. logic.

= The current frame in G play.

S = Sound producing address.

#### Dimensions Memory

O REM APPLEBONLER FROM CON-SOFT SUBMITTED BY PHILLIP CASE 1 DIM B(26),C(26),A(10); CALL -936

#### Initializes Variables

2 TEXT : CALL -936; PRINT "HOW MAN Y PLAYERS (1 OR 2)";; INPUT V: IF V<1 OR V>2 THEN 2

3 FOR X=1 TO 26:B(X)=0:C(X)=0 : NEXT X: FOR X=1 TO 10:A(X) =0: NEXT X

4 PRINT "DIFFICULTY FACTOR (1-3)" :: INPUT T1:T1=4-T1: IF T1< 1 OR T1>3 THEN 4

5 XX=1:H=1: CALL -936

8 C2=13:C1=2:G=1

This routine is the create the screen graphics display.

9 GR : COLOR=C1: HLIN 0.39 AT 0: HLIN 0,39 AT 19: COLOR=C2: FOR X=0 TO 39; VLIN 1,18 AT X: NEXT X

10 T=1

20 COLOR=C1

51 PLOT 37,5: PLOT 37,6: PLOT 37.9: PLOT 37.10: PLOT 37.13 : PLOT 37,14

52 PLOT 35,7: PLOT 35,8: PLOT 35,11: PLOT 35,12: PLOT 33, 9: PLOT 33,10

53 PLOT 39,3: PLOT 39,4: PLOT 39,7: PLOT 39,8: PLOT 39,11 : PLOT 39,12: PLOT 39,15: PLOT

54 FOR X=1 TO 10:A(X)=1: NEXT X

55 Y=1:Z=18:H=1

56 COLOR=0: FOR X=19 TO 22: VLIN 24,35 AT X: NEXT X:GG=G: IF GG>10 THEN GG=10

58 IF G=G5 AND K=K1 THEN C3=3: IF K#K1 OR G#G5 THEN C3=15 : IF G>10 THEN C3=3:K1=K:G5= G: GOSUB 1500

Move pin pointer back & forth. And reset old position.

60 FOR X=Y TO Z STEP SGN (Z-Y) : COLOR=C2: PLOT 0,XX: COLOR= 0: PLOT 0,X

Scan for paddle input.

63 IF PEEK (-16288+K)>127 THEN

Difficulty delay loop.

65 XX=X

66 IF T1=1 THEN 70: FOR Z1=1 TO

(T1-1) ^ 3: NEXT Z1

70 NEXT X: GOSUB 2500:H=H+1: IF H MOD 2=0 THEN 77

Reset indicators to move ball other direction.

75 Y=1:Z=18: GOTO 60 77 Z=1:Y=18: GOTO 60

Display ball rolling down alley.

90 REM

95 COLOR=C2: PLOT 0,XX

98 PLOT 0.X

100 YY=0: FOR Y=1 TO 39: IF SCRN( Y.XX)=C1 THEN 105: COLOR=C2: PLOT YY,XX

101 COLOR=0: PLOT Y,XX:YY=Y

102 FOR Z1=1 TO (T1-1) ^ 3; NEXT Z1.Y

Check X=(Path of ball) & call various subroutines depending upon pin patterns and random elements.

105 COLOR=C2: PLOT YY,XX

109 X=XX

110 IF X=2 OR X=3 THEN 900

111 IF X=16 OR X=17 THEN 902

112 IF X=14 OR X=15 THEN 910

113 IF X<2 OR X>17 THEN 200

114 IF X=4 OR X=5 THEN 920

115 IF X=6 THEN 180: IF X#7 THEN 120: GOSUB 220: GOSUB 240: GOSUB 280: IF A(4)=1 AND A(2)=1 THEN GOSUB 270: IF A(4)=1 AND RND (2)=1 THEN GOSUB 270

116 IF A(2)=1 THEN 1300

119 GOTO 200

120 IF X=13 THEN 190: IF X#12 THEN 125: GOSUB 230: GOSUB 260: GOSUB 290: IF A(6)=1 AND A(3)=1 THEN

- GOSUB 300: IF A(6)=1 AND RND (2)=1 THEN GOSUB 300
- 121 IF A(3)=1 THEN 1350
- 122 GOTO 200
- 125 IF X#8 THEN 135
- 126 GOSUB 210: GOSUB 220: GOSUB 280: IF A(1)=1 OR A(2)=1 THEN GOSUB 270
- 127 IF A(1)=1 AND RND (4)>0 THEN GOSUB 300
- 128 IF A(1)#1 THEN GOSUB 250
- 129 IF A(1)=1 OR A(2)=1 THEN GOSUB 240
- 130 IF A(1)=1 AND A(4)=1 AND A( 8)=1 AND RND (3)>0 THEN GOSUB 290
- 131 IF RND (3)=1 AND A(1)=1 THEN 950
- 132 GOTO 200
- 135 IF X#11 THEN 145
- 136 GOSUB 210: GOSUB 230: GOSUB 290: IF A(1)=1 OR A(3)=1 AND RND (4)>0 THEN GOSUB 300
- 137 IF A(1)=1 AND RND (4)>0 THEN COSUB 270
- 138 IF A(1)=1 OR A(3)=1 THEN GOSUB 260
- 139 IF A(1)#1 THEN GOSUB 250
- 141 IF RND (3)=1 AND A(1)=1 THEN 960
- 142 IF A(1)=1 AND A(6)=1 AND A( 9)=1 AND RND (3)>1 THEN GOSUB 280
- 144 GOTO 200
- 145 IF X=10 THEN 170
- 147 GOSUB 210: IF RND (6)>0 THEN GOSUB 250
- 148 GOSUB 220: GOSUB 280: IF A( 1)=1 THEN GOSUB 230
- 149 IF A(1)=1 OR A(2)=1 THEN 970



- 150 IF A(1)=1 AND RND (6)>0 THEN 980
- 151 IF A(1)=0 AND A(5)=1 THEN 990
- 152 IF A(5)=1 AND RND (5)>0 THEN GOSUB 290
- 153 GOTO 200
- 170 GOSUB 210: IF RNO (6)>0 THEN GOSUB 250
- 171 GOSUB 230: GOSUB 290: IF A( 1)=1 THEN GOSUB 220
- 172 IF A(1)=1 OR A(3)=1 THEN 1000
- 173 IF A(1)=1 AND RND (6)>0 THEN 1010
- 174 IF A(1)=0 AND A(5)=1 THEN 1020
- 175 IJF A(5)=1 AND RND (5)>0 THEN GOSUB 280
- 176 GOTO 200
- 180 GOSUB 220: GOSUB 240: GOSUB 280: IF A(8)=1 OR A(4)=1 THEN GOSUB 270
- 181 IF A(2)=1 THEN 1030
- 182 IF A(3)=1 AND A(5)=1 AND RND (3)>0 THEN GOSUB 250
- 183 IF A(2)=1 AND RND (2)=1 THEN GOSUB 290
- 184 GOTO 200
- 190 GOSUB 230; GOSUB 260; GOSUB 290; IF A(9)=1 OR A(6)=1 THEN GOSUB 300
- 191 IF A(3)=1 THEN 1040
- 193 IF A(3)=1 AND RND (2)=1 THEN GOSUB 280
- 200 GOSUB 2000
- 201 IF T<1 THEN 202;RR=10-J;B( G+13\*K-13)=10-J; IF B(G+13\* K-13)\*10 THEN 202;B(G+K\*13-13)=20;X=2; GOTO 400
- 202 IF T#1 THEN 203:T=0: GOTO 55
- 203 IF T=0 THEN 1200

Remove pins from screen routine.

- 210 Y=33:Z=9: GOTO 310
- 220 Y=35:Z=7: GOTO 310
- 230 Y=35;Z=11; GOTO 310
- 240 Y=37:Z=5: GOTO 310
- 250 Y=37:Z=9: GOTO 310
- 260 Y=37:Z=13: GOTO 310
- 270 Y=39:Z=3: GOTO 310
- 280 Y=39;Z=7; GOTO 310 290 Y=39;Z=11; GOTO 310
- 300 Y=39:Z=15
- 310 COLOR=C2: PLOT Y,Z: PLOT Y, Z+1

Create sound effects.

- 311 S=-16336
- 318 FOR I1=1 TO 3
- 320 LT= PEEK (S)
- 325 NEXT I1
- 350 RETURN

Determine performance

360 PRINT "";; RETURN

- 400 IF G=1 THEN 416
- 401 IF G=2 THEN 405
- 404 IF B(G-2+K\*13-13)=20 AND B( G-1+K\*13-13)=20 THEN 1100
- 405 D=B(G+K×13-13): IF D=20 THEN
- 407 IF B(G-1+K\*13-13)=20 AND B( G+13\*K-13)=20 THEN 500
- 410 IF B(G-1+13×K-13)=20 THEN 1400
- 415 IF B(G-1+13×K-13)=10 THEN 1110
- 416 IF B(G+13mK-13)=10 OR B(G+13 mK-13)=20 THEN 500
- 420 IF G<=10 THEN 1120
- 440 REM
- 500 GG=G: IF G>10 THEN GG=10
- 501 B=B(G+13×K-13); IF B>9 THEN GOSUB 360; IF B>10 THEN GOSUB 360
- Print score.
- 502 VTAB 2\*K+19: TAB G\*\*3:B=B(G+
  13\*K-13): IF B<10 THEN PRINT
  RR;B-RR;: IF B=20 THEN PRINT
  "X";: IF B=10 THEN PRINT RR;
  "/":

End of game routine.

- 503 IF V=1 THEN 508: IF G>=10 AND K=1 AND C(10+13×K-13)=0 THEN 1130
- 504 IF I=1 THEN 1140
- 505 IF G>=10 AND K=2 AND C(23)= 0 THEN 1150
- 508 IF C(10+V×13-13) +0 THEN 600
- 509 IF V=1 THEN 1150
- 510 IF K=2 THEN 1170:K=2: GOTO 10

Print totals and end game.

- 600 FOR X=1 TO 2000: NEXT X
- 602 TEXT : CALL -936
- **603 PRINT**
- 605 FOR X=1 TO V: PRINT "PLAYER"
  ;X;"'S SCORE WAS ";C(10+X\*13
  -13): PRINT : PRINT : NEXT
  X
- 610 PRINT "PRESS RETURN FOR ANOTHER GAME":: INPUT A\$: GOTO 2

Continuation of pin-reaction

subroutines.

900 GOSUB 270: IF X=2 AND A(7)= 1 THEN GOSUB 280

901 GOTO 200

902 GOSUB 300: IF X=17 AND A(10 )=1 THEN GOSUB 290

903 GOTO 200

- 910 GOSUB 260: GOSUB 300: IF A( 6)=1 THEN 915
- 912 IF A(10)=1 AND X=14 THEN 915
- 913 GOTO 200
- 915 GOSUB 290: GOTO 200
- 920 GOSUB 240: GOSUB 270: IF A( 4)=1 THEN 925
- 922 IF A(7)=1 AND X=5 THEN 924

```
923 GOTO 200
 924 GOSUB 290: GOTO 200
 925 GOSUB 280: GOTO 200
 950 GOSUB 250: GOSUB 230: GOSUB
     260: GOSUB 290: GOTO 200
 960 GOSUB 250: GOSUB 220: GOSUB
     240: GOSUB 280: GOTO 142
 970 GOSUB 240: GOSUB 270: GOTO
 980 GOSUB 260: IF RND (8)>1 THEN
     GOSUB 300
 981 GOTO 151
 990 GOSUB 290: GOSUB 250: GOTO
     152
1000 GOSUB 260: GOSUB 300: GOTO
     173
1010 GOSUB 240: IF RND (8)>1 THEN
     GOSUB 270
1011 GOTO 174
1020 GOSUB 280: GOSUB 250: GOTO
     175
1030 GOSUB 250: GOSUB 260: IF A(
     5)=1 AND RND (4)>1 THEN GOSUB
     300
1031 GOTO 182
1040 GOSUB 250: GOSUB 240: IF A(
     5)=1 AND RND (4)>1 THEN GOSUB
     270
1041 GOTO 193
Special scoring routines for
strikes & spares.
1100 C(G-2+K*13-13)=C(G-3+K*13-13
     )+20+RR
1105 VTAB 2*K+20: TAB G*3-6: PRINT
     C(G-2+13xK-13):
1106 IF B(G+13xK-13)=20 THEN 500
1108 GOTO 405
1110 C(G-1+13xK-13)=C(G-2+13xK-13)
     )+10+RR: IF G<12 THEN 1115
1111 GOTO 416
1115 VTAB 2xK+20: TAB Gx3-3: PRINT
     C(G-1+13xK-13);
1118 GOTO 416
1120 C(G+13*K-13)=C(G-1+K*13-13)
     +B(G+13xK-13)
1125 VTAB 2xK+20: TAB Gx3: PRINT
     C(G+13xK-13);
1128 GOTO 500
Variable logic for next frames,
counters, player updates, etc.
1130 G=G+1:I=1: GOTO 10
1140 G=10:K=2:I=0: GOTO 10
1150 G=G+1: GOTO 10
1170 G=G+1:K=1: GOTO 10
Check for spare, update score.
1200 B(G+13mK-13)=B(G+13mK-13)+10
     -J-RR: IF B(G+13*K-13)=10 THEN
1205 GOTO 400
Continuation of pin-reaction
```

subroutines.

```
1300 GOSUB 250: IF A(5)#1 THEN 200
     : GOSUB 290: IF RND (3)=1 THEN
     200: GOSUB 260: IF RND (3)=
     1 THEN 200: GOSUB 260: IF RND
     (3)=1 THEN 200: GOSUB 300
1301 IF RND (3)>0 THEN GOSUB 260
1302 IF RND (3)>0 THEN GOSUB 300
1305 GOTO 200
1350 GOSUB 250: IF A(5)#1 THEN 200
     : GOSUB 280: IF RND (3)=1 THEN
     200: GOSUB 240: IF RND (3)=
     1 THEN 200: GOSUB 240: IF RND
     (3)=1 THEN 200: GOSUB 270
1351 IF RND (3)>0 THEN GOSUB 240
1352 IF RND (3)>0 THEN GOSUB 270
1355 GOTO 200
Move scoring logic and print score.
1400 C(G-1+K*13-13)=C(G-2+K*13-13
     )+D+10: IF G>11 THEN 415
1405 VTAB 2xK+20: TAB Gx3-3: PRINT
     C(G-1+13xK-13);
1410 GOTO 416
Display frame number (Graphically).
1500 COLOR=C3: IF GG=1 THEN 1550
     : IF GG=2 THEN 1560: IF GG=
     3 THEN 1570: IF GG=4 THEN 1580
     : IF GG=5 THEN 1590: IF GG=
     6 THEN 1600
1510 IF GG=7 THEN 1610: IF GG=8 THEN
     1620: IF GG=9 THEN 1640: GOTO
     1630
1550 GOSUB 1710: GOSUB 1720: RETURN
1560 GOSUB 1700: GOSUB 1750: GOSUB
     1760: GOSUB 1720: GOSUB 1730
     : RETURN
1570 GOSUB 1700: GOSUB 1750: GOSUB
     1740: GOSUB 1730: GOSUB 1760
     : RETURN
1580 GOSUB 1710: GOSUB 1760: GOSUB
     1740: GOSUB 1750
1585 RETURN
1590 GOSUB 1700: GOSUB 1710: GOSUB
     1760: GOSUB 1740: GOSUB 1730
     : RETURN
1600 GOSUB 1700: GOSUB 1710: GOSUB
     1720: GOSUB 1730: GOSUB 1740
     : GOSUB 1760: RETURN
1610 GOSUB 1700: GOSUB 1750: GOSUB
     1740: RETURN
1620 GOSUB 1700: GOSUB 1710: GOSUB
     1720: GOSUB 1730: GOSUB 1740
     : GOSUB 1750; GOSUB 1760; RETURN
1630 VLIN 24,35 AT 16; GOSUB 1700
     : GOSUB 1710: GOSUB 1720: GOSUB
     1730; GOSUB 1740; GOSUB 1750
     : RETURN
1640 GOSUB 1710: GOSUB 1700: GOSUB
     1750; GOSUB 1760; GOSUB 1740
     : GOSUB 1730: RETURN
1700 HLIN 19,22 AT 24: HLIN 19,22
      AT 25: RETURN
```

1710 VLIN 24,30 AT 19: RETURN 1720 VLIN 29,35 AT 19: RETURN 1730 HLIN 19,22 AT 34: HLIN 19,22 AT 35: RETURN 1740 VLIN 29,35 AT 22: RETURN 1750 VLIN 24,30 AT 22: RETURN 1760 HLIN 19,22 AT 29: HLIN 19,22 AT 30: RETURN Delete all pins then check to see which pins are left to be replaced on screen. 2000 J=0: FOR A=1 TO 10:A(A)=0: NEXT 2005 FOR A=1 TO 10 2010 IF A=1 THEN 2020: IF A=2 THEN 2030: IF A=3 THEN 2040: IF A=4 THEN 2050; IF A=5 THEN 2060 2012 IF A=6 THEN 2070: IF A=7 THEN 2080: IF A=8 THEN 2090: IF A=9 THEN 2100: IF A=10 THEN Logic for accumulating total pins scored. 2020 Y=33:Z=9: GOTO 2200 2030 Y=35:Z=7: GOTO 2200 2040 Y=35:Z=11: GOTO 2200 2050 Y=37:Z=5: GOTO 2200 2060 Y=37:Z=9: GOTO 2200 2070 Y=37:Z=13: GOTO 2200 2080 Y=39:Z=3: GOTO 2200 2090 Y=39:Z=7: GOTO 2200 2100 Y=39:Z=11: GOTO 2200 2110 Y=39:Z=15: GOTO 2200 2200 IF SCRN(Y,Z)=C1 THEN 2210: GOTO 2250 2210 A(A)=1 2220 J=J+1 2250 NEXT A: RETURN Another sound generating routine. 2500 FOR I1=1 TO 2 2505 LT= PEEK (S)+ PEEK (S)+ PEEK (S)+ PEEK (S)+ PEEK (S) 2509 NEXT I1 2510 RETURN End of program. 5000 END

## **ENGINEER**

by David Bohlke translation by James Hagani

### Engineer is for an 8K Atari with a joystick

Have you ever had the urge to build a bridge but just couldn't find the time or place to construct one? If so, then this simulation is for you.

The object of this game is to successfully build a bridge from the ground up. You have been hired by the San Francisco Public Works Commission to rebuild the famous Golden Gate which was recently destroyed by a powerful invasion from space. You must connect the two blocks at the top of the screen. You do so by placing beams from the bottom until you can support the connecting beams across the top.

There are only a few rules, as you are your own boss. You must have the right end of the beams supported by either another beam or the rocky cliffs on the side. The only other item to be aware of is the ever-present inspector, who will walk up and down during construction. All he asks of you is that you lay beams below his feet

only (so you can't drop one on his head).

The game itself is simple to play and win, so the challenge is in completing the entire work in as few days as possible. To play, all you need is an 8K Atari with one joystick, which goes into the leftmost slot.

#### **VARIABLES**

DA---days of construction so far. X,Y---location of inspector M,N---location of pointer on screen W---if 1 then move inspector left, if 0 then move him right

10 GRAPHICS 0:POSITION 13,0:? "BRIDGE BU ILDER":POSITION 19,1:? "BY":POSITION 14, 2:? "JAMES HAGANI"
15 POKE 752,1:OPEN #2,4,0,"K:"
20 ?:?:? "YOU ARE NOW AN OFFICIAL ENG INEER!!!":? "YOUR MISSION IS TO BUILD A BRIDGE"
25 ? "CONNECTING THE TWO BLOCKS AT THE TOP":? "OF OF THE SCREEN. YOU DO SO BY PLACING";
30 ? "BEAMS BELOW THE INSPECTOR'S FEET."
:? "SIMPLY MOVE THE POINTER TO THE PLACE
35 ? "WHERE YOU WISH TO PLACE THE BEAM, THEN";? "ENTER THE DIRECTION YOU WISH TO SET"
40 ? "THE BEAM. TRY TO CONSTRUCT THE BRI DGE":? "IN AS FEW DAYS AS POSSIBLE.":?:
7 " HIT ANY KEY TO BEGIN..."

Set colors and smarkic mode

150 GRAPHICS 5:SETCOLOR 2,0,0:POKE 752,1 :SETCOLOR 1,11,10:SETCOLOR 0,15,0:SETCOL OR 4,8,4 155 COLOR 1

Draw blocks at top and random valley.

160 FOR X=0 TO 79:PLOT X,39:NEXT X 165 PLOT 0.8:DRAWTO 5.8:PLOT 0.9:DRAWTO 5,9:PLOT 79.8:DRAWTO 74.8:PLOT 79.9:DRAW TO 74.9 170 Y=10:D=71:X=4 190 PLOT 0.Y:DRAWTO X+3.Y:PLOT 79.Y:DRAW

290 Y=Y+1:IF INT(RND(1)\*10)>3 THEN X=X+1:D=D-2

210 IF Y=39 THEN 220 215 GOTO 190

Set up Inspector's initial position and then draw him.


220 X=29+INT(RND(1)\*17):Y=38 230 GOSUB 1030

Place beam pointer on screen, not on a present beam or part of valley.

240 M=INT(RND(1):31)+25:N=0
260 LOCATE M.N+1.XX
262 IF XX(>0 THEN 280
270 N=N+1:GOTO 260
280 N=N-10:IF NX0 THEN N=0
285 ? :? :? :? "USE JOYSTICK TO MOVE
BEAM POINTER...":? " DAY # ";DA+1;"
OF CONSTRUCTION.":?
290 COLOR 2:PLOT M.N:PLOT M+1.N

Get input from joystick on movement of beam

320 FOR XX=1 TO 20:NEXT XX:C=STICK(0):IF C=15 THEN 320 330 IF C=7 THEN 380 340 IF C=11 THEN 400 360 IF C=13 THEN 420 360 IF C=14 THEN 424 370 GOTO 290



Check to see if beam should be placed. Move it right, left, down, or 390 LOCATE M+2,N,XX\*IF XXXX0 THEN 440 390 COLOR 0:PLOT M,N:PLOT M+1,N:M=M+2:CO LOR 1:GOTO 290
400 LOCATE M-1,N,XX:IF XXX:00 THEN 440 410 COLOR 0 PLOT M.N.PLOT M+1.N.M=M-2:CO LOR 1:GOTO 290 420 LOCATE M.N+1.XX:IF XXX:0 THEN 440 COLOR Ø PLOT M.N. PLOT M+1, N. N=N+1 CO LOR 1:GOTO 290
424 COLOR 0:FLOT M.N:PLOT M+1,N:N=N-1:IF HK1 THEN N=1 425 COLOR 2 GOTO 290 If beam is at or below Inspector's

feet then move is legal; otherwise, sive error message

440 IF NKY THEN ? \*? "STICK MUST START B ELOW INSPECTOR!!" COLOR 0: PLOT M.N: PLOT M+1, N: COLOR 1 450 IF NOY THEN FOR I=1 TO 200 SOUND 0.3 6,36,36 NEXT I SOUND 0.0,0,0 GOTO 240

Which way to place new beam?

460 ? -? -? " USE JOYSTICK TO SET BE AN" ? "IN EITHER! OR DIRECTION" 465 ? "TO SET IN DIRECTION, PRESS BUTT 480 D=0 C=STICK(0) CC=STRIG(0) IF C=15 A

MD CC=1 THEN 488 482 IF C=14 THEN C=1:II=18 483 IF CC=0 THEN C=2 II=18 484 IF C=7 THEN C=3 II=18 485 IF D:1 OR D:3 THEN 480

Another day of work completed!!! 510 DA=DA+1 M1=M N1=M

Draw beam and check if beam should

520 FOR I=1 TO 18 525 SOUND 0 190.60.100 FOR XX=1 TO 10 NE XT XX:SOUND 0.0.0.0 530 IF MO76 OR NK4 OR NK2 THEN 620

540 COLOR 2: PLOT M.N: PLOT M+1.N

550 LOCATE M+2.NUXX:IF XXXX0 AND XXXXX T HEN 779

569 ON D GOTO 579,589,599,608

570 I=I+INT(RMO(1)\*2):N=N-1:I1=I1+1:GOTO

580 M=M+1:N=N-1:GOTO 610 590 M=M+1:GOTO 610

600 M=M+1 N=N+1

610 NEXT J Check if right side of beam is supported. If not, erase it, buzz, and try again.

620 LOCATE M+2.N-1.XX:IF XXX:00 AND XXX:03 OR D=1 THEN 770

639 M=M1 N=N1

650 ? :? :? "RIGHT END OF BEAM MUST BE S UPPORTED!":? :00=1:FOR I=1 TO 200:SOUND 0,36,36,36:NEXT I:SOUND 0,0,0,0

IF QQ=19 THEN QQ=18

672 FOR I=1 TO QQ COLOR @ PLOT M.N. PLOT M+1.N

675 SOUND 0,100,60,100 FOR XX=1 TO 10 NE XT XX:SOUND 0,0,0,0

690 ON D GOTO 690,700,710,720 690 N=N-1:GOTO 730 700 M=M+1:N=N-1:GOTO 730

710 M=M+1:GOTO 730

720 M=M+1:N=N+1 730 IF N(2 THEN 750

740 NEXT I

750 REM 769 COTO 249

779 SOUND 0,0,0,0 IF N=0 THEN N=1 GOTO 7

780 N=0

Inspection; move Inspector left on right, up and down.

790 ? " INSPECTION . . ": 810 FOR I=1 TO INT(RND(1)%40)+10 829 SOUND 0,60,6,10 SOUND 0,0,0,0 GOSUB 1959 830 IF W=1 THEN 980

840 LOCATE X-2,Y+1,X1:LOCATE X,Y+1,X2:LO CATE X+2,Y+1,X3:IF X1=0 AND X2=0 AND X3= 0 THEN Y=Y+1:GOTO 910

850 LOCATE X-1, Y, XX: IF XX=0 THEN X=X-1:G OTO 918

860 LOCATE X,Y-1,XX:IF XX=0 THEN Y=Y-1:G OTO 910

870 GOTO 910 888 LOCATE X+1,Y+1,XX:LOCATE X+3,Y+1,X1: LOCATE X,Y+1,X2:IF X2=8 AND XX=8 AND X1=

0 THEN Y=Y+1:GOTO 910 890 LOCATE X+3,Y,XX:IF XX=0 THEN X=X+1:G

OTO 918

900 LOCATE X, Y-1, XX: IF XX=0 THEN Y=Y-1:G OTO 910

910 GOSUB 1030: IF Y(6 OR X(5 OR X)69 THE N 970 928 NEXT 1

Check to see if bridge is complete (Beams must extend from top left block to toe right block)

930 REM 960 FOR I=5 TO 75:FOR J=5 TO 10 970 LOCATE I.J.XX:IF XXX:0 THEN 990 980 NEXT J:GOTO 240 990 NEXT I

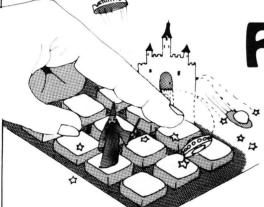
You have finished the same. Print outcome and start again

1888 FOR Z=1 TO 5:FOR Z1=280 TO 50 STEP
-7:SOUND 0.21,10,7:SOUND 1.21+7.10,7:SOU
ND 2.21+14.10,7:NEXT Z1:NEXT Z
1885 ? "YOU'UE FINISHED!!!!!!!!!!!!! IT TOOK
YOU":? "A TOTAL OF ";DA;" DAYS!!!!!!!
1887 FOR X=0 TO 2:SOUND X.0.0,0:NEXT X
1810 ? "PRESS ANY KEY TO PLAY AGAIN......":GET #2,4:RUN

Subroutine to draw Insector in his black suit.

1030 COLOR 3: PLOT X, Y: PLOT X+1, Y-1: PLOT X+2, Y: PLOT X+1, Y-3: PLOT X, Y-2: PLOT X+1, Y -2:PLOT X+2,Y-2:RETURN

Erase Insector so he can be redrawn. 1858 COLOR 0: PLOT X, Y: PLOT X+1, Y-1: PLOT X+2, Y: PLOT X+1, Y-3: PLOT X, Y-2: PLOT X+1, Y-2: PLOT X+1, Y-2: PLOT X+2, Y-2: RETURN জ



## Fantasy at your fingertips



## APPLE



Morloc's Tower . . . . . . \$14.95 (c) Morloc's Tower . . . . . \$24.95 (d) Datestones of Ryn .... \$14.95 (c) Datestones of Ryn .... \$19.95 (d) Starfleet Orion ...... \$19.95 (c) Starfleet Orion ...... \$24.95 (d) Rescue at Rigel...... \$19.95 (c) Rescue at Rigel ..... \$24.95 (d) Temple of Asphai.... \$29.95 (d) Invasion of Orion . . . . \$19.95 (c) Invasion of Orion . . . . \$24.95 (d)



Rescue at Rigel	\$19.95 (c)
Rescue at Rigel	\$24.95 (d)
Datestones of Ryn	\$14.95 (c)
Datestones of Ryn	
Starfleet Orion	\$19.95 (c)
Starfleet Orion	\$24.95 (d)
Invasion of Orion	\$19.95 (c)
Invasion of Orion	\$24.95 (d)
Temple of Asphai	
Temple of Asphai	\$24.95 (c)
Morloc's Tower	
Morloc's Tower	

## TRS-80 💻 PET 🛣

Starfleet Orion	\$19.95 (c)
Rescue at Rigel	\$19.95 (c)
Temple of Asphai	\$24.95 (c)
Invasion of Orion	\$19.95 (c)
Datestones of Ryn	\$14.95 (c)
Morloc's Tower	

## Software Exchange

6 South St., Milford, NH 03055 Order TOLL-FREE

1-800-258-1790 (In NH call 673-5144)



## MAD SCIENTIST



by Thomas Hamlin III

## Mad Scientist is an S-80 program requiring at least 16K.

Have you ever felt the urge to go adventuring, but were foiled by a severe deficiency of giants, dragons, and mad scientists in your neighborhood? Well, here's your chance!

It will be your task to enter the mad scientist's haunted house, rescue the fiend's beautiful daughter, and get out of the house before it's blown sky-high after about 225 turns. It won't be easy! The daughter's room cannot be entered until a certain event has occured. Secret passageways will bar your path. Monsters will pop up at inopportune moments and try to kill you, as is their custom. The directional compass in the lower corners of the screen won't show you everything!

You get things accomplished in this game by use of one - or two word keys such as "GO NORTH" and "SCORE." Finding these will be part of the fun. Let it be a challenge to you!



#### NUMERIC:

BU 1 when fence on, else -1. DA 1 when have daughter, else 0. FL 2 before door passed, 1 just after, 0 after door passed. F2 1 after fence goes on, else 0. GS 1 if ghost, 0 if skeleton. LF 1 if no weapon, else 0. MV moves gone (score). NR prospective next room. OE 1 when door passed, else 0. OL room you're in for monster random reposition routine. PP Print position to start input. RM room you're in. SH ammo left. TIME multiplied by 100 for delay WZ 1 when trap door just passed, X flashing "ENTER" timing, array initialization loop. XE cursor-blink timing loop. XP directions obvious (for compass) loop. Y array initialization loop. Z program wait loop.

### CURSOR BLINK AND LINE INPUT ROUTINE DISSECTION

This routine has many advantages over the usual INPUT statement and is one you will probably wish to include in your own programs. The blinking cursor draws attention to the fact that input is required. Leading blanks, colons, commas and quotation marks may all be input. No question mark is automatically generated and there is no messy linefeed when you hit ENTER. Nurse! Hand me my scalpel!

5000 Print the cursor at the assigned position plus the length of the string being input. If no key is hit for 40 iterations of the XE loop, print a blank over the cursor. If no key is hit for 40 more iterations, start over.

5010 If the key hit was ENTER, print a blank where the cursor is and return to the main program.

print a blank where the cursor is and return to the main program. 5020 If the key hit was backspace, start over if the entered string has no length; if it does, truncate the rightmost character, print blanks where the string was, print the new string and start over. Note that this line is necessary as otherwise the string would look shorter, but would actually have a backspace added to it.

5030 Add the key to the end of the input string, print the new string, and start over.

Note also that the input string must be nulled before this routine is accessed, i.e., WH\$="".



#### VARIABLE TABLE

#### ARRAY:

A room connections in order, N, E, S, W, U, D.

A\$ room descriptions.

AR rooms where special things happen - i.e., door shuts behind you. AR (Room #) = 1 for special rooms.

GW\$ monsters.

M new direction accessible when secret passage found.

MO new room accessible when secret passage found.

MO\$ moveable objects.
SG\$ killed-monster messages.
ZE print positions for compass
dots.

#### STRING:

CO\$, UD\$ N, E, S, W, and U, D compasses, respectively.
EF\$, NM\$, TD\$ special messages.
GM\$, OD\$ special commands.
MO\$ object to move.
WA\$ direction to go.

WH\$ command input - built from WY\$.

WP\$, RU\$ game over-play again? inputs.

WY\$ letter input.

- Lines 5-80: Program set-up: initialization of variables and printout of instructions.
- 5 REM x MAD SCIENTIST x VERSION 2.7 APRIL 26, 1980 COPYRIGHT (C) 1980 TOM HANLIN SPRINGFIELD, VIRGINIA
- 10 CLS:CLEAR500:DEFINTA-Y:RANDOM:DIMMO\*(64),MO(64),M(64),A\*(64),A(64,6),AR(64):TD\$="A TRAP DOOR OPENS UP BENEATH YOUR FEET!
  YOU'RE FALLING DOWN A
- CHUTE!":FLAG=2:GH\$="GET MAP":OD\$="OPEN DOOR":AR(4)=1:AR(8)=1:AR(12)=1:AR(14)=1
- 20 GMs(1)="THE GHOST":GMs(0)="OLD BONY ":PRINT TAB(19)"M A D S CIENTIST
- ":ZE(0)=709:ZE(1)=841:ZE(2)=965:ZE(3)=833:ZE(4)=765:ZE(5)=1021:E F\$="YOU DON'T WANT TO GO THAT WAY- THERE'S AN ELECTRIFIED FENCE!
- 30 PRINT" IT IS YOUR MISSION TO RESCUE THE MAD SCIENTIST'S BEAU TIFUL
- Daughter from his Haunted Mansion. There are many Hidden
  Passagemays (of Course!) MHICH may be found all over the House.
  ALSO HIDDEN SOMEWHERE IN THE HOUSE IS A MEAPON, MHICH MAY PROVE
- 40 PRINT"USEFUL IF YOU RUN INTO ONE OF THE RESIDENT MONSTERS, TH OUGH
- THEY MAY BE SUCCESSFULLY DEALT WITH IN OTHER MAYS. 'SCORE' TELLS YOU THE MOVES YOU'VE GONE-- THE REMAINING COMMANDS YOU MUST DISCOVER FOR YOURSELF!
- 45 RN=150+RND(150):M(1)=6:M(11)=6:M(15)=3:M(18)=3:MO(15)=19:MO\$(15)="BOOKCASE":NM\$="NEVER MIND, IT'S A ROAD MAP OF TRANSYLVANIA! ":LF=1:GOSUB6000:CLS:PRINT"THE DAUGHTER CAN'T BE REACHED TIL A C ERTAIN ROOM'S BEEN":MO\$(1)="TABLE":MO(1)=24
- 50 PRINT"ENTERED; KEEP THIS IN MIND DURING YOUR EXPLORATIONS. Y
- GIVEN THE OBVIOUS DIRECTIONS YOU CAN GO IN THE LOMER CORNERS OF THE SCREEN. SHUT DOORS AND SECRET PASSAGENAYS ARE NOT SHOWN, 60 PRINT"SO USE YOUR INTUITION IF YOU THINK EITHER MIGHT BE NEAR BY.
- HAVE A NICE TRIP, BEHARE OF THE GHOSTS, WATCH OUT FOR THE MAD SCIENTIST, AND, ABOVE ALL, DO RESCUE THE BEAUTIFUL DAUGHTER!

  70 FORX=1T064:READA\$(X):FORY=1T06:READA(X,Y):NEXTY,X:RH=51:MO\$(1
  8)="PAINTING":MO(18)=20:MO\$(11)="CARPET":MO(11)=31:CO\$=" N"+CHR
  \$(26)+STRING\$(3,24)+"N + E"+CHR\$(26)+STRING\$(3,24)+"S":AR(18)=1:AR(29)=1:AR(35)=1:AR(4)=1
- 80 SG\$(1)="ZZZZZAP! THE CHOST DISAPPEARS IN A CLOUD OF STEAM!":
  SG\$(0)="ZZZORCH! THE SKELETON TURNS INTO A PILE OF ASHES!":GOSU
  B6000:CLS:UD\$="U"+CHR\$(26)+CHR\$(24)+"+"+CHR\$(26)+CHR\$(24)+"D":BU
  =1:REM \*\*\* ABOVE HAS SET-UP: MAIN PROGRAM BELOW
- 100 PRINT@829,UD\$;:PRINT@71,CD\$;:PRINT@0,A\$(RM);:FORXP=1TO6:IFA
  (RM.XP)>0THENPRINT@ZE(XP-1).CHR\$(140)::NEXTELSENEXT
- Lines 105-150: Get command. If movement, print appropriate message if move is illegal. If number of moves is greater than a predetermined number, blow up house and terminate game.
- 105 PP=349; MHs="":PRINT@330,"MHAT DO ME DO NOM? ";:GOSUB5000:IFL
  EFT\$(MHs,3)="GO "ANDLEN(MHs)>3THENMA\$=MID\$(MHs,4,1)ELSE260
  110 IFMA\$="N"THENNR=A(RM,1)ELSEIFMA\$="E"THENNR=A(RM,2)ELSEIFMA\$=
  "S"THENNR=A(RM,3)ELSEIFMA\$="W"THENNR=A(RM,4)ELSEIFMA\$="U"THENNR=
- "S"THENNR=A(RM,3)ELSEIFWA\$="W"THENNR=A(RM,4)ELSEIFWA\$="U"THENNR=A(RM,4)ELSEIFWA\$="U"THENNR=A(RM,5)ELSEIFWA\$="U"THENNR=A(RM,6)ELSEPRINT@601,"SAY WHAT!?!?!";

  "TIME=15:GOTO610
- 120 MV=MV+1:1FMV>RNTHENCLS:PRINT"YOU SHOULD HAVE MOVED FASTER! THE MAD SCIENTIST SLIPPED WITH
- ONE OF HIS POTIONS AND BLEN THE NHOLE HOUSE OFF THE HAP!

- ":INPUT"HANT TO TRY AGAIN"; HP\$:IFLEFT\$(NP\$,1)="Y"THENRUNELSEPRIN T:END
- 130 IFNR--1THENPRINT0578,EF\$;:TIME=15:GOTO610ELSEIFNR--2THENPRINT0661,"YOU CAN'T GO THAT WAY!":TIME=14:GOTO610ELSEIFNR--3THENPRINT0599,"THE DOOR IS SHUT.";:TIME=15:GOTO610
- 140 IFNR=-4THENPRINT@598, "THE DOOR IS LOCKED!";;TIME=15:GOT0610E LSEIFNR=-5THENPRINT@586, "DON'T BE CHICKEN! THE GATE IS TO THE S OUTH!";TIME=15:GOT0610
- 150 IFNR=-6THENPRINTE596,"YOU'RE OUT OF YOUR MIND!";;TIME=20:GOT 0610ELSEIFRND(30)=30THENPRINTE330,CHR\$(31);;GOTO2500ELSEIFRN=1TH ENA(37.6)=27
- 160 IFNR=4ANDDA=1ANDBU=-1THENA(4,1)=35:RM=NR:CLS:GOTO100ELSEIFRM =17ANDRND(10)
- Line 190: Update room number if changed. If room not special, branch back to line 100. If command was not "GO...", continue.
- 190 RM=NR:CLS:IFAR(RM)=OTHEN100
- Lines 200-240: Special rooms: end game, move door, electrify
  fence, etc.
- 200 IFRM=12ANDLF=1THENPRINT0711,"THERE'S A LASER GUN ON THE TABLE IN FRONT OF YOU.";:GOTO100ELSEIFRM=12THENAR(RM)=0:CLS:GOTO100ELSEIFRM=4ANDDA=1ANDBU=1THENPRINT0725,"THE FENCE IS STILL ON!";:GOTO100
- 210 IFRM=14THENPRINTA\$(RM):FORX=1T05000:NEXT:NR=1:G0T0190
- 220 IFRM-BANDFLAG=1THENPRINTEO,A\$(RM);:PRINTE592,"THE DOOR SLAMS SHUT BEHIND YOU!"::FLAG=0:TIME=30:GOTO610
- 225 IFRM-4ANDF2=0THENPRINT@0,A\$(RM);:PRINT@576,"THE GATE CLICKS SHUT BEHIND YOU, AND YOU HEAR A SOFT HUM AS THE
- FENCE IS ELECTRIFIED!"; BU=1:TIME=45:F2=1:GOTO610ELSEIFRH=4ANOFL =2THENCLS:GOTO100ELSEIFRH=8THENCLS:GOTO100
- 230 IFRM=35THENPRINTA\$(RM):PRINT"IT TOOK YOU"HV"HOVES.
- WANT TO TRY AGAIN";:INPUTRUSELSE250
  240 IFLEFT\$(RU\$,1)="Y"THENRUNELSEPRINTSTRING\$(4,26):END
- Lines 250-400: Commands other than movement check legality according to flags, current room location, etc. and enact command if ok; set flags, change room, etc., else print appropriate message.
- 250 REM COMMANDS OTHER THAN "GO #"
- 260 IFRM=18ANDWH\$="FLIP SWITCH"THENBU=-BU:GOTO4000
- 270 IFRH=29ANDDA=0ANDHH\$="GET DAUGHTER"THENPRINT@589, "OK, YOU'VE
- GOT THE DAUGHTER; LET'S GO!";;:TIME=20:DA=1:GOTO610ELSEIFRM=29AN
  DNHS="GET DAUGHTER"THENPRINT0592,"YOU'VE ALREADY GOT HER, STUPID
  !"::TIME=20:GOTO610
- 280 IFLEFT\$(NH\$,5)="MOVE "THENIFMO\$(RM)=""THENPRINT@580,"THERE'S NOTHING HERE YOU CAN MOVE. TRY SOMETHING ELSE.":TIME=15:GOTO61 0:REM \*\* SEE IF MOVEABLE OBJECT IN ROOM
- 290 IFLEFT\$(NH\$,4)="MOVE"ANDLEN(NH\$)<6THENPRINT@600,"MOVE NHAT?? !?!!":TIME=15:GOTO610ELSEIFLEFT\$(NH\$,4)<>"MOVE"THEN320
- 300 MO\$=RIGHT\$(WH\$,LEN(WH\$)-5):IFMO\$=MO\$(RM)THENA(RM,M(RM))=MO(R M):PRINT@(57-LEN(MO\$))/2+448,MO\$" MOVED.";:PRINT@(26-LEN(MO\$))/2 +512,"THE "MO\$" WAS COVERING A SECRET PASSAGEMAY!";:TIME=20:GOTO 610
- 310 PRINTE(54-LEN(MO\$))/2+576,"HHAT "MO\$"?!?!?";:TIME=15;GOTO610
  320 IFLEFT\$(NH\$,5)="SCORE"THENPRINTE658,"YOU'VE GONE"MV"MOVES SO
  FAR.";:TIME=20:GOTO610ELSEIFNH\$="GET LASER"ANDRH=12ANDLF=1THENL
  F=0:PRINTE534,"YOU'VE GOT THE LASER";:SHOTS=5:TIME=20:GOTO610
- 330 IFM-M="GET LASER"ANDLF=0THENPRINT@594, "YOU'VE ALREADY GOT IT, STUPID!";:TIME=15:GOTO610
- 335 IFSH>0ANDLEN(HH\$)>5ANDLEFT\$(HH\$,5)="SHOOT"ANDLF=OTHENPRINT@6 03,"ZZZZZATTT:";;SH=SH-1:PRINT@661,"YOU HAVE"SH"SHOTS LEFT.";:TI ME=25:GOTO61@LSEIFLEFT\$(HH\$,5)="SHOOT"ANDLF=0ANDSHOTS>OTHENPRIN T@602,"SHOOT WHAT?";:TIME=15:GOTO610
- 340 IFLEFT\$(NH\$,5)="SHOOT"ANDLF=OTHENPRINT@598,"YOU'RE OUT OF AM

MO!";:TIME=15:GOTO610ELSEIFLEFT\*(NH\*,5)="SHOOT"THENPRINT@589,"YO U DON'T HAVE ANYTHING TO SHOOT WITH!";:TIME=15:GOTO610ELSEIFWH\*= GM\*ANDRM=16THENPRINT@586,NM\*;:TIME=20:GOTO610

345 IFDA=0ANDRM=29THENPRINT0592,"THE DAUGHTER IS HERE!";;GOT0100 ELSEIFRM=29ANDDA=1THENCLS:GOT0100ELSEIFLEFT\$(NH\$,3)="RUN"THENPRI NT0594,"MHAT IS THERE TO RUN FROM?!";;TIME=15;GOT0610

350 IFOE=1ANDOA=0ANDRM=4THENPRINT@0,A\$(RM);:PRINT@576,"HEY! YOU (LITERALLY!) CAN'T LEAVE WITHOUT THE GIRL! GD BACK!";:TIME=30: G0T0610

360 IFRM=38ANDMH\$=0D\$THENA(38,3)=8:FLAG=1:PRINT@601,"DOOR OPENED .":TIME=15:DE=1:GOTO610

370 IFRM=BAND(WH\$=OD\$ORWH\$="UNLOCK DOOR")THEMPRINTE598,"THE DOOR HON'T OPEN!";;TIME=20;GOTO610ELSEIFRM=38ANDWH\$="UNLOCK DOOR"THE NPRINTE600,"IT ISN'T LOCKED.";;TIME=15;GOTO610

390 IFWHS="PULL RING"ANDRH=22THENPRINT0576,TD\$;;FORZ=1T04000;NEX T;RH=18;WZ=1;CLS;GOT04000ELSEIFWHS="FLIP SWITCH"THENPRINT0602,"W HAT SWITCH?";;TIME=15;GOT0610ELSEIFWHS="PULL RING"THENPRINT0603, "WHAT RING?";;TIME=15;GOT0610

400 IFLEFT\$(WH\$,3)="GET"THENPRINT@576+(46-LEN(WH\$))/2,"I DON'T S
EE A";RIGHT\$(WH\$,LEN(WH\$)-3);"!";;TIME=15;GOTO610ELSEPRINT@599,"
I DON'T KNOW HOW!";;TIME=15;GOTO610

Lines 410-600: Room data: description, rooms reached by going
 N, E, S, W, U, D respectively. Negative rooms will
 generate error messages.

410 REM DATA- DESCRIPTION, N E S N U D
(FOR NEGATIVES, SEE LINES 120-152)

420 DATA"YOU'RE LYING ON A TABLE. COLD GREEN FLAMES DANCE AROUN D YOU.",-2,-2,-2,-2,-2,-2,"YOU'RE SURROUNDED BY HEMBANE, BELLADO NNA, AND ACONITE. THIS

MUST BE THE HERB GARDEN.",-1,3,-2,-1,-2,-2

430 DATA"THIS IS THE FRONT LAWN. THE MINDOWS OF THE HOUSE APPEA R TO BE

MATCHING YOU.",-1,4,-2,2,-2,"YOU'RE ON A LONG, COBBLED DRIVEN AY.",-1,5,38,3,-2,-2

440 DATA"THIS IS A GRAVEYARD. THERE ARE TOMBSTONES LYING ABOUT, AND TN

THE MIDDLE OF THE PLOT THERE IS A MAUSOLEUM.",-1,-1,-2,4,-2,-2
450 DATA"THE LIVING ROOM. A HUMAN SKULL HANGS OVER THE FIREPLAC

IS THE ONLY SOURCE OF ILLUMINATION IN THE ROOM.",-2,7,11,-2,-2,-2,"OVERSTUFFED CHAIRS ARE SCATTERED AROUND THE ROOM. THIS MUST

THE PARLOR.",-2,8,-2,6,-2,-2

460 DATA"YOU'RE INSIDE THE DOORHAY.",-4,9,-2,7,-2,-2,"YOU'RE AT THE BOTTOM OF A LONG STAIRCASE.",-2,-2,8,10,-2,"YOU'RE ON A LANDING BETWEEN FLOORS.",-2,-2,-2,-2,2,9

470 DATA"THERE'S A BEAUTIFUL PERSIAN CARPET COVERING THE FLOOR A NO A

LARGE TAPESTRY ON THE WEST WALL.",6,12,15,-2,-2,-2,"THE WEST SID E OF AN ENORMOUS LABORATORY. BEAKERS OF BUBBLY,

ERRR, BUBBLING BEAKERS, AND RETORTS SURROUND YOU."

490 DATA-2,13,-2,11,-2,-2,"THE MIDDLE OF THE LABORATORY. A HUGE CONTRAPTION WITH BLINKING

LIGHTS AND WHITERING TAPE REELS TAKES UP AN ENTIRE WALL. I THINK IT'S SOME KIND OF SOPHISTICATED HI-FI SYSTEM."

500 DATA-2,14,17,12,-2,-2,"OH OH! THE MAD SCIENTIST IS HERE! (S ERVES YOU RIGHT FOR

SNOOPING AROUND IN HIS LABORATORY!)

HE ZAPS YOU AND CARRIES YOU OFF!",-2,-2,-2,13,-2,-2

510 DATA"THERE'S A BOOKCASE AT THE SOUTH END OF THE ROOM.",11,-2,-2,-2,50,-2,"AHA! THERE'S A MAP IN THE MIDDLE OF THE ROOM!",-2,17,-2,-2,-2

520 DATA"THE FLOOR IS COVERED WITH SLIPPERY GOO! IT MAY BE HARD TO GET

OUT OF HERE!",13,-2,-2,16,-2,-2,"THERE'S A LARGE PAINTING ON THE SOUTH WALL. NEXT TO THE

PAINTING IS A SMITCH MITH A L.E.D. READOUT ABOVE IT.",-2,-2,-2,-2,-2

521 DATA"YOU'RE IN A LONG, DARK HALLHAY.",15,42,-2,-2,-2,-2 530 DATA"DOWN A DARK HALL.",-2,-2,43,-2,-2,"YOU'RE ON A CREAK Y BALCONY OVERLOOKING THE GRAVEYARD. DANK

GHOST-LIKE MISTS SMIRL AROUND THE GRAVESTONES,",24,-2,-2,64,-2,-

540 DATA"YOU'RE AT THE TOP OF A LONG STATERCASE. A BRONZE RING I

EMBEDDED IN THE FLOOR NEXT TO YOUR FEET.",-2,-2,23,30,-2,10,"THE FOOT OF A STAIRWAY.",22,-2,-2,36,-2,"THIS IS THE BELFRY. A CARPET OF BATS CLINGS TO THE CEILING."

550 DATA36,-2,21,25,-2,-2,"A PLACARD ON THE NORTH HALL PROCLAINS THIS TO BE 'THE BAT-ROOM'.",41,24,-2,26,-2,-2,"MOON ROOM. FLAS HING LETTERS SPELL 'BEAUTIFUL DAUGHTER NEAR' !",37,25,-2,61,-2,-2,"THE FOOT OF A STAIRCASE.",29,-2,-2,49,37,-2

560 DATA"THE COMPUTER ROOM. AMONG OTHERS THINGS, THIS ROOM CONT ATMS A

48K RAM LEVEL II TRS-80 WITH A LINE PRINTER AND JOYSTICKS AND TWO DISK DRIVES AND A LIGHT PEN AND COLOR GRAPHICS AND...

ALL RIGHT, STOP DROOLING! LET'S MOVE ALONG!"

570 DATA30,-2,44,-2,-2,-2,"A BEDROOM.",-2,30,27,52,-2,-2,"SUN RO OM.",-2,22,28,-2,-2,-2,"A (HITHERTO-SECRET) PASSAGENAY.",33,-2,-2,-2,11,-2,"A DARK ROOM.",-2,39,-2,33,-2,-2,"A DARK ROOM.",-2,32,31,-2,-2,-2

580 DATA"THIS LOOKS LIKE THE END OF THE PASSAGENAY. A FAINT LIGHT

FILTERS IN FROM ABOVE.",-2,-2,40,-2.5,-2,"YOU'VE MADE IT! NICE JOB!",-2,-2,-2,-2,-2,-2,"YOU'RE AT THE HEAD OF A STAIRWAY.",-2,-2,24,-2,-2,23,"YOU'RE AT THE TOP OF THE STAIRS."

590 DATA-2,-2,26,-2,-2,"YOU'RE AT THE ENTRANCE.",4,-2,-3,-2,-2,-2,"DARK ROOM. YOU STUMBLE OVER AN OBJECT IN THE MIDDLE OF THE

ROOM.",-2,40,-2,32,-2,-2,"DARK ROOM. IT APPEARS SLIGHTLY LIGHTE R TO THE NORTH.",34,-2,-2.39.-2.-2

591 DATA"THE ROOM REEKS OF INCENSE. THERE'S A PENTACLE ENGRAVED ON THE

FLOOR, AND STRANGE FIGURES ARE PAINTED ON THE HALLS.",-2,-2,25,-2,-2,-2,"THE BLOODSHOT EYES OF A PAINTING ON THE SOUTH HALL SEEM TO BE

FOLLOWING YOU.",-2,43,-2,19,57,-2

592 DATA"A BLACK CAT HALKS SEDATELY ACROSS YOUR PATH.",-2,20,-2,42,-2,-2,"SUPPLY ROOM. JARS OF CHEMICALS, GLASS AND RUBBER TUBING, BOXES

OF RESISTORS, CANS OF TOADSTOOL SOUP AND BALES OF BAT FUR LINE THE HALLS.", 28, -2, 45, -2, -2

593 DATA"SUPPLY ROOM. BLANK DISKETTES, VARIOUS TOOLS, AND A HOLE HTDE

ADDRN THE WALLS. PICKLED PEOPLE PIECES ARE IN JARS BY THE CORNER.",44,55,-2,46,-2,-2,"THIS ROOM IS FULL OF CLOCKS AND WATCHES OF ALL KINDS- ALL

RUNNING BACKHARDS."

595 DATA-2,45,-2,47,-2,-2,"STRANGE TICKING NOISES CAN BE HEARD TO THE EAST.",48,46,56,-2,-2,-2,"THERE'S A HOLE IN THE SOUTHHEST CORNER OF THE FLOOR!",49,53,47,-2,-2,50,"HUFFLED SNORING NOISES ARE COMING FROM THE EAST"

600 DATA-2,-2,48,-2,-2,-2,"YOU'RE PRECARIOUSLY PERCHED ATOP A BO OKCASE.",-2,-2,-2,-2,48,15,"YOU'RE AT THE GATE OF THE HOUSE.",-5,-5,4,-5,-2,-2

Line 610: Time delay loop; change TIME×100 to TIME×XX (where XX is a number) to alter length of pauses.

610 FORZ=1TOTIME\*100:NEXT:CLS:GOTO100

Lines 2500-2560: Monster attack routine. Choose monster, get command. If command bad, end game. Otherwise, randomly select a new room, change nothing, or decrement ammuntion count as appropriate to the command and room you're in. Return to main program.

2500 PRINT@156," "CHR\$(170)STRING\$(2,183)CHR\$(149)" "CHR\$(26)STR ING\$(6,24)CHR\$(160)CHR\$(176)CHR\$(138)CHR\$(133)CHR\$(160)CHR\$(176)CHR\$(26)STRING\$(6,24)CHR\$(136)CHR\$(140)STRING\$(2,131)CHR\$(137)CHR\$(140):PRINT@320,"UH OH! A ";

2510 IFRND(2)=1THENGS=1:PRINT"GHOST";ELSEPRINT"SKELETON";:REM

2520 WH\$=""":PRINT" JUST POPPED OUT IN FRONT OF YOU!

WHAT ARE YOU GOING TO DO? ";;PP=410:GOSUB5000:IF((WH\$="SHOOT GHO ST"ANDGS=1)OR(WH\$="SHOOT SKELETON"ANDGS=0))ANDLF=0ANDSHOTS<1THEN PRINT@470,"YOU'RE OUT OF ANNO!";;WH\$=""

2530 IFLEFT\$(NH\$,3)="RUN"THENPRINT@576,"GOOD WORK! YOU OUTRAN "
GH\$(GS)"! (UNFORTUNATELY,

YOU GOT LOST IN THE PROCESS!)";:TIME=25:GS=0:GOT02550

2540 IF((WH\$="SHOOT GHOST"ANDGS=1)OR(WH\$="SHOOT SKELETON"ANDGS=0))ANDLF=0THENSH=SH-1:PRINT@583,SG\$(GS);:PRINT@661,"YOU HAVE"SH"S HOTS LEFT.";;GS=0:TIME=30:GOTO610ELSEPRINT@587,GM\$(GS)" GOT YOU!

BETTER LUCK NEXT TIME!

":END

2550 IF(RM<6ANDRM>1)ORRH=380RRH=51THENPRINT@610,CHR\$(31);;GOT061

2560 RM=RND(64):IFRM=0LOR(RM>1ANDRN<6):0RRM=350RRM=290RRM=120RRM=180RRM=51THEN2560ELSE610

Lines 3220-3260: Room DATA continued from lines 410-600.

3220 DATA"A BATHROOM. A LONE BAT HANGS FROM THE CURTAIN ROO.",- 2,29,-2,-3,-2,-2,"THE 'GAME ROOM'. THE ROOM'S LIBERALLY STREWN MITH IMPLEMENTS.

RANGING FROM THUMBSCREWS TO AN 'IRON MAIDEN',",-2,-2,-2,48,-2,-2 3230 DATA"A POOL (!) OF BRACKISH GREEN WATER COVERS MOST OF THE ROOM.

A PAIR OF BEADY EYES AND A BLUNT SNOUT ARE VISIBLE JUST ABOVE HATER.",-6,-2,55,-2,-2,-6,"THE ROOM SHELLS STRANGELY SHAMPY.",54,-2,59,45,-2,-2

3240 DATA"THE FLOOR, WALLS, AND CEILING OF THIS ROOM ARE COVERED WITH

MIRRORS.",47,57,-2,-2,-2,"SEVERAL BOARDS LIE AROUND A LARGE H

OLE IN THE FLOOR.",-2,58,-2,56,-2,42,"STAIRS COIL UP FROM THE CO RNER OF THE ROOM.",-2,59,-2,57,64,-2

3250 DATA"000, MUDDY TRACKS LEAD NORTH,",55,-2,-2,58,-2,-2,"THE YARD IS VISIBLE FAR BELON THROUGH THE NORTH MINDOW,",-2,-2,61,-2,-2,"A GIGGLING HEAD APPEARS IN THE CENTER OF THE ROOM AND SLOWLY

FADES OUT AS YOU HATCH, ", 60, 26, 62, -2, -2, -2

3260 DATA"A GOAT SKULL IS NAILED OVER THE NORTH DOOR.",61,63,-2,-2,-2,-2,"THE FLOOR IS COVERED BY A PEOPLE-HAIR RUG.",-2,64,-2,62,-2,-2,"A SPIRAL STAIRCASE WINDS DOWN INTO THE HOUSE.",-2,21,-2,63,-2,58

Lines 4000-4010; Fence readout update for trap door room.
4000 IFBU>0THEMPRINT0530, "THE READOUT SAYS, 'FENCE ON' ";ELSEIFB
UKOTHEMPRINT0530, "THE READOUT SAYS, 'FENCE OFF'";
4010 PRINT0349, CHR\*(203);:IFWZ=1THEMWZ=0;GOTD100ELSE100

Lines 5000-5030: Cursor-flash and line input routine. See detailed analysis.

5000 PRINT@PP+LEN(WH\$),CHR\$(95);:FORXE=1T040:WY\$=INKEY\$:IFWY\$=""THENNEXT:PRINT@PP+LEN(WH\$)," ";:FORXE=1T040:WY\$=INKEY\$:IFWY\$=""THENNEXT:GOTO5000:REM

\*\* FLASHING CURSOR/LINE INPUT FOR INPUT ROUTINE (5000-5030)

5010 IFWY\$=CHR\$(13)THENPRINT@PP+LEN(WH\$)," ";;RETURN 5020 IFASC(WY\$)=BANDLEN(WH\$)>0THENBUI\$=LEFT\$(WH\$,LEN(WH\$)-1);PRIN T@PP,STRING\$(LEN(WH\$)+2,32);;PRINT@PP,WH\$;;GOTO5000ELSEIFASC(WY\$ )=BTHEN5000

5030 WHS=WHS+WYS:PRINT@PP,WHS::GOTO5000

line 6000: Flashing "ENTER" for instructions paging.

6000 PRINTE980,"HIT =ENTER= TO CONTINUE";;FORX=1TO85;IFINKEY\$=CH R\$(13)THENRETURNELSENEXT;PRINTE984,CHR\$(199);;FORX=1TO85;IFINKEY \$=CHR\$(13)THENRETURNELSENEXT;GOTO6000;REM

\*\* FLASHING "ENTER" FOR INSTRUCTIONS PAGING



## ST80 has a smart terminal package for you!

All four programs include the ability to use an unmodified TRS-80 keyboard to produce RUB, ESC, and other control characters for time sharing, software control of the RS-232-C board, repeat key, bell, software support for the three most common upper/lower case hardware conversion, and line printer output.

#### **ST80\* UC**

Preset parity, word length, and baud rate (regardless of switch settings on the RS-232-C board) for THE SOURCE, MICRONET, and FORUM 80, automatic testing of the RS-232-C board, and even spooling of prepared messages on tape directly into FORUM 80 using a basic program supplied as a line listing. 4K Level II cassette, \$24.95

#### ST80\*

Reprogram your RS-232-C board from the keyboard, and run at different baud rates. Note: does not have auto testing of the RS-232-C or tape spooling. 4K Level II cassette \$49.95

#### **ST80\*D**

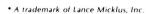
Connection time clock, option of user-created translation tables for keyboard, gathering and pre-formatting data to be sent directly from disk to host computer, spooling of received files to disk or printer, editing of received files, and auto logon. Use it with VTOS 3.1, and get device-driven I/O, job logging, and chaining. 32K disk programs, \$79.95

#### ST80\*III

ST-80 D with extra utility programs. 32K disk program, \$150.00

#### The Software Exchange

6 South St., Milford, NH 03055 ORDER TOLL-FREE: (In NH call 673-5144) **1-800-258-1790** 





## **ON-LINE SYSTEMS** HI-RES ADVENTURES

For 48K Apple II and Apple plus **MACHINE LANGUAGE** 





BOTH **ADVENTURES** CAN BE SAVED!

**#1 Mystery House** 

\$24.95 on disk

You are transported to the front lawn of a large, old Victorian house. Upon entering the house you find yourself enmeshed in murder, mystery, and intrigue from which you cannot escape until you solve the puzzles. One by one your friends are being murdered and it is up to you to find out who the killer is and why he is bent on mahyhem. But watch out, for the killer just might find you first! As you explore the house you will encounter puzzles to solve and hazards which must be overcome. The secret passageway might lead you to the answer.

\*Over 100 Hi-Res pictures for playing and watching your adventure!

\*All rooms in the house appear in full Hi-Res graphics, complete with objects you can carry, throw, drop, or ???

\*Speak to the computer in plain English - over 300 words!



#### #2 The Wizard and the Princess \$32.95 on disk

A princess in distress! Only you can rescue her from the clutches of an evil wizard and save your life. But to find the wizard and his castle, you must first cross deserts, mountains and oceans to reach an island, encountering strange beasts along the way. You will have to learn magic, navigate at sea, and search for buried treasure. This epic game should provide months of pleasure.

- \*Hundreds of Hi-Res pictures!
- \*Full 21 color Hi-Res graphics!
- \*By far the most ambitious graphics game ever written for the Apple.

### The Software Exchange

6 South St., Milford, NH 03055 (603) 673-5144

ORDER TOLL-FREE: (In NH call 673-5144)

1-800-258-1790



## CARDS

5

by John T. Philips

Cards is a subroutine for 16K S-80's.

Everybody plays cards and sometimes it seems that everyone is writing programs that play cards. No matter how sophisticated the programs are, however, all the user ever sees are the graphics on the screen and all he ever remembers is how specific he had to be when entering information (such as his choice of cards) into the computer.

This program provides two subroutines that can be incorporated into your own programs. The first subroutine will print the cards of the deck (including face cards) anywhere on the screen. Good-bye to rectangles labled "JH" that are supposed to represent the Jack of Hearts!! The second subroutine will accept a wide variety of input to represent the names of the cards. For example, if the card to be entered is the "six of clubs," the computer will accept "six of clubs," "sixofclubs," "6 of clubs," "6ofclubs," "6 clubs," "6C," "6ofC," "six of C,". . . almost anything a reasonable person might use to represent the six of clubs. The same wide variety of input is accepted for all the other cards of the deck.

The program is divided into four parts:

Part 1: Lines 10-90 provide the strings to be packed with graphics characters. Lines 60000-65000 have the graphics characters in DATA statements and the POKE routines to pack the strings. Once the super graphics strings M1\$-M7\$ and P1\$-P8\$ have been generated, lines 60000-65000 are deleted. The graphics strings can be SAVED on tape or SAVED on disk, but cannot be edited!

Part 2: Lines 100-133 comprise the subroutine (GOSUB100) which prints a supergraphics card on the screen. The routine requires values for

S- Suit value 1-4 (hearts 1, spades 2, diamonds 3, clubs 4)

V- Card value 1-13 (ace 1, jack 11, king 13)

X- The point on the screen to "print@" and used the supergraphics strings generated by Part 1. Each card is 11 characters wide and eight lines tall, so ten cards can be displayed on the screen at one time (at X = 0, 13, 26, 39, 52, 512, 525, 538, 551, and 564). The routine also returns V\$ card name (ace-king) S\$ suit name (heart-clubs) so if the routine is passed the values S = 2, V = 12, then PRINT "the"; V\$:

Part 3: Lines 200-374 comprise the subroutine (GOSUB200) which inputs A\$ - any

queen of spades."

"of"; S\$ will print "the

reasonable name for a card the user wishes to enter into the computer- and outputs: V\$-card name (ace-king) S\$ suit name (hearts-clubs) V-card value 1-13 S-suit value 1-4 The V and S values can be

passed to subroutine 100

to print the card at X!

Part 4: Consists of 2 routines to exercise the sub-routines. Lines 1000-1010 call sub 100 and print all 52 cards back and front- on the screen one after the other. Lines 2000-2030 call sub 200 and prompt the user for the name of a card, and then print the full name and suit on the screen as input "AS" output "the ace of spades."

These subroutines should make your own card-playing programs more fun to watch and easier for the user.

```
***********
          ---- "Cards" ----
5 '
          THO SUBROUTINES TO BE ADDED TO
    x
                             ×
          YOUR CARD PLAYING PROGRAMS ---
                             ¥
    x
           BY JOHN T. PHILLIPP
    *********
7 ' COPYRIGHT APRIL, 1980 JOHN T. PHILLIPP
10 M1$="0000000000-----THERE SHOULD BE 172 CHARACTERS IN THIS ST
20 M2$="0000000000-----THERE SHOULD BE 172 CHARACTERS IN THIS ST
30 M3$="0000000000-----THERE SHOULD BE 172 CHARACTERS IN THIS ST
    40 M4$="00000000000-----THERE SHOULD BE 172 CHARACTERS IN THIS ST
50 M5$="0000000000-----THERE SHOULD BE 172 CHARACTERS IN THIS ST
60 M6$="0000000000----THERE SHOULD BE 70 CHARACTERS IN THIS STRI
NG-----0000000"
65 M7$="0000000000-----THERE SHOULD BE 104 CHARACTERS IN THIS ST
70 P1$="000000000":P2$="00000000":P3$="000000000":F4$="000000000
80 P5$="0000000000":P6$="00000000":P7$="000000000":P8$="0000000
000"
                            continued on next page
```

```
continued from previous page
                                                              NPUTXX$:IFLEFT$(XX$,1)="N"THENPRINT"ONE OF US HAS MADE A MISTAKE
                                                              TRY AGAIN.":A$="":FORI=1T01500:NEXTI:RETURN:ELSERETURN
90 GOTO 60000 ' * JUMP TO GRAPHIC STRING PACKING ROUTINES
                                                              300 FORX=0T012:IF0=1THENY=X+1ELSEY=(X*2)+1
                 DELETE AFTER STRINGS PACKED *
                                                              305 W$=MID$(Y$,Y,0):W1$=LEFT$(A$,0)
99 GOTO 1000 ' * DELETE AFTER SUB-ROUTINE TESTED *
                                                              310 IFW$=W1$THEN315ELSENEXTX:RETURN
100 ' * CARD PRINTING SUB-ROUTINE *
                                                              315 V=X+1:IFV=1THENV$="ACE"ELSEIFV=2THENV$="TWO"ELSEIFV=3THENV$=
INFUT:
                                                              "THREE"ELSEIFV=4THENV$="FOUR"ELSEIFV=5THENV$="FIVE"ELSEIFV=6THEN
V - CARD VALUE: ACE 1, JACK 11, QUEEN 12, KING 13
                                                              V$="SIX"ELSEIFV=7THENV$="SEVEN"ELSEIFV=8THENV$="EIGHT"ELSEIFV=9T
S - SUIT VALUE: HEARTS 1, SPADES 2, DIAMONDS 3, CLUBS 4
                                                              HENUS="NINF"
X - POINT ON SCREEN TO 'PRINT AT'
                                                              316 IFV=10THENV$="TEN"ELSEIFV=11THENV$="JACK"ELSEIFV=12THENV$="Q
RETURNS:
                                                              UEEN"ELSEIFV=13THENV$="KING"
V$ - NAME: ACE - KING
                                                              328 RETURN
S$ - SUIT: HEARTS - CLUBS
                                                              350 FORX=0T03:IFO=1THENY=X+1ELSEY=(X*2)+1
110 IFS=1THENS$="HEARTS":P$=P1$:P0$=P5$:ELSEIFS=2THENS$="SPADES"
                                                              360 W$=MID$(Y$.Y.O):W1$=RIGHT$(A$.O)
:P$=P2$:P0$=P6$:ELSEIFS=3THENS$="DIAMONDS":P$=P3$:P0$=P7$:ELSEIF
                                                              365 IFW$=W1$THEN370ELSENEXTX:RETURN
S=4THENS$="CLUBS":P$=P4$:P0$=P8$
                                                              370 S=X+1:IFS=1THENS$="HEARTS"ELSEIFS=2THENS$="SPADES"ELSEIFS=3T
115 PRINTEX.M2$::PRINTEX.M6$:
                                                              HENS$="DIAMONDS"ELSEIFS=4THENS$="CLUBS"
120 ONVGOTO121.122.123.124.125.126.127.128.129.130.131.132.133
                                                              374 RETURN
121 V$="ACE":IFS=2THENPRINT@X+65,M7$::RETURN:ELSEPRINT@X+65,"A":
                                                              1000 / * EXERCISE THE SUBROUTINE - PRINTS ALL THE CARDS *
:PRINT@X+196,P$;:PRINT@X+393,"A";:RETURN
                                                              1010 CLS:FORS=1T04:FORV=1T013:X=280:PRINT@X,M1$;:PRINT@789,CHR$(
122 V$="TWO":PRINT@X+65,"2";:PRINT@X+68,F$;:PRINT@X+324,F$;:PRIN
                                                              30);:FORI=1T0100:NEXTI:GOSUB100:FRINT@789,"THE ";V$;" OF ";S$;:F
T@X+393,"2";:RETURN
                                                              ORI=1T0250:NEXTI:NEXTV:NEXTS:PRINT:PRINT
123 V$="THREE":PRINT@X+65,"3";:PRINT@X+68,P$;:PRINT@X+196,P$;:PR
                                                              2000 ' * TRY THE "ANY CARD SUB-ROUTINE" *
INT@X+324,P$;:FRINT@X+393,"3";:RETURN
                                                              2010 CLS:FRINT@448, "TYPE ANY CARD";:INPUTA$:GOSUB200
124 V$="FOUR":PRINT@X+65,P$;:PRINT@X+71,P$;:PRINT@X+321,P$;:PRIN
                                                              2020 IFA$=""THEN2000ELSEFRINT"VERY WELL. IT WORKS.":FORI=1T0100
T0X+327,F$;:FRINT0X+393,"4";:RETURN
                                                              0:NEXTT:GOTO2000
125 V$="FIVE":PRINT@X+65,P$;:PRINT@X+71,P$;:PRINT@X+196,P$;:PRIN
                                                              2030 PRINT"VERY WELL, IT WORKS, ": FORI=1T01000: NEXT: GOTO2000
T@X+321,P$;:PRINT@X+327,P$;:PRINT@X+393,"5";:RETURN
                                                              60000 ' * READ GRAPHICS CHARACTERS AND POKE STRINGS *
126 V$="SIX":PRINT@X+65,P$;:PRINT@X+71,P$;:PRINT@X+193,P$;:PRINT.
                                                              60005 CLS:FRINT"FACKING GRAPHICS STRINGS. . . ":FRINT
@X+199.F$::PRINT@X+321.F$::PRINT@X+327.F$::PRINT@X+393."6"::RETU
                                                              60010 ' * CARD BACK -- M1$ *
                                                              60020 I=VARPTR(M1$):J=PEEK(I+1)+256*FEEK(I+2)
127 V$="SEVEN":FRINT@X+65,P$;:PRINT@X+71,F$;:PRINT@X+193,P$;:PRI
                                                              60030 FORK=JTOJ+171:READZ:FOKEK,Z:NEXTK
NTEX+196,F$;:PRINTEX+199,F$;:PRINTEX+321,F$;:PRINTEX+327,F$;:PRI
                                                              60210 DATA 176,176,176,176,176,176,176,176,176,176
NT@X+393,"7"; : RETURN
                                                              60230 DATA 26,24,24,24,24,24,24,24,24,24,24
128 V$="EIGHT":PRINT@X+65,P$;:PRINT@X+68,P$;:PRINT@X+71,P$;:PRIN
                                                              60240 DATA 151,164,137,146,164,131,152,161,134,152,171
Tex+193,P$;:PRINTex+196,P$;:PRINTex+199,P$;:PRINTex+321,P$;:PRIN
                                                              60260 DATA 26,24,24,24,24,24,24,24,24,24,24
Tex+324,F$;:PRINTex+327,F$;:PRINTex+393,"8";:RETURN
                                                              60270 DATA 151,164,137,146,164,131,152,161,134,152,171
129 V$="NINE":PRINT@X+65,P$;:PRINT@X+68,P$;:PRINT@X+71,P$;:PRINT
                                                              60290 DATA 26,24,24,24,24,24,24,24,24,24,24,24
@X+193,P$;:PRINT@X+196,P$;:PRINT@X+199,P$;:PRINT@X+321,P$;:PRINT
                                                              60300 DATA 151,164,137,146,164,131,152,161,134,152,171
@X+324,P$;:PRINT@X+327,P$;:PRINT@X+393,"9";:RETURN
                                                              60320 DATA 26,24,24,24,24,24,24,24,24,24,24,24
130 V$="TEN":PRINT@X+65,P$;:PRINT@X+68,V$;:PRINT@X+71,P$;:PRINT@
                                                              60330 DATA 181,134,152,161,134,176,137,146,164,137,186
X+193,P$;:PRINT@X+196,P$;:PRINT@X+199,P$;:PRINT@X+321,P$;:PRINT@
                                                              60350 DATA 26,24,24,24,24,24,24,24,24,24,24,24
X+388,V$;:FRINT@X+327,F$;:RETURN
                                                              60360 DATA 181,134,152,161,134,176,137,146,164,137,186
131 V$="JACK":PRINTOX,M3$;:PRINTOX+65,P$;:PRINTOX+327,P0$;:RETUR
                                                              60380 DATA 26,24,24,24,24,24,24,24,24,24,24,24
                                                              60390 DATA 181,134,152,161,134,176,137,146,164,137,186
132 V$="QUEEN":PRINT@X,M4$;:PRINT@X+65,P$;:PRINT@X+327,P0$;:RETU
                                                              60410 DATA 26,24,24,24,24,24,24,24,24,24,24,24
                                                              133 V$="KING":PRINTEX,M5$;:PRINTEX+65,P$;:PRINTEX+327,P0$;:RETUR
                                                              60425 PRINT"M1$ - CARD BACK COMPLETED"
                                                              60430 / * ALL ELANKS -- M2$ *
200 ' * SUB-ROUTINE TO ACCEPT ALMOST ANY CARD *
                                                              60440 I=VARFTR(M2$):J=PEEK(I+1)+256*PEEK(I+2)
INFUT:
                                                              60450 FORK=JTOJ+171:READZ:FOKEK,Z:NEXTK
A$ - YOUR ANSWER TO "TYPE IN ANY CARD"
                                                              RETURNS:
                                                              60530 DATA 26,24,24,24,24,24,24,24,24,24,24
V$ - VALUE OF THE CARD: ACE - KING
                                                              S$ - SUIT: HEARTS - CLUBS
                                                              60560 DATA 26,24,24,24,24,24,24,24,24,24,24,24
V - VALUE: 1 - 13
                                                              S - SUIT: 1 - 4
                                                              60590 DATA 26,24,24,24,24,24,24,24,24,24,24
220 F1$="ACTNTHF0FISISEEINITEJAQUKI":F2$="A234567891JQK":F3$="TS
                                                              ESDS6S":F4$="HSDC":V$="":S$=""
                                                              60620 DATA 26,24,24,24,24,24,24,24,24,24,24
230 Y$=F1$:0=2:GOSUE300:IFV$<>""THEN250
                                                              240 Y$=F2$:O=1:GOSUB300:IFV$
                                                              60650 DATA 26,24,24,24,24,24,24,24,24,24,24
T UNDERSTAND THE VALUE OF "; CHR$(34); A$; CHR$(34); PRINT"TRY SOMET
                                                              HING LIKE - SIX OF CLUBS - OR - 6C":FORI=1T02000:NEXTI:A$="":RET
                                                              60680 DATA 26,24,24,24,24,24,24,24,24,24,24,24
URN
                                                              250 Y$=F3$:0=2:G0SUB350:IFS$<>""THEN275
                                                              60710 DATA 26,24,24,24,24,24,24,24,24,24,24,24
260 Y$=F4$:0=1:GOSUB350:IFS$<\""THEN275ELSECLS:PRINT@448,"I DON'
                                                              T UNDERSTAND THE SUIT OF ";CHR$(34);A$;CHR$(34):PRINT"TRY SOMETH
                                                              60725 FRINT"M2$ - ALL BLANKS COMPLETED"
ING LIKE - SIX OF CLUBS - OR - 6C":FORI=1T02000:NEXTI:A$="":RETU
                                                              60800 ' x JACK -- M3$ x
                                                              60810 I=VARFTR(M3$):J=PEEK(I+1)+256*PEEK(I+2)
```

275 CLS:PRINT@448,"YOUR CARD WAS THE ";V\$;" OF ";S\$;", RIGHT";:I

```
60820 FORK=JT0J+171:READZ:POKEK,Z:NEXTK
60870 DATA 26,24,24,24,24,24,24,24,24,24,24,24
60880 DATA 149,128,128,128,169,142,175,172,129,074,170
60900 DATA 26,24,24,24,24,24,24,24,24,24,24,24
60910 DATA 149,128,128,128,154,128,128,152,129,170,170
60930 DATA 26,24,24,24,24,24,24,24,24,24,24,24
60940 DATA 149,157,140,131,128,128,128,137,140,174,174
60960 DATA 26,24,24,24,24,24,24,24,24,24,24,24
60970 DATA 157,157,140,144,128,128,128,176,140,174,170
60990 DATA 26,24,24,24,24,24,24,24,24,24,24,24
61000 DATA 149,149,160,134,128,128,150,128,128,128,170
61020 DATA 26,24,24,24,24,24,24,24,24,24,24,24
61030 DATA 149,074,160,141,189,156,165,128,128,128,170
61050 DATA 26,24,24,24,24,24,24,24,24,24,24,24
61065 PRINT"M3$ - JACK COMPLETED"
61100 ' * QUEEN -- M4$ *
61110 I=VARPTR(M4$):J=PEEK(I+1)+256*PEEK(I+2)
61120 FORK=JTOJ+171:READZ:FOKEK,Z:NEXTK
61170 DATA 26,24,24,24,24,24,24,24,24,24,24,24
61180 DATA 149,128,128,128,169,173,141,141,145,081,170
61200 DATA 26,24,24,24,24,24,24,24,24,24,24,24
61210 DATA 149,128,128,128,137,144,128,128,162,132,170
61230 DATA 26,24,24,24,24,24,24,24,24,24,24,24
61240 DATA 149,156,131,137,140,129,128,128,137,172,170
61260 DATA 26,24,24,24,24,24,24,24,24,24,24,24
61270 DATA 149,141,164,128,128,168,140,164,176,142,170
61290 DATA 26,24,24,24,24,24,24,24,24,24,24,24
61300 DATA 149,136,145,128,128,130,164,128,128,128,170
61320 DATA 26,24,24,24,24,24,24,24,24,24,24,24
61330 DATA 149,081,162,172,172,173,165,128,128,128,170
61350 DATA 26,24,24,24,24,24,24,24,24,24,24,24
61365 FRINT"M4$ - QUEEN COMPLETED"
61370 ' * KING -- M5$ *
61380 I=VARFTR(M5$):J=PEEK(I+1)+256*PEEK(I+2)
61390 FORK=JTOJ+171:READZ:FOKEK,Z:NEXTK
61440 DATA 26,24,24,24,24,24,24,24,24,24,24,24
61450 DATA 149,128,128,128,169,173,173,173,161,075,170
61470 DATA 26,24,24,24,24,24,24,24,24,24,24,24
61480 DATA 149,128,128,128,130,172,173,134,170,171,170
61500 DATA 26,24,24,24,24,24,24,24,24,24,24,24
61510 DATA 149,152,131,131,131,129,128,131,131,170,170
61530 DATA 26,24,24,24,24,24,24,24,24,24,24,24
61540 DATA 149,149,176,176,128,160,176,176,176,134,170
61560 DATA 26,24,24,24,24,24,24,24,24,24,24,24
61570 DATA 149,181,149,152,173,141,144,128,128,128,170
61590 DATA 26,24,24,24,24,24,24,24,24,24,24,24
61600 DATA 149,075,161,173,173,173,165,128,128,128,170
61620 DATA 26,24,24,24,24,24,24,24,24,24,24,24
61635 FRINT"M5$ - KING COMPLETED"
61700 ' * OUTLINE -- M6$ *
61710 I=VARPTR(M6$):J=PEEK(I+1)+256*PEEK(I+2)
61720 FORK=JTOJ+69:READZ:FOKEK.Z:NEXTK
61760 DATA 26,24,24,24,24,24,24,24,24,24,24,24
61770 DATA 149,26,24,149,26,24,149,26,24,149,26,24,149,26,24,149
61790 DATA 27,24,170,27,24,170,27,24,170,27,24,170,27,24,170,27,
24.170
61795 PRINT"M6$ - CARD OUTLINE COMPLETED"
```

61796 ' \* ACE -- M7\$ \*

61797 I=VARPTR(M7\$):J=PEEK(I+1)+256\*FEEK(I+2)

```
61798 FORK=JTOJ+103:READZ:POKEK,Z:NEXTK
61799 DATA 065,128,128,128,176,128,128,128,128
61800 DATA 26,24,24,24,24,24,24,24,24,24
61801 DATA 128.128.160.134.128.137.144.128.128
61802 DATA 26,24,24,24,24,24,24,24,24,24
61803 DATA 160,134,129,128,128,128,130,137,144
61804 DATA 26,24,24,24,24,24,24,24,24,24
61805 DATA 170,128,128,128,128,128,128,128,149
61806 DATA 26,24,24,24,24,24,24,24,24,24
61807 DATA 128,137,140,169,128,150,140,134,128
61808 DATA 26,24,24,24,24,24,24,24,24
61809 DATA 128,128,128,131,131,131,128,128,065
61810 PRINT"M7$ - ACE COMPLETED"
61815 ' * PIPS -- P1$ TO P8$ *
61820 I=VARPTR(P1$):J=PEEK(I+1)+256*PEEK(I+2)
61830 FORK=JTOJ+8:READZ:POKEK,Z:NEXTK
61840 DATA 188,184,148,26,24,24,24,130,135
61850 I=VARPTR(P2$):J=PEEK(I+1)+256*PEEK(I+2)
61860 FORK=JTOJ+7:READZ:POKEK,Z:NEXTK
61870 DATA 160,180,26,24,24,131,135,129
61880 I=VARPTR(F3$):J=PEEK(I+1)+256*PEEK(I+2)
61890 FORK=JTOJ+8:READZ:POKEK,Z:NEXTK
61900 DATA 184,189,144,26,24,24,24,130,135
61910 I=VARPTR(P4$):J=FEEK(I+1)+256*FEEK(I+2)
61920 FORK=JTOJ+9:READZ:POKEK,Z:NEXTK
61930 DATA 184,188,144,26,24,24,24,131,135,129
61940 I=VARPTR(P5$):J=PEEK(I+1)+256*PEEK(I+2)
61950 FORK=JTOJ+9:READZ:POKEK.Z:NEXTK
61960 DATA 128.184.144.26.24.24.24.138.135.143
61970 I=VARPTR(P6$):J=PEEK(I+1)+256*PEEK(I+2)
61980 FORK=JTOJ+7:READZ:POKEK,Z:NEXTK
61990 DATA 160,184,176,26,24,24,139,129
62000 I=VARPTR(P7$):J=PEEK(I+1)+256*PEEK(I+2)
62010 FORK=JTOJ+9:READZ:POKEK,Z:NEXTK
62020 DATA 128,184,144,26,24,24,24,130,175,135
62030 I=VARPTR(P8$):J=PEEK(I+1)+256*PEEK(I+2)
62040 FORK=JTOJ+9:READZ:POKEK,Z:NEXTK
62050 DATA 160,184,176,26,24,24,24,130,143,135
62060 PRINT"P1$ TO P8$ - PIPS COMPLETED":PRINT
                         DELETE 60000 - 65000
45000 PRINT"
                                                (ENTER)
                                                          THEN
                TYPE
                          CENTER>":PRINT
    TYPE
             DELETE 90
```



"DADDY DOESN'T GIVE A DARN WHAT THE SQUARE ROOT OF 435 IS!"



## ATARI\* ATARI\* ATARI\*

#### **STRATEGY PACK I 6404**

Roman Checkers. This ancient game has been a favorite for hundreds of years. It couldn't be easier to play, yet playing the game well takes skill, cunning, and strategy as you try to out-think your opponent.

#### **WALL STREET CHALLENGE 6402**

This computer simulation of the stock exchange is easy to play and always challenging. Invest in several corporations ranging from Municipal Power and Light, a blue chip stock that usually provides steady growth, to Offshore Industries Limited, a high-flying speculative stock that is certain to change often. Stock charts, and the Dow Jones show you the trends. Both 8K and 16K memory versions are included.

Cassette ......\$14.95

#### **STRATEGY PACK II 6405**

Target Chase. Choose a partner or challenge the computer to this fast action, catch-or-be caught adventure.

Tunnels. In this electronics hide-and-seek, only the computer knows where you will appear next.

Survival. Intercept your opponent before you crash or are devoured.

#### **SKILL BUILDER I 6406**

Bingo Duel. This fast-action skill game for one or two players provides an exciting challenge, because young children and adults can compete equally. The computer adjusts to match your skill and problems are specifically selected to help you gain speed.

#### **ALL STAR BASEBALL 6401**

This computerized version of America's favorite sport is full of fast action fun. Each player takes a turn at bat while the other player is both pitcher and the outfield.

#### MIND MASTER 6403

The Software Exchange

TO ORDER TOLL FREE




1-800-258-1790

(In NH call 673-5144)



# Acorn Software and Leo Christopherson combine to bring you . . . DUEL-N-DROIDS



You are the Fencing Master and your android is the raw material you use to claim top honors in the Tournament. All you need to do is train him (her, it?). To do so, you make the android duel with the machine's androids. Once he is trained to your satisfaction, just enter him in the Tournament and sit back to watch the fun.

#### Features include:

- \* Sound Effects
- \* Extensive Graphic Displays
- \* Multiple Playing Levels

Christopherson is the author of such programs as Android NIM, Snake Eggs, and Bee Wary. Don't miss out on the chance to add this great action game to your software library.

#### The Software Exchange

6 South St., Milford, NH 03055 TO ORDER: CALL TOLL-FREE 1-800-258-1790 IN N.H. CALL (603) 673-5144

## KEYBOARD ORGAN



by Rob Hausman

## KEYBOARD ORGAN is a machine language routine that will work with any Apple.

My son was slightly over a year old when he discovered that the RESET key produced a pleasing beep. It didn't take long, about ten minutes of constant beeping, for me to decide that it was time for him to move on to bigger and better (or at least more varied) things. The result was a keyboard organ.

The organ is divided into two sections. The machine language program occupies locations \$1000 through \$1025, while the data for the program is stored in \$1080 through \$10FF.

The data can be entered directly from either the Integer or Applesoft monitor. This is accessed by typing CALL-151. You should get an '8' prompt. For example, the first eight bytes re entered by simply typing

#### \*1080 1 1 1 1 1 1 1 1

The number preceding the colon is starting address (in hexadecimal), and the numbers following are the bytes to be input (again in "hex").

The program itself may also be input as just another set of data; in this case, the machine language bytes. However, on the Apple there is a built-in mini-assembler. In order to use it, type:

#### \*F666G

while in the Integer BASIC monitor. (Both an assembly listing and a memory dump are provided, in case you don't have Integer BASIC.) The resulting exclamation mark is the mini-assembler prompt. The first instruction may now be entered

#### 1100:LDA \$CO30

Again, the number preceding the colon is the address at which the instruction is to be stored.

Subsequent instructions may be entered by merely typing a space followed by the instruction. When you are done entering the program, hit the reset key to get back to the monitor and then list the program by

#### \*1000L

Unless you enjoy typing, you will want to save the organ using

#### \*1000.10FFW

The organ can now be loaded by

\*1000.10FFR

and then executed by

#### \*1000G

The program is just one large loop. Each time through the loop, the first instruction "clicks" the speaker by accessing location \$C030 (hex). The second instruction then loads the contents of the byte at location \$C000 into index register X. (The \$ reminds us that the address is given in hexadecimal.) In the Apple, this location is special. It contains the ASCII representation of the last key pressed. This takes up the seven low order bits. The remaining bit is called the sign bit and in this case it tells us whether a key has been pressed since we last checked. If this bit is one (minus), then a key has been pressed. Oherwise, the bit is zero (plus). The instruction

#### \$1006 BPL \$1019

"Branches on PLus" to \$1019, that is, it causes execution to branch to the instruction at location \$1019 if no key has been pressed.

If one has been pressed, then we continue with the instruction at \$1008 which resets the sign bit of \$C000 to zero. The next instruction selects a value from the data section. The value in index register X is added to \$1000 and the byte at that address is loaded into the

accumulator. It is then stored into \$1030.

The instructions in locations \$1011 through \$1018 constitute two nested delay loops. Together they provide a slight hesitation between notes. Consider first the inside loop:

#### \$1013 DEY

#### \$1014 BNE \$1013

The first instruction Decrements the value in the Y register. If the value was 0, then it becomes 255. The second instruction jumps back to the decrement instruction as long as the value in Y is non-zero.

The outside loop consists of the instructions at \$1011, \$1016 and \$1017. The instruction

#### \$1011 LDX #\$0F

Loads the value 15 (=\$OF) into X. This means that X must be decremented 15 times before the outside loop is exited and execution can continue at location \$1019.

The remaining instructions provide the delay between speaker "clicks" dictated by the value stored in \$1030. This value determines the pitch; a large value being associated with a low pitch.

The instruction at \$1019 loads this value into X. This is the number of times that the subsequent loop is traversed. The mnemonic NOP stands for "No Operation." These instructions are nothing more than time wasters. The final instructions JumMPs back to the beginning of the program at \$1000.

The organ, as listed, uses only the keys shown below.

If you want to add more notes or rearrange those above, you need merely change the values in the data section. To find the byte associated with a particular key, add the ASCII value of the key to \$1080. The byte at the resulting

Q E R Y U I P A S D F G H J K L

"Black keys"

"White keys"

address contains the data which will be copied into \$1030 when the key is struck.

One warning. Recent research indicates that a one-year-old pounding an organ can be just as distracting as a one-year-old pounding a RESET key.

		~ ~	
	mbly Listing	g of Pr	ogram
>CALL			
x1800.	1030L		
1000-	AD 30 C0	LDA	\$C030
1003-	AE 00 C0	LDX	\$C000
1006-	10 11	BPL	\$1019
1008-	80 10 C0	STA	\$C010
100B-	ED 00 10	LDA	\$1000,X
100E-	8D 30 10	STA	\$1030
1011-	A2 OF	LDX	#\$0F
1013-	88	DEY	
1014-	DO FD	ENE	\$1013
1016-	CA	DEX	
1017-	DO FA	BNE	\$1013
1019-	AE 30 10	LDX	\$1030
161C-	CA	DEX	
101D-	EA	NOP	
101E-	EA	NOP	
101F-	EA	NOP	
1020-	EA	NOP	
1021-	D0 F9	BNE	\$101C
1023-	4C 00 10	JMP	\$1000
Memor	y Dump of	Entire	Routine
with D			
1000-	AD 30 CO AE	00 CO	10 11

temor		un	np	ot .	Ent	ıre	Ro	utıı	ne
1000-	AD	30	CO	Æ	00	CO	10	11	
1008-									
1010-	10	<b>A</b> 2	0F	88	DO	FD	CA	DO	
1018-	FA	Æ	30	10	CA	ΕA	EA	EA	
1020-	EA	DO	F9	4C	00	10			
1030-	01								
1080-	01	01	01	01	01	01	01	01	
1088-	39	01	01	01	01	01	01	01	
1090-	01	01	01	01	01	36	01	01	
1098-	01	01	01	0,1	01	01	01	01	
10A0-	01	01	01	01	01	01	01	01	
10A8-	01	01	01	01	01	01	01	01	
10B0-	01	01	01	01	01	01	01	01	
1088-	01	01	01	41	01	01	01	01	
10C0-	01	9F	01	01	85	80	76	6F	
10C8-	63	52	58	4E	49	01	01	01	
10D0-	45	A9	7D	96	Gi	50	ũ1	Ũ1	
1008-	01	69	01	01	01	01	01	01	
10E0-	01	01	01	01	01	01	01	01	
10E8-	01	01	01	01	01	01	01	01	
18F0-	01	01	01	01	01	01	01	01	
10F8-	01	01	01	01	01	01	01	01	



## COLUMN CALCULATOR 4.1

by David T. Gray

COLUMN CALCULATOR is a "word processor for numbers," a number processor designed to be used like a desk calculator. It is different than a calculator in that it can handle large blocks of information as if handling one number at a time. The work space can be thought of as a large matrix with rows and columns much like an accountant's spread-sheet. Each column or row can be labeled. The cursor can move around the worksheet. Data can be easily entered into the columns; and the columns can then be moved around. Columns can be overlaid from an existing data file on disk. One column can be added, subtracted, multiplied, divided, or raised to a power of another and the results put in another column. Columns can be compared to one another (if column A is greater than, less than, equal to, not equal to column B, then put the contents of column C into column D). Columns can be totaled, or set with a constant, and any column can be sorted, carrying the rest of the columns with it. A predefined function (series of computations) can be defined, thereby pre-programming the worksheet. Enter the data, execute the function, and print the results. The COLUMN CALCULATOR is an all-purpose data manipulator.

The statistical section provides analysis of the data. The analysis includes simple statistics (mean, median, mode and standard deviation), linear regression, simple correlation, histogram and the T-test.

The information can be printed out on the line printer in a compressed format at any stage in the development of a data base. Thus, it can be used as a finished report or as a copy of the worksheet to permit the filling in of additional data for later entry into the data base. The data base can be saved on disk and recalled at a later date for modification or for generating a report. Any column in a file on disk can be referenced and added to the current worksheet. This is particularly useful for generating composite reports.

All user communication with COLUMN CALCULATOR uses FLASH, the line input/editor routine. This enables the user to not only key in his instruction to COLUMN CALCULATOR, but to edit errors or data as well.

By connecting an amplifier and speaker to the cassette aux output from the computer, the user can hear data entry feedback sounds which enable him to enter information into his worksheet without constantly watching the screen for visual feedback.

Information may be reviewed at will by scrolling up, down, left or right. Everything appears on the video display screen as it occurs, thereby eliminating guesswork.

32K disk \$59.95

#### The Software Exchange

6 South Street, Milford, NH 03055

TO ORDER TOLL-FREE: 1-800-258-1790

(In NH call 673-5144)







If you liked "Invaders," you'll love ASTEROIDS IN SPACE by Bruce Wallace. Your space ship is traveling in the middle of a shower of asteroids. Blast the asteroids with lasers, but beware - big asteroids fragment into smaller asteroids! The Apple game paddles allow you to rotate your space ship, fire its laser gun, and give it thrust to propel it through endless space. From time to time you will encounter an alien space ship whose mission is to destroy you, so you'd better destroy it first! High resolution graphics and sound effects add to the arcade-like excitement that this program generates. Runs on any Apple II with at least 32K and one disk drive. On diskette - \$19.95

#### The Software Exchange

**ORDER TOLL FREE** 1-800-258-1790

(In NH call 673-5144)

## The Right Tool for the Job.

#### STAD RAMWARE

Unlock the power of the Z-80 with STAD Symbolic Trace and Debug

A powerful monitor for the TRS-80 with special Debugging. Single Step through the machine language programs or set up to three breakpoints, and look at this display format!

For tape and disk systems, 16, 32, and 48K on one cassette.

#### EDITOR/ASSEMBLER PLUS MICROSOFT

Plus what? Well, you get the features of the T-Bug and the original editor/assembler plus macros and conditional assembly, plus extra commands like substitute, move, copy, and extend, plus Z-Bug, a powerful debugging monitor with 8 level breakpoint capability. \$29.95

#### RSM 2/2D SMALL SYSTEMS SOFTWARE

22 commands to control your TRS-80 Z-80 processor! Examine ROM, test RAM, program in machine language read/write machine language tapes, and much more! RSM-2 tape loads at top of 16K Level I or II, RSM-2 disk includes 3 versions for 16K, 32K and 48K. RSM-2: AN ADVANCED TAPE MONITOR FOR 16K TRS-80s. \$26.95

RSM-2D: THREE MONITORS FOR TRS-80 disk systems.

#### Z-80 ZAP/CMD RAMWARE

Powerful disk modification utility in machine language allows you to READ, DISPLAY, MODIFY, WRITE, and COMPARE disk sectors. It will calculate Hash Index Codes for any filespec and tell you where to put it (ever have a HIT read error?). You can recover killed disk files. Search for a byte and have it identified with a flashing cursor Convenient to use, with cursor controlled by arrows, paging forward and backward, toggle between same sector on different disks and between Z80ZAP and DEBUG. Do disk backups, apply patches and fixes, and explore your disk.

Program on disk for minimum 16K 1 disk system, with

instruction manual. \$29.95

#### **ULTRA-MON INTERPRO**

The first intelligent monitor available for the TRS-80. Ultramon is the first ROM independent machine language monitor which puts you in COMPLETE CONTROL with exclusive INTERPRETIVE EXECUTION

Each instruction is individually fetched, decoded, disassembled, and analyzed by Ultramon's "BRAIN" so that your efforts cannot "Bomb-out" and so that you can put breakpoints anywhere . . . You can even put breakpoints in ROM

ULTRA-MON displays, disassembles, traces (hard-copy trace disassembly, too!) lineprints, modifies, relocates memory, and even relocates itself with its commands. This 13-page documentation SHOWS YOU HOW TO DO IT.

Totally ROM independent, Ultramon will work in both the old and the newer ROM and will not be affected by any lower case modifications Cassette. \$24.95

### The Software Exchange

6 South St., Milford, NH 03055 TO ORDER TOLL-FREE: (in NH call 673-5144) 1-800-258-1790





#### ATARI PROGRAMMING HINT

Any ATARI program which does not use any keyboard input and has an execution time of over nine minutes and seven seconds initiates the color change routine. After this time the color registers are changed every few seconds. This prevents any one particular phosphor in your television's picture tube from being worn out.

If not wanted, this color change routine can be overcome by inserting

#### **POKE 77,0**

in a frequently used portion of the program. This will reset the counter that keeps track of how long it has been since the keyboard has been used.

Robert Schommer Maplewood, N.J.

#### S-80 PROGRAMMING HINT

Here is a subroutine which allows "full screen" graphics to be printed out on a Quick Printer II. Anyone owning a Quick Printer II will know that it is not supposed to be able to print graphics.

The one problem I had was that the "QPII" has a maximum of 32 characters per line. Thus, to get a "full screen" printout, I had to print it in four strips!

But for "one shot" printouts it is very handy.

The routine is easily modified so that any section of the screen you want can be printed, ignoring what you don't need, just by changing the range of the FOR/NEXT loops - but watch it:Line 3010 must have 32 total loops, no more, no less, in order to maintain the proper format to the printer. But that 32 can start anywhere!

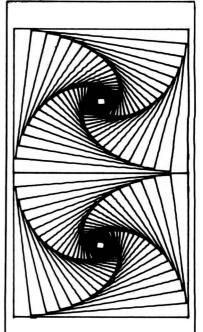
2900 'QUICK PRINTER II 2910 'GRAPHIC PRINTER SUBROUTINE 2920 'EY JOHN D. WILLIAMS 2940 'TAMPA, FLORIDA 2950 'USE A GOSUB AFTER THE 2960 'SCREEN IS FRINTED TO 2970 'INITIATE LINE PRINT 2980 'SUBROUTINE, SCREEN IS 2990 'PRINTED IN 4 SECTIONS. 3000 Q=0:R=31 3005 FORBE=0T047 3010 FORAA=QTOR 3020 IFFDINT(AA,BB)THENLPRINT CHR\$(127);ELSELPRINT" "; 3030 NEXTAA 3040 NEXTBB 3050 Q=R+1:R=R+32:IFR<=95THEN COTO3005ELSERETURN 3060 END

> John D. Williams Tampa, Florida



Also included are Applesoft Invaders and Slot Machine — colorful variations of well-known diversions whose graphics were created with this package, and instructions for saving graphics on disk and putting them in your own programs.

32K Applesoft ROM, \$29.95 on diskette



## THREED

#### Create 3dimensional graphics!

by Mark Pelczarski

3-dimensional figures can be rotated, shifted, scaled, or distorted. Each figure can be saved on disk and later assembled into larger figures, with each part capable of being manipulated. Screen images may be saved and used with other programs.

48K Applesoft ROM \$29.95 on diskette



TO ORDER TOLL FREE 1-800-258-1790 (In NH call 673-5144)



by Tim Hays

#### **TRENCH**


Trench requires 1 Atari joystick and 16K memory.

The object of this program is to destroy the Death Star by maneuvering your ship away from a crossfire until you reach the exhaust vent of the Death Star and fire your photon torpedos down the trench.

In the beginning you are already in the trench, flying down the corridor at your ship's top speed. There are three laser posts located on the left and right walls, and on the floor bottom. These lasers flash by you and fire on your ship at random intervals. The frequency of the fire from the laser posts is determined by the level of difficulty you choose, (1-19), with 1 being the hardest. All three lasers will aim at you independently. Each will fire at the mid-point between you and the last spot fired upon. As long as you keep your ship moving away from the three laser shots, and keep track, you should not get hit.

You will be able to see the number of miles to go at the bottom of your screen. This will be higher at more difficult levels of play. When the distance to go reaches 20, the on-board attack computer will be activated, the lasers will stop firing at you, and the end of the trench will come into view. You now have to quickly line up the center (one pixel) of this well so that the exhaust vent is exactly in the center of your sights.

When you approach the last 30 miles, set your ship close to the center so that you can line up the approaching target more easily. When you do have everything lined up, you must fire on the vent after the bottom wall is below the bottom of your sights and the target is close enough to be hit accurately, (the computer will say, 'FIRE NOW!'). If you succeed in hitting your target, you must immediately pull back on your joystick to pull up and out of the



trench. If you don't do this, you will run into the wall and be destroyed. Upon pulling out of the trench, the screen will go back to normal mode and show a window view of your ship moving out of the trench, and then switch to an aft view showing the Death Star being destroyed.

During your flight down the trench, remember that if you go too close to the sides of the corridor or the floor, you will run into them and be destroyed. If you go off the top of the screen, you will be out of the trench and your mission will be aborted.

Variables used in TRENCH NOTE: Many of these variables are used more than once, or for more than one item storage or loop.

1	4	tt	0	c	

<b>'A'</b>	Looping (FOR - NEXT)
<b>'B'</b>	RND GOSUB of Laser
	fire, dependant on 'R'.
'C'	Screen refresh (redraw
	what was erased by ship
	& lasers).
'D'	"X" Position of upper-
	left laser post.
Έ'	"Y" Position of upper-
	left laser post.
'F'	"X" Position of upper-

right laser post.

'G' "Y" Position of upperright laser post & "X" size of the target wall.

"Y" Position of bottom

laser post & "Y" size of target wall.

'I' "Y" Position of bottom laser post.

'J' Looping.

'L' Length of time until ship runs into wall.

'R' Input level of difficulty.
'T' Miles left to target.

'U' FOR-NEXT loops, control var., color locate var.

'X' Ship positioning.

'Y' ""

'Z' Used as a TRUE/FALSE var. (eg. IF Z=1 THEN GOTO...).

'STRIG' Status of joystick trigger.
'JS' Joystick positioning status.

'Z1' used the same as "Z".

'L1' looping (nested with "L'").

'U1' nested looping with

'J1' wait looping - nested with "U1 above.

1 REM BY TIM HAYS SEBREE'S COMPUTING : Copyright 1980 by SEBREE'S 2 REM 456 Granite Ave., Monrovia, CA. 91 016 3 REM When INPUTins this Program, DON'T leave unnecessary SPACES. You may run ov er the program LINE if you do; 4 REM Then the ATARI will NOT accept the

line. Pay Particular attention to the long lines FROM 60 TO 110.

Traps input errors, inhibit cursor, resets keyboard for input

5 TRAP 10:GRAPHICS 0:POKE 752.1:F=90:G=2 0:H=130:I=30:POKE 764.255:POSITION 6.10: ? "INPUT LEVEL OF DIFFICULTY" Sets difficulty

0 INPUT R:T=125-(RX5):? "XX Press IRIGG IER to start TRENCH ##"

Checks for trisser to be pressed

20 IF STRIG(0)=1 THEN 20 Sets parameters.

30 GRAPHICS 7:POKE 752,1:COLOR 2:D=80:E= 10:X=20:Y=20:? " MILES TO TARGET="

40 FOR A=1 TO 25:PLOT RND(1)\*87+38,RND(1 )\*18:NEXT A:GOTO 110

50 PLOT X-5,Y:DRAWTO X+5,Y:PLOT X-2,Y+1: DRAWTO X,Y-2:DRAWTO X+2,Y+1:RETURN

Upper left laser post

60 COLOR 2:PLOT 62.32:DRANTO 62.48:PLOT 47.24:DRANTO 47.55:PLOT 17.9:DRANTO 17.7 0:COLOR 4:PLOT 62.32:DRANTO 62.48 61 SOUND 1.90.8.8:PLOT 47.24:DRANTO 47.5 5:PLOT 17.9:DRANTO 17.70:COLOR 3:PLOT 0. 0:D=(D+X)/2:E=(E+Y)/2:DRAWTO D/E

Rid lacen hit ship?

62 IF DKX+5 THEN IF DXX-5 THEN IF EXY-2 THEN IF EXY+2 THEN 400

Erase laser

63 COLOR 4:PLOT 0,0:DRAWTO D.E:SOUND 1,0 . 0. 0 RETURN

Upper night laser

70 COLOR 2 PLOT 96,32 DRAWTO 96,49 PLOT 113,24 DRANTO 113,55 PLOT 145,9 DRANTO 1 45,72 COLOR 4 PLOT 96,32 DRANTO 96,49 71 SOUND 1,60,8,8 PLOT 113,24 DRANTO 113 ,55 PLOT 145,9 DRANTO 145,72 COLOR 3 PLO T 159,0:F=(F+X)/2:G=(G+Y)/2:DRANTO F.G

Did laser hit? and erase

72 IF (F)X-5 AND F(X+5 AND G)Y-2 AND G(Y +2) THEN 400 73 COLOR 4:PLOT 159.0:DRAMTO F.G:SOUND 1

.0.0.0 RETURN

80 COLOR 2: PLOT 63,49: ORANTO 96,49: PLOT 43,59: ORANTO 113,59: PLOT 18,71: ORANTO 14,3,71: COLOR: 4: PLOT 63,49: ORANTO 96,49 81 SOUND 1,40,8,8: PLOT 43,59: ORANTO 113,59: PLOT 18,71: CRANTO 143,71: COLOR: 3: PLOT 0.79 H=(H+X)/2 I=(I+Y)/2 DRAWTO H.I

Did laser hit the ship; if not, erase laser

82 PLOT 159.79 DRAMTO H.I:1F (HXX-5 AND HXX+5 AND IXY-2 AND IXY+2) THEN 400 83 COLOR 4 PLOT 0.79 DRAMTO H.I:PLOT 159 ,79 DRAWTO H.I SOUND 1,0,0,0 RETURN

110 COLOR 1 PLOT 2.0: DRAWTO 157.79: PLOT 116 COLOR 1 FLOR 2-0-089810 137/79 FLOR 0,0 DRAWTO 159.79 FLOT 157,0 DRAWTO 2.79 FLOT 159.0 DRAWTO 0.79 120 COLOR 3 FLOT 39.40 FLOT 79,39 FLOT 7 9.40 FLOT 30.39 C=0 SOUND 0.8ND(1)%11+4,

Joustick rositioning

130 US=STICK(0) IF US=7 OR US=6 OR US=5 THEN M=X+4-IF XX153 THEN GOTO 410 140 S=SNO(0)XR-IF US=11 OR US=10 OR US=9 THEN X=X-4 IF XX5 THEN GOTO 430 150 IF US=14 OR US=6 OR IF Y<3 THEN ? " OUT O US=6 OR US=10 THEN Y=Y-2 OUT OF TRENCH! MISSION

POKEs resition cursor to print out miles remaining

160 T=T-0 5 POME 656.0:POME 657.23 ° INT (T);" "'IF JS=13 OR JS=9 OR JS=5 THEM Y= Y+2:IF Y:77 THEM 9010 420

GOSUB 50 to erase skip

170 COLOR 2:GOSUB 50:1F BK0 5 THEN COSUB INT(RND(1)%3)%10+60

If there are less than 20 miles remaining, activate attack computer and GOTO 2nd half of program.

180 IF TK20 THEN SOTO 500

If screen needs refreshing, GOSUB scheen redraw, else GOTO 130

190 COLOR 4:GOSUB 50:C=C+1:IF C=5 THEN G OTO 110 299 GOTO 139

Explosion routine; the POKE of 712 will alter the background colors faster than SETCOLOR will

300 TRAP 310:SOUND 0,99,8,8:SOUND 1,75,8 .8:50UND 2,60,8,8:50UND 3,20,8,8 385 FOR L=1 TO 16:POKE 712/15\*(RND(1)\*17 ):NEXT L:RETURN 310 FOR L=8 TO 0 STEP -2 FOR L1=1 TO 8:P OKE 712,15\*(RND(1)\*17):NEXT L1 328 SOUND 0,99,8,L:SOUND 1,75,8,L:SOUND 2,60,8,L:SOUND 3,20,8,L:NEXT L:POKE 712,

If explosion was used as a subroutine, RETURN

330 IF Z1=10 THEN RETURN

Wait for response from keyboard, then RUN.

380 ? "PRESS ENTER TO RISK YOUR LIFE AGA IN" : POKE 764, 255

390 IF PEEK(764)()255 THEN RUN 395 GOTO 390

Graphics for laser post hit.

400 GOSUB 300:? " YOU'VE BEEN HIT BY A L ASER POST!

401 GOSUB 300: FOR U=4 TO 20: SOUND INT(RN D(1)\*4), RND(1)\*99, 8, 8

402 COLOR RND(1)#8:PLOT X,Y:DRAWTO RND(1 

403 DRANTO X-U+RND(1)\*3,Y-U-RND(1)\*3:DRA WTO X-U+RND(1)\*3,Y+U+RND(1)\*3:DRAWTO X+U +RND(1):#3,Y+U+RND(1):#3 404 POKE 712,U:NEXT U:GOTO 310

Graphics for hitting the right wall.

410 GOSUB 300:? " HIT THE RIGHT WALL!!": FOR U=150 TO 80 STEP -1:SOUND INT(RND(1) \*4), RND(1) \*U, 8, 8

415 COLOR RND(1):#8:PLOT X,Y:DRAWTO X-RND (1):#45,10+RND(1):#65:POKE 712,U:NEXT U:GO TO 310

Graphics for hitting bottom of TRENCH

420 GOSUB 300°° " RAN INTO THE TRENCH BO TTOM!!":FOR U=150 TO S0 STEP -1:SOUND IN T(RND(1):%4), RND(1):#U,3,8

425 COLOR RHDX 10x8 PLOT X,Y POKE 712,U D RANTO RND(1)::159,484RND(1)::39 NEXT U:GOT 0 310

Graphics for hitting the left wall

430 GOSUB 300:2 " HIT THE LEFT NALL!!":F OR U=150 TO 80 STEP -1:SOUND INT(RNU(1)\* 4),RND(1)\*U,S,8

435 COLOR RND(1) #8: PLOT X, Y: PUKE 712, U: D RANTO X+RND(1)\*45,10+RNU(1)\*65:NEXT U:GO TO 310

Attack computer is activated

**600** FOR U=1 TO 16 SOUND 2.38:12.4 POKE 8 4,2 POKE 85:1 P "↑ATTACK COMPUTER ENGAGI NG" SOUND 2.61:12.4 G=1 H=1

609 L=0 TRAP 401 REM REVERSE VIDEO LETTE RSTATE
618 FOR U=1 TO 13 HENT U-POKE 84.2-POKE
85.1-3 "MATHACK COMPUTER ENGAGING" HENT

630 GRAPHICS 7-POKE 712.43-POKE 708.8-PO KE 710.255-7 " ATTACK COMPUTER ACTIVATE DIT " POKE 709.105

Graphics for window view of ship comins out of the trench

890 FOR U=0 TO 79 STEP 4: SRAPHICS 23: COL OR 2:PLOT 0.0:DRAWTO 70.0/3+30:PLOT 159. U: DRANTO 98, U/3+30: PLOT 17, 87: DRANTO 70, U/3+56

891 COLOR 1:PLOT 72,43-U/3:DRAWTO 96,43-U/3:PLOT 84,31-U/3:DRAWTO 84,55-U/3:COLO

895 IF U>46 THEN PLOT 0,U/3+23:DRAWTO 15

9,U/3+23 900 PLOT 142,87:DRAWTO 98,U/3+56:PLOT 70 ,U/3+30:DRAWTO 98,U/3+30:DRAWTO 98,U/3+5 6: DRAWTO 70, U/3+56: DRAWTO 70, U/3+30

Graphics for aft view of death star 910 NEXT U-GRAPHICS 7-POKE 712,16-PLOT 0 ,79 : DRANTO 48,65 : DRANTO 88,68 : DRANTO 119 65

920 DRAWTO 159,79 PLOT 73,62 DRAWTO 79,6 8:DRAWTO 91,79 PLOT 75,62 DRAWTO 81,68:D **RAUTO 84.79** 

Diselay warning, timing look, NOTE CTRL-up-arrow is used on both lines 925 FOR UI=1 TO 10:SOUND 2.61,10.4:POKE 84,2:POKE 85,1:? "AFT UIEN — RANCE CRITICAL!!" SOUND 2.123.10.4
927 FOR JI=1 TO 16:NEXT JI:POKE 84,2:POK E 85,1:? "TAFT UIEN — RANCE CRITICAL UI!" POKE 709,15\*(RND:1)\*17):NEXT UI

Death Star explodes. POKEs control the colors better than SETCOLOR would

930 FOR U=1 TO 99:POKE 709,15%(RNO(1)%17):NEXT U:GOSUB 300:FOR U=170 TO 80 STEP -1:SOUND INT(RND(1)\*4),RND(1)\*U,8,8 940 COLOR RND(1)\*8:PLOT RND(1)\*159,79:PO KE 712,U:DRAWTO RND(1)\*159,RND(1)\*79:NEX T U:21=10:GOSUB 310

Resets forestound color

950 POKE 709, 15: CONGRATULATIONS! YOU

Wait for input from keyboard, then RUN

960 ? " PRESS ANY KEY TO PLAY AGAIN."; :P. OKE 764,255

970 IF PEEK(764)<>255 THEN RUN 980 GOTO 979

Crosshairs

630 COLOR 1:PLOT 56,60:DRANTO 185,60:DRA NTO 185,25:PLOT 0.43:DRANTO 159,43:PLOT 84,0:DRANTO 84,79

640 COLOR 2:FOR U=56 TO 98 STEP 7:PLOT U ,56:DRANTO U,59:NEXT U:FOR U=25 TO 59 ST EP 6:PLOT 100,U:DRANTO 104,U:NEXT U

Joystick sampline and X,Y position-

650 SOUND 2,RND(1)\*11+4,8,3:G=G+1:H=H+1: US=STICK(0): IF US=7 OR US=5 OR US=6 THEN X=X-1

660 IF JS=11 OR JS=10 OR JS=9 THEN X=X+1 670 IF JS=13 OR JS=9 OR JS=5 THEN Y=Y+1 675 IF STRIG(0)=0 THEN 900

688 IF JS=14 OR JS=6 OR JS=10 THEN Y=Y-1 Distance checking and looping.

681 IF L=16 THEN ? " CLOSE ENOUGH TO TAR GET! FIRE NOW!" "
682 IF L>28 THEN ? " TOO LATE!! RAN INTO MALL!!":GOSUB 380::GOTO 401 685 L=L+1:GOSUB 690:Z=1:GOSUB 690:GOTO 6

If the tarset rixel is on tor of a solid line, make it a reverse color 690 COLOR 1:LOCATE X,Y,U:IF U>0 THEN COL

Plot center target point and trench wa

695 PLOT X,Y:COLOR 3:IF Z THEN COLOR 4:Z

799 PLOT X+G, Y+H+DRAWTO X+G, Y-H+DRAWTO X -G, Y-H-DRANTO X-G, Y-H-DRANTO X-S, Y+H
710 PLOT 0.0:DRANTO X-G, Y-H:PLOT 159, 0:D
RANTO X+G, Y-H:PLOT 0.79:DRANTO X-G, Y+H:P
LOT 159, 79:DRANTO X+G, Y+H 720 RETURN

Shot was fired: check to see if it was valid.

800 IF LK15 THEN ? " FIRED TOO SOON!!":G OTO 680 810 SOUND 1,50,8,8:COLOR 1:PLOT 27,79:DR ANTO 84,43:DRAWTO 137,79:1F X=84 AND Y=4 3 THEN 850 820 ? " MISSED!! THE UNIVERSE IS DOOMED!

The POKEs reset the cursor to the same

850 ? " THE SHOT IS GOOD!!!":FOR J=1 TO 9:SOUND 1:60:12:4:POKE 84:2:POKE 85:2:? "PPULL UP & OUT OF TRENCH!!"

If the joystick is pulled back, GOTO next section.

860 SOUND 1,122,12,4\*IF STICK(0)=13 THEN SOUND 1,0,0,0;50TO 890

Wait loop and warning

!":GOTO 310

870 FOR U=1 TO 7:NEXT U 880 POKE 84.2 POKE 85.2 ? "TPULL UP & OUT
TOF TRENCHT" NEXT J:L=38:6070 682 S

## PERSONAL SOFTVARE

## **YI/ICALC**



Students and professors, small businessmen and tycoons, all rave about Visicalc. Permits you to dispense with pencil, paper and calculator instead, you can have an "electronic sheet" to do your calculations, projections, and planning. You can calculate sales projections, income taxes, personal budget, cost estimates, engineering changes — even balance your checkbook. Visicalc is partitioned into a matrix of rows and columns. At each position in this matrix you can define a title, formula, or number. By writing on your "electronic sheet," you can set up individualized charts, tables, and records. For example, you can design your own sales forecasting format to assist in making the important "What if?" business decisions such as: "What would happen if sales increased by 10%?" "What if delivery time were decreased by two weeks?" "What would be the result if I produced 500 widgets this month instead of 600? What if I produced 700?" With Visicalc to assist you in performing these calculations, you can save countless hours.

Visicalc requires 32K Apple II with one disk drive. \$149.95

Now for Atari! Visicalc 32K Disk system, TRS-80 32K Disk system,

\$199.95 \$95.00

## CCA DATA MANAGEMENT /Y/TEM

Comes with complete, illustrated manual in a three-ring binder. Can handle up to four disk drives. DMS is written in BASIC, with instructions for writing your own programs to use DMS files, including I/O routines. Permits you to create, add, update, or delete files easily. You can search any field for any data, or sort by any field. Print reports, selecting any fields in any order, and maintain totals and subtotals on any numeric fields. You can print mailing labels. Print records selectively; for example, only customers with New York addresses. Codes printed on the screen refer you to the manual for explanation at all times. There is a Scan function to report statistically on a file.



You might ask how many accounts are overdue and receive a report that stated ten records found in 200 records scanned (5% of a file). DMS automatically tests lineprinter ready state to avoid system lockup. Provides printer alignment pattern for labels. A warning is issued if you try to compact data without creating a backup (You can ignore the warning).

Applesoft ROM disk 32K \$99.95 (plus \$2.00 shipping charge) TRS-80 disk 48K \$74.95 (plus \$2.00 shipping charge)

Apple version works in conjunction with Visicalc

## The Software Exchange

6 SOUTH ST., MILFORD, NH 03055

TO ORDER TOLL-FREE (In NH call 673-5144)

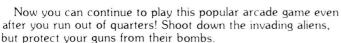
1-800-258-1790











Great sound and graphics. (Sound requires external amplifier.) 16K Level II cassette \$9.95 (plus \$1 shipping) 32K Disk \$14.95 (plus \$1 shipping)

sensational software





## **SUPER INVASION**

Fifty-five aliens advance and shower you with lethal, writhing electric worms. As you pick off the aliens one by one, they quicken their descent. They whiz across the screen, wearing away the parapets which are your only defense, coming closer and closer to your level. SUPER INVASION is the original invasion game with the original moon creatures.

32K Apple II cassette \$19.95 (plus \$1 shipping)

## The Software Exchange

6 South St., Milford, NH 03055 (603) 673 5144

ORDER TOLL-FREE: (In NH call 673-5144)

1-800-258-1790





M



## The Software Exchange

## larket Basket SOFTWARE FOR THE TRS-80

TO ORDER TOLL FREE 1-800-258-1790

(In NH call 673-5144)



#### **HOURS:**

**MONDAY - FRIDAY** 9 AM to 9 PM SATURDAY 11 AM to 3 PM

\*EASTERN TIME

SPACE GAMES Orion Series

GAMES
Adventures on tape by Adventure International (Scott Adams) Level II, 16K
Choose one!  Adventureland: Magical beings, perils and puzzles! Fun House! Takes all your brains to get past the gate! Ghost Town What happens in the Saloon after Dark? Mission Impossible: Foil saboteur, save reactor!
Pirate's Cove: Clue in a blood-soaked book! Pyramid of Doom: Watch out for the nomad! Strange Odyssey: Ruins of an alien culture? The Count: Protect your neck! Who lives here? Voodoo Castle: Remove Count Cristo's curse!
Adventures on disk by Adventure International (Scott Adams) Three-Adventure combinations
Adventureland, Mission Impossible, Pirate's Cove.     Strange Odyssey, The Count, Voodoo Castle.     by Adventure International (Soct Adams)     Mini-version of Adventureland, serves as introduction.     Level II, 16K
Bairog Sampler by Adventure International 32K, 2 Disks \$35.00
Datestones of Ryn By Automated Simulations Cassette\$14.95
Disk \$19.95 Hellfire Warrior (Apshai Sequel)
by Automated Simulations Cassette\$24.95
Disk\$29.95  Journey to the Center of the Earth by Ramware - Greg Hassett
Level II, 16K
by Programmers Guild Level II, 16K\$14.95 Microsoft Adventure
by Microsoft, as played on PDP-10 Disk, 32K\$29.95
Morloc's Tower by Automated Simulations Cassette\$14.95
Disk\$19.95 Rescue at Rigel
by Automated Simulations  Cassette\$19.95  Disk\$24.95
Stone of Sisyphus by Adventure International Disk, 32K\$35.00
Temple of Apshal by Automated Simulations
Cassette         \$24.95           Disk         \$29.95
AMUSEMENTS
Air Raid
by Small Systems Software Level I or II, 4K
Amazin' Mazes           by Ramware - Robert Wallace           Level II, 16K
Android Nim (with sound) by Ramware - Leo Christopherson Level II, 16K
Barricade by Small Systems Software Machine Language\$9.95
Bee Wary (with sound) by Ramware - Leo Christopherson Level II, 16K
Challenge by Ramware - Richard Taylor, word game (with sound)
Level II, 16K\$9.95  Concentration by Ramware - Randy Hawkins
Cassette

Dr. Chips by Adventure International	
Cassette	\$14.95
by Acorn Software (Leo Christopherson)	011.05
Cassette	
Galaxy Invasion by Big Five Software Level II, 16K	\$14.95
Interactive Fiction by Adventure International (Robert Lafore) Local Call for Death	
Disk Six Micro Stories	\$19.95
Disk Two Heads of the Coin	\$14.95
Disk	\$19.95
by Ramware - Chris Freund Level II, 16K Disk	
Kamikaze by Ramware - Russel Starkey Level II, 16K	\$7.95
Life Two (with sound) by Ramware - Leo Christopherson, Level II, 16K	
Olympic Decathlon by Microsoft	\$14.55
Cassette	
Pentominoes by Ramware - James Garon	
Level II, 16K	\$7.95
by Hayden (Dan & Kathe Spracklen) Level II, 16K	
Disk, 32K	\$34.95
EDUCATIONAL GAMES	
Nine Games for Preschool Children	
	\$9.95
Nine Games for Preschool Children	\$9.95
Nine Games for Preschool Children	\$9.95
Nine Games for Preschool Children by Ramware - George Blank Level II, 16K	\$9.95
Nine Games for Preschool Children by Ramware - George Blank Level II, 16K  SIMULATIONS  Airmail Pilot by Instant Software Cassette	
Nine Games for Preschool Children by Ramware - George Blank Level II, 16K  SIMULATIONS  Airmail Pliot by Instant Software Cassette Air Traffic Controller by Sensational Software	\$7.95
Nine Games for Preschool Children by Ramware - George Blank Level II, 16K  SIMULATIONS  Airmail Pilot by Instant Software Cassette  Air Traffic Controller by Sensatinal Software by Avalon Hill	\$7.95 \$9.95
Nine Games for Preschool Children by Ramware - George Blank Level II, 16K  SIMULATIONS  Airmail Pliot by Instant Software Cassette  Air Traffic Controller by Sensational Software B-1 Bømber by Avalon Hill  Computer Bismarck by Strategic Simulations	\$7.95 \$9.95 \$15.00
Nine Games for Preschool Children by Ramware - George Blank Level II, 16K  SIMULATIONS  Airmail Pilot by Instant Software Cassette  Air Traffic Controller by Sensational Software B-1 Bomber by Avalon Hill  Computer Bismarck by Strategic Simulations Cassette Disk	\$7.95 \$9.95 \$15.00
Nine Games for Preschool Children by Ramware - George Blank Level II, 16K  SIMULATIONS  Airmail Pilot by Instant Software Cassette  Air Traffic Controller by Sensational Software B-1 Bomber by Avalon Hill  Computer Bismarck by Strategic Simulations Cassette	\$7.95 \$9.95 \$15.00 \$49.95 \$59.95
Nine Games for Preschool Children by Ramware - George Blank Level II, 16K  SIMULATIONS  Airmail Pliot by Instant Software Cassette Air Traffic Controller by Sensational Software B-1 Bomber by Avalon Hill Computer Bismarck by Strategic Simulations Cassette Disk End Zone II by Ramware - Roger W. Robitaille Level II, 16K	\$7.95 \$9.95 \$15.00 \$49.95 \$59.95
Nine Games for Preschool Children by Ramware - George Blank Level II, 16K  SIMULATIONS  Airmail Pilot by Instant Software Cassette Air Traffic Controller by Sensational Software B-1 Bomber by Avalon Hill  Computer Bismarck by Strategic Simulations Cassette Disk End Zone II by Ramware - Roger W. Robitaille Level II, 16K  Midway Campaign by Avalon Hill North Atlantic Convoy	\$7.95 \$9.95 \$15.00 \$49.95 \$59.95 \$9.95
Nine Games for Preschool Children by Ramware - George Blank Level II, 16K  SIMULATIONS  Airmail Pliot by Instant Software Cassette Air Traffic Controller by Sensational Software B-1 Bomber by Avalon Hill Computer Bismarck by Strategic Simulations Cassette Disk End Zone II by Ramware - Roger W. Robitaille Level II, 16K Midway Campaign by Avalon Hill North Atlantic Convoy by Avalon Hill Pigskin (Football)	\$7.95 \$9.95 \$15.00 \$49.95 \$59.95 \$9.95
Nine Games for Preschool Children by Ramware - George Blank Level II, 16K  SIMULATIONS  Airmail Pilot by Instant Software Cassette  Air Traffic Controller by Sensational Software B-1 Bomber by Avalon Hill  Computer Bismarck by Strategic Simulations Cassette Disk  End Zone II by Ramware - Roger W. Robitaille Level II, 16K  Midway Campaign by Avalon Hill  Pigskin (Football) Py Avalon Hill  Pigskin (Football) by Acorn Software	\$7.95 \$9.95 \$15.00 \$49.95 \$59.95 \$9.95
Nine Games for Preschool Children by Ramware - George Blank Level II, 16K  SIMULATIONS  Airmail Pilot by Instant Software Cassette Air Traffic Controller by Sensational Software B-1 Bomber by Avalon Hill Computer Bismarck by Strategic Simulations Cassette Disk End Zone II by Ramware - Roger W. Robitaille Level II, 16K Midway Campaign by Avalon Hill North Atlantic Convoy by Avalon Hill North Atlantic Convoy by Avor Software Level II, 16K Pigskin (Football) by Acorn Software Level II, 16K Planet Milners by Avalon Hill	\$7.95 \$9.95 \$15.00 \$59.95 \$59.95 \$15.00 \$15.00
Nine Games for Preschool Children by Ramware - George Blank Level II, 16K  SIMULATIONS  Airmail Pliot by Instant Software Cassette Air Traffic Controller by Sensational Software B-1 Bomber by Avalon Hill Computer Bismarck by Strategic Simulations Cassette Disk End Zone II by Ramware - Roger W. Robitaille Level II, 16K Midway Campaign by Avalon Hill North Atlantic Convoy by Avalon Hill Piskin (Football) by Acorn Software Level II, 16K Planet Millers by Avalon Hill Pork Barrel by Ramware - George Blank	\$7.95 \$9.95 \$15.00 \$49.95 \$59.95 \$15.00 \$15.00
Nine Games for Preschool Children by Ramware - George Blank Level II, 16K  SIMULATIONS  Airmail Pilot by Instant Software Cassette  Air Traffic Controller by Sensational Software B-1 Bomber by Avalon Hill  Computer Bismarck by Strategic Simulations Cassette  Disk  End Zone II by Ramware - Roger W. Robitaille Level II, 16K  Midway Campaign by Avalon Hill  North Atlantic Convoy by Avalon Hill  Pigskin (Football) by Acorn Software  Level II, 16K  Planet Miners Level II, 16K  Santa Paravia	\$7.95 \$9.95 \$15.00 \$49.95 \$59.95 \$15.00 \$15.00
Nine Games for Preschool Children by Ramware - George Blank Level II, 16K  SIMULATIONS  Airmail Pliot by Instant Software Cassette Air Traffic Controller by Sensational Software B-1 Bomber by Avalon Hill Computer Bismarck by Strategic Simulations Cassette Disk End Zone II by Ramware - Roger W. Robitaille Level II, 16K Midway Campaign by Avalon Hill North Atlantic Convoy by Avalon Hill Pork Barrel Level II, 16K Planet Milners by Avalon Hill Pork Barrel by Ramware - George Blank Level II, 16K	\$7.95 \$9.95 \$15.00 \$49.95 \$59.95 \$15.00 \$15.00 \$9.95

#### Invasion of Orion by Automated Simulations Cassette .... Disk.... Starfleet Orion by Automated Simulations Cassette \$19.95 Disk \$24.95 Simutek I by Adventure International Disk .....\$19.95 Space Battles Level II, 16K Star Trek 3.5 Time Trek by Personal Software Level II, 16K . . . . . . X-Wing Fighter II by Ramware - Chris Freund Level II, 16K STRATEGY GAMES **Galactic Empire Galactic Revolution** by Broderbund Software Level II, 16K .....\$14.95 Galactic Trader by Broderbund Software Level II. 16K Galactic Empire & Trader by Broderbund Software Disk, 32K . . . . \$29.95 Galactic Empire, Revolution, Trader by Broderbund Software Kriegspiel II by Ramware - Ron Potkin Level II, 16K ......\$14.95 Slag Taipan Tycoon Warpath by Ramware - Ron Potkin BUSINESS Accounts Receivable (with invoicing) by Ramware - Stephen Hebbler 3 disks, 2 manuals, 2 drives, lineprinter......\$69.95 **Basic Statistics** by Ramware - Steve Reisser Level II, 16K . . . . . . . . . . . . . . . .

CCA Data Management System by Personal Software Ready for transfer to disk, with manual

.....\$74.95 + \$2

70

Celumn Calculater by David Gray (Ramware)	
16K, Disk	\$59.95
Manual & 3 Programs Disk, 32K Histograph/Scattergram	\$39.95
by Ramware - Gary Breschini Level II, 16K	\$9.95
Inventery 'S' by Ramware - Roger W. Robitaille	
Level II, 16K cassette  32K disk, without invoicing.  48K disk with invoicing.	\$39.95
Inventery System II.3 by Ramware - M. Kelleher	
Improved version	\$79.95
by Ramware (SBSG) 32K Disk	\$49.9
Options Meniter by W.S. Kutleuer (Ramware) 16K, Disk	\$29.9
Payroll by Ramware - Stephen Hebbler	***
32K disk	\$39.9
by Personal Software 32K Disk	\$95.0
Small Business Beekkeeping by Ramware - Roger W. Robitaille Level II, 16K, with journal	
Disk	\$36.95
Without Journal Disk	\$29.95 \$24.95
0433010	
SPECIAL PURPOSE  Electronic Assistant	
by Ramware - John Adamson Level II, 16K	\$9.95
Ham Radie by Ramware - M. Kelleher Level II, 16K	<b>\$0</b> 05
32K disk, (advanced version)	
by Microsoft 32K Disk	\$74.95
Stat Pal by Bruce Chalmer (Ramware)	\$20.0C
32-48K DiskSuperscript by Acorn Software	
32K Disk	\$29.95
WORD PROCESSOR	
Scripsit by Radio Shack	
DiskCassette	
ERSONAL	
Advanced Persenal Finance by Ramware - Lance Micklus 32K disk	\$24 95
Amateur Astrenemy by Ramware - George Hall	<b>پ</b> دح.33
Handbook Cassette	\$14.95
Inancial Planner by Hayden Disk	\$74.95
leme Financial Management 1y Ramware - M. Kelleher	
evel II, 16K	\$9.95
y Ramware - J.T. Philips ogether	\$9.95
nterlude ny Syntonic Software Cassette	\$16.95
lisk	\$19.95
y Ramware - John Adamson evel II, 16K	\$9.95
Magic Paper Calculater by Ramware - Russell Starkey Level II, 16K	\$14.95
Periodical Cress Reference by Ramware - Dave Stambaugh	
Lével II, 16K	

Bersansi Finance
Persenal Finance by Ramware - Lance Micklus Level II, 16K\$9.95
Boots           by Ramware - Bill Sholar           32K disk
RPN Calculater by Ramware - Russell Starkey Level II, 16K\$9.95
Secrets of the Taret/Cards of Fertune by Ramware - J.T. Philips
together\$9.95 Typing Tuter by 80 US
Lével II, 16K
UTILITIES
Automated Disk Directory by Ramware - George Blank 32K disk, requires NEWDOS
Basic Cempiler by Microsoft 48K Disk\$195.00 + \$3
Blink by Racet Computes\$25.00
Boss 2.1 by Level IV Cassette\$29.95
COMPROC Command Processor by Racet Computes 16K, Cassette
Cross Reference Utilities by Ramware - Lance Micklus
Level II Cassette version RENUMX (XREF with RENUMBER and rescue after reset)-\$14.95 RENUMBER (separately)
RENUMBER One version works in 16K, 32K or 48K \$7.95
Disk Sert/Merge by Racet Computes 32K Cassette, Machine Language\$75.00
DOSORT           by Racet Computes           32K Cassette         \$34.95
48K Cassette, Machine Language
16K Cassette       \$29.95         ST80 III       by Ramware - Lance Micklus       \$150.00
ST80-UC Dedicated to THE SOURCE
by Ramware - Lance Micklus Level II, 16K\$24.95
System Copy by Ramware - Kalman Bergen Level II, 16K\$9.95
T-Shert by Web Associates
Level II, 16K\$9.95  Tiny Comp: A BASIC Computer in BASIC
by Ramware - David Bohlke Cassette\$19.95
Disk\$24.95
Z80 Zap Command by Quality Software Disk\$29.95
LANGUAGE
APL 80 3.0
by Ramware - Phelps Gates Disk, 32K, Deluxe Version. \$39.95 Level II, 16K, reduced features, no course book \$14.95 APL 80 Book, separately \$16.95 + \$3
Assembly Language Development System (A.L.D.S)
by Microsoft 32K, 2 Disks
FORTRAN by Microsoft 32K, 2 Disks \$95.00 + \$2.50 FORTRAN and A.L.D.S. \$175.00 + \$5.00
Level III BASIC by Microsoft
SUPPLIES
Cassettes: C-10
Diskettes: Dysan (premium quality)  Rev of 5  \$29.95 + \$1

SoftSide NOVEMBER 1980

BASF Box of 5	95 + \$2
Scotch         \$39.           Box of 10	95 + \$2
Floppy Armer* Protective envelopes for shipping floppy disks	
5-pack. \$4. Floppy Disk Refills. Floppy Disk Savers	\$7.95
SoftSide Vinyl Binders	95 + \$1
Pinball by Acorn Software Cassette	\$14.05
Disk	
by Ramware - David Bohlke Level II, 16K	\$7.95
by Ramware - Leo Christopherson Level II, 16K	. \$14.95
Super Neva by Big Five Software Level II, 16K	. \$14.95
TRS-80 Opera Theatre (with sound) by Ramware - Richard Taylor Level II, 16K	\$9.95
Tunnels of Fahad by Adventure International Cassette	\$9.95
BOARD GAMES	
Bridge Challenger by Personal Software Level II, 16K	\$10 QF
Cribbage by Ramware - Roger W. Robitaille	
Level II, 16K	
Lével II, 16K	. \$19.95
Level II, 16K	. \$9.95 . \$14.95
Menty Plays Menepely Cassette	. \$24.95
Disk	. \$27.95



"His computer has the evidence we need but is it legal to grill an Apple?"



#### **KEY**

I - Integer BASIC M - Machine Language (Apple II or Apple II+) A - Applesoft ROM - Apple II Plus or Applesoft card only

#### Your Apple II\* software market from The Software Exchange

ADVENTURELAND Adventure International
Cassette/24K/M \$14.95 ADVENTURE COMBINATION #1
Adventure International Adventureland, Pirate's Cove, Missions Impossible, Disk/24K/M
ADVENTURE COMBINATION #2 Adventure International
Voodoo Castle, The Count, Strange Odyssey Disk/24K/M\$39.95
ADVENTURE COMBINATION #3 Fun House, Pyramid, Ghost Town
DISK/24K/M\$39.95 ADVENTURE SAMPLER
Adventure International Cassette/24K/M \$6.95
AIR TRAFFIC CONTROLLER Sensational Software Cassette/16K/M
AMBUSH Strategic
DISK 48K/A ROM\$59.95 ANDROID NIM
Ramware
APPEN I TEXT EDITOR Muse Cassette/16K/I\$17.95
APPILOT II Muse
Disk/48K/M
Softape Cassette/24K/I \$15.95
APPLELIST'NER Softape Cassette/16K/I\$19.95
APPLETALKER
Softape Cassette/16K/I
Quality Software Disk/32K/M\$19.95
BASEBALL Muse
Cassette/16K/A ROM
Cassette/16K/I\$39.95 BEST OF MUSE
Muse Disk/16K/1
BISMARCK Strategic Disk 48K/A ROM\$59.95
BRIDGE CHALLENGER
Cassette/16K/M\$19.95 CCA DATA BASE MANAGER
(Works in conjunction with Visicalc)         Personal Software         Disk/32K/A       \$99.95 + \$2
COMPU-READ Edu-ware
DISK/48K/A\$24.95 COUNT ADVENTURE
Adventure International         \$14.95

DAN'S DISK UTILITIES Periph. Unl. Disk/16K/I	\$39.95
DATA FACTORY Micro-Lab Disk/48K/A	100.00
DATE STONES OF RYN Automated Simulations	
Cassette 32K/A ROM/48K/A Disk/48K/A ROM DESK TOP PLAN	\$14.95 \$19.95
Personal Software Disk/32K/M	<b>\$99</b> .95
DR. MEMORY Muse Disk/32K/I	<b>\$49</b> . <b>9</b> 5
DUNGEON CAMPAIGN Synergistic Cassette/16K/I	\$14 <b>9</b> 5
Disk/32K/I EDITOR ASSEMBLER	\$17.50
ELECTRIC CRAYON	\$49.95
Muse Cassette/16K/M	<b>\$1</b> 7. <b>9</b> 5
ENGINEERING MATH TAPE I Hayden Cassette/24K A/16K A ROM	<b>\$14.9</b> 5
ESCAPE Muse Cassette/16K/I	\$12. <b>9</b> 5
FASTGAMMON Quality Software	\$19.95
FORM LETTER Peripherals Unlimited	
FORTE Softape	
FORTH II Softape	\$19.95
Disk	\$49.95
DISK/48K/A\$ GALACTIC REVOLUTION	24.95
Broderbund Software Disk/48K/A\$ GALACTIC TRADER	24.95
Broderbund Software Disk/48K/A\$	24.95
GENERAL MATH TAPE I Hayden Cassette/24K A/16K A ROM	14.95
GHOST TOWN ADVENTURE Adventure International Cassette/24K/M\$	14.95
GLOBAL WAR Muse	17.05
HELLFIRE WARRIOR	17.95 24.95
Automated Simulations Disk\$	29.95
HIGHER GRAPHICS Synergistic Software Disk/32K/1\$	24.95

HIGHER TEXT Synergistic Software Disk/24K/M\$35.00
HI-RES MYSTERY HOUSE On Line Systems Disk/48K/M
INTERLUDE  Cassette 16K/I
Disk/32K/I       \$19.95         INVASION OF ORION         Automated Simulations         Cassette/3 K/A ROM/48KA       \$19.95
DISK 48K/A ROM\$24.95
Programmers Guild Cassette/24K/A ROM\$14.95
MAGIC PAINT BRUSH MP Software Disk 32K/A ROM\$29.95
MAILING LIST           Peripherals Unlimited           Disk/48K/M         \$39.95
MAILING LIST DATABASE Synergistic Software
DÍSK/ĀBK/A
Cassette/16K/I
Microsoft Disk 32K/M\$29.95 MISSION IMPOSSIBLE
ADVENTURE Adventure International
Cassette/24K/M\$14.95  MODIFIABLE DATABASE Synergistic Software
Synergistic Software         \$79.50           Disk/48K/A ROM         \$79.50           MONTY PLAYS MONOPOLY
Personal Software         \$24.95           Cassette/16K/M         \$27.95           Disk/32K/M         \$27.95
MORLOC'S TOWER Automated Simulations
Cassette/32K/A ROM/48K A       \$14.95         Disk/48K/A ROM       \$19.95         MUSIC BOX
Muse Cassette/16K/M
MYSTERY FUN HOUSE ADVENTURE Adventure International Cassette/24K/M
PIRATE'S COVE ADVENTURE Adventure International Cassette/24K/M\$14.95
PORK BARREL Ramware
cassette/24K/A\$9.95  PROGRAM LINE EDITOR Synergistic Software
Synergistic Software   Disk/24K/M
Adventure International  Cassette/24K/M
Automated Simulations Cassette/32K A ROM/48K A \$19.95 Disk 48K/A ROM \$24.95
DISK TOKEN HOW

SARGON II Hayden Cassette/24K/M Disk/24K/M	 		 			 			\$	29 34	.9
SCREEN MACHINE Softape Cassette Disk											
SPACE WAR/SUPER INVASION Sensational Software Disk									\$	29	.9
STARFLEET OF ORION Automated Simulations Cassette/16K/I Disk 32K/I	 					 			\$	19 24	.98
STIMULATING SIMULATIONS Hayden							\$	5	50	+	\$
STRANGE ODYSSEY ADVENTURE Adventure International Cassette/24K/M											
SUPER APPLE BASIC Hayden Disk					 			•	\$3	39.	.95
SUPER INVASION Sensational Software Cassette/32K/M									\$	19.	95
SUPER-TEXT Muse Disk/48K/A ROM			 						\$	99	.9

TEMPLE OF APSHAI Automated Simulations Disk 48K/A ROM \$29.95
<b>TEXT EDITOR</b> Periph Uni. Disk/48K/A ROM\$64.95
THE WIZARD AND THE PRINCESS On Line Systems Disk/48K/M\$32.95
THREE-D MP Software Disk/48K/A ROM \$29.95
THREE MILE ISLAND Muse Disk/48K/I\$39.95
U-DRAW I Muse Cassette/16K/M\$17.95
U-DRAW II Muse Disk/32K/M\$39.95
UNCLE SAM'S JIGSAW Muse Cassette/32K/A ROM\$12.95
VISICALC           Personal Software           Disk/32K/M         \$149.95 + \$2

VOICE Muse Disk/48K/M			 	 	 	 . \$39.95
VOODOO CASTLE ADVENTUR Adventure International Cassette/24K/M			 	 	 ٠.	 . \$14.95
WILDERNESS CAMPAIGN Synergistic Software Cassette/48K/I Disk/48K/I			 	 	 	 . \$17.50 . \$19.95
WILDERNESS & DUNGEON CAMPAIGNS Synergistic Software Disk/48K/1			 		 	 . \$32.50
WINDFALL Edu-Ware Cassette/32K/A Disk/32K/A			 	 	 	 . \$14.95
B-1 NUCLEAR BOMBER Avalon Hill			 	 	 	 . \$15.00
MIDWAY CAMPAIGN Avalon Hill			 	 		 . \$15.00
NORTH ATLANTIC CONVOY Avaion Hill	RAID	ERS	 	 	 	 . \$15.00
NUKE WAR Avalon Hill			 	 	 	 . \$15.00
PLANET MINERS Avalon Hill			 	 	 	 . \$15.00

# BOOK NOOK

6502 GOURMET GUIDE & COOKBOOK by Robert Findley (Hayden)	\$12.95 + \$1
APL - An Interactive Approach by Gilman and Rose (J. Wiley & Sons)	. \$16.95 + \$3
Background Math for a Computer World by R. Ashley (Wiley)	\$7.95 + \$1
BASIC for Home Computers by Albrecht, Finkel, & Brown (Wiley)	\$7.95 +\$1
Basic Handbook by Dr. David A. Lien (Compusoft)	. \$14.95 + \$1
Calculations with BASIC by Scelbi Publications	\$8.95 + \$1
Chess & Computers by David Levy (CSP)	\$9.95 + \$1
Consumer's Guide to Personal Computing & Microc by S. Freiberger & P. Chew (Hayden)	computers \$8.95 + \$1
CP/M Summary Guide by Rainbow Associates	
Learning Level II by Dr. David A. Lien (Compuseft)	

Learn Microcomputers by Scelbi Publications	1
Microcomputer Potpourri by Scelbi Publications	1
PASCAL An Introduction to Methodical Programming by W. Findlay & D.A. Watt (CSP)\$12.95 + \$	1
Pathways through the ROM by SoftSide Publications \$19.95 + \$	1
Personal Information Management System by Scelbi Publications	1
Sargon Handbook by Don & Kathe Spracklen (Hayden) \$15.95 + \$	1
Secret Guide to Computers by Russ Walters (Scelbi Publications)	61
Structured BASIC & Beyond by W. Amsbury (CSP)	61
Take My Computer, Please! by Scelbi Publications	61
Ten Easy Pieces by H. Sagan & C. Meyer (Hayden)	\$1

The Little Book of BASIC Style by John Nevision (Addison Wesley)\$5.95 + \$1
<b>The Mind Appliance</b> by T.G. Lewis (Hayden)\$9.55 + \$1
TRS-80 Assembly Language Programming by William Barden Jr. (Radio Shack) \$3.95 + \$1
TRS-80 BASIC by Albrecht, Inman, & Zamora (Wiley) \$8.95 + \$
TRS-80 Disk and Other Mysteries by Harvard Pennington (I.J.G. Inc.)
TRS-80 Interfacing by Jonathan Titus (Howard W. Sams Inc.) \$8.95 + \$1
Understanding Microcomputers by Scelbi Publications \$9.95 + \$1
Z-80 and 8080 Assembly Language Programming by Kathe Spracklen (Hayden)
Z-80 Instruction Handbook by Scelbi Publications
Z-80 Software Gourmet Guide & Cookbook by Scelbi Publications \$15.95 + \$1

- No sales tax.
- All C.O.D. or special delivery orders are a minimum of \$5.00 for special handling. For more detailed descriptions of our software and supplies send for the TSE Catalogue its FREE! Write or call today for your copy. P.O. Box 68, Milford, NH 03055 TOLL-FREE (in NH call 673-5144) 1-800-258-1790

All prices are subject to change without notice. The Software Exchange is not responsible for typographical errors, including prices.

	M	0	1	IA			9
	IVI		W		w		
200					-		

TO CORRECT OR CHANGE YOUR ADDRESS ATTACH LABEL FROM YOUR LATEST COPY HERE AND PRINT NEW ADDRESS BELOW:

Name		
Address		
City	State	Zip

MAIL TO: SoftSide Publications, P.O. Box 68, Milford, NH 03055

73

# **COMPUTER AIDED**

# DRAWING AND DESIGN

by Joan Truckenbrod

# ROTATION TECHNIQUES Part I

Figure rotation is one of the basic methods used in computer graphics for transforming shapes and forms. There are many applications for rotated figures in creating visual compositions and animated sequences. A toy top is a good example of an object rotating in place as it spins around on the center post. A car making a U-turn is rotating around a point. The reflector on a bicycle wheel rotates around the hub of the wheel as the bike is pedalled. These examples are representative of one type of rotation, in which the objects are revolving around a point, that is, an axis perpendicular to a flat plane. Figures or objects can also rotate in other directions. A boat on the ocean, for instance, can rotate around three different axes, one axis is running through the center of the boat lengthwise, one axis through the center of the boat crosswise, and a third running through the center of the boat perpendicular to the horizontal deck. A boat can rise and fall in the water sideways, backwards and forwards, as well as revolving around in a circle on top of the water. This article will discuss the first type of rotation in which a figure is rotated around an axis that is perpendicular to the drawing plane. The next article will discuss two additional types of rotation, in which the axes are flush with the drawing plane and the figures can be rotated in three-dimensional space in various directions.

In the first type of rotation, the video screen will be the drawing plane and the axis of rotation will be perpendicular to this screen. Rotation of a figure around this axis changes the orientation and possibly the position of the figure, but not the shape of the figure. To visualize this change in the orientation of rotated figures, write your name on a piece of paper, lay the paper flat on the table, and then turn the paper around. As you turn the paper around, the

appearance and legibility of your name changes.

The basic element of the rotational process is the axis of rotation. The rotated figure revolves around a point on the screen that represents this axis. This point is analogous to the hub of a wheel or the center of a pinwheel. In using the microprocessor, the center point is the intersection point of the perpendicular axis of rotation and the video screen. Figures on this screen are defined by X and Y coordinates. The rotation formula is applied to all of the points defining a figure, and the rotated figure is drawn on the screen. With the use of FOR/NEXT loops any number of sequentially rotated figures can be created and drawn. The rotation formula rotates all figures in a counter-clockwise manner, around a specified center, beginning with the position of the figure on the screen. The basic formula for this type of rotation is as follows:

X and Y arrays contain the coordinates defining the figure or shape

A = the angle of rotation.

R = A/57.2958 (translation of angles into radians).

XC = the X coordinate of the desired center point.

YC = the Y coordinate of the desired center point.

Rotated X = (X(I)-XC\*COS (R)+(Y(I)-YC)\*SIN(R)+XCRotated Y = (Y(I)-YC)\*COS(R)-(X(I)-XC\*SIN(R)+YC

There are various ways to apply this formula to achieve different visual effects. Figures can be rotated in place, or they can be rotated and redrawn in a circular path on the screen.

#### SUPERIMPOSED ROTATION

Rotation of a figure in place is like a ballerina twirling around on her toe. This type of rotation consists of identifying the center location of the given figure and rotating the figure on that point.

SoftSide NOVEMBER 1980

The axis of rotation is positioned in the middle of the figure and the figure is spun around that axis like a pointer on a game dial. The figure or shape is coded in X and Y coordinates in the desired location on the screen. The center point of the figure is calculated by a routine listed in the sample program in subroutine 3000, and the X and Y values of this point are assigned to XC and YC. The angle of rotation is established by the value assigned to A in the FOR/NEXT loop in line 95 of the sample program. The number of rotated figures is controlled by the limit set in this loop in coordination with the step value. This program line will cause the figure to be drawn five times, incrementing the angle of rotation by ten degrees each time.

#### FOR A = 0 to 40 STEP 10

The rotated figures can be sequentially drawn on top of one another as illustrated in figure 1, or the screen can be erased prior to the drawing of each new figure.

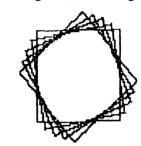


Figure 1




Figure 2

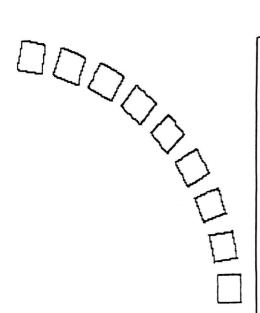


Figure 3

# ROTATION AROUND A NEW CENTER

A figure or shape can also be rotated around any point inside or outside the figure, within the limits of the screen or beyond these limits. Rotation around an external point creates a circular path or arc of figures on the screen. This circular path will begin at the original location of the figure. If the external point is within the central area of the screen, a circle will be constructed by the rotating figures. An example of this is shown in figure 2. If the point is outside of the limits of the screen or on the perimeter of the screen, an arc will be constructed as illustrated in figure 3. Otherwise, in specifying the location of a point of rotation, carefully coordinate the location of the center with the original location of the figure to avoid exceeding the limits of the screen as the figure is rotated and redrawn.

# SAMPLE ROTATION PROGRAM

LIST

5 REM PROGRAM BY J. TRUCKENBROD

20 REM THIS PROGRAM FACILITATES ROTATION OF A FIGURE ON THE SCREEN IN THREE WAYS.

25 FLAG = 0

27 REM NP REPRESENTS THE NUMBER OF POINTS IN THE FIGURE TO BE ROTATED 30 NP = 5

40 DIM X(NP),Y(NP)

50 FOR I = 1 TO NP

60 READ X(I), Y(I)

70 NEXT I

75 REM THE DATA STATEMENTS CONT AINS THE COORIDINATES THAT D EFINE THE SHAPE OR FIGURE. THESE COORDINATES MUST BE CA REFULLY PLANNED TO CORRESPON D TO THE TYPE OF ROTATION DE SIRED.

77 REM FIGURE IS CODED IN DESIR ED LOCATION FOR ROTATING A F IGURE IN PLACE OR FOR THE BE GINNING OF A CURVED PATH.

80 DATA 135,170,145,170,145,180 ,135,180,135,170

85 HOHE : PRINT

86 PRINT "WHICH TYPE OF ROTATION WOULD YOU LIKE TO SEE?"

87 PRINT : PRINT "1. ROTATE IN P

88 PRINT : PRINT "2, CHOOSE A NE N CENTER FOR ROTATION"

89 PRINT : PRINT "3. ROTATE AROU NO THE ORIGIN (0,0)"

90 PRINT : INPUT C

92 ON C GOSUB 3000,3100,3200

94 HGR2 : HCOLOR= 7

95 FOR A = 0 TO 350 STEP 10

100 R = A / 57,2958

150 GOSUB 1000

190 NEXT A

200 END

1000 REM DRAWING SUBROUTINE

1005 I = 1

1010 GOSUB 2000

1015 IF FLAG = 0 THEN GOTO 1020

1017 HGR2

1020 HPLOT NX, NY

1030 FOR I = 2 TO NP: GOSUB 2000

1040 HPLOT TO NX.NY

1050 NEXT I

1060 RETURN

2000 REM ROTATION SUBROUTINE

2010 NX =  $(X(I) - XC) \times COS(R) + (Y(I) - YC) \times SIN(R) + XC$ 

2020 NY =  $(Y(I) - YC) \times COS(R) - (X(I) - XC) \times SIN(R) + YC$ 

2035 IF NX > 279 GOTO 200

2036 IF NY > 191 GOTO 100

2037 IF NX < 0 GOTO 200

2038 IF NY < 0 GOTO 200

2040 RETURN

3000 REM SUBROUTINE TO CALCULAT E THE CENTER POINT OF THE FI GURE, XC AND YC

3005 REM FIGURE IS ROTATED IN P

3010 XS = 280:YS = 192:XL = 0:YL =

3020 FOR J = 1 TO MP

3030 IF X(J) < XS THEN XS = X(J)

3040 IF X(J) > XL THEN XL = X(J)

3050 IF Y(J) < YS THEN YS = Y(J)

3060 IF Y(J) > YL THEN YL = Y(J)

3070 NEXT J

3080 XC = (XS + XL) / 2:YC = (YS + YL) / 2

3085 FLAG = 1

3090 RETURN

3100 REM SUBROUTINE TO IDENTIFY NEW CENTER FOR ROTATION OF FIGURE, FIGURE IS ROTATED A ROUND THIS NEWLY ESTALISHED CENTER.

3110 INPUT "TYPE IN THE X AND Y COORDINATES OF THE POINT YOU HANT THE FIGURE ROTATED ARO UND.";XC,YC

3120 RETURN

3200 REM FIGHURE IS ROTATED ARO UND ORIGIN OF THE GIVEN COOR DINATE SYSTEM IN THE UPPER L EFT-HAND CORNER OF THE SCREE N.

3210 XC = 0:YC = 0: RETURN





# **SPECIAL DELIVERY EXTRACT**

A 100% Machine Language Word Processor from:

We can't stop improving and expanding the capabilities of your TRS—80° By using SPECIAL DELIVERY with EXTRACT and either Electric Pencil\* or Radio Shack's Scripsit\* you can get even more out of your computer. From just one package you will get all this:

#### **MAILFORM**

Create MAILFILE: The ONLY complete name and address list entry/editor program written in machine language.

#### MAILRITE

Print letters written with either the Electric Pencil\* or Radio Shack's Scripsit\* inserting information from a MAILFILE into the letter for personalizing and addressing.

#### **EXTRACT**

Take out information from the MAILFORM, the machine language mailing list. Find the names you need by Zip Code, Street Address, Gender, Age or any other way!

#### SORT

In-Memory sort on an entire address list using any field as the key.

#### LABEL

Prints labels from MAILFILE

#### CONVERT

Make MAILFILE from RS mail list.

SPECIAL DELIVERY will run on your TRS-80° with TRSDOS°, NEWDOS° or any other TRS° - like

\$125.00

### The Software Exchange

6 South Street, Milford, NH 03055 ORDER TOLL-FREE: (In NH call 673-5144)

1-800-258-1790



# PROBLEM. INT(X^N·X SIN(X^2),X)



# MICROSO

We set the standard.

Surprised? You should be. Because until now, no software could solve anything but the most basic arithmetic problems without a series of complicated steps.

A big disadvantage? If you use a microcomputer for scientific, educational, or engineering applications, you bet it is. That's why Microsoft has come up with a solution of its own. muMATH.

muMATH is a symbolic math package you'll recognize immediately as a major advance in microcomputer software.

muMATH lets you efficiently and accurately perform the most ocmplex mathematical operations: Exact, infinite precision rational arithmetic. Unbound variables. Complex expressions (even equations may be included). Exact solution of algebraic equation. Plus logarithmic, exponential and trigonometric simplifications and transformations.

That's right. It does in an instant what took you years to learn at school, Rational arithmetic. Algebra.

Trigonometry. Transcendental functions.Symbolic differentiations (including ordinary and partial derivatives.) Symbolic Integration of Indefinite and definite integrals. Matrix arithmetic and algebra.

Trigonometric simplifications? But of course. Just type: ?SIN(2\*Y) (4\*COS(X) 3 -COS(3\*X)=SIN(Y) \* COS(X=Y=#P1) - COS(X-Y); Then instantly muMATH

@4\*SIN(Y)\*COS(X) \* COS(Y).
Adding fractions? Need you ask? ?1/3=5/6=2/5=3/7;

@419/210. muMATH is written in muSIMP, which is included in the muMATH package. muSIMP is an applicative, recursive langauge, ideal for describing complex mathematical concepts.

Because of its highly interactive nature and hierarchical structure, muMATH is an excellent math teaching device, from simple arithmetic to calculus.

\$74.95 + \$3



# The Software Exchange

ORDER TOLL-FREE: (in NH call 673-5144)



1-800-258-1790





FORTRAN Compiler LINK-80 Linking Loader EDIT-80 Text Editor FORUB Runtime Library Complete documentation

# FORTRAN PACKAGE

#### For TRS-80 users who want FORTRAN programming capability

Because FORTRAN is a popular language that has been around a long time, and because Microsoft's TRS-80 FORTRAN is an ANSI Standard FORTRAN, users will instantly have access to the vast number of applications programs already written in FORTRAN. After all, FORTRAN is the standard language used throughout the industry for scientific, mathematical, engineering, statistical and modeling programs. FORTRAN is probably the answer if Level II BASIC has presented any limitations for your applications. For instance; it's easy to interface directly to machine language subroutines, double precision scientific functions are included, FORTRAN can support any I/O device, and because it's a compiler, FORTRAN is faster (3-10 times faster!) than BASIC. Floating point and I/O subroutines from FORTRAN's library may be incorporated in subroutines, plus users can create their own library of the subroutines used most often. Using the text editor and linking loader, data files and FORTRAN files can be created and edited, loaded and linked together—that means much more extensive use of the TRS-80 disk hardware.

# ASSEMBLY LANGUAGE PACKAGE

MACRO-80 Macro Assembler LINK-80 Linking Loader EDIT-80 Text Editor CREF-80 Cross Reference Facility Complete documentation

For TRS-80 users who want assembly language programming capability

The TRS-80 Assembly Language Development System from Microsoft is the perfect, low-cost package to help you get started with assembly language programming.

#### SPECIAL PRICE

Buy both and save \$15.00 Regular price for both \$190.00 Combination price \$175.00 + \$5.00 SAVE \$15.00

# The Software Exchange

6 South St., Milford, NH 03055

TOLL FREE 1-800-258-1790







## **Attention**

# BARGAIN HUNTERS

## **Receive Hundreds of Classified Ads** Like These Every Month

HARD DISK DRIVE Diablo Mod 31 1.2 MByte std. density. Includes power supp. and cable, rack mount slides, amd manual Excellent 1601 condition. \$450. Car IMPACT PRINTER 165 CPS Serial and parallel interfaces-Eight

Selectable character sizes-Single and double width characters-uses standard plain paper mechanism as the integral data 1 year old \$589

Sta

HEATHKIT H-11/DEC LSI-11 system, 32K Byte storage, reader 1 punch, video terminal, complete software. Cost \$4500 assembled, \$3500 kit. Like new. Sell for \$2250. 305-962-6677. 2058 Griffin Rd., Ft. Lauderdale, FL 33312.

FOR SALE: Interdata (Perkin-Elmer) 7/16 Mini with 32KB core, front panel, 50A PWR supply. Includes HS tape reader, interfaces for LP, 2 (TTY), and RS-232 (Full duplex, programmable). Includes manuals and much SW (Basic, Fortran, OS etc.,). \$800 - After 6 Pr 60310

COMPUTER AUTOMATION ALPHA 16; 16 k-word core memory,RTC PF-R. Modified Mod. ASR-33 TTY Manuals, utilities, assemblers and many option boards - 16 bit I/O Driver, 16 bit I/O, Asynch modem contr. 64 bit output, 10 bit A/D -D/A. Fairly complete documentation. Up and running in Fortran. Not much more than TTY at \$1000. Herb Sauer, 303-494-8724.

FOR SALE: Heath H9 video terminal, excellent condition, \$175 or best offer. You ship. [214] 962-4484

WANTED: DIGITAL Group 32K memory board without memory chips and Phi deck controller board (kit, assembled or not working) PET COMPUTERS moving up to LSI-11. Pet business system priced to 37 sell. PET 2001-16N Computer \$800; 2040 Dual Floppy 340K (holds more data than 6 TRS-80 disks) \$1,100. Digital cassettes (2) \$60 each. System complete with Text Editor, disk sort, database software, real estate software and more \$2,100. Call PAUL (313)971-8447

COMPUTER SHOPPER, the new buy, sell, and trade publication, is ready to help you with the latest information on personal, small business and large-system computers, accessories and software.

Each ad-packed issue is full of bargains you are looking for. Included are ads from individuals throughout the United States who are selling their good, pre-owned equipment just so they can trade-up to new equipment coming on the market.

But, COMPUTER SHOPPER'S bargains won't be yours unless you subscribe. This useful, moneysaving publication can become your way to communicate with other buyers, sellers, and traders all over the nation.

Whether you are a hobbyist or a part-time user, COMPUTER SHOPPER will put you in touch with the nationwide computer marketplace in time for you to take advantage of bargain opportunities.

Have something to sell? A COMPUTER SHOPPER subscriber probably wants to buy it.

Looking for a part, component or even a complete system? A COMPUTER SHOPPER subscriber probably wants to sell it.

COMPUTER SHOPPER is THE marketplace for anything in computers and is read by thousands of people who are ready to buy.

COMPUTER SHOPPER offers a unique format in which classified ads are categorized for fast location of specific items. Combining this with low individual ad rates - 10 cents a word -



makes it the ideal place for buyers and sellers to communicate. And, its mix of individual, dealer, and manufacturer ads enable subscribers to find what they want at the best price possible.

COMPUTER SHOPPER will work for you in other ways, too. If you are just thinking about getting into computers, it can help you learn product availability and prices before you make a decision. And, through the timely ads, COMPUTER SHOPPER will keep you abreast of changes in the market which could create bargain opportunities for you.

BUT COMPUTER SHOPPER cannot work for you unless you subscribe

Want to look us over first? We'll give you your first issue FREE and then bill you for the next 12. If you are not convinced COM-PUTER SHOPPER suits your needs, just write "cancel" on the invoice and return it.

And, to let COMPUTER SHOPPER start working for you right now, with a paid subscription we'll also give you a FREE classified ad to sell your pre-owned equipment or to find equipment you want.

If you don't need to use the free classified ad now, use it anytime during your subscription.

Subscription: \$10/year, 12 issues plus your first free one. Bank cards accepted. Money back guarantee.



Telephone 305-269-3211

MasterCharge or VISA orders only, call TOLL FREE 800-327-9920.

# OWER to UPPE

LOWER TO UPPER CONVERSIONS is for S-80 disk systems.

by Robert F. Nicholas

Ever since I had a lower case modification added to my computer, I've been writing just about everything in upper and lower case. It makes programs much easier to read while debugging. Text stands out clearly from the rest of the BASIC commands

However, it seems that most software publishers and magazine editors prefer line listings to be in the normal all-upper case mode. This is reasonable since that's what

N AS A

most computer hobbyists have at the present time. (Obviously if the lower case capability is necessary to the proper functioning of the program for some reason, then that would be acceptable.)

As a result, before I submit anything for consideration, I have to convert all of the lower case back to upper case. One way would be to do it by hand. Rather ridiculous considering that the computer can do it quite nicely.

The following program does just that. Save a copy of your program to be converted in ASCII format. For example, if your program is named"TREK79, "then save another version by typing SAVE"TREK79/ASC,"A. Be sure

you end up with your original program and a second version of it in ASCII.

Now run the conversion program and answer the questions when prompted. It will load your ASCII version in line-by-line, scan for any lower case, convert them to upper, indicate how many it's found so far and then save the program to disk again in the process. When it's all done, it will load the converted program in for you to review and resave to disk in non-ASCII format, if you desire.

(Note: At SoftSide we run our listings directly from working copies of programs, and we do have lower case capabilities -Ed.)

10 REM LOWER TO UPPER CONVERSION 20 REM ROBERT F. NICHOLAS 30 REM 07/07/80 40 CLS:CLEAR2000 50 PRINT" THIS PROGRAM TAKES A BASIC PROGRAM SAVED IN ASCII FORMAT 60 PRINT"WHICH HAS SOME LOWER CASE LETTERS IN IT AND CONVERTS AL L OF THE 70 PRINT"LOHER CASE TO UPPER CASE." 80 PRINT" THE RESULTING PROGRAM WILL ALSO BE IN ASCII FORMAT 90 PRINT"SIMPLY LOAD IT INTO YOUR COMPUTER AND SAVE IT BACK AGAI

110 PRINT: INPUT"ENTER THE PROGRAM TO BE CONVERTED"; F1\$ 120 PRINT: IMPUT"WHAT SHALL I CALL THE RESULTING PROGRAM."; F2\$

100 PRINT"NORMAL BASIC FROGRAM." MAT

130 CLS:X=0:PRINT0448, "NUMBER OF CONVERSIONS MADE:";:PRINT0480,X 140 OPEN"I",1,F1\$ 150 OFEN"0",2,F2\$ 160 LINEINFUT#1,Z2\$ 170 FORZ2=1TOLEN(Z2\$):Z3=ASC(MID\$(Z2\$,Z2,1)):IFZ3>96ANDZ3<123THE NMID\$(Z2\$,Z2.1)=CHR\$(Z3-32);X=X+1:PRINT@480,X; 180 NEXT 190 FRINT#2, Z2\$ 200 IFEOF(1)THENCLOSE:GOTO210ELSE160 210 CLS:FRINTF2\$" HAS BEEN SAVED IN ASCII." 220 PRINT:PRINT"I AM NOW LOADING IT IN." 230 PRINT"LOOK IT OVER AND THEN SAVE IT TO DISK IN NON-ASCII FOR 240 PRINT"IF YOU WISH.

# VTOS 4.o VIRTUAL TECHNOLOGY, INC.

250 LOADF2\$

Operating System Diskette with Operator's Guide

Supports Large (8") drive, Double Sided drive, Double Density drive, 80 Track drive, and Winchester technology fixed drive. Supports double-speed processor clock modifications.

Features include: Improved overlay structure, General purpose output spoolers, Keyboard Type-ahead, User definable keys, Built-in Graphic string packer (lets user enter graphic symbols into a BASIC program from the keyboard through the use of the CLEAR key), Dated file, Marked files, File transfer by class, Built-in SYSTEM command containing lower case display driver, Non-BREAKable AUTO and CHAIN commands, Wild-card DIRectory (permits user to locate all files of a certain classification such as '/BAS'), ALLOCate command for pre-allocation and non-releasability of file space, and MEMORY command for directly setting upper memory limit.

User may SYSGEN a custom VTOS system configuration containing special I/O drivers, device LINKing and ROUTEing, SPOOLing and DEBUG tasks.

Dynamic file name defaults in APPEND.

COPY and APPEND commands execute up to 300% faster. Variable Length file support is incorporated which automatically blocks short user data records both within a sector and across sector boundaries, thereby taking maximum advantage of disk file space.

No security disk needed to make backups or to run the system \$99.95

## The Software Exchange



ORDER TOLL-FREE: (In NH call 673-5144)

1-800-258-1790





# STAR TREK III.5



#### **ALL NEW VERSION!**

Now with Sound Capability and Increased Speed of Execution.

You are in command of the starship Enterprise and her complement of 371 officers and crew. You must enter and explore the Omega VI region of the galaxy with its 192 quadrants containing star systems and planets (a few of which are habitable).

Astronomical hazards such as pulsars, Class 0 stars, and black holes are known to be present in the region. Klingon battle cruisers are also

battle cruisers are also present, so the utmost care is needed.

Star Trek III.5 includes: playboard 8 by 3 by 3 quadrants; weapons system of Phasers and Photon Torpedos; Warp and Impulse power systems; Science and Ship's computers; Long and

Short Range sensors;
Damage Control and Status
reports; and 20 Klingon battle
cruisers, and 100 stars,
planets, black holes, and
pulsars.

Available on Digital Cassette for Level II, 16K . . . . . \$14.95

#### The Software Exchange



6 South Street, Milford, NH 03055 TO ORDER TOLL-FREE: 1-800-258-1790

(In NH call 673-5144)





# FIVE







# FROM CHRISTOPHERSON





#### **ANDROID NIM**

The newest version of TRS-80's first animated graphics game — Android NIM — now with more animation and sound! Level II. 16K \$14.95

#### **BEE WARY**

This fast-paced real time action game is a contest between a Bee operated by the player and a Spider operated by the computer. Machine language subroutines, but loads as Level II for easy operation. \$14.95

#### **SNAKE EGGS**

Here is a computerized reptilian version of 21 complete with arrogant snakes and appropriate sound. Level II 16K. \$14.95

#### **LIFE TWO**

Two in one: Game of Life, at an astounding 100 generations a minute, plus Battle of Life with animated creatures and sound. Level II 16K. \$14.95

#### **DUEL-N-DROIDS**

You are the Fencing Master and all you need to do is train your Android by making him duel the machine's androids. After he is trained, enter him in the Tournament and sit back and enjoy the fun. Features included in this game are: sound effects, extensive graphic displays & multiple playing levels. Level II, 16K Cassette \$14.95 Disk \$20.95



## The Software Exchange

TOLL FREE 1-800-258-1790 (In NH call 673-5144)





# Games from BIG FIVE will TRS-80


# turn your computer into a HOME ARCADE

#### SUPER NOVA®



"Huge ASTEROIDS have invaded the galaxy! Your mission is to destroy them and the alien saucers before they destroy you!" Our #1 top selling game!


\$14.95 16K Level I or II



"Eight alien ramships are warping down toward your destroyer ship. You must shoot them down quickly before they crush you!" With sound!

\$14.95 16K Level I or II

## ATTACK FORCE® | GALAXY INVASION®



"The newest and most exciting Invaders-type game yet! Smooth sound effects, sharp graphics, and the 'Flagship' alien from Super Nova combine to make this our finest TRS-80 game!"

\$14.95 16K Level | or ||

# The Software Exchange

6 South St., Milford, NH 03055

ORDER TOLL-FREE: 1-800-258-1790 (In NH call 673-5144)



Three from Potkin. Wargamer's delight

# 1). Kriegspiel II.

A much improved two-player version of the original. Kriegspiel II is a wargamer's delight. Choose the number of mountains (up to 200) and pick a scenario from the 9,999 possible, and then watch the computer set up the pieces, towns, mountains and a river. To win, you must enter the capital city of your opponent or reduce his fighting strength to below half of your own

S-80 Level II, 16K cassette \$14.95

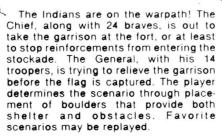


# 2). Up Periscope

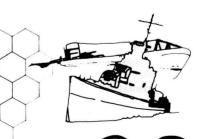
The author of the popular Kriegspiel II has done it again. This time the action takes place at sea with one player controlling the submarines while the other attempts to sail around RADSHA Island, with at least three of his fleet surviving the attempt. This realistic wargame includes sonar, depth charges, and torpedos.

S-80 Level II, 16K cassette \$14.95

# 3). Warpath.



S-80 Level II, 16K cassette \$14.95



CALL TOLL-FREE 1-800-258-1790 In NH call 673-5144





# BOING! is for any Level II TRS-80 or 8K Atari with joystick.

You have been thrust into the employment of an over-exuberant trampolinist: The infamous Bouncing Barney!

Barney doesn't bounce as "normal" people do, because "normal" people tend to stay on

the trampoline. Barney likes to bounce all over the gymnasium. He can bounce off the walls and ceiling with no problem, but he doesn't seem to realize that bouncing off the floor is harmful. While under the employment of the management, you have been given the awesome responsibility of keeping the trampoline under Barney. There are ten skill levels, numbered zero to nine, depending

on how exuberant you want Barney to be. Be warned! Level zero is so easy you might be tempted to go right to level nine. Don't do it! Level nine is for people who like seeing their futile efforts result in messy consequences. Stick to the lower levels until you have developed your proficiency somewhat, for Barney's sake.

#### S-80 Version

Instructions

O REM: BOING! - BY ROW WEBSTER - RFD 1 BOX 489 - CANAAN, CT.

1 CLS:PRINT@17,"x x x B O I N G ! x x x":PRINT

2 PRINT"DON'T LET BOUNCING BARNEY DOWN! BARNEY LIKES BOUNCING,"
3 PRINT"BUT HE HAS TROUBLE STAYING ON HIS TRANPOLINE. USE THE"

3 PRINT"BUT HE HAS TROUBLE STAYING ON HIS TRAMPOLINE, USE THE"
4 PRINT"LEFT & RIGHT ARROW KEYS TO KEEP IT UNDERWEATH HIM, IF"

5 PRINT"HE HITS THE LEFT SIDE OF THE TRANPOLINE HE BOUNCES TO"

6 PRINT"THE RIGHT, IF HE HITS THE RIGHT SIDE OF THE TRAMPOLINE"

7 PRINT"HE BOUNCES TO THE LEFT. THIS AFFECTS BARNEYS BOUNCING"

8 PRINT"MORE AND MORE AS THE SKILL LEVEL INCREASES, AND MAKES"

9 PRINT"IT HARDER TO KEEP HIM IN THE AIR. (BREAK) RESETS THE"

10 PRINT"GAME. SEE HOW LONG YOU CAN KEEP BARNEY BOUNCING."

11 PRINT:PRINT"GOOD LUCK!! (BARNEY NEEDS IT!)"

Strobe the keyboard until user hits a number from zero to nine. This number is the skill level. A\$ contains the number in string form.

12 PRINT@917,"SKILL LEVEL? (0-9)";:CLEAR70:RANDOM:A\$=INKEY\$
13 A\$=INKEY\$:IFA\$=""THEN13ELSEIFASC(A\$)<480RASC(A\$)>57THEN13
H = (skill level + 2) / 4, a number from 0.5 to 2.75 which
will be used to determine how much Barney Bounces to the
left or right. B\$ is the trampoline. It has two blanks on
either side so that when it moves (in two space increments),
it wont leave part of itself behind in the previous position,
which otherwise would not be cleared. PRINT@2,STRING\$(59,131)
prints the ceiling of the gymnasium. Line 16 prints the walls
of the gymnasium by POKEing into video memory the value of a
full graphics block (191) at the proper locations.

14 H=(VAL(A\$)+2)/4:CLS:FORX=1T04:B\$=B\$+CHR\$(131):NEXT

15 B\$=" "+CHR\$(135)+B\$+CHR\$(139)+" ":PRINT@2,STRING\$(59,131)

16 FORX=15361T016263STEP64:POKEX,191:POKEX+59,191:NEXT

Barney is represented on the screen as a single graphics block. A is his horizontal position (from 4 to 119) and B is his vertical position (from 1 to 44). To give the illusion of motion, Barney's image is updated many times each second. C is the horizontal distance he moves for each update. This value does not change until Barney hits the trampoline or either wall. If Barney has just hit the trampoline, the new value of C will depend on which part of the trampoline he hit. If Barney hit a wall, then C is changed to -C. For positive, negative, or zero values of C, Barney moves left, right or straight up and down motion from happening on many consecutive bounces (thus allowing the player to keep scoring until there is a blackout or a dinner bell), C is randomized enough to make it almost impossible to send Barney straight up more than once.

D is the vertical distance Barney moves on each update. This number is decreased by 0.4 because Barney follows a parabolic curve rather than a straight line. If Barney hits the ceiling D is set to the negative absolute value of D. Why not simply -D? There is a rare case, which happened to me once, in which \*D turns out to be positive and Barney walks from wall to wall on the ceiling, never coming down. When Barney hits the trampoline, D is set to E (see below). If D is positive, Barney is ascending. If D is negative, Barney is descending. If D is zero, Barney has reached the top of his bounce. E is the new D value at the beginning of each bounce. At every bounce E is increased by a random amount between 0.0 and 0.5. If Barney hits the ceiling E is decreased by a number between 0.6 and 1.6 so that he won't hit it again on his next bounce. The larger E is, the higher Barney's next bounce will be. P is the PRINT® position of the trampoline (from 960 to 1012).

17 E=1.5:P=986:A=62:B=43:D=1.5:C=RND(2)xH-(3xH/2):PRINT@P,B\$;
Barney walks out to the trampoline, climbs up and walks into
the center.

18 FORX=1T055STEP.5:RESET(X-1,46):SET(X,46)

19 NEXT:FORX=46T044STEP-.1:RESET(55,X+1)

20 SET(55,X):NEXT:FORX=56T061STEP.5

21 RESET(X-1,44):SET(X,44):NEXT:RESET(61,44)
14400 is an address used by the keyboard scan routine in
BASIC. It contains 32 if the left arrow is pressed and 64 if
the right arrow is pressed. Add or subtract from P (trampoline's position) depending on which (if any) arrow is being pressed.

22 IFPEEK(14400)=32ANDP>960P=P-2

23 IFPEEK(14400)=64ANDP<1012THENP=P+2

If Barney is exactly on a level with the trampoline, print BOING! where the trampoline would usually be. Otherwise, print the trampoline.

24 IFB=44THENPRINTEP." BOING! ":ELSEPRINTEP.B\$:

Erase Barney and update his X and Y positions as well as the vertical step,  $D_{\star}$ 

25 RESET(A,B):A=A-C:B=B-D:D=D-.4

If Barney hits either wall then change the sign of C so that he bounces off it.

26 IFA<4THENA=4:C=-CELSEIFA>119THENA=119:C=-C

If Barney hits the ceiling, change D so that he bounces off it, and change E so that he won't do it again for a while. If Barney is at a level with or below the trampoline, reset D to E.

27 IFB<1THENB=1:D=-ABS(D):E=E-RND(0)-.6ELSEIFB>=44THENB=44:D=E

If Barney missed the trampoline, print S P L A T ! ! and number of bounces. CO is incremented after each sucsessful

bounce. Then go back to line 12 (skill level question).

- 28 IFB=44ANDPOINT(A.45)=0SET(A.46):PRINT@600."S P L A T ! !";
- 29 IFB=44ANDPOINT(A,45)=0PRINT@664,CO"BOUNCE";;IFCO<>1PRINT"S";
- 30 IFB=44ANDPOINT(A,45)=0RUN12

If Barney hit trampoline, increment CO, get a new value for C. and undate F.

31 IFB=44THENCO=CO+1:C=(A/2+955-P+RND(0)/2-,25)xH:E=E+RND(0)/2 Display Barney and start the whole thing all over again.

32 SET(A,B):G0T022

#### Atari Version

Create mitture of trampoline in B\$ and erint instructions

0 REM BOING! BY RON MEBSTER ATARI TRANSLATION BY JAMES GARON 5 DIM B\$(10):FOR I=1 JO 10:READ X:B\$(I)= CHR\$(X):NEXT I

18 GRAPHICS REPORT 82.5 POSITION 9.1

15 ? "\* \* \* ROINCI \* \* \*":?

20 ? "Don't let Bouncine Barney down!"

25 ? "Barney likes bouncins, but he"

39 ? "has trouble staying on his"

35 ? "trampoline. Use the joystick"

49 ? "to keep it underneath him If"

45'? "he hits the left side of the"

50 ? "trampoline he bounces to the"

55 ? "right. If he hits the right"

60 ? "side of the trampoline, he"

65 ? "bounces to the left. This af-"

78 ? "fects Barney's bouncine more"

75 ? "and more as the skill level"

80 ? "increases, and makes it harder"

85 ? "to keer him in the air. See"

98 ? "how lone you can keep Barney"

95 ? "bouncine.":? :? "Good luck !! ";

199 ? "(Barney needs it!)"

Open keyboard for input.

110 OPEN #1,4,0,"K"

Ask for skill level and wait until player presses a number from one to nine.

Skill level (8-9)?";

125 GET #1,0:0=0-48 138 IF 0K0 OR 0x9 THEN 125

Calculate difficulty level, H, so to GRAPHICS 5, and turn off cursor.

149 H=(Q+2)/4 GRAPHICS 5 POKE 752,1

Select colors for the symnasium and draw it.

145 SETCOLOR 4.10.2:SETCOLOR 2.4.2 150 SETCOLOR 0.4.2:SETCOLOR 1.8.12 155 COLOR 1:FOR I=0 TO 5:PLOT I.39:DRAWT O I.O NEXT I DRAMTO 74,8:FOR I=74 TO 79:PLOT I.8: DRALITO 1.39 NEXT 1

A. B. C. D. and E are used in the same

manner as in line 17 of the S-80 version of "BOING!" P is POKEd into location 657 to rosition the trampoline at the top of the text window. COUNT is the number of bounces. (The first house is free!)

170 E=1.5:P=16:A=39:B=A:D=E:COUNT=1:U=14

172 C=INT(RND(0)#2+1)#H-3/2#H

175 POKE 656, 0 POKE 657, P : ? B\$;

Barney walks out to the trampoline, climbs up and walks into the center.

180 FOR X=0 TO 16:FOR I=15 TO 32 STEP 17:POKE 656,0:POKE 657,X:? CHR\$(I);

185 FOR JET TO 19:NEXT J:NEXT I:NEXT X

190 POKE 657, 16:? CHR\$(11); :FOR I=1 TO 5 0:NEXT I:POKE 657, 16:? " "; :FOR X=34 TO

290 COLOR 2:PLOT X/8:FOR I=1 TO 10:NEXT I:COLOR Ø:PLOT X/B:FOR I=1 TO 50:NEXT I: NEXT X:COLOR 2:PLOT A/B

If player presses stick to the left (including diagonally), subtract one from P (Trampoline's position) unless it is asainst the left wall of the summasium Line 230 performs similarly if the stick is pressed to the right.

220 S=STICK(0)

225 IF \$38 AND \$312 AND \$32 THEN P=P-1

230 IF S>4 AND S<8 AND P<30 THEN P=P+1

Make "BOING!" sound by increasing pitch and decreasing volume of sound.

235 SOUND 0,150+2\*8,10,U:U=U-2:IF UK0 TH FN U=9

Position the text window cursor to erint the trampoline.

249 POKE 656.8 POKE 657.P

Print the trampoline or the word "Boine!" if Barney has just bounced on it.

242 IF B>38.5 THEN ? " Boine!"; :GOTO 250

245 ? B\$;

Erase Barney and update his position as well as the vertical step, D.

259 COLOR 0:PLOT INT(A), INT(B):A=A-C:B=B -0

255 D=0-0.4

If Barney hits either wall, change C so that he bounces off it. Make sound at line 400

260 IF AK6 THEN A=6:C=-C:COSUB 480

265 IF A>73 THEN A=73:C=-C:COSIB 499

If Barney hit the ceiling, change D so that he bounces off it, and E so that that he bounces off it, and E so that he won't do it again on his next bounce. Reset D to E if Barnes hit trampoline. Set volume of bounce sound to maximum and calculate position of left edge of trampoline (LEFT).

270 IF B(1 THEN B=1:D=-ABS(D):E=E-RND(0) -1 : CORI IR 400

275 IF BK38.5 THEN 329

280 B=39:D=E:U=14:LEFT=P+P

If Barnes landed on the trampoline, bounce to line 310.

285 IF INT(A)>LEFT AND INT(A)>LEFT+14 TH

Barney missed. Print "S P L A T ! !" and number of successful bounces.

290 ? :? "S P L A T ! !", COUNT; " Bounce" ;: IF COUNT; 1 THEN ? "s"

Show where Barney landed and make an agenogriate sound

295 COLOR 2:PLOT INT(A), INT(B):FOR V=14 TO 0 STEP -0.1:SOUND 0,253,12,V:NEXT V:I

Diselay previous skill level and bounce to beginning of game.

300 7 " Skill level was ";Q:GOTO 120

Barney landed on the trampoline. Add one to the number of bounces, in-crease the height to which he will bounce, E, and calculate his new horizontal momentum, C.

310 IF B>38.5 THEN COUNT=COUNT+1:E=E+RND (0)/2:C=(A-8-LEFT+RND(0))\*H/4

Draw Barney and bounce back to line 220 to see if player is trying to move the trampoline.

320 COLOR 2:PLOT INT(A), INT(B):GOTO 220



# 

#### DISKETTE LIBRARY CASE:

Allows you to store up to 15 mini-diskettes in a strong molded plastic carrier. \$5.00 + \$1

#### SOUNDWARE

SOUNDWARE adds a whole new dimension to your computer games.

Programs come alive with laser sounds, bounces, clicks, sirens, bird calls, music notes, tunes, and whatever else your imagination dreams up. Just slip in two AA batteries, plug into your computer, and have fun. SOUNDWARE

SOUNDWARE SOFTWARE programs are also available to enhance the enjoyment of your computer. \$29.95

#### **DIGITAL CASSETTES**

#### **DISKETTES**

#### DYSAN:

#### BASF:

٥

0

Box of 5	 	 \$19.95 + \$1
Box of 10.	 	 \$34.95 + \$2
Box of 100	 	 . \$299.00 + \$3

#### 3-M SCOTCH

5

0



#### **DISKETTE HEAD CLEANING KIT:**

3-M Scotch 7400 head cleaning kit is simple and easy to use. You simply saturate the write head cleaning fabric in the cleaning diskette with the cleaning solution, insert the diskette into the drive and turn it on. The rotating cleaning fabric alternately wipes the heads with the solution and the dry surface, removing contamination from the read write head. Each kit contains 10 cleaning diskettes which will allow you a total of 150 cleanings. \$29.95

#### RECORDING HEAD TAPE ALIGNMENT KIT

It consists of a template for locating the adjustment screw. An alignment tape is also included and a special screwdriver as well. The kit will allow you to align the heads to an industrial standard, ensuring consistent loading results. \$9.95

#### **FLOPPY DISK SAVER**

#### PREVENTS:

0.

Computer drive's clamping hub from tearing disk's center hole; Coating removal, scuffing,

0

٥

Ŋ

Data loss caused by improper rotation.

\$14.95 Refills \$7.95

#### FLOPPY ARMOR:



The Software Exchange

ORDER TOLL-FREE: (In NH call 673-5144)

1-800-258-1790



0

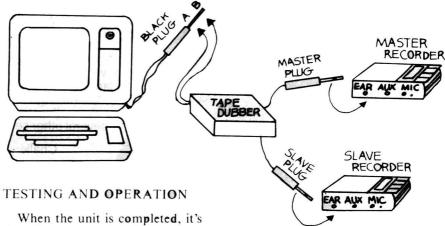
# POCKET TAPE DUBBER

#### by Edward Ting

Almost everyone has experienced tape loading troubles with their computers, but the TRS-80 is notoriously bad. Dropped bits and misread data are all too common problems.

To solve these problems, products are now on the market which not only enhance loading, but allow you to dub tapes. Unfortunately, these devices cost upwards of \$50, which is quite steep. So most of us suffer.

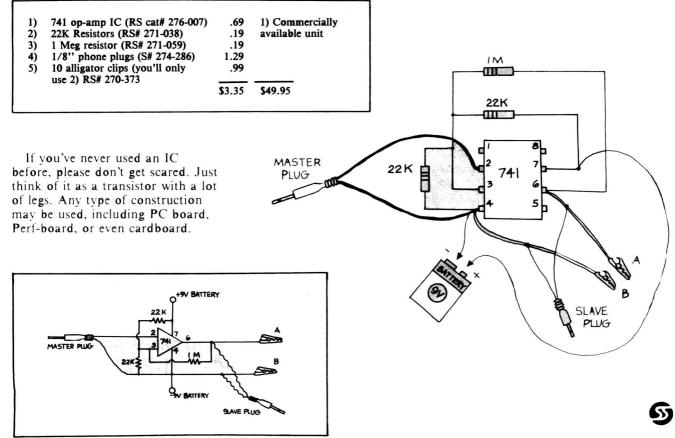
The Pocket Tape Dubber is a simple device that performs the same functions as commercially-available units. It even dubs tapes for you! The main difference is that the Pocket Tape Dubber will save you loads of money. It can be built for under \$5. If you're an electronics hobbyist, run to your parts box! The components used in construction are among the most common. If you need help with parts, here is a list.



When the unit is completed, it's time for some testing. Plug the 'Master' plug into the ear jack of your master recorder (the one you normally use). Connect the two alligator clips to the black plug from the computer. Be sure that clip B connects to the tip terminal and clip A connects to the body terminal. Also be sure these two clips are not touching. With the power on, load tapes as usual. Note: The two gray plugs from the computer connect normally.

If you wish to copy the tape


being played, place a blank tape in the slave recorder. Plug the 'Slave' plug into the AUX. jack. Press "record" and "play." Load the tape from the master recorder as usual. The tape will be copied onto the slave recorder's tape. Remember that the computer will not stop the slave recorder, so you will have to do this manually. Note: This process is intended only for making back-up copies for your own use. Please don't abuse this function.



SoftSide

NOVEMBER 1980

85



# **Great Scott!** What have you

The international reception of Scott Adams' ADVENTURE game series is phenomenal! Each of the ten games takes the player on odyssies of intrigue and danger, through confrontations with various villains, in pursuit of a wide variety of mysteries and treasures, in surroundings both familiar and alien. You may find yourself in a voodoo den, on the edge of a strange and threatening galaxy, in the core of a malfunctioning nuclear reactor, or in any one of the several other settings; ranging from mundane to bizarre.

Challenge your genius! Order an ADVENTURE

#### Master these ADVENTURES!

- 0. Special Sampler
- 5. The Count
- Adventureland
- 6. Strange Odyssey
- Pirates Adventure
- 7. Mystery Fun House
- Mission Impossible
- 8. Pyramid of Doom
- 4. Voodoo Castle

- 9. Ghost Town

ADVENTURES are available for Pet™, Apple™, TRS-80™ Microcomputer, and other major personal computers.





#### Look who's raving about ADVENTURE

Out of 50 programs reviewed, Adventure was rated No. 1! "Highly recommended." 80 Software Critique

"Adams' Adventure is exquisite. It is a true tour-de-force ... Recreational Computing

"... It is worth the money to buy a computer just to play Adventure.

Software Directory Winter 1980

"... Truly absorbing simulations. These games require you to be inquisitive, innovative, a thinker, a risk taker, a logician, a warrior, and a lover of real challenges — in short, an Adventurer.'

Ramon Zamora, Recreational Computing Issue 4

"I LOVED IT! There was a real challenge to this program ..." Captain 80, 80 Microcomputing Issue 1

Adventures 1-9, \$14.95 each

TO ORDER: CALL TOLL FREE 1-800-258-1790

(In NH call 673-5144)

# COPYCAT

by A. Douglas Werbeck

COPYCAT + is a S-80 program requiring 4K of RAM.

The May issue of SoftSide-80 carried my little program called LIVEKEYS on page 12.

During the past two months I have received several letters from subscribers with favorable comments (thank goodness) concerning my program. I had even forgotten the line listing included my address; it was very flattering to receive the response.

All of the letters contained suggestions. Some of them requested me to write an additional "line or two" of program that they could insert in order to add various features, the most popular one being a cursor.

Adding the features was going to be easy enough; however, SoftSide had bestowed upon my program the title of "World's Smallest Word Processor." That meant I had to watch length and not challenge SCRIPSIT! It seemed to me that the world's smallest anything needs to be able to fit on the video without annoying scrolling, so that was the goal I set for the revised program. The changes got so extensive I decided to rename the program COPYCAT+.


Instructions for COPYCAT+

1. Type the first line of your text on the keyboard. Do not type more characters than your printer is set to print on one line of paper.

For instance, if your printer is set to print 64 characters per line on paper, you could type up to one video line (also 64 characters). If your printer was set to print 100 characters per line on paper, then you could type up to a line and a half on the video screen (64=32 + 96).

- 2. You can correct a typing error if you DO NOT type past it. After you have typed an incorrect character, immediately type #. That will make the error disappear. You can now proceed to type in the correct character and continue. You cannot use the # in normal operation; it is a reserved character.
- 3. Whenever you wish to transfer your video line to the printer, just press ENTER. A bar will appear at the end of the dumped line on video to indicate that it has been dumped so you do not need to constantly glance at the printed copy to see where you are.

S





# Feeling Diskusted with your System?


You say you worked 35 hours on a Cadets in Space program only to see it vanish as your disk just turned and turned? And the program you use for the household budget suggests that Junior's allowance be raised to \$25,000 a week? Does your Electric Pencil seem to have a broken point?

Don't panic. Don't despair. Heave a sigh, perhaps, and maybe even shed a tear. It'll clear your eyes out and prepare you for the solution to your woes: **TRS-80 Disk and Other Mysteries**, by Harvard C. Pennington. Your troubles will soon come to an end.

Pennington tells you most of what you need to know about TRS-80 disk drives; how disks are organized, how space is allocated, how files are located on disks, and the tools that one may use to look at disk files and directories. The book both provides a geneneral understanding of how disk systems operate, and discusses and explains how to fix disk problems such as lost files, Electric Pencil bugs and other seemingly impossible tangles.

On top of that, Pennington's drawings and his language are engaging and quite amusing. If you can beat knowledge and fun in one package, then seek elsewhere. If not, then **TRS-80 Disk and Other Mysteries** might be for you.

\$22.95 plus \$1.00 shipping



# The Software Exchange








TO ORDER TOLL-FREE 1-800-258-1790

in NH call 673-5144)

TRS-80 is a trademark of Tandy Corp

Cartoon C Harvard C. Pennington



With SoftSide Disk and Cassette subscription you can get each month's TRS-80, Apple, or Atari programs delivered on disk or cassette with every issue of your SoftSide. No more hours of typing. No hunting for typing mistakes. The programs for your computer are tested and ready to go the day you receive them.

To order, use the form below or call 1-800-258-1790 toll free. In N.H. call 673-5144. Be sure to specify TRS-80, Apple, or Atari.

If you already receive SoftSide magazine, you will receive credit for the remainder of your subscription toward your new cassette or disk subscription.

TRS-80, Apple, and Atan are trademarks of TANDY, APPLE COMPUTER CO., and WARNER COMMUNICATIONS, respectively.



10	+	ide	3
		U	

/	☐ Magazine and Cassette \$39/6 months☐ Magazine and Cassette \$75/year☐ Magazine and Disk \$64/6 months	Specify:  TRS-80 programs Apple programs	<ul><li>□ Check or money order</li><li>□ VISA</li><li>□ MasterCard</li></ul>	•
	☐ Magazine and Disk \$125/year  MC #	□ Atari programs	(M/C only)	
	NameAddress		Exp. dateInterbank #	
\	City	State	Zip	





- View two text screens at once; Keep notes on one and edit the other.
- Complete cursor control.
- Built in floating point math.
- Automatic tabbing.
- Delete character, word, line or screen.
- Right, left, or center justify.
- Unlimited text movement.
- Global search and replace.
- Complete file merging capabilities.
- Automatic page numbering.
- Upper and lower case.
- Superscripts, subscripts and underscoring.

For the APPLE II and APPLE II Plus, 48K \$99.95





The Software Exchange

TO ORDER TOLL-FREE 1-800-258-1790

(In NH call 673-5144)







#### **HIGHER GRAPHICS**

Complete shape generation, manipulation, and utilization tools for the programmer. Add sophisticated graphic displays and effects to your programs. Shape Maker, Table Combiner, Screen Creator, four shape tables, three high-res displays, and the machine language graphics routines required to produce high resolution graphics on the Apple II.

48K disk, Integer BASIC. . . . \$24.95

#### HIGHER TEXT

Print characters in upper case, lower case, upside down, sideways... in any color! Script, Old English, foreign languages and special scientific symbology included. Define your own specialized or decorative character sets. Customized displays without any hardware modifications!

Apple II, Apple II Plus, Machine Language Disk . . . \$35.00

#### MAILING LIST DATA BASE

Enter and store a list of names with associated addresses, phone numbers, comments, and code designations. List, search, edit, print labels; convert prior mailing lists. Up to 225 records can be loaded on line at any time.

Applesoft, 48K disk. . . . . . . \$34.50

#### **MODIFIABLE DATA BASE**

Now you can have a data base program that can be customized at will. The variety of applications is endless, limited only by your imagination. Machine language searches and sorts permit immediate access to files. Data manipulation - editing, printing, or deleting - has never been easier.

Applesoft, 48K disk. . . . . \$79.50

#### **PROGRAM LINE EDITOR**

Full feature line editors for both Integer and Applesoft programs. Program development and modification can now be completed in a tenth the time previously required.

Apple II, Apple II Plus, Disk. . . .\$40.00

#### **DUNGEON CAMPAIGN**

Lead an expeditionary force into an underground labyrinth, but watch out for monsters, pitfalls, poisonous vapors, evil sorcerors, and those pesky pterodactyls! 16K Integer

#### WILDERNESS CAMPAIGN

Free the kingdom of Draconia from the clutches of the Evil Necromancer! Your party must overcome obstacles and defeat hostile inhabitants. Explore tombs, temples, castles, and ruins, in search of gold and magic.

48K Integer
Cassette. .....\$17.50
Disk. .....\$19.95
Both adventures on disk, 48K
Integer. ....\$32.50

# The Software Exchange




6 SouthStreet, Box 68, Milford, NH 03055 TO ORDER: TOLL-FREE

> 1-800-258-1790 (in N.H. call 673-5144)





Elegance and power in a mathematical





Software you can rely on.

Now, a high-level, scientific programming language that doesn't cost \$200 or \$300 for the home computer. This language is perfect for the mathematician, scientist, engineer, or anyone who just wants to learn a new language. The power of this language is in its strong mathematical operations, especially with regard to matrices and vectors. Programs requiring matrix multiplication or other matrix problem solving that would require hours of programming time in BASIC are solved quickly and with minimal effort in APL. Not only is math made easy, but upon gaining proficiency in APL programming various string manipulations become child's play.

To aid in learning APL, lessons are included on the disk. Starting from the basics, you are brought step by step through the various programming techniques involved with APL. These lessons act as a tutor in a "learning by doing" atmosphere which will have you "talking APL" in no time. Also available is the book, **APL: An Interactive Approach,** which reinforces many of the examples given in the lessons. The book also provides additional insight into APL programming.

#### LIMITATIONS

Due to the absence of the special APL character set on the TRS-80, APL-80 uses shifted letters to represent the various APL characters. These shifted letters are identified on the screen by a graphics block before each shifted letter. If you have a modified TRS-80, a lower case driver is included to display the shifted letters on the screen.

In addition to the keyboard limitations, there are several other limitations. Lamination, domino, and matrix inverse are not implemented but can be derived with user-defined functions.

Multiple specifications must be split into two statements unless the left-hand assignment is to a quad. This also applies to implied multiple specifications.

Reduction and reshape (p) are not permitted for empty arguments; the argument of add/drop may not be scalar; empty indices are not permitted.

A quad (q) can't be typed in response to a quad (nor can the name of a function which itself gets input from a quad). Quote-quad

No more than 32 user functions can be defined in a single workspace and a function may not contain more than 255 lines.

A comment (c) must occupy a separate line: a comment can't follow a function statement on the same line.

In the tape version, arrays are limited to five (5) dimensions.

#### FEATURES

APL-80 on disk contains the following features: )SAVE and )LOAD workspace on disk; )COPY other workspaces into current ones; Return to DOS for directory or commands without losing your workspace; Send output to lineprinter; Five workspaces of lessons included; Sequential and random files; 15 digit precision; Monadic and dyadic transposition; Easy editing within FUNCTION lines; Latent expression (FUNCTION can "come up running" when loaded); Tracing of function execution; Real-time clock; User-control of random link; Workspace is 25587 bytes (in 48K machine); Arrays may have up to 63 dimensions.

#### **COMMANDS APL-80**

APL-80 supports the following commands: Absolute value, add, and, assign, branch, catenate, ceiling, chr\$/asc, circular, combinatorial, comment, compress, deal, decode, divide, drop, encode, equal, expand, exponential, factorial, floor, format, grade down, grade up, greater, greater/equal, index generator, indexing, index of, inner product, label, less, less/equal, logarithm, maximum, member, minimum, multiply, nand, negate, nor, not, not equal, or, outer product, peek, poke, quad, quote quad, random, ravel, reciprocal, reduction, reshape, residue, reverse, rotate, scan, shape, sign, system, subtract, take, transposition.

#### SPECIFICATIONS

Minimum system requirements: 32K disk system (48K recommended) Includes APL-80, Five workshapes of lessons, instruction manual.

Price: \$39.95 on disk

Reduced feature: 16K Level II tape version, no lessons.

Transpositions, format, and inner product not implemented. Reduced domain for some functions. 6 digit accuracy.

Price: \$14.95 on cassette

APL: An Interactive Approach

Price: \$16.95 (\$3.00 shipping charge)

### The Software Exchange

TO ORDER TOLL-FREE 1-800-258-1790 (In NH call 673-5144)



# full tim The CHATTE

## The Chatterbox

#### A TRS-80 Interfacing Alternative

The CHATTERBOX is a unique packaging combination of the presently available COMM-80 I/O Interface for the TRS-80\* and an acoustic modem. This one box is all that is required to turn even a barebones 4K TRS-80\* into a

full time—sharing terminal.

The CHATTERBOX includes built-in programmable 50-19200 baud serial port, a Centronics compatible parallel printer port, a 300 baud acoustic originate modem, and a spare TRS-BUS expansion connector. It comes complete with power supply, ribbon cable and connector, user's manual, and terminal software for immediate operation. When the modem is in use, the complete data conversion is automatically routed to the serial output port where it can be logged on a printer.

The CHATTERBOX is the only peripheral needed to allow a TRS-80° to communicate with time-sharing systems such as

MICRONET and the SOURCE.

It is completely hardware and software compatible with existing TRS-80° products and connects either to the keyboard connector or screen printer port on the RS Expansion Interface. Features: Full 8-bit parallel port; RS-232-C serial port (up to 19,200 baud); Acoustic modem; TRS-BUS connector for future expansion; Connects to Keyboard or E.I.; Includes terminal software; Users manual; Power supply. \$259.95

#### **PRINTERS**

	LIST	OUR
	PRICE	PRICE
Centronics 730	\$795.00	\$749.00
Centronics 730-3	\$895.00	795.00
Centronics 737	\$995.00	\$869.00
Centronics 779	\$1395.00	\$1095.00
Centronics 779 w/lower case	\$1595.00	\$1195.00
NEC 5510 SpinWriter	\$3195.00	\$2595.00
NEC 5520 SpinWriter	\$3395.00	\$2895.00
NEC 5530 SpinWriter	\$3195.00	\$2495.00
NEC Tractor-Feed Option	\$249.00	\$225.00
LRC 7000 <sup>8</sup> (64-col.)	\$405.00	\$299.00
LRC 7000* (40-col.)	\$389.00	\$289.00
Okidata Microline-80	\$800.00	\$699.00
Tractor-Feed Option	\$140.00	\$129.00
RS-232-C Option	\$299.00	\$279.00

LRC to TRS-80	\$20.00
LRC to PET, IEEE	\$59.00
LRC to RS232C, male or female	\$65.00
730 or 737 to TRS-80	\$29.00
NEC or 779 to TRS-80	\$35.00
RS-232-C to RS-232-C male to male	\$24 95

#### GENERAL INTEREST

	LIST PRICE	OUR Price
	PRICE	FRICE
BSR System X-10 Home Controller	\$124.95	\$109.95
BUSY BOX, TRS-80	\$114.95	\$99.95
BUSY BOX, S-100	\$119.95	\$114.95
AC-SFK-31 Line Filter	\$24.95	\$19.95
ISO-2 Line Filter & Isolator	<b>\$56.95</b>	\$49.95
ISO-2/CBS Line Filter-Isolator	\$70.95	\$59.95
ISO-7/CB Super Filter-Isolator	\$146.95	\$99.95
Mini-Flex Diskette File	\$24.95	\$19.95
CASIO C-80 Calculator Watch	\$49.95	\$44.95
BONE FONE	\$69.95	\$56.95
LOGOS-9 Printing Calculator	\$99.95	\$79.95

**SPECIAL** 



IDAR RESIDENCE OF THE PARTY OF

BONE FONE \$56.95

(plus \$2.50 postage and handling)

CASIO C-80 CALCULATOR WATCH \$44.95

(plus \$2.50 postage and handling)

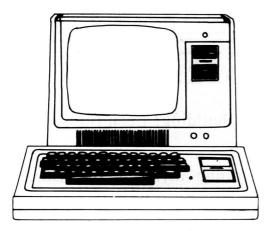
OLIVETTI LOGOS-9 PRINTING CALCULATOR \$79.95

(plus \$2.50 postage and handling)







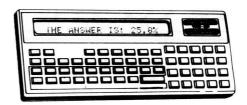


### **MODEL I \$699**

	LIST	<b>0</b> UR
	PRICE	PRICE
Model-I, Level-II, 4K	\$649.00	\$619.00
Model-I, 16K no Keypad	\$768.00	\$669.00
Model-I, 16K w/Keypad	\$849.00	\$729.00
Model-II, 64K RAM	\$3899.00	\$3799.00
Model-III, 16K RAM	\$999.00	\$929.00
Model-III, 32K Dual Disk	\$2495.00	\$2299.00
Pocket Computer w/Interface	\$298.95	\$269.00
TRS-80 Color Computer	\$399.00	\$359.00
TRS-80 Color Computer Expanded	\$599.00	\$519.00
COMM-80 Interface	\$179.95	<b>\$159.9</b> 5
CHATTER BOX Interface		\$259.95
DISK-80 Interface	\$349.95	\$329.95
Expansion Interface, no RAM	\$299.00	\$279.00
Expansion Interface, 16K RAM	\$418.00	\$339.00
Expansion Interface, 32K RAM	\$537.00	\$399.00
RS-232-C Board	\$99.00	\$89.00



## MODEL III \$929



# **POCKET COMPUTER \$269**

with interface	LIST PRICE	OUR PRICE
TRS-232 Printer Interface		\$59.95
16K Memory Kit, TRS-Keypad	\$119.00	\$59.00
16K Memory Kit, TRS-Exp. Int.	\$119.00	\$59.00
Upper/lower Mod Kit	\$59.00	\$24.95
Video Reverse Kit		\$23.95
CPU Speed-up Kit		\$24.95
Data Dubber		\$49.95
Percom Electric Crayon, w/cable		\$279.95
TRS-80 Dust Cover (3pc set)	\$9.95	\$7.95
TRS-80 Computer Case	\$109.00	\$99.95
TRS-80 Monitor Case	\$84.00	\$84.00



## **COLOR COMPUTER \$359**

	LIST	OUR
	PRICE	PRICE
Percom, TFD-100, 40-track	\$429.95	\$399.00
Percom, Dual TFD-100 Drives	\$849.00	\$799.00
Percom, TFD-40, 40-track	\$399.95	\$379.00
Percom, TFD-200, 77-track	\$675.00	\$629.00
Hardside, 40-track Disk Drive	\$399.00	\$359.00
Percom Data Separator		\$29.95
Percom Extender Card	\$15.95	\$15.00
2-Drive Cable	\$29.95	\$29.00
4-Drive Cable	\$39.95	\$39.00

#### TERMS:

TERMS: Prices and specifications are subject to change. HARDSIDE accepts VISA & MASTERCARD. Certified checks and Money Orders; Personal checks accepted (takes 3 weeks to clear). HARDSIDE pays all shipping charges (within the 48 states) on all PREPAID orders OVER \$100.00. On all orders under \$100 a \$2.50 handling charge must be added. COD orders accepted (orders over \$250 require 25% deposit) there is a \$5.00 handling charge. UPS, Blue Label, and Air Freight available at extra cost.







# **COMING IN THE NEXT**

# **ISSUE OF SOFTSIDE:**

KIDNAPPED: Can you escape from a ten floor building? Each floor contains a mini-adventure!

COMMAND: Create your own boot sequence, doing anything you wish, in DOS or Basic.

CHRISTMAS CARD: Here's a Christmas Card, complete with sound and animated graphics, for your yuletide enjoyment.


SQUISH-31: Ever needed an extra two or three K for one of those long three month programs? Squish-3 can reduce a program considerably by combining lines, elininating remarks, and extra spaces.

Baseball, Missile Evasion, States and Capitals and EVEN MORE!

# *PERSONAL SOFTWARE INC.*DESKTOP PLANNER

Financial analysis on a desktop computer

DESKTOP PLAN is the software tool that makes it practical to develop your own customized strategic plan analysis, budget planning system, capital budget planning, cashflow planning, product pricing analysis, job development estimating, job cost estimating, profit



The Software Exchange

6 South St., Milford, NH 03055

1-800-258-1790

(in NH call 673-5144)



and loss projections, manpower requirements planning, salary/labor cost planning, balance sheet projections, financial report preparation, make/buy analysis, and sales forecasting, without programming at a low one-time cost.

\$99.95

# The Doubler TM PERCOM

This proprietary adapter for the TRS-80\* Model I computer packs approximately twice the data on a disk track.

Depending on the type of drive, you can store up to four times as much data - 350 Kbytes on one side of a minidiskette as you can store using a Tandy standard Model I computer drive.

Easy to install, the DOUBLER reads, writes and formats either single- or double-density disks; you can continue to run all of your single-density software, then switch to doubledensity operation at any convenient time.

Included with the PC card adapter is a TRSDOS\*compatible double-density diskoperating system, called DBLDOS™, plus a CONVERT utility that converts files and programs from single- to double-density or double- to single-density format.

Each DOUBLER also includes an on-card high performance data separator circuit which ensures reliable disk read operation.

The DOUBLER works with standard 35-, 40-, 77- and 80- track drives rated for doubledensity operation.

\$219.95 postpaid.

(\$199.95 \* with \$20 coupon.)



TO ORDER TOLL-FREE 1-800-258-1790





\*\* trademark of Percom Data Company, Inc

\* trademark of Tandy Radio Shack Corporation which has no relationship to Percom Data Company



\*TRS-80, Apple, Atari, and Pet are trademarks of Tandy, Apple Computer, Warner Communications and Commodore, respectively.

SoftSiae **NOVEMBER 1980** 

# The Software Exchange Order Form

DESCRIPTION			М	EMORY	TYPE	PRICE	
	· · · · · · · · · · · · · · · · · · ·						
				-			
CRECIEV. TRO CO. ARRI E	Check			ng cha		\$1.00	
SPECIFY: TRS-80, APPLE, ATARI or PET. Do not use for	Money Order	(Foreign )		tional ch			
hardware.	master charge OR	//SA°		7	OTAL		
CHARGE ACCOUNT NUMBER		*					
			1				
						d	
Signature,		Ехр.	Date		Inter. N	0	
Name							
Name							
Address							
City			State			Zip	
MAIL TO: The Soft	ware Exchan	ge	or, CA	LL TOLI	FREE		

MAIL TO: The Software Exchange 6 South St. Milford, NH 03055 or, CALL TOLL FREE for Orders Only 1-800-258-1790 (In NH call 673-5144)

Special prices in effect 60 days from mailing

Level II software available on disk for a \$5.00 (per order) medium charge. This extra fee is for any number of programs transferred to disk from tape when you order. If the order exceeds the capacity of a single disk, we absorb the extra cost.


Be sure to include handling charge and any additional charges when figuring your total. All in house orders shipped within 4 working days.

All prices are subject to change without notice. We are not responsible for typographical errors, including incorrect prices.

ALL SOFTWARE GUARANTEED TO LOAD AND RUN. If you experience difficulties, simply return the tape or disk properly protected for free replacement. Send to the attention of Bette Keenan, Customer Service Representative: please enclose a brief note and your name and mailing address with the software.

ALL SOFTWARE SOLD ON AN AS-IS BASIS WITHOUT WARRANTY. TSE assumes no liability for loss or damage caused or alleged to be caused directly or indirectly by equipment or products sold or exchanged by them or their distributors, including but not limited to any interruption in service, loss of business or anticipatory profits or consequential damages resulting from use or operation of such equipment or software.

# Don't lose your message because of the medium...





The cassette tapes used for recording data are composed of two parts: the cassette shell and the tape loaded into the shell. The shell can be either a 5-screw or

sonic welded type with a non-magnetic leader or a magnetic leader (so called leaderless cassettes). The shell used in our cassettes is of premium quality. 5-screw, with non-magnetic leader. The choice of non-magnetic leader may confuse some people, but there is a valid reason. There is a splice required to connect the magnetic tape to the leader at both ends of the tape. A person recording program material or data, using a leaderless tape, stands to drop a bit of data at the splice point. Not all leaderless tapes have the splice and you have to be very careful when buying this type of data tape. We use standard leader to avoid the confusion, and unhappy customers when the first recording on the tape is always bad.

The tape used in our cassettes is of studio quality, The same type of tape is used by some studios for making master recordings. The magnetic tape used in the cassette is the true heart of the cassette. You can have the best shell made, but with low quality tape it is still link

The cassettes offered here have been chosen for the highest quality components consistent with a practical cost level.

Cassettes come packaged in boxes of 10. They are offered in 10 and 20 minute lengths.

C-10 ......\$6.95 + \$1 C-20 .....\$7.95 + \$1



# DISKETTES

O

We offer two levels of diskettes: certified and non-certified. The certified diskettes have been put through a test to check the entire working surface for bad spots. These diskettes are certified error-free by the manufacturer. If you require assurance of every diskette being perfect, then the Dysan certified diskette is for you.

The BASF company invented magnetic tape from which the very large and varied industry of today has grown. We offer the BASF premium quality (non-certified) Diskette. These diskettes enjoy one of the lowest reject rates of any manufacturer (all our disk-based software is duplicated on BASF).

We are also offering diskettes from 3-M SCOTCH. These come encased in a touch (PVC) jacket which resists handling damages. They are certified 100% error-free. Their low modulation provides better signal stability.

BASF:
Box of 5. \$19.95 + \$1
Box of 10 \$34.95 + \$2
Box of 100 \$299.00 + \$3
3-M SCOTCH:
Box of 10 \$39.95 + \$2

DYSAN:
Box of 5 \$29.95 + \$1

# The Software Exchange

6 South St., Milford, NH 03055

TO ORDER TOLL-FREE: (in NH call 673-5144)

1-800-258-1790

Unlock the hidden power of your computer for fast and easy programming! Use ROM routines in your BASIC and Assembly Language programs! All you need to know is in...

Pathways through the ROM

INCLUDES:

#### SUPERMAP

From Fuller Software (\$18.95)

#### **TRS-80** DISASSEMBLED HANDBOOK

by Robert Richardson (\$10.00)

#### HEX MEM

by John Phillipp Monitor written in BASIC

#### Z-80 DISASSEMBLER

by George Blank

ALL ONLY



A SoftSide Publication

Guide to Level II BASIC and DOS Source Code

Description of the contents of the Level II BASIC ROM by memory locations, by function, and in lesson format. Includes several BASIC and Assembly Language programs in listing format to examine and use ROM routines.

ORDER TOLL-FREE (In NH call 673-5144)

1-800-258-1790

The Software Exchange